




## Virginia 2015 State of the Judiciary Report Office of the Executive Secretary Supreme Court of Virginia, Richmond

#### Mission:

To provide an independent, accessible, responsive forum for the just resolution of disputes in order to preserve the rule of law and to protect all rights and liberties guaranteed by the United States and Virginia constitutions.




Public Domain Image Source: Virginia Commonwealth University Libraries

#### **General Information for Individuals with Disabilities**

The Virginia Court System has adopted a policy of non-discrimination in both employment and in access to its facilities, services, programs and activities. For further information, contact the Office of the Executive Secretary, Supreme Court of Virginia, 100 North Ninth Street, Third Floor, Richmond, Virginia 23219 or access our website http://www.courts.state.va.us. The telephone number is 804/786-6455; communication through a telecommunications device (TDD) is also available at this number.

#### **Editors**

Chris Wade, Senior Management Information Analyst
Amanda G. Johnson, Court Research Analyst
Magdalena Nopova, Court Data Analyst
Department of Judicial Planning of the Office of the Executive Secretary
http://www.courts.state.va.us/courtadmin/aoc/judpln/



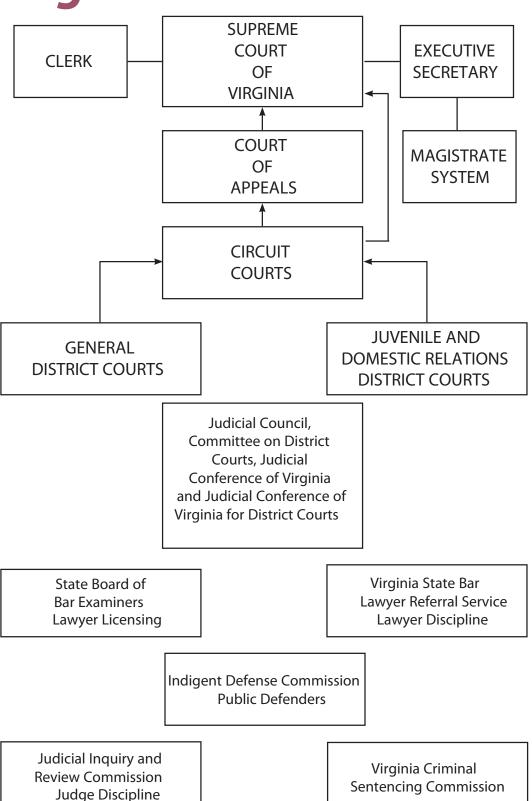
# **Table of Contents**

Virginia Judicial Branch	4
Virginia Courts Structure	5
Magistrate System Organizational Chart	6
State of the Judiciary Address	7
Office of the Executive Secretary	15
Judicial Administration	15
Educational Services	16
Fiscal Snapshot FY2015	16
Awards and Honors	22
Policy-Making Bodies	29
Judicial Council of Virginia	30
Committees of the Judicial Council of Virginia	31
Committees of the Judicial Conference of Virginia	32
Committee on District Courts	33
Committees of the Judicial Conference of Virginia for District Courts	34
Access to Justice Commission	35
Advisory Committee on Domestic Violence Issues in Virginia's Courts	36
State Drug Treatment Court Advisory Committee	37
Virginia's Judges and Magistrates	39
Justices of the Supreme Court of Virginia	40
Judges of the Court of Appeals of Virginia	41
Judicial Boundaries	42
Circuit Court Judges	43
General District Court Judges	47
Juvenile & Domestic Relations District Court Judges	49
Magistrate System Regional Map	53
Magistrates	54
Statistical Information in Brief	59
Supreme Court of Virginia	60
Court of Appeals of Virginia	62
Circuit Court	64
General District Court	66
Juvenile and Domestic Relations District Court	68

Appendix

**Trial Court Statistics** 

# Virginia Judicial Branch



Route of Appeal —

# Virginia Courts Structure

#### SUPREME COURT

Seven Justices sit en banc and in panels

#### Case types:

- · Mandatory jurisdiction: capital criminal, State Corporation Commission, and attorney and judicial disciplinary cases.
- · Discretionary jurisdiction: civil, noncapital criminal, juvenile and domestic relations. Some original jurisdiction cases.

#### **COURT OF APPEALS**

Eleven Judges sit en banc and in panels

#### Case types:

- · Mandatory jurisdiction in domestic relations and some administrative agency proceedings. Some original jurisdiction cases.
- · Discretionary jurisdiction in noncapital criminal and traffic cases.

#### **CIRCUIT COURT** (31 circuits: 120 courts)

171 Judgeships

#### Case types:

- · Tort, contract, other civil claims (over \$3,000), mental health, administrative agency appeals, miscellaneous civil, domestic relations, estate jurisdiction and civil appeals from district courts.
- · Felony, misdemeanor, criminal appeals from district courts.
- · Ordinance violations.

Jury trials.

**DISTRICT COURT** (32 districts: 79 general district courts; 77 juvenile and domestic relations district courts; 47 combined district courts)

124 General District Judges and 134 J&DR District Judges

#### Case types:

- Tort, contract, other civil claims (up to \$15,000); separate small claims docket (for matters up to \$4,500).
- · Misdemeanors. DUI jurisdiction.
- · Ordinance violations.
- · Moving traffic, parking, miscellaneous traffic jurisdiction.
- · Juvenile jurisdiction, support/custody, interstate support, domestic violence, miscellaneous domestic relations, mental health.
- · Preliminary hearings in felony cases.

No jury trials.

Court of last resort

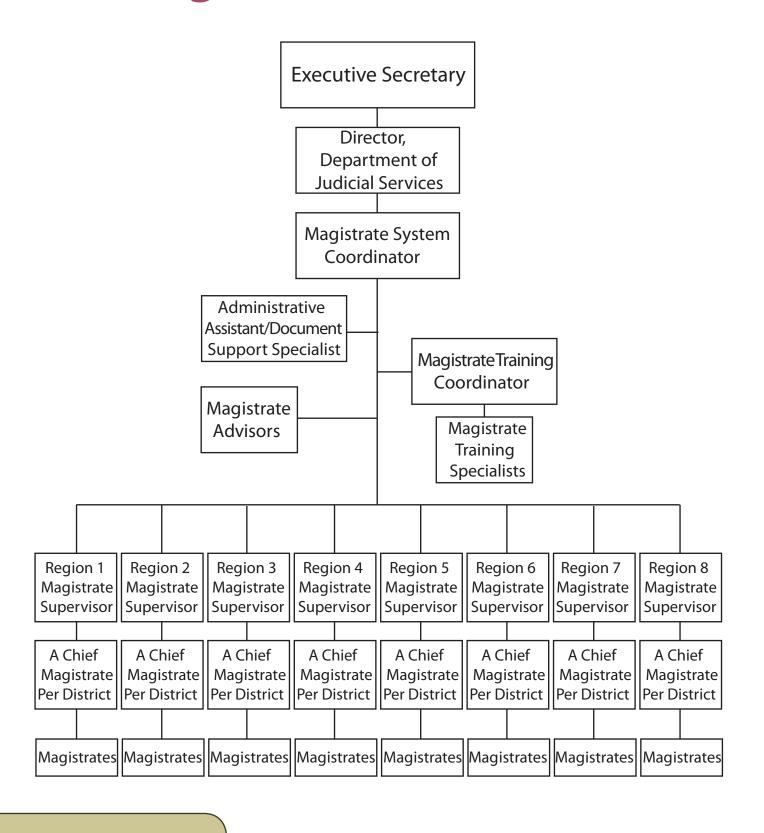
Intermediate appellate court

Trial courts of general jurisdiction

Trial courts of limited jurisdiction

(As of December 31, 2015)

# Magistrate System Organizational Chart



Presented on May 12, 2015, to the Judicial Conference of Virginia, by the Honorable Donald W. Lemons, Chief Justice.

Colleagues on the Supreme Court, Judges of the Court of Appeals and Circuit Courts of the Commonwealth, members of the General Assembly, judicial branch employees and guests, I am very pleased to address you this morning.

I heard of a man who came to the podium to speak to a sizeable crowd. He said, "I only speak about subjects I know very well and like very much." Then he spoke for 30 minutes all about himself – a subject he knew very well and clearly liked very much.

I will spare you any references to myself, but I will talk about a subject I know something about and to which I am deeply committed – the state of the judiciary in the Commonwealth of Virginia.

[W]e should all be pleased about the state of the judiciary. We enjoy a good and cooperative relationship with the General Assembly as well as the Executive branch.

Generally speaking, we should all be pleased about the state of the judiciary. We enjoy a good and cooperative relationship with the General Assembly as well as the Executive branch. There are many things we could consider this morning. I have chosen a few to highlight.

#### I. Judicial Workloads

For a number of years, authorized judgeships were frozen when a vacancy occurred which resulted in increased reliance on our retired-recalled judges and attorney substitutes. During the calendar year 2014 our retired - recall



The Honorable Donald W. Lemons
Chief Justice of the Supreme Court of Virginia

judges sat 5,094 days in the circuit courts and 4,746 days in our district courts throughout the Commonwealth. In addition, attorney substitutes sat 4,371 days in the district courts.

Their assistance has allowed our courts to continue to meet basic needs of our citizens during this period of judicial vacancies. I am happy to announce that the General Assembly has recognized the contributions of our retired-recalled judges, and effective July 1, 2015, the per diem for retired-recall judges has been increased by 25% to \$250 a day. The judiciary and citizens of this Commonwealth thank you for your dedicated service.

In 2013, the National Center for State Courts completed its work on the weighted caseload study and submitted a report to the General Assembly that indicated the need for 429 judgeships at the trial court level versus the previously authorized 402. The General Assembly adopted these recommendations and the Code of Virginia was amended to reflect these changes effective July 1, 2014.

However, you may recall that the 2014 General Assembly Session went well into June before a budget was passed and the decision on which judgeships to fill was deferred to two Special Sessions in the Fall of 2014.

Between the elections made during the Special Sessions of 2014 and the recent 2015 General Assembly Session, 103 judges have been elected to fill existing vacancies or newly created judgeships - 45 to the circuit bench, 31 to the General District bench and 27 to the Juvenile & Domestic Relations bench - bringing the funded level of judgeships in the Commonwealth, effective July 1, to 405 of the authorized 429 positions in the Code of Virginia. In addition, the freeze on judicial vacancies has been eliminated. We are extremely grateful to the General Assembly for their actions in this area.

You will note that 25% of the judges in the entire Commonwealth have been elected to their current offices in the last year.

#### II. Raises

Effective August 10, 2015 all judges and justices will receive a 2% raise which will be reflected in your September 1 paycheck.

Also effective August 10, 2015, all other judicial branch employees will receive a 2% raise. In addition, all salaried employees, excluding judges, with five or more years of service will receive what is referred to as a compression increase. For every year of state service, the employee will receive \$65 per year of service, capped at \$1950 for 30 or more years of service.

Also, our district court deputy clerks in Pay Grades 6-8 will receive an additional 2% raise in addition to the increases previously mentioned. I am very pleased that approximately 1000 of our hard working deputy clerks will receive this extra and well deserved increase in their compensation.

#### III. Judicial Retirement Age

Proposals to raise the mandatory judicial retirement age have been introduced in the General Assembly every year since 2007. This session we again presented the question to the General Assembly.

We have consistently supported measures that simply raise the mandatory retirement age of all judges to 73.

The judicial retirement bills (HB 1984 (Delegate Leftwich) and SB 1324 (Senator Vogel), which was incorporated into SB 1196 (Senator Norment)) experienced many twists and turns during the Session. At the end of the Regular Session, both the House and Senate bills were passed with enactment clauses that limit the application of the new mandatory retirement age of 73 to the justices and judges of the

Proposals to raise the mandatory judicial retirement age have been introduced in the General Assembly every year since 2007... at the end of the [2015] Regular Session, both the House and Senate bills were passed with enactment clauses that limit the application of the new mandatory retirement age of 73.

appellate courts, and to those trial court judges who are newly elected or appointed to a new or subsequent term that commences on or after July 1, 2015. When presented to Governor McAuliffe, he recommended amendments to the bills to strike the enactment clauses. During the Reconvened Veto Session, the Governor's recommendations to remove the enactment clauses were not adopted. The bills were returned to the Governor with the enactment clauses intact, which he has signed. It will be effective on July 1, 2015.

We estimate that there are 23 judges who will reach age 70 before the end of their term and will not have an opportunity to be reappointed under the new mandatory retirement age of 73.

#### **IV. Judicial Performance Evaluation Program**

I next want to address the Judicial Performance Evaluation, or JPE, Program. Many of our current judges were not on the bench prior to 2009 when the Program was suspended, so I will provide some background.

The current JPE Program protocols are largely the product of a 27-member Task Force that was appointed by the Supreme Court of Virginia in 2000, after the General Assembly passed a resolution requesting the Supreme Court to propose evaluation criteria for judges. The Task Force included judges, lawyers, and lay people from across the Commonwealth.

The Task Force produced a report in 2001 that recommended various program features, and implementation statewide after testing by a pilot program. The JPE Pilot Program operated in 2004 and 2005. It was overseen by the Judicial Performance Evaluation Interim Commission, which was comprised of eight members: a judge from each level of the courts, a circuit court clerk, an attorney, and a lay person.

Following the Pilot Program, the Supreme Court of Virginia appointed a JPE Commission that consisted of nine members, including judges, attorneys, court clerks, and a lay person. The JPE Commission supervised the Program as it began operation and continuing through 2009. The Commission implemented recommendations of the Task Force and Interim Commission, including survey methodology and respondent groups for the different types of courts. The Program ceased operation in mid-2009 when the General Assembly withdrew funding from the Budget.

As you all know, in 2014, legislation was introduced to reinstate the JPE Program. While not court-initiated legislation, the Judicial Conference of Virginia supported the legislation, provided that adequate funding was allocated to support the Program. That legislation required the Supreme Court to provide to the General Assembly, by December of 2014, reports on judges who had been evaluated during the JPE Program prior to its suspension in 2009 and who would be subject to re-election in 2015.

Twenty judges fit the parameters dictated by the legislation, and their reports were provided as required. During 2014, 44 other judges received evaluations that were for self-improvement purposes. For 2015, there are 93 self-improvement evaluations currently underway or scheduled to take place later this year. In addition, we expect that 30 judges will have reports transmitted to the General Assembly this year, as required by the 2014 legislation. In nearly all respects, the Program uses the protocols and procedures that had been in place during operation of the Program prior to 2010:

- The survey groups remain unchanged.
- The survey guestions remain unchanged.
- The periods of appearance or observation remain unchanged (one year for district court judges, three years for circuit court judges).
- The frequency of evaluation remains unchanged (three times during a judge's first term on a court; twice during subsequent terms).
- The Program's protocols continue to be applied neutrally, without distinction as to a judge's gender, race, or locality.
- Now, as previously, the attorneys who are surveyed are those who are active and in good standing with the Virginia State Bar. The Program relies upon attorneys, as officers of the court, to provide their honest observations of a judge's performance.
- Information on the respondents' gender or race is not collected.
- The contractor that distributes and collects surveys is the same one that previously served in this capacity and participated in the developmental stages of the Program.
- The Program continues to utilize retired judges to serve as facilitators to assist evaluated judges in interpreting evaluation reports.

Since 2009, two major changes have taken place as a result of the evolution and increased

use of technology:

First, a primary method of identifying potential attorney survey respondents is done electronically rather than by paper sign-in sheets in courtrooms or clerk's offices. This has resulted in an increase in the pool of potential attorney respondents for each judge, and provides more consistency across the Commonwealth, and less burden on court staff.

Second, the evaluation surveys are distributed and collected electronically. This has allowed distribution of more surveys per judge and has significantly reduced the cost of the survey process.

An important change made by the 2014 legislation is that the reports that are sent to the General Assembly are public records. In fact, they were posted by the General Assembly on its website. All other reports and materials relating to a judge's evaluations are confidential, including the judges' mid-term evaluations.

As you are no doubt aware, four judges who were up for reelection were not reappointed. The survey response rate has been relatively high, many attorneys and other survey recipients have participated, and their reaction to the process has been favorable. But the Court and the Program staff have also received suggestions for ways to improve the Program.

Clearly, the JPE Program is an important tool for judges and has implications for their continuation in office. We must continue to monitor the program and seek ways to improve it. Therefore, consistent with past practice, I have appointed a JPE Advisory Committee, which will have its first meeting next month. The Advisory Committee will consider and advise me on matters related to the operation of the Program.

I am pleased and very grateful that Justice Cleo E. Powell has agreed to serve as chair of the Committee. Membership includes judges at all levels of the courts, plus a circuit court clerk and an attorney. I anticipate that, for the first year or two, the Committee will meet on a quarterly basis to discuss and make recommendations on a number of issues relevant to Program operation, including protocols for the evaluation of Virginia's appellate judges.

I hope that if you have suggestions for this Advisory Committee, you will contact Pat Davis, the JPE Program Director, at the Office of the Executive Secretary.

#### V. Access to Justice Commission

The Access to Justice Commission was created by order on September 13, 2013. Its mission is to promote equal access to justice, with particular emphasis on the civil legal needs of Virginia residents. Over the past year, this Commission has worked to:

- 1) coordinate access to justice activities,
- mobilize more legal professionals to provide legal services to low income individuals,
- encourage the development of auxiliary resources for under-served populations, and
- 4) make the courts more accessible for all citizens.

The Commission continues to meet quarterly. It is currently studying the websites of other state courts that use technology to promote access to justice for self-represented litigants. These websites feature on-line availability of court forms and instructions, including forms translated into plain English (6th grade level) and other languages, along with links to informational resources and document assembly programs. The Committee on Self-Represented Litigants has been tasked with exploring ways to improve Virginia's website. This Committee is also gathering data from trial judges about handling pro se litigants who appear before them, and is conducting a survey of clerks concerning assistance to pro se litigants. We expect the results of these surveys to inform the Commission's future work.

Later today, Judge Mary Jane Hall and Judge Robert Turk will be leading a panel discussion on "The Challenges and Ethical Balances to Consider in Advancing the Disposition of Cases Involving Pro-se Litigants." I hope that many of you will

have an opportunity to attend this break-out session.

On February 27, 2015, the Court amended the Comments on Judicial Canons 3(B)(3) and 4(B) to:

- clarify that a judge may explain the judicial process and inform pro se litigants of free legal aid and similar assistance that is available, while maintaining impartiality, and
- to clarify that a judge may promote broader access to justice by encouraging lawyers to participate in pro bono services.

The Judicial Education Committee is also in the process of revising its "Practice Points for Civil Matters Involving Self-Represented Litigants" for district and circuit court judges to include suggested guidance from the Court.

The Commission continues to work on many other projects and I would like to thank everyone involved in the Commission, particularly Justice Bernard Goodwyn and John Whitfield, the executive director of Blue Ridge Legal Services, who serve as co-chairs of this Commission.

#### **VI. Problem Solving Courts**

House and Senate Bills [Bill 1630 (Delegate Lingamfelter) and Senate Bill 903 (Senator Puller)], were introduced during the 2015 Session and would have created a Problem-Solving Court Act, closely modeled after the existing Drug Treatment Court Act. The bills were introduced with the support of the Department of Veterans Affairs and the Virginia Bar Association. Both bills failed to pass out of the Criminal Law Subcommittee of the House Courts of Justice Committee.

The nomenclature that has developed nationally around these efforts is "courts", but in reality these efforts are really dockets that group together certain cases, bringing together the resources that are necessary to address the needs of these defendants before the courts.

Unfortunately, the terminology of "court" has been widely used, including by the Federal Government. Grant funds that are available to

assist veterans are available only to a specialty or a veterans "court", making it appealing to states and localities to adopt similar terminology. We must remember that it is the prerogative of the legislature to create courts. It is the prerogative of the courts to maintain their dockets.

There are 37 active drug court dockets in Virginia... mental health dockets in Norfolk Circuit Court, Petersburg General District Court, Richmond General District Court, and the Roanoke General District Court... [as well as] a veterans docket in Fairfax General District Court, and two veterans' tracks within the adult drug treatment courts in the cities of Hampton and Norfolk.

There are 37 active drug court dockets in Virginia. I am aware of mental health dockets in Norfolk Circuit Court, Petersburg General District Court, Richmond General District Court, and the Roanoke General District Court. I am aware of a veterans docket in Fairfax General District Court, and two veterans' tracks within the adult drug treatment courts in the cities of Hampton and Norfolk.

## VII. E-filing in the Supreme Court and Court of Appeals

Until now, electronic filing in the Supreme Court was only permitted for petitions for

rehearing.

Starting on July 1, 2015, parties will be required to file electronic briefs and appendices for appeals of right, all granted petitions for appeal, and all docketed original jurisdiction cases. Although parties will still have to file paper copies of the briefs and appendices, the number of paper copies of the appendix has been reduced from 10 to 3.

Electronic briefs and appendices will now be emailed to opposing counsel simultaneously with the electronic filing in the Clerk's Office. Parties will no longer be required to provide any paper copies of briefs and appendices to opposing counsel.

Electronic briefs and appendices will be required in the Court of Appeals for all granted cases and appeals of right. Paper copies of appendices of briefs have been reduced from 7 to 4.

Electronic briefs and appendices will all be bookmarked and have searchable text, which should be very useful to appellate judges and their staff.

#### **VIII. Digital Records Transmission**

Also starting on July 1, 2015, circuit courts that utilize the Case Imaging System developed by OES will have the option of creating a digital appellate record instead of a paper record to be transmitted to the Court of Appeals and the Supreme Court. Currently, at least 73 circuit courts have this capability.

Starting January 1, 2016, the option of transmitting a digital record will be extended to circuit courts that don't use OES's imaging system, and to other state agencies, including the State Corporation Commission and Workers' Compensation Commission.

We expect the digital records transmittal will lead to significant savings for the lower courts and the appellate courts since electronic filing of the record will eliminate the shipping fees for transmittal of records between courts. It will also reduce the risk of the record, or portions thereof, getting lost or

damaged in shipment. Additionally, it will provide appellate court judges and staff with instant access to lower court records.

#### IX. The 30th Anniversary of Lawyers Helping Lawyers

Lawyers Helping Lawyers celebrated its 30th anniversary this year, and a recognition ceremony was held at the Supreme Court on April 14, 2015. The mission of this organization is to help lawyers, judges, and law students who are dealing with substance abuse problems and other mental health disorders including depression. This organization was started in 1985 as a joint effort of the Virginia State Bar and the Virginia Bar Association. It has developed into an independent, nonprofit organization with licensed professional substance abuse and mental health staff resources. The organization's services are available to people in the legal community, and are confidential and free. The strength of this organization is found in its volunteers, who have, for over thirty years now,

continued to offer their time and compassion to the members of the legal profession dealing with serious problems of substance abuse and mental health disorders. We should all be grateful to Lawyers Helping Lawyers for the great work they continue to perform for the profession.

#### X. The Court of Appeals

The Court of Appeals is celebrating its 30th Anniversary this year. The Court of Appeals has promoted access to justice in the Commonwealth by deciding thousands of petitions for appeals, fulfilling the legislature's goal of increasing the appellate capacity of the court system and expediting the appellate process. The Court of Appeals has had 39 judges during its 30-year history, and eight of those judges later served as Justices of the Supreme Court of Virginia, and three of its judges have served on federal courts.

The Court of Appeals has helped develop a significant body of jurisprudence in the areas of criminal, family, workers' compensation and administrative law. Showing their respect for the

A Judge should be animated and informed by allegiance, deference, courage and humility.

Court of Appeals, various bar groups approached the Court of Appeals and asked to sponsor a reception in recognition of this anniversary.

The Supreme Court of Virginia will hold a special session of Court on June 2, 2015, in order to recognize the Court of Appeals and all that it has contributed to the Commonwealth in its 30 years of existence.

#### **XI. Conclusion**

It is a high honor to be a Judge in the Commonwealth of Virginia. I am proud to serve with all of you. As I close my remarks on this first occasion that I have had to deliver a State of the Judiciary Address to the Judicial Conference, I hope you will not mind if I share a few observations about the role of a Judge and the characteristics I see in the vast majority of the Judges in the Commonwealth.

A Judge should be animated and informed by allegiance, deference, courage and humility.

The allegiance is to an oath of office that requires adherence to the rule of law in the affairs of our citizens and fidelity to the commands of our constitutions and statutes. A judge must never substitute personal views for those expressed in our laws;

The deference I speak of is to the executive and legislative branches of government which by their method of selection and breadth and scope of powers are closer to the will of the people and far better able to arrive at democratic solutions to problems and issues than the judiciary is intended to be;

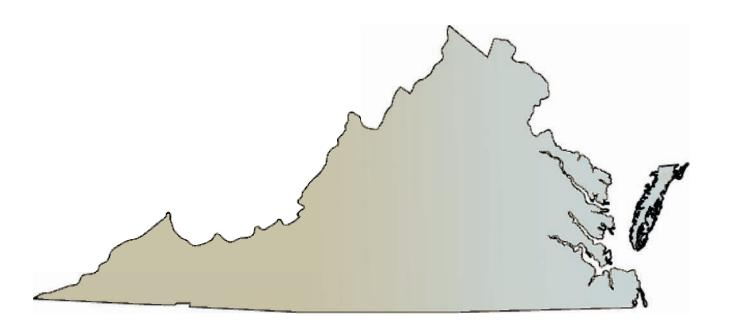
A Judge must have courage to make decisions consistent with the oath of office – decisions that may be unpopular and may be in tension with the other branches of government. Our system of government presumes majority rule; however, embedded in our collective values is respect for and protection of minority rights. If we are candid we will confess that at times in our history we have failed to adhere to these principles. But our episodic failures must not keep us from renewing our commitment to these principles and striving to do better. When basic rights and freedoms are at issue, our citizens often seek relief in the judicial branch of government. On these occasions, which should be infrequent, a judge must have courage to fulfill the oath of office, however unpopular it may be.

Finally, a judge must demonstrate humility – jurisprudential and personal humility. Of course the judge must resist temptation to usurp the roles and prerogatives of coordinate branches. It is not ours to promote social agendas or broad public policy initiatives. A deliberate and measured restraint is required of a judge. There are enormous responsibilities that come with the robe. Chief among these is the attitude and demeanor of humility. One who wears the robe must understand that we are the servants – servants of the law and servants of the people. Simply stated, all participants in the judicial system expect, deserve and must receive courtesy and respect from those who are privileged to wear the robe.

I thank you for the long hours you devote to your position as a Judge. I thank you for the sacrifices you have made to be a judge. And I thank you for your continued commitment to serving the people of this great Commonwealth.

Thank you.

## State of the Judiciary Address



# Office of the Executive Secretary

The Office of the Executive Secretary (OES) provides administrative assistance and direction to the courts of the Commonwealth and to Virginia's magistrates through its eleven departments and various related programs. The OES includes the office of the Assistant Executive Secretary and Counsel, the Court Improvement Program, Educational Services, Fiscal Services, Historical Commission, Human Resources, Judicial Information Technology, Judicial Planning, Judicial Programs, Judicial Services, Legal Research, and Legislative & Public Relations.



Karl Hade Executive Secretary

## Administration in Virginia's Courts

#### **Assistant Executive Secretary & Counsel**

The Assistant Executive Secretary & Counsel supports the Executive Secretary, particularly with legal matters involving OES or the judicial branch.

#### **Court Improvement Program**

The office of the Court Improvement Program is responsible for court activities relating to children and families and for the qualification of lawyers as guardians *ad litem* for children and for incapacitated adults.

#### **Educational Services**

The Educational Services Department's mission is to provide the Virginia judiciary learning opportunities for continued personal and professional growth. The department provides information and continuing education opportunities for judges, clerks, magistrates, substitute judges, special justices, and administrative hearing officers.

#### **Fiscal Services**

The Department of Fiscal Services is the court system's financial management center for the Supreme Court, Court of Appeals, circuit court judges, general district and J&DR district courts, magistrates, the Judicial Inquiry and Review Commission, and the Virginia Criminal Sentencing Commission.

#### **Human Resources**

The mission of the Human Resources
Department is to attract, develop and retain the
most highly proficient workforce that supports
the mission, vision, and goals of Virginia's judicial
system. We endeavor to address the diverse
human resources needs of Virginia's judicial
system through guidance, consultation, and
training.

#### **Judicial Information Technology**

The Department of Judicial Information Technology (DJIT) develops, implements, maintains, and administers standardized uniform automated systems and all computer applications in support of the Virginia Judicial System.

#### **Judicial Planning**

The Department of Judicial Planning develops and maintains an effective planning capability within Virginia's judicial system. Working with judicial policy-making bodies (such as the Judicial Council of Virginia and the Committee on District Courts), the Department assists the Chief Justice and Supreme Court of Virginia in identifying present and future needs and developing and implementing innovative programs and solutions that address those needs. The Department is structurally divided between planning function staff and staff dedicated to specific programmatic or special projects such as Domestic Violence.

#### **Judicial Services**

The Department of Judicial Services (DJS) serves as the liaison between the Judiciary's administrative offices and the courts throughout the Commonwealth, providing administrative services through publications, trainings, field visits, and the research and support of various programs. The Department serves the courts and magistrates of this Commonwealth through its seven divisions: Circuit Court Services, General District Court Services, Juvenile and Domestic Relations District Court Services, Magistrate Services, Foreign Language Services, Dispute Resolution Services, and Drug Treatment Court Services.

#### **Legal Research**

The Legal Research Department provides staff support and direct assistance to the Office of the Executive Secretary and the judiciary.

#### **Legislative & Public Relations**

The Department of Legislative & Public Relations manages legislative matters, and handles media and public relations for Virginia's Judicial System.

#### **Educational Services**

One of the major activities of the Educational Services Department is to develop, organize, conduct, and participate in conferences, orientation programs, and other special in-state educational programs held annually. The following conferences were held during 2015:

Judicial Conference of Virginia
Judicial Conference of Virginia for District
Courts

Conference for Virginia Substitute Judges Conference for Virginia Circuit Court Clerks Conference for Virginia Magistrates Conference for Virginia Hearing Officers Conference & Mental Health Law Update for Special Justices

Managing the Capital Case in Virginia Workshop

**Pre-Bench Orientation** 

## Fiscal Snapshot FY2015

The General Assembly appropriated \$413.3 million for the judicial system for fiscal year 2015-2016. This constituted an increase of 4.4% from the \$395.9 million that was budgeted in fiscal year 2014-2015. These funds comprised one percent of the total state biennium budget.

Total judicial system expenditures in FY 2015 totaled \$413.4 million. Of the total judicial system expenditures, 69.6% or \$280.5 million was for operational costs: personal services (salaries, wage and fringe benefits) totaled \$242.7 million (or 86.5% of operational costs) and automation needs, services, supplies, and equipment totaled \$37.8 (or 13.5% of operational costs). Grant funds, Criminal Fund costs, and costs related to the involuntary mental commitment (IMC) process constituted the remainder (\$132.9 million) of total court system expenditures in fiscal year 2015.

Display 1

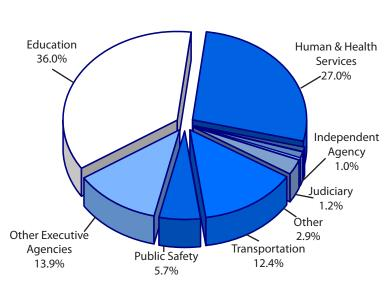
Judiciary's Share of 2014-2015

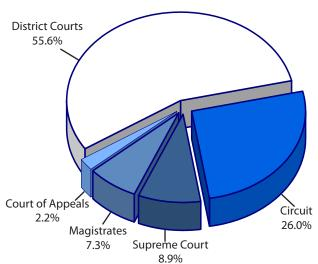
Appropriations

Display 2

Judiciary's Distribution of 2014-2015

Appropriations





Display 3 **Circuit Court Expenditures 2014-2015**Pre-trial, Trial, and Appellate Processes

Criminal Fund
53.9%

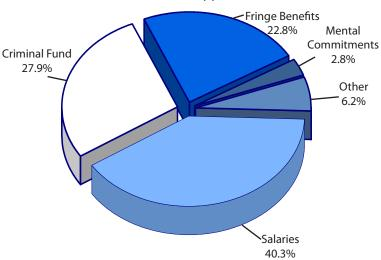
Salaries
23.2%

Fringe Benefits
15.7%

Display 4

District Court Expenditures 2014-2015

Pre-trial, Trial, and Appellate Processes



#### **Judicial Administration**

Table 1 **Pre-Trial and Appellate Processes**Fiscal Year 2015 Expenditures

	Supreme	Court of	Circuit	District	Magistrate		% of
	Court	Appeals	Courts*	Courts	System	Total	Total
Personal Service Costs							
Salaries/Judges/Justices	1,463,194	2,097,898	22,966,715	33,643,248	0	60,171,055	28.3%
Salaries/Other Employees	11,989,965	3,589,036	720,129	56,347,229	19,984,976	92,631,335	40.0%
Wage	217,719	45,317	0	913,227	0	1,176,263	0.6%
Substitute/Retired Judges	0	5,800	1,213,600	1,761,200	0	2,980,600	1.1%
Fringe Benefits	5,505,707	2,673,930	16,871,412	52,343,453	8,353,463	85,747,965	30.1%
Total	19,176,585	8,411,981	41,771,856	145,008,357	28,338,439	242,707,218	86.5%
CAIS/MIS	7,491,656	49,904	6,391,474	9,320,004	752,730	24,005,768	62.0%
Services	2,656,602	242,470	1,024,200	2,897,259	783,887	7,604,418	20.3%
Supplies/Equipment	557,152	29,738	278,070	1,692,195	200,934	2,758,089	8.6%
Insurance/Rentals	2,486,828	535,350	43,885	359,079	36,090	3,461,232	9.1%
Total	13,192,238	857,462	7,737,629	14,268,537	1,773,641	37,829,507	13.5%
Total Operations	32,368,823	9,269,443	49,509,485	159,276,894	30,112,080	280,536,725	100.0%
Grant Activity	4,428,007	0	0	0	0	4,428,007	4.1%
Criminal Fund	131	0	57,784,162	64,151,087	0	121,935,380	90.8%
Invol. Mental Commit. Fund	0	0	0	6,528,971	0	6,528,971	5.1%
Total Other	4,428,138	0	57,784,162	70,680,058	0	132,892,358	100.0%
GRAND TOTAL	36,796,961	9,269,443	107,293,647	229,956,952	30,112,080	413,429,083	
Positions	154.6	69.1	164.0	1877.8	446.2	2711.7	

<sup>\*</sup>These figures do not include the state funds expended in support of the circuit court clerks' offices and their staff members. It also does not include locally funded positions.

Table 2

Judicial Appropriations

	Expended	Budgeted*
Agency/Program	FY 14-15	FY 15-16
Supreme Court		
Appellate Review	9,080,004	12,467,787
Law Library Services	1,181,834	993,184
General Management & Direction	25,433,831	30,054,739
Judicial Training	1,095,540	899,140
Adjudicatory Coordination	5,482	25,000
Physician Regulation	-	-
(Medical Malpractice)		
Total	36,796,691	44,439,850
Court of Appeals		
Appellate Review	9,269,443	8,978,522
Circuit Courts		
Trial Process	107,293,647	109,566,242
District Courts		
General	104,199,029	104,197,501
Trial Process		
Juvenile & Domestic Relations	95,453,542	91,092,639
Trial Process		
Combined	30,304,381	24,702,502
Trial Process		
District Courts Total	229,956,952	219,992,642
Magistrate System		
Pre-Trial Assistance	30,112,080	30,337,943
GRAND TOTAL	413,428,813	413,315,199
* 2014-16 Appropriations Act - Chapte	er 665	

#### **Grant Activity**

Grant activity in FY 2015 totaled \$4.4 million. The largest single expenditure of funds on grant activities (\$3,209,000) occurred with the

U.S. Department of Services for the Drug Court Programs in Virginia. Details of all grant activity are listed below.

	Grant Activity During Fig	scal Year 2015		Expende thru
Grant Number	Title	Duration	Awarded	FY2015
U.S. Department of Jus	stice (Federal)			
2010-WC-AX-K012	Pulaski Protective Order	9/1/2010-08/31/14	\$100,000	\$100,000
2010-RM-BX-004	Norfolk, Second Chance Act	9/1/2010-09/30/15	\$464,405	\$446,477
2012-DC-BX-0050	Advancing Virginia's Drug Courts	10/01/12-09/30/16	\$1,500,000	\$882,469
#60118	Drug Court Programs in VA	Each fiscal year	\$3,209,000	\$1,781,232
	(Non-federal)	carry forward.	\$961,188	\$814,748
	alth & Human Services			
G-1301VASCIP	CIP-Basic	10/01/12-09/30/14	\$236,624	\$236,624
G-1301VASCIT	CIP- Training	10/01/12-09/30/14	\$211,226	\$211,226
G-1301VASCID	CIP-Data Sharing	10/01/12-09/30/14	\$213,545	\$213,54
G-1401VASCIP	CIP-Basic	10/01/13-09/30/15	\$232,918	\$232,918
G-1401VASCIT	CIP-Training	10/01/13-09/30/15	\$206,757	\$58,74
G-1401VASCID	CIP-Data Sharing	10/01/13-09/30/15	\$206,757	\$196,99
VA Department of Crin				
#14-D2145AD12	Substitute Judge Training	07/01/13-06/30/14	\$92,101	\$3,95
#14-L4161VA13	VSTOP/I-CAN	01/01/14-12/31/14	\$137,349	\$137,34
#15-M4161VA14	VSTOP/I-CAN	01/01/15-03/30/16	\$137,349	\$50,39
VA Department of Mot				
54440-5622	Enhanced Traffic Records	10/01/13-09/30/14	\$37,700	\$11,44
54370-5618	Reduce Driver-related crash	10/01/13-09/30/14	\$81,100	\$73,27
54433-5681	Judicial Education Conference	10/01/13-09/30/14	\$92,319	\$45,82
55021-5760	Enhanced Traffic Records	10/01/14-09/30/15	\$37,700	\$11,44
VA Department of Stat				
2011-NS-BX-K007	NARIP Equipment grant	10/01/11-09/30/14	\$481,850	\$277,31
2011-MU-BX-K157	FY2011 NCHIP	10/01/11-09/30/13	\$66,888	\$14,30
2012-RU-BX-K006	FY2012 NCHIP	10/01/12-06/30/14	\$76,800	\$37,95
2013-DG-BX-K018	FY2013 NCHIP	10/01/13-09/30/16	\$164,806	\$(
2014-RU-BX-K033	FY2014 NCHIP	10/01/14-09/30/16	\$301,879	\$(
State Justice Institute	<del></del>		40	
70019	SJI Advancing Leadership	01/01/13-01/01/14	\$30,000	\$30,00
70020	SJI Court Facilities	10/01/13-10/01/14	\$25,000	\$25,00
70021	SJI Leadership through Education	01/01/14-12/31/14	\$30,000	\$30,000
70022	SJI Distance Learning Workshop	06/01/15-05/01/16	\$16,976	\$16,508
VA Department of Soci			****	
	MOU SCV and DSS	10/01/14-09/30/15	\$148,619	\$85,748

# **Utilization of Substitute and Retired Recalled Judges in the District Courts**

In order to meet demands placed upon the courts when a vacancy exists on the bench, when a sitting judge is asked to fulfill certain administrative duties, or when a sitting judge must disqualify or recuse himself or herself in conflict cases, the district courts must call upon

substitute judges and recall retired judges to assist in the processing of cases. During 2015, the total cost of the utilization of substitute and retired recalled judges in the district courts totaled about \$1.6 million for a total of 7,520 days (30.1 full-time equivalency positions) equating to an average of 29.5 days per district court judge.

Table 3 **Utilization of Substitute and Retired Recalled Judges\***January 1, 2015 - December 31, 2015

_	General District Courts J&DR District Courts			Comb. District Courts			District Court Totals							
Dist	RR Days	Sub Days	Total Cost (\$)	RR Days	Sub Days	Total Cost(\$)	RR Days	Sub Days	Total Cost(\$)	Total Days	Total Cost(\$)	Util FTE	Curr FTE	Days/ Judge
1	69.0	48.0	24,050	11.0	108.0	24,050	0.0	0.0	0	236	48,100	0.9	7.0	33.7
2	135.0	61.0	41,300	90.0	82.5	36,900	0.0	0.0	0	368.5	78,200	1.5	14.0	26.3
3	30.0	75.5	21,800	0.0	84.0	16,800	0.0	0.0	0	189.5	38,600	8.0	6.0	31.6
4	347.0	50.5	87,050	76.0	148.0	46,750	0.0	0.0	0	621.5	133,800	2.5	9.0	69.1
5	27.0	24.0	10,900	9.0	30.5	8,100	16.0	7.5	4,900	114	23,900	0.5	5.0	22.8
6	0.0	0.0	0	0.0	0.0	0	61.0	74.0	28,500	135	28,500	0.5	6.0	22.5
7	67.0	75.0	29,550	25.0	54.5	16,250	0.0	0.0	0	221.5	45,800	0.9	8.0	27.7
8	53.0	51.5	23,050	25.0	23.0	10,250	0.0	0.0	0	152.5	33,300	0.6	6.0	25.4
9	50.0	8.5	15,000	104.0	27.0	28,500	8.0	0.0	1,800	207.5	45,300	8.0	6.0	34.6
10	1.0	16.5	3,550	12.0	20.5	7,000	7.0	14.5	4,550	71.5	15,100	0.3	6.0	11.9
11	17.0	7.0	5,450	11.0	5.5	3,600	26.0	19.5	9,900	86	18,950	0.3	5.0	17.2
12	50.0	58.5	23,400	21.0	114.5	27,500	0.0	0.0	0	244	50,900	1.0	11.0	22.2
13	164.0	144.0	62,650	50.0	112.0	33,800	0.0	0.0	0	470	96,450	1.9	10.0	47.0
14	85.0	14.0	21,600	33.0	103.5	28,200	0.0	0.0	0	235.5	49,800	0.9	10.0	23.6
15	183.0	89.5	58,950	153.0	166.0	65,650	85.0	60.5	30,600	737	155,200	2.9	14.0	52.6
16	65.0	12.5	17,150	18.0	31.0	10,400	42.0	24.5	14,650	193	42,200	0.8	9.0	21.4
17	62.0	61.5	25,950	16.0	16.5	7,100	0.0	0.0	0	156	33,050	0.6	5.0	31.2
18	7.0	41.0	9,950	5.0	29.5	7,150	0.0	0.0	0	82.5	17,100	0.3	4.0	20.6
19	96.0	96.0	40,850	43.0	133.0	35,750	0.0	0.0	0	368	76,600	1.5	19.0	19.4
20	37.0	108.0	30,450	40.0	58.0	21,300	8.0	0.0	1,950	251	53,700	1.0	7.0	35.9
21	30.0	81.5	23,100	40.0	3.0	9,750	0.0	0.0	0	154.5	32,850	0.6	3.0	51.5
22	50.0	4.5	12,000	37.0	25.0	13,000	0.0	0.0	0	116.5	25,000	0.5	6.0	19.4
23	105.0	50.5	33,150	82.0	65.0	30,750	30.0	15.5	9,500	348	73,400	1.4	9.0	38.7
24	144.0	12.0	33,750	63.0	63.0	26,900	0.0	0.0	0	282	60,650	1.1	8.0	35.3
25	20.0	42.5	12,850	16.0	74.0	18,400	39.0	30.0	14,900	221.5	46,150	0.9	8.0	27.7
26	85.0	74.0	33,050	60.0	96.5	32,550	0.0	0.0	0	315.5	65,600	1.3	11.0	28.7
27	193.0	13.0	46,050	8.0	96.0	21,150	29.0	47.0	15,950	386	83,150	1.5	9.0	42.9
28	28.0	9.0	7,750	10.0	17.0	5,500	0.0	0.0	0	64	13,250	0.3	5.0	12.8
29	4.0	14.0	3,700	5.0	8.0	2,600	5.0	44.5	10,000	80.5	16,300	0.3	4.0	20.1
30	3.0	1.5	1,000	0.0	13.0	2,600	16.0	12.0	5,900	45.5	9,500	0.2	4.0	11.4
31	133.0	29.5	34,150	110.0	47.5	35,050	0.0	0.0	0	320	69,200	1.3	9.0	35.6
32 (2A)	20.0	1.0	4,700	6.0	18.0	4,900	0.0	0.0	0	45	9,600	0.2	2.0	22.5
Total	2,360.0	1,385.5	797,900	1,179.0	1,873.5	638,200	372.0	349.5	153,100	7,520	1,589,200	30.1	245.0	29.5

<sup>\*</sup>Substitute/retired recalled judge days include days where a substitute judge was called upon to sit because of an existing vacancy on the bench.

# Utilization of Retired Recalled Judges in the Circuit Courts

The circuit courts also face the need to recall retired judges from time to time to assist with the caseloads of the courts and provide

adequate resources when temporary judicial vacancies exist. In order to meet these demands placed upon the courts, the circuit courts during 2015 utilized retired judges for 4,152 days. This represented 16.6 full-time equivalent positions.

Table 4 **Utilization of Retired Recalled Circuit Judges\* Days Utilized and Expenditures**January 1, 2015 - December 31, 2015

	Total	Total	Current	Utilized
Circuit	Days	Cost	FTE	FTE
1	308	\$68,700	4	1.23
2	59	\$13,850	9	0.24
3	79	\$17,850	4	0.32
4	80	\$18,200	8	0.32
5	164	\$36,800	3	0.66
6	55	\$12,650	2	0.22
7	111	\$23,550	5	0.44
8	124	\$28,150	3	0.5
9	364	\$81,250	4	1.46
10	116	\$26,350	4	0.46
11	75	\$15,800	3	0.3
12	156	\$34,500	6	0.62
13	370	\$82,500	7	1.48
14	27	\$5,800	5	0.11
15	323	\$74,000	10	1.29
16	256	\$58,150	5	1.02
17	75	\$17,550	3	0.3
18	85	\$19,750	3	0.34
19	87	\$19,450	14	0.35
20	36	\$81,000	5	1.45
21	7	\$1,600	3	0.03
22	48	\$10,850	4	0.19
23	29	\$6,500	5	0.12
24	115	\$25,100	5	0.46
25	196	\$44,550	4	0.78
26	33	\$7,300	8	0.13
27	46	\$10,700	6	0.18
28	71	\$16,050	3	0.28
29	17	\$3,750	5	0.07
30	18	\$4,000	4	0.07
31	265	\$57,150	6	1.06
32 (2A)	31	\$7,000	0	0.12
Total	4,152	\$930,400	160	16.6

<sup>\*</sup>Substitute/retired recalled judge days include days where a substitute judge was called upon to sit because of an existing vacancy on the bench.

#### Awards and Honors

# The Honorable Harry L. Carrico Outstanding Career Service Award

In 2004, the Judicial Council of Virginia created an Outstanding Career Service Award in honor of the Honorable Harry L. Carrico, retired Chief Justice of Virginia. This award is presented annually to one who, over an extended career, demonstrates exceptional leadership in the administration of the courts while exhibiting the traits of integrity, courtesy, impartiality, wisdom, and humility. The 2015 recipient of this award was the Honorable Cynthia D. Kinser, the recentlyretired Chief Justice of the Supreme Court of Virginia.

A native of Lee County, Justice Kinser was appointed to the Supreme Court in 1997 by Governor George Allen. The General Assembly elected her to her first 12-year term in 1998 and reelected her in 2010. Also in 2010, her peers elected her to succeed the Honorable Leroy R. Hassell, Sr., as chief justice beginning in February 2011.

Prior to being appointed to the Supreme Court, Justice Kinser served as a law clerk to U.S. District Judge Glen M. Williams, Western District of Virginia, from 1977 to 1978. She then entered private practice from 1978 to 1979 and served as Commonwealth's Attorney for Lee County from 1980 to 1984. She returned to private practice from 1984 to 1990. She served as a U.S. magistrate judge, Western District of Virginia, from 1990 to 1997.

#### **Awards Recognition Program**

During 2015 the District Courts, Magistrate System, and Circuit Court Clerks' Offices selected recipients for the annual Awards Recognition Program. There are six award categories: Outstanding Career Service, Distinguished Service, Innovative Advances, Constituency Services and Relations, Customer Service, and Personal Achievement. All awards, with the exception of Outstanding Career Service, are intended to provide recognition and appreciation for contributions during the calendar year. The Outstanding Career Service award recognizes an individual for accomplishments during his or her entire career with the Judicial System.

The District Court and Magistrate System Committee members as of December 2015 were as follows:

Mr. Lawrence D. Black, Chief Magistrate Seventeenth Judicial District

Honorable Cressondra B. Conyers, Judge Gloucester/Mathews/Middlesex Juvenile & Domestic Relations District Court

Honorable Randal J. Duncan, Judge Montgomery General District Court

Ms. Nora Green, Clerk Henry County Juvenile & Domestic Relations District Court

Ms. Susan S. Hutchison, Clerk Alleghany Combined Court

Ms. Gail O. Proffitt, Clerk Louisa General District Court

The Circuit Court System Committee members during 2015 were as follows:

Honorable Samuel H. Cooper, Jr., Clerk Accomack Circuit Court

Ms. Melinda Rhodes, Deputy Clerk Arlington Circuit Court

Ms. Jan Major, Chief Deputy Clerk Hanover Circuit Court

Honorable John B. Chappell Jr., Clerk Dinwiddie Circuit Court

Honorable Cathy C. Hogan, Clerk Bedford Circuit Court

#### Presentation of Awards

Unless other arrangements are preferred, the awards are usually presented at the District Court Clerks', Magistrates', and Circuit Court Clerks' Statewide Conferences or Regional Conferences. These awards are particularly significant because they reflect the appreciation of individuals with whom the recipients work with on a daily basis. Their associates recognize and thank these recipients for their resourcefulness, dedication, and persistence in tirelessly delivering high quality services and for continuously searching for ways to improve the system.

**District Court System** 

#### **Customer Service:**

Lisa Z. Musacchio and Shelia Wilson Portsmouth General District Court

On August 6, 2014, Ms. Wilson received a call that there was a bomb in the Portsmouth General District Court. Thinking quickly, she kept the unknown man on the phone by asking him to repeat his message. This gave her time to copy down the incoming phone number from caller ID. Shelia immediately notified her supervisor, Liza Musacchio, who then contacted courthouse security with information regarding the bomb threat. Police were able to track the phone number and soon discovered the suspect near the courthouse where he was apprehended and charged with a felony. Judge Ottinger, Judge Holder and Judge Whitlow nominated Ms. Wilson and Ms. Musacchio for statewide recognition based on their quick thinking and prompt actions to keep the public and court employees safe. Congratulations, Ms. Wilson and Ms. Musacchio! Magistrate System

**Outstanding Career Service Award:** 

Gary E. Mason Chesapeake, District 1, Region 8

Mr. Mason has served as a magistrate in Chesapeake for the past 29 years. He is always early for his judicial sessions and conducts hearings in an expeditious and fair manner. He is very processional, dependable and quick to fill in for others. Mr. Mason provides highquality judicial services and has been doing it for almost three decades. Mr. Robert Noote, Chief Magistrate, nominated Mr. Mason noting that magistrates serve as a gateway to the judicial system for many citizens. The manner in which Mr. Mason serves the public represents what "justice" looks like for many who may have never had dealings with the court before. Mr. Mason's 29 years of exemplary service have given Chesapeake residents and visitors a picture of 'justice" at its best: fair and impartial application of law accompanied by grace and professionalism. Congratulations, Mr. Mason.

#### **Outstanding Career Service Award:**

Fred Jackson
Magistrate Regional Supervisor
Districts 1, 5, 7 and 8, Region 3

Chief Magistrate Robert Noote nominated Mr. Jackson because of his dedication as a public servant and court professionalism for the past 36 years. He began his career as a magistrate in the City of Chesapeake in 1978. In 2001, Mr. Jackson was promoted to Chief Magistrate of the first Judicial District and in 2008, he began his service of leadership over one of eight magisterial regions. He oversees the work of 31 magistrates, three chief magistrates in four offices located in one of the most populated areas of the Commonwealth. Mr. Jackson's consistent manner of professional excellence sets him far apart from others. He leads by a good example and is generous with his time training new magistrates. Even though Mr. Jackson's many years of experience have helped him to develop effective poli-

#### **Judicial Administration**

cies, Mr. Noote observed that he prioritizes making correct decisions and is unafraid to routinely evaluate how magistrate business is conducted. Congratulations, Mr. Jackson!

**Outstanding Career Service Award:** 

Kitty M. Saunders Bath, District 25, Region 2

Any discussion of the quality of justice in Virginia must also consider access to justice in Virginia. Residents of rural Virginia may at times feel quite distant from Richmond and the actions of state government. Being a magistrate of one of our more sparsely-populated western counties, Ms. Saunders has been a visible, present reminder to her community that the courts of the Commonwealth are there to serve all its citizens, both urban and rural. Ms. Saunders has faithfully served the citizens of rural Bath County and the 25th Judicial District for 32 years. Regional Magistrate Supervisor, Don McCown, nominated Ms. Saunders and stated that her long career has been one of outstanding service and uncompromising dedication to her responsibilities. She is regarded by her colleagues, by stakeholders and the citizens of Bath County as a true public servant who has maintained the highest level of integrity and competence. Congratulations, Ms. Saunders!

#### **Outstanding Career Service Award:**

David J. Fox Prince William, District 31, Region 5

Mr. Fox has been a magistrate for over 32 years and that itself is a tremendous accomplishment in a field noted for high turnover due to the stressful nature of the position. Dave has been one of the finest magistrates in the Commonwealth. During 20 years of his service, his district did not receive any new magistrates while its population increased by over a quarter of a million people. He worked in conditions that could often be described as horrific, yet

maintained his grace under fire, helping the lives of untold numbers of citizens and provided knowledge and leadership to the many new magistrates and new police officers that have come through during his career. Ms. Tara Crum nominated Mr. Fox because he consistently maintains professional decorum and standards. Congratulations, Mr. Fox!

#### **Distinguished Service Award:**

Connie A. Lawson
Patrick/Henry County, District 21,
Region 2

Chief Magistrate Ann S. Hylton nominated Magistrate Lawson noting that she was the first female magistrate in the 21st District. She began her service as a part-time magistrate advancing to full-time status in 2008. Her duties require providing services for Henry, Patrick, Martinsville, Franklin and Pittsylvania courts as a judicial officer. It is a phenomenal task to sort each court schedule containing district and circuit courts, which requires shuffling strenuous demands of a variety of agencies. Her personality as well as tact creates a harmony with working relationships in a volatile atmosphere. Ms. Lawson has never had a questionable accounting audit of her records. Congratulations, Ms. Lawson!

#### **Distinguished Service Award:**

Victor R.H. Harrison, Chief Magistrate Petersburg, District 11, Region 3

The magistrates of the 11th Judicial District respectfully nominated Chief Magistrate Harrison for the Distinguished Service Award because of his dedication and efforts in the creation of a functional and comfortable Magistrate Office in the City of Petersburg. Not only has Chief Harrison demonstrated excellence in acquiring office space befitting a judicial setting, but more importantly, he exemplifies excellence on a daily basis in his dedication of character. A calm and stable force within the office, Chief Harrison leads

#### **Judicial Administration**

by example. Magistrates in the 11th Judicial District know that they can always bring any issue to his attention and he will offer an appropriate solution. He sets expectations for himself and his staff that are high, but he works tirelessly to create an environment where those expectations can be met. By orienting the office toward obtainable goals, he encourages accuracy and quality in work. Congratulations, Chief Harrison for your outstanding leadership!

<u>Customer Service Award:</u>
Larry Arthur Ray
Chesapeake, District 1, Region 8

Known for his booming voice and friendly disposition, Mr. Ray has consistently demonstrated outstanding customer service skills. Many people who come to a magistrate's office may have very little knowledge or experience with the criminal justice process. It is crucial for magistrates to recognize a citizen's need or information during a critical and stressful time in their lives. Mr. Ray consistently takes time to patiently explain our judicial process to every person that he services, and does a great job setting proper expectations. Chief Magistrate Noote nominated Mr. Ray because he demonstrates great customer service by treating his responsibilities as an act of service to others and he does so without seeking attention or compliment. Congratulations, Mr. Ray!

Customer Service Award:

Sue B. Breasette Chesapeake, District 1, Region 8

Ms. Breasette is highly regarded by law enforcement officers, court clerks, and various other members of the community for her genuinely helpful attitude in the individual care she provides to each person that appears in front of her. Magistrates routinely handle situations involving heartbreak and confusion given that a large portion of their duties concern criminal violations and the effect those violations have on

others. Ms. Breasett's positive demeanor, genuine concern for others and sense of humor help her to consistently treat each person with dignity and respect. Chief Magistrate Notte nominated Ms. Breasette because of her warm touch of humanity in the sometimes cold and impersonal criminal justice system. Congratulations, Ms. Breasette!

Customer Service Award:

Brittany Russell Accomack, District 2A, Region 7

Magistrate David Millar nominated Ms. Russell due to her outstanding service and performance of tasks pertaining to the administration of both the Accomack and Northampton Magistrate's Offices. She performs these tasks in addition to the normal duties and responsibilities of a magistrate. Magistrate Russell has an excellent reputation for her professionalism, courtesy, and competency. She has built solid relationships with court personnel, citizens and other law enforcement personnel. Congratulations Ms. Russell!

<u>Customer Service Award:</u>
Sarah Chang

Portsmouth, District 3, Region 7

Although Magistrate Chang has served only a short time with the Magistrate System, she has done so with distinction. Magistrate Chang conducts herself in a manner that distinguishes her from other magistrates. She understands the laws and applies them fairly. She is polite, yet firm; knowledgeable, but not arrogant; professional, but not uptight. Of all her qualities, Magistrate Millar, her nominator, is impressed with her humility. Specifically, she interacts with law enforcement and citizens in a manner that commands respect, without sounding self-important. She is cool tempered in the most difficult situations. Congratulations, Ms. Chang!

#### **Judicial Administration**

**Customer Service Award:** 

Bonnie Bowman
Portsmouth, District 21, Region 2

Chief Magistrate Ann Hylton nominated Ms. Bowman for her attitude of helpfulness in regard to distasteful tasks in the office. She has earned the nickname of "eagle eye" from reviewing paperwork and making necessary corrections without any direction. She coordinates the senior citizen baskets that are donated to local nursing homes during the holiday. Magistrate Bowman has stayed at the hospital with coworkers in the time of need and transported those coworkers to their residence. She worked the night shift for four months to provide magistrate coverage without any complaints. Congratulations, Ms. Bowman!

Customer Service Award:

Brenda Young Amherst, District 24, Region 2

Magistrate Young is the epitome of positive and courteous in all facets of her work. She is someone who genuinely cares about people and this trait makes her exceptional customer service come naturally. Brenda conducts hearings that are professional, yet pleasant. The main thing that sets Brenda's customer service apart from others is her willingness to go above and beyond what is expected of her. If she does not know an answer, she will find it. If someone needs a solution, she will solve the problem. She deals with citizens in a way that makes them feel respected. She is courteous and is able to put people at ease instantly. She is an active listener, showing care and concern. Even in the most hostile situation, Brenda is able to calm people down. She is often able to help, but even when she must turn someone away without fulfilling his/her request, he/she leaves knowing that she did all she could to make their situation better. Chief Magistrate Jessica Cox nominated her because she is truly honored to

have her as an employee. Congratulations, Ms. Young!

#### **Customer Service Certificate:**

Tara L. Crum
Prince William, District 31, Region 5

Magistrate Advisor, Charles Crum nominated Magistrate Crum due to her outstanding customer service. When Tara does her job properly, bad news for the customer may often be the result. It takes a special kind of rapport with people to be able to have such customers feeling their issues have been competently and courteously addressed. The 31st District has an extremely diverse population. This makes it even more difficult to relate well to so many people, who have so many different viewpoints, beliefs and attitudes. Magistrate Crum handles all of this with exceptional discretion and courtesy. Congratulations, Magistrate Crum!

#### Personal Achievement Award:

James W. Adkins, Jr. Danville, District 22, Region 2

Magistrate Adkins joined the magistrate system on October 10, 2008. While working full-time, James enrolled in online courses at Louisiana Baptist University to finish his master's degree. He successfully obtained his degree of Master of Arts in Psychology and Christian Counseling from Louisiana Baptist University. Because his hard work, dedication and accomplishment, Chief Magistrate Crews nominated Magistrate Adkins for the Personal Achievement Award. Congratulations, Magistrate Adkins!

#### Personal Achievement Award:

Lee Edwards-Davis Roanoke City, District 23, Region 1

Chief Magistrate Stephen Poff nominated Magistrate Lee Edwards-Davis for recognition

#### **Judicial Administration**

of her participation in the National Center for State Courts ICM program. Her participation has brought a greater understanding of the judicial system to the Office of the Magistrate, 23rd Judicial District. It has also allowed Lee to build relationships with court personnel outside of the magistrate system. The achievements have allowed Magistrate Lee Edwards-Davis to pass along her new knowledge and expertise to the day to day functions of the office. She now has a better idea of the interconnectedness of the courts and the separate functions agencies have. This allows the office staff to function at a higher capacity. Congratulations and thank you, Magistrate Edwards-Davis!

Personal Achievement Certificate:

Tamala Gillespie Washington County, District 28, Region 1


Magistrate Gillespie has served as a magistrate for 18 years and during 11 of those years, Tammy has served as head coach for the Northwood High Schools girls' basketball team. During this time, she was voted "Coach of the Year" three times by her fellow coaches. Additionally, she led her team to two district championships and one regional championship. Although Tammy's success in coaching is impressive, what is most extraordinary is her ability to effectively balance serving as a full-time magistrate, coach and mentor to the girls on her team. Congratulations, Magistrate Gillespie!

Circuit Court System

Outstanding Career Service Award:
Elizabeth Walker
Lynchburg Circuit Court

Mr. Eugene Whitfield, Clerk, nominated Ms. Walker for this award due to her newly assigned responsibility of bringing the probate division in compliance. Ms. Walker clearly stood out as someone who loves to deal with people and has the personality trait to deal with those who have lost a loved one. Within the first year of her new position, Ms. Walker brought the office in complete compliance. All probate work is completed in the same day recorded and all audits of the office have been outstanding. There is rarely a day that goes by that customer express how Liz has made a process easier than expected. Congratulations, Ms. Walker!

The entire Judicial System extends its congratulations and thanks to all nominees and the award winners. Efforts such as those outlined above not only enhance the reputation of the Judicial System in the community, but also provide leadership and instill values in the men and women who labor daily to provide a judicial system of which we can all be proud.



# Judicial Policy-Making Bodies, Commissions, and Study Groups

Judicial Council of Virginia

Committees of the Judicial Council of Virginia

Committees of the Judicial Conference of Virginia

Committee on District Courts

Committees of the Judicial Conference of Virginia for District Courts

Access to Justice Commission

Advisory Committee on Domestic Violence Issues in Virginia's Courts
State Drug Treatment Court Advisory Committee

# **Judicial Council of Virginia**

The Judicial Council of Virginia is charged with the responsibility for making a continuous study of the organization, rules and methods of procedure and practice of the judicial system of the Commonwealth. It is also responsible for examining the work accomplished and results produced by the system and its individual offices and courts. A report of the proceedings and recommendations of the Council is made to the General Assembly and to the Supreme Court on an annual basis.

The Chief Justice of the Supreme Court is presiding officer for the Council whose membership includes one Court of Appeals judge, six circuit court judges, one general district court judge, one juvenile and domestic relations district court judge, two attorneys qualified to practice in the Supreme Court and the Chairmen of the Committees for Courts of Justice in the Virginia Senate and House of Delegates. Council members are appointed by the Chief Justice and serve for four years or at the pleasure of the Chief Justice.

The Honorable Donald W. Lemons, Chief Justice, Chair

The Honorable Glen A. Huff, Chief Judge, Court of Appeals of Virginia

The Honorable Jerrauld C. Jones, Judge

The Honorable Joseph W. Milam, Jr., Judge

The Honorable Nolan B. Dawkins, Judge

The Honorable Cheryl V. Higgins, Judge

The Honorable Clifford L. Athey, Jr., Judge

The Honorable Tammy S. McElyea, Judge

The Honorable Deborah V. Bryan, Judge

The Honorable William H. Cleaveland, Judge

The Honorable Thomas K. Norment, Jr., Member, Senate of Virginia

The Honorable Mark D. Obenshain, Member, Senate of Virginia

The Honorable William J. Howell\*, Speaker, Virginia House of Delegates

The Honorable Walter A. Stosch\*, Member, Senate of Virginia

The Honorable David B. Albo, Member, Virginia House of Delegates

Richard Cullen, Esquire

Monica Taylor Monday, Esquire

Lucia Anna Trigiani, Esquire\*

Karl R. Hade, Executive Secretary

(As of March 2016)

\*By Invitation of the Chief Justice

# Committees of the Judicial Council of Virginia

#### **Executive Committee**

The Honorable Donald W. Lemons, Chief Justice The Honorable Glen A. Huff, Chief Judge The Honorable Jerrauld C. Jones, Judge The Honorable Cheryl V. Higgins, Judge

#### **Judicial Administration**

The Honorable Joseph W. Milam, Jr. (Chair) The Honorable Nolan B. Dawkins The Honorable Deborah V. Bryan Lucia Anna Trigiani, Esq.

(As of November 2015)

# Committees of the Judicial Conference of Virginia

The **Judicial Conference of Virginia** was organized to discuss and to consider means and methods of improving the administration of justice in the Commonwealth. Active members include the Chief Justice and Justices of the Supreme Court, all judges of the Court of Appeals and the circuit courts and all retired

Justices and judges of these courts. The Chief Justice serves as President of the Conference. Six circuit court judges, one Court of Appeals judge and one retired judge are elected to serve on the Conference's Executive Committee. The Conference conducts its business through nine standing committees.

#### **Executive Committee**

The Honorable Pamela Baskervill

The Honorable Donald W. Lemons, Chief Justice, Chair The Honorable Glen A. Huff, Chief Judge The Honorable Cleo E. Powell\*, Justice The Honorable Thomas J. Wilson, IV The Honorable Louise M. DiMatteo The Honorable Paul W. Cella The Honorable Mary Jane Hall The Honorable C. Randall Lowe The Honorable John T. Cook

#### **Judicial Administration**

The Honorable Lisa B. Kemler, Judge, Chair, The Honorable Sage B. Johnson, The Honorable Marla Graff Decker, The Honorable Cheryl V. Higgins, The Honorable Bonnie L. Jones, The Honorable Gary A. Hicks, ) The Honorable Joseph W. Milam, Jr., The Honorable Bruce D. White,

#### **Judicial Education**

The Honorable Beverly W. Snukals, Chair The Honorable Rossie D. Alston, Jr. The Honorable Daniel R. Bouton The Honorable Kimberley S. White The Honorable Nolan B. Dawkins The Honorable Steven C. Mahan The Honorable Lorraine Nordlund The Honorable Deanis L. Simmons

(As of November 2015)

## **Committee on District Courts**

The **Committee on District Courts** was created to assist the Chief Justice in the administrative supervision of Virginia's unified court system. Among the statutorily mandated responsibilities of the CDC are recommending new judgeships and certifying the need to fill district court vacancies, authorizing the number of clerks, magistrates and personnel in each district, establishing guidelines and policies for court system personnel and fixing salary classification schedules for district court personnel and magistrates.

Membership of the Committee includes the Chairmen of the Committees for Courts of Justice in the Senate and House of Delegates, two members of each of the Courts of Justice Committees appointed by the respective Chairmen, the Speaker of the House of Delegates, the Majority Leader of the Senate of Virginia, one circuit court judge, two general district court judge and two juvenile and domestic relations district court judge. These judicial members are appointed by the Chief Justice and serve at his pleasure.

#### **Executive Committee**

The Honorable Donald W. Lemons, Chief Justice, Supreme Court of Virginia, Chair The Honorable Michael E. McGinty, Judge Ninth Judicial Circuit The Honorable Pamela O'Berry, Judge, Twelfth Judicial District The Honorable Thomas K. Norment, Jr., Member, Senate of Virginia The Honorable David B. Albo, Member, House of Delegates

#### **Members**

The Honorable Michael E. McGinty, Judge, Ninth Judicial Circuit (2nd term expires 8/31/19)

The Honorable Tanya Bullock, Judge, Second Judicial District (1st term expires 2/28/19)

The Honorable Clarence E. Phillips, Judge, Thirtieth Judicial District (1st term expires 6/30/17)

The Honorable Pamela O'Berry, Judge, Twelfth Judicial District (2nd term expires 9/30/19)

The Honorable Uley N. Damiani, Judge, Eighteenth Judicial District (1st term expires 6/30/17)

The Honorable Ryan T. McDougle, Member, Senate of Virginia

The Honorable Thomas K. Norment, Jr., Member, Senate of Virginia

The Honorable Mark D. Obenshain, Member, Senate of Virginia

The Honorable Richard H. Stuart, Member, Senate of Virginia

The Honorable William J. Howell, Speaker of the House

The Honorable David B. Albo, Member, House of Delegates

Karl R. Hade, Executive Secretary

The Committee is fortunate to have the capable assistance of three Advisory Committees. In combination, these committees provide expertise in every facet of court operation and provide invaluable advice concerning the establishment of administrative policy.

#### **JUDGES ADVISORY COMMITTEE**

The Honorable Pamela Brooks, Judge, Twentieth Judicial District The Honorable Morton V. Whitlow, Judge, Third Judicial District

#### **CLERKS' ADVISORY COMMITTEE**

Ms. Dana Franklin, Clerk, Prince Edward Combined District Courts

Ms. Vicki Tate, Clerk, Wythe General District Court

Ms. Ginger L. Webb, Clerk, Buena Vista Combined District Courts

#### **MAGISTRATES' ADVISORY COMMITTEE**

Mr. Thomas R. Cahill, Chief Magistrate, Second Judicial District Mr. Victor Harrison, Chief Magistrate, Eleventh Judicial District

11/1/14 -10/31/16 (2nd term) 11/1/14-10/31/16 (1st term)

11/1/14-10/31/16 (1st term)

11/1/14-10/31/16 (2nd term)

11/1/14-10/31/16 (1st term)

11/1/14-10/31/16 (1st term)

11/1/14-10 /31/16 (2nd term)

(As of August 2015)

# Committees of the Judicial Conference of Virginia for District Courts

The Judicial Conference of Virginia for District Courts is similar to the Judicial Conference for circuit courts in its mission and responsibilities. Membership includes the Chief Justice, who serves as President and all active judges of the general district and juvenile

and domestic relations district courts. Seven district court judges are elected to serve on the Executive Committee of the Conference. The Conference has a committee structure similar to the Judicial Conference of Virginia.

#### **Executive Committee**

The Honorable Donald W. Lemons, Chief Justice, Supreme Court of Virginia, Chair

#### **General District**

The Honorable Pamela O'Berry, Judge The Honorable Gordon S. Vincent., Chief Judge The Honorable Randal J. Duncan., Judge The Honorable Lisa A. Mayne, Judge

#### **Juvenile & Domestic Relations**

The Honorable Rufus A. Banks, Jr., Judge The Honorable Anita D. Filson, Judge The Honorable Denis F. Soden, Judge The Honorable Elizabeth S. Wills, Judge

#### **Retired Judge**

The Honorable Philip Trompeter, Retired Judge

#### Judge Education General District

The Honorable J. Frank Buttery, Jr., Judge The Honorable Gino W. Williams, Chief Judge The Honorable Tonya Henderson-Stith, Judge The Honorable Becky J. Moore, Chief Judge

#### **Juvenile & Domestic Relations**

The Honorable Ellen White, Judge, Chair The Honorable Michael J. Bush, Chief Judge The Honorable Barry G. Logsdon, Judge The Honorable Denis F. Soden, Judge

#### **Law Revision**

#### **General District**

The Honorable J. Gregory Ashwell, Chief Judge The Honorable William H. Cleaveland, Judge The Honorable Colleen K. Killilea, Judge

#### **Juvenile & Domestic Relations**

The Honorable D. Gregory Carr, Judge, Chair The Honorable Robert S. Brewbaker, Jr., Judge The Honorable Marilynn C. Goss, Chief Judge The Honorable Frank W. Somerville, Chief Judge

#### Nominations, Resolutions & Memorials General District

The Honorable Jacqueline Ward Talevi, Chief Judge, Chair The Honorable Michael J. Cassidy, Chief Judge The Honorable Phillip L. Hairston, Judge The Honorable Roxie O. Holder, Judge

#### **Juvenile & Domestic Relations**

The Honorable Michelle J. Atkins, Judge The Honorable Elizabeth Kellas Burton, Chief Judge The Honorable R. Michael McKenney, Judge The Honorable Florence A. Powell, Judge

(As of January 2016)

# **Access to Justice Commission**

#### Chair

The Honorable S. Bernard Goodwyn, Justice Supreme Court of Virginia

#### Co-Chair

John Whitfield, Executive Director Blue Ridge Legal Services, Inc.

#### **Commission Members**

Mark D. Braley, Executive Director Legal Services Corporation of Virginia

Andrea L. Bridgeman, Associate General Counsel Freddie Mac

The Honorable Deborah V. Bryan, Judge Virginia Beach Juvenile and Domestic Relations District Court

The Honorable Joel C. Cunningham, Judge Halifax Circuit Court

Carl Ayers, Director Virginia Department of Social Services

Tara L. Casey, Director for Pro Bono Service, University of Richmond

Larry T. Harley, Executive Director Southwest Virginia Legal Aid Society, Inc.

The Honorable Tonya Henderson-Stith, Judge Hampton General District Court

George H. Hettrick, Special Counsel Hunton & Williams

James V. Meath, Attorney Williams Mullen

The Honorable Stephen R. McCullough, Judge Court of Appeals of Virginia

Paul D. McWhinney, Deputy Commissioner for Programs/ Director of Family Services Virginia Department of Social Services

Scott C. Oostdyk, Attorney McGuireWoods

Daniel E. Ortiz, Attorney Blankingship and Keith, P.C.

Stephen Otero, Vice President/Sr. Associate General Counsel Capital One

Karl A. Doss, Director Access to Legal Services, Virginia State Bar

Gail Warren, State Law Librarian Supreme Court of Virginia

(As of December 2015)

# Advisory Committee on Domestic Violence Issues in Virginia's Courts

#### **Committee Chair**

The Honorable Avelina S. Jacob, Chief Judge Loudoun County Juvenile and Domestic Relations District Court

#### **Committee Members**

The Honorable J. Bruce Strickland, Judge Stafford County General District Court

The Honorable Claude V. Worrell, Judge Charlottesville Juvenile and Domestic Relations District Court

The Honorable Mary Jane Hall, Judge Norfolk Circuit Court

The Honorable Angela E. Roberts, Judge Richmond City Juvenile and Domestic Relations District Court

The Honorable Tonya Henderson-Stith, Chief Judge Hampton General District Court

The Honorable Richard S. Wallerstein, Jr., Judge Henrico County Circuit Court

Thomas R. Cahill, Chief Magistrate Second Judicial District

Heather A. Page, Chief Magistrate Twenty-fourth Judicial District

Judy S. Smythers, Clerk of Court Nelson County Circuit Court

Nancy Lynn Tierney, Clerk of Court King George Combined District Court

Karl R. Hade, Executive Secretary Supreme Court of Virginia

Mary Alice Trimble, Clerk of Court Charlottesville General District Court

#### Office of the Executive Secretary Committee Staff:

Madelynn Herman, Sr. Domestic Violence Program Analyst Department of Judicial Planning

Cyril W. Miller, Jr., Director Department of Judicial Planning

#### Office of the Executive Secretary Staff:

Lelia Hopper, Director Court Improvement Program

Caroline Kirkpatrick, Director Department of Judicial Education

Eileen Smith, Staff Attorney Department of Legal Research

Kristi Wright, Director
Department of Legislative and Public Relations

<sup>\*</sup>Executive Committee Member

# State Drug Treatment Court Advisory Committee

#### **Committee Chair**

The Honorable Donald W. Lemons, Chief Justice, Supreme Court of Virginia, Chair

#### **Committee Members**

Karl R. Hade, Executive Secretary\*
Office of the Executive Secretary

The Honorable Jack Hurley, Judge\* Tazewell Circuit Court

The Honorable Charles S. Sharp, Judge\* Stafford Circuit Court

The Honorable Jerrauld C. Jones, Judge\* Norfolk Circuit Court

The Honorable Barry Logsdon, Judge Newport News J&DR District Court

Julie Truitt, Programs Manager
Department of Behavioral Health and
Developmental Services

Major Steve Thompson Virginia Association of Chiefs of Police

The Honorable Jack Weisenburger Virginia Sheriff's Association

The Honorable Llezelle Dugger, Clerk Charlottesville Circuit Court

Angela Coleman, Executive Director
Commission on Virginia Alcohol Safety Action Program

Bruce Cruser, Director Program & Services Department of Criminal Justice Services

Deron Phipps
Department of Juvenile Justice

Melanie Meadows, Vice-President Virginia Drug Court Association

Patricia Shaw, President\* Virginia Drug Court Association The Honorable Chadwick S. Dotson, Judge Wise Circuit Court

Bettina Coghill Virginia Community Criminal Justice Assoc.

Cheryl Robinette, Coordinator Tazewell Adult Drug Court

Makita Lewis, Placement Specialist, Family Services Virginia Department of Social Services

Natale Ward, LPC Virginia Association of Community Services Boards

The Honorable Denise Lunsford Commonwealth's Attorneys Association

The Honorable Frederick G. Rockwell, III, Judge Chesterfield Circuit Court

The Honorable Louise DiMatteo, Judge Arlington Circuit Court

Maria Jankowski, Deputy Director Virginia Indigent Defense Commission

The Honorable Charles Dorsey, Judge Roanoke city Circuit Court

Anna Burton
Department of Corrections

#### Staff


Paul DeLosh, Director Judicial Services Department Office of the Executive Secretary

Anna T. Powers, State Drug Court Coordinator Judicial Services Department Office of the Executive Secretary

Brittney Journigan, Drug Court Data Analyst Judicial Services Department Office of the Executive Secretary

\*Executive Committee Member

# 2015 STATE OF THE JUDICIARY REPORT



# Virginia's Judges and Magistrates

#### **Information About Virginia's Judges**

The Justices of the **Supreme Court of Virginia** are elected by a majority vote of each House of the General Assembly for a term of twelve years. Interim appointments are made by the Governor subject to election by the General Assembly at the next regular session. By law, the Chief Justice is selected by a vote of the seven members of the Court.

The **Court of Appeals** Judges are elected by a majority vote of each House of the General Assembly. They serve for eight-year terms. Interim appointments are made by the Governor subject to election by the General Assembly at the next regular session. The Chief Judge is elected by a vote of the eleven judges for a term of four years.

The Judges of the **Circuit Courts** are elected and receive interim appointments in the same manner as the Court of Appeals Judges. The Chief Judge of the circuit is elected for a two-year term by a vote of the judges serving in the circuit.

The Judges of Virginia's **District Courts** are elected by a majority vote of each House of the General Assembly for terms of six years. Vacancies in district court judgeships occurring when the General Assembly is not in session are filled by the circuit court judges of the corresponding circuit. The judges so appointed must be elected by the next session of the General Assembly. Each district has a Chief General District Court Judge and a Chief Juvenile & Domestic Relations District Court Judge, both elected by peer vote for a two-year term. The Chief Judge is the administrative head of the respective courts in the district and is responsible for the management of the courts.

# Justices of the Supreme Court of Virginia

	Date	
	Commenced	<b>Present Term</b>
Donald W. Lemons, Chief Justice	3/16/2000	3/16/2012-3/15/2024
S. Bernard Goodwyn	10/10/2007	2/1/2008-1/31/2020
LeRoy F. Millette, Jr.	8/18/2008	2/1/2009-1/31/2021
William C. Mims	4/1/2010	4/1/2010-3/31/2022
Elizabeth A. McClanahan	8/1/2011	8/1/2011-7/31/2023
Cleo E. Powell	8/1/2011	8/1/2011-7/31/2023
Jane Marum Roush	9/17/2015	9/17/2015-2/12/2016

#### SENIOR JUSTICES OF THE SUPREME COURT OF VIRGINIA

Charles S. Russell Elizabeth B. Lacy Lawrence L. Koontz, Jr. LeRoy F. Millette, Jr.

#### CLERK OF THE SUPREME COURT OF VIRGINIA

Patricia L. Harrington

#### **EXECUTIVE SECRETARY**

Karl R. Hade

(As of December 31, 2015)

# Judges of the Court of Appeals of Virginia

#### **Present Term**

Glen A. Huff, Chief Judge 8/1/2015-7/31/2019 Robert P. Frank 3/16/2007-3/15/2015 Robert J. Humphreys 4/16/2008-4/15/2016 D. Arthur Kelsey 2/1/2015-1/31/2019 William G. Petty 3/16/2006-3/15/2015 Randolph A. Beales 4/16/2015-4/15/2022 Rossie D. Alston, Jr. 3/1/2009-2/28/2017 Stephen R. McCullough 8/1/2015-7/31/2019

Teresa M. Chafin 6/1/2012-5/31/2020 Marla Graff Decker 2/1/2015-1/31/2022

#### SENIOR JUDGES OF THE COURT OF APPEALS OF VIRGINIA

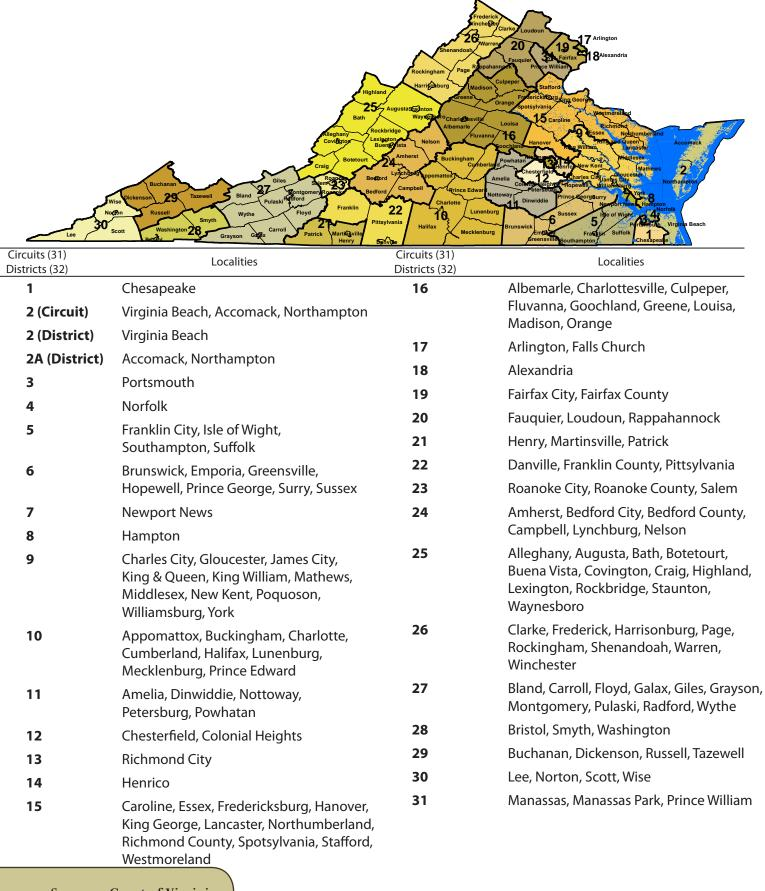
Rudolph Bumgardner, III Jean Harrison Clements James W. Haley, Jr. Robert P. Frank Walter S. Felton, Jr.

#### CLERK OF THE COURT OF APPEALS OF VIRGINIA

Cynthia L. McCoy

(As of December 31, 2015)

# **Judicial Boundaries**



# **Circuit Court Judges**

(As of December 31, 2015)

First Judicial Ci	CILIT

Marjorie T. Arrington	5/1/2008-4/30/2016
John W. Brown	5/1/2008-4/30/2016
Randall D. Smith*	3/1/2013-2/28/2021
Timothy S. Wright	1/1/2015-12/31/2022

#### **Second Judicial Circuit**

Glenn R. Croshaw	8/1/2011-7/31/2019
Steven C. Frucci	2/1/2014-1/31/2022
James Clayton Lewis	1/1/2015-12/31/2022
W. Revell Lewis III	8/1/2011-7/31/2019
Leslie L. Lilley	3/1/2009-2/28/2017
Stephen C. Mahan	10/1/2010-9/30/2018
William R. O'Brien*	2/1/2013-1/31/2021
H. Thomas Padrick Jr.	2/13/2014-2/12/2022
A. Bonwill Shockley	3/16/2008-3/15/2016

#### **Third Judicial Circuit**

James C. Hawks	7/1/2014-6/30/2022
Kenneth R. Melvin	2/1/2010-1/31/2018
William S. Moore Jr.	12/1/2014-11/30/2022
Johnny E. Morrison*	2/1/2015-1/31/2023

#### **Fourth Judicial Circuit**

Michelle J. Atkins	7/1/15-6/30/23
John R. Doyle III*	2/1/09-1/31/17
Junius P. Fulton III	2/1/13-1/31/21
Mary Jane Hall	3/1/09-2/28/17
Jerrauld C. Jones	2/1/09-1/31/17
David W. Lannetti	12/1/14-11/30/22
Everett A. Martin Jr.	3/16/11-3/15/19
Joseph A. Migliozzi Jr.	12/1/14-11/30/22

#### **Fifth Judicial Circuit**

Carl Edward Eason Jr.*	2/1/11-1/31/19
Lawson Wayne Farmer	12/1/14-11/30/22
Robert H. Sandwich Jr.	2/1/14-1/31/22

#### **Sixth Judicial Circuit**

Nathan Curtis Lee	2/1/14-1/31/21
W. Allan Sharrett*	7/1/12-6/30/20

#### **Seventh Judicial Circuit**

Timothy S. Fisher	2/1/14-1/31/22
Gary A. Mills	7/1/15-6/30/23
David F. Pugh	4/1/11-3/31/19
Bryant L. Sugg	12/1/14-11/30/22
C. Peter Tench*	4/1/11-3/31/19

#### **Eighth Judicial Circuit**

Christopher W. Hutton	9/1/11-8/31/19
Bonnie L. Jones	3/1/09-2/28/17
Wilford Taylor, Jr.*	7/1/11-6/30/19

#### **Ninth Judicial Circuit**

B. Elliott Bondurant	1/1/15-12/31/22
Michael E. McGinty*	7/1/12-6/30/20
Richard H. Rizk	7/1/15-6/30/23
Jeffrey W. Shaw	12/1/14-11/30/22

#### **Tenth Judicial Circuit**

Donald Carl Blessing	12/1/14-11/30/22
Joel C. Cunningham	2/1/10-1/31/18
Leslie M. Osborn*	4/1/08-3/31/16
Kimberly S. White	2/1/14-1/31/21

#### **Eleventh Judicial Circuit**

Paul W. Cella*	7/1/11-6/30/19
Dennis M. Martin	7/1/15-6/30/23
Joseph M. Teefey Jr.	1/1/15-12/31/22

#### **Twelfth Judicial Circuit**

Lynn S. Brice	12/1/14-11/30/22
Timothy J. Hauler	7/1/09-6/30/17
David Edward Johnson	12/1/14-11/30/22
Steven Colin McCallum*	7/1/12-6/30/20
Edward A. Robbins, Jr.	12/1/14-11/30/22
Frederick G. Rockwell, III	5/1/10-4/30/18

#### **Thirteenth Judicial Circuit**

2/1/11-1/31/19
7/1/15-6/30/23
10/1/14-9/30/22
1/1/15-12/31/22
7/1/12-6/30/20
4/1/10-3/31/18
12/1/14-11/30/22

# **Circuit Court Judges**

#### **Fourteenth Judicial Circuit**

Lee A. Harris, Jr.	8/1/14-7/31/22
Gary A. Hicks*	2/1/08-1/31/16
John Marshall	7/1/15-6/30/23
Richard S. Wallerstein, Jr.	7/1/12-6/30/20
James Stephen Yoffy	7/1/11-6/30/19

#### **Fifteenth Judicial Circuit**

Sarah L. Deneke	7/1/11-6/30/19
Joseph J. Ellis*	5/1/08-4/30/16
J. Overton Harris	5/1/08-4/30/16
Herbert M. Hewitt	12/1/14-11/30/22
Patricia Kelly	7/1/14-6/30/21
Michael E. Levy	7/1/14-6/30/21
Charles S. Sharp	2/1/09-1/31/17
Harry T. Taliaferro, III	5/1/09-4/30/17
Victoria A. B. Willis	12/1/14-11/30/22
Gordon F. Willis	4/1/15-3/31/23

#### **Sixteenth Judicial Circuit**

Daniel R. Bouton	4/1/08-3/31/16
Cheryl V. Higgins	4/1/07-3/31/15
Richard E. Moore	12/1/14-11/30/22
Timothy K. Sanner*	4/1/11-3/31/19
Susan L. Whitlock	7/1/12-6/30/20

#### **Seventeenth Judicial Circuit**

Louise M. DiMatteo	7/1/12-6/30/20
Daniel S. Fiore, II	7/1/12-6/30/20
William T. Newman, Jr.*	3/1/09-2/28/17

#### **Eighteenth Judicial Circuit**

James C. Clark	1/1/12-12/31/19
Nolan B. Dawkins	5/1/08-4/30/16
Lisa Bondareff Kemler*	3/1/14-2/28/21

#### **Nineteenth Judicial Circuit**

i i i i i i i i i i i i i i i i i i i	
Penney S. Azcarate	7/1/15-6/30/23
Randy I. Bellows	2/1/11-1/31/19
Jan L. Brodie	2/1/09-1/31/17
Grace Burke Carroll	12/1/14-11/30/22
Michael F. Devine	4/1/10-3/31/18
Brett A. Kassabian	2/1/10-1/31/18
Lorraine Nordlund	2/1/10-1/31/18
Daniel Eric Ortiz	1/1/15-12/31/22
David Stanford Schell	2/1/09-1/31/17
Stephen C. Shannon	7/1/15-6/30/23
Robert J. Smith	2/1/08-1/31/16
John M. Tran	7/1/13-6/30/21
Bruce D. White*	1/16/08-1/15/16

#### **Twentieth Judicial Circuit**

Douglas L. Fleming, Jr.	7/1/15-6/30/23
Jeanette A. Irby	12/1/14-11/30/22
Burke F. McCahill*	7/1/08-6/30/16
Jeffrey W. Parker	5/1/09-4/30/17
Stephen E. Sincavage	2/1/14-1/31/22

#### **Twenty-first Judicial Circuit**

Martin F. Clark, Jr.	5/1/11-4/30/19
G. Carter Greer	3/1/14-2/28/21
David V. Williams*	3/1/06-2/28/14

#### **Twenty-second Judicial Circuit**

Joseph W. Milam, Jr.*	2/1/09-1/31/17
Stacey W. Moreau	7/1/12-6/30/20
Clyde H Perdue, Jr.	1/1/15-12/31/22
James J. Reynolds	7/1/14-6/30/21

#### **Twenty-third Judicial Circuit**

William D. Broadhurst	11/1/10-10/31/18
David B. Carson	7/1/14-6/30/21
Charles N. Dorsey	7/1/10-6/30/18
James R. Swanson*	4/1/09-3/31/17

#### **Twenty-fourth Judicial Circuit**

R. Edwin Burnette, Jr.	7/1/15-6/30/23
John T. Cook*	6/1/08-5/31/16
Michael T. Garrett	7/1/15-6/30/23
James W. Updike, Jr.	4/1/14-3/31/22
F. Patrick Yeatts	7/1/11-6/30/19

#### **Twenty-fifth Judicial Circuit**

Michael S. Irvine	7/1/12-6/30/20
Victor V. Ludwig	5/1/08-4/30/16
Charles L. Ricketts, III	7/19/14-2/7/14
Malfourd W. Trumbo*	2/1/12-2/1/20

#### **Twenty-sixth Judicial Circuit**

Bruce D. Albertson	7/1/14-6/30/21
Clifford Lynwood Athey, Jr.	7/1/12-6/30/20
Neil Randolph Bryant	7/1/15-6/30/23
Dennis Lee Hupp	8/1/08-7/31/16
Alexander R. Iden	7/1/15-6/30/23
Ronald Lewis Napier	12/1/14-11/30/22
Clark Andrew Ritchie	12/1/14-11/30/22
Thomas J. Wilson, IV*	5/1/08-4/30/16

## **Twenty-seventh Judicial Circuit**

Bradley W. Finch	12/1/14-11/30/22
Brett L. Geisler	4/1/11-3/31/19
H. Lee Harrell	7/1/15-6/30/23
Marcus H. Long Jr.	7/1/12-6/30/20
Josiah T. Showalter, Jr. *	4/1/14-3/31/22
Robert M. D. Turk	7/1/08-6/30/16

# 2015 STATE OF THE JUDICIARY REPORT

# **Circuit Court Judges**

#### **Twenty-eighth Judicial Circuit**

Sage B. Johnson*	7/1/12-6/30/20
C. Randall Lowe	2/1/09-1/31/17
Deanis L. Simmons	7/1/14-6/30/21

#### **Twenty-ninth Judicial Circuit**

Jack S. Hurley, Jr.	2/1/14-1/31/21
Patrick R. Johnson	5/1/08-4/30/16
Michael Lee Moore*	4/1/10-3/31/18
Richard C. Patterson	12/1/14-11/30/22
Henry A. Vanover	4/1/10-3/31/18

#### **Thirtieth Judicial Circuit**

Chadwick S. Dotson*	7/1/11-6/30/19
Jeffrey Hamilton	12/1/14-11/30/22
John C. Kilgore	7/1/11-6/30/19
Tammy S. McElyea	4/1/14-3/31/21

## **Thirty-first Judicial Circuit**

Lon Edward Farris	8/1/12-7/31/20
Tracy Calvin Hudson	7/1/15-6/30/23
Kimberly A. Irving	7/1/15-6/30/23
Craig D. Johnston*	3/1/09-2/28/17
Steven S. Smith	7/1/15-6/30/23
Carroll A. Weimer	7/1/13-6/30/21

Authorized Judges: 171

Judges: 158

Note: "Authorized Judges" refers to the maximum number of judges stated in Virginia Code § 17.1-507 as of July 1, 2015..

# 2015 STATE OF THE JUDICIARY REPORT

# **Circuit Court Judges**

# Circuit Court Judges Leaving the Bench in 2015

	Circuit	
Honorable V. Thomas Forehand, Jr.	1	Retired July 31, 2015
Honorable Edward W. Hanson, Jr.	2	Retired December 31, 2015
Honorable Dean W. Sword, Jr.	3	Retired January 27, 2015
Honorable Charles E. Poston	4	Retired February 28, 2015
Honorable Rodham T. Delk, Jr.	5	Retired February 28, 2015
Honorable Louis R. Lerner	8	Retired January 27, 2015
Honorable Thomas B. Hoover	9	Retired December 31, 2015
Honorable Pamela S. Baskervill	11	Retired December 31, 2015
Honorable James F. D'Alton, Jr.	11	Retired January 27, 2015
Honorable Harold W. Burgess, Jr.	12	Retired June 30, 2015
Honorable Margaret P. Spencer	13	Retired July 31, 2015
Honorable Richard D. Taylor, Jr.	13	Retired November 30, 2015
Honorable David H. Beck	15	Retired May 31, 2015
Honorable Edward L. Hogshire	16	Retired January 27, 2015
Honorable Charles James Maxfield	19	Retired December 31, 2015
Honorable R. Terrence Ney	19	Retired October 31, 2015
Honorable William N. Alexander, II	22	Retired December 31, 2015

## Circuit Court Judges Taking the Bench in 2015

	Circuit	
Honorable William S. Moore, Jr.	3	Effective December 1, 2015
Honorable David W. Lannetti	4	Effective December 1, 2015
Honorable Joseph A. Migliozzi, Jr.	4	Effective December 1, 2015
Honorable Lawson Wayne Farmer	5	Effective December 1, 2015
Honorable Bryant L. Sugg	7	Effective December 1, 2015
Honorable Jeffrey W. Shaw	9	Effective December 1, 2015
Honorable Donald Carl Blessing	10	Effective December 1, 2015
Honorable Lynn S. Brice	12	Effective December 1, 2015
Honorable David Edward Johnson	12	Effective December 1, 2015
Honorable Edward A. Robbins, Jr.	12	Effective December 1, 2015
Honorable Joi Jeter Taylor	13	Effective December 1, 2015
Honorable Herbert M. Hewitt	15	Effective December 1, 2015
Honorable Richard E. Moore	16	Effective December 1, 2015
Honorable Grace Burke Carroll	19	Effective December 1, 2015
Honorable Jeanette Aldora Irby	20	Effective December 1, 2015
Honorable Ronald Lewis Napier	26	Effective December 1, 2015
Honorable Clark Andrew Ritchie	26	Effective December 1, 2015
Honorable Bradley W. Finch	27	Effective December 1, 2015
Honorable Richard C. Patterson	29	Effective December 1, 2015
Honorable Jeffrey Hamilton	30	Effective December 1, 2015

# **General District Court Judges**

(As of December 31, 2015)

First J		100	 	
	<b>.</b>			

Philip J. Infantino, III	4/1/15-3/31/21
Michael R. Katchmark	7/1/12-6/30/18
Robert G. MacDonald*	1/1/15-12/31/20
Stephen J. Telfeyan	7/1/15-6/30/21

#### **Second Judicial District**

Robert F. Hagans Jr.	7/1/15-6/30/21
Teresa N. Hammons	4/1/10-3/31/16
Elizabeth S. Hodges	2/1/14-1/31/20
Salvatore R. laquinto	2/1/14-1/31/20
Daniel Roger Lahne	7/1/12-6/30/18
Paul David Merullo	12/1/14-11/30/20
Gene A. Woolard*	6/1/10-5/31/16

#### **Second-A Judicial District**

Gordon S. Vincent*	7/1/12-6/30/18
--------------------	----------------

#### **Third Judicial District**

Roxie O. Holder	10/1/12-9/30/18
Douglas B. Ottinger*	2/1/10-1/31/16
Morton V. Whitlow	2/1/10-1/31/16

#### **Fourth Judicial District**

S. Clark Daugherty	5/1/12-4/30/18
Joan E. Mahoney*	2/1/14-1/31/20
Michael Charles Rosenblum	12/1/14-11/30/20
Tasha D. Scott	7/1/15-6/30/21
Bruce A. Wilcox	4/1/15-3/31/21

#### **Fifth Judicial District**

Alfred W. Bates, III*	7/1/11-6/30/17
W. Parker Councill	5/1/08-4/30/14
James A. Moore*	7/1/14-6/30/19

#### **Sixth Judicial District**

C. Ridley Bain	2/1/14-1/31/19
Stephen D. Bloom*	2/1/08-1/31/14
Bruce A. Clark, Jr.	7/1/12-6/30/18
H. Lee Townsend, III	12/1/14-11/30/20

#### **Seventh Judicial District**

Tyneka L. D. Flythe	7/1/15-6/30/21
Richard C. Kerns*	7/1/12-6/30/18
Christopher R. Papile	12/1/14-11/30/20
Michael S. Stein	7/1/15-6/30/21

#### **Eighth Judicial District**

M. Woodrow Griffin, Jr.	4/1/09-3/31/15
Tonya Henderson-Stith	5/1/09-4/30/15
Albert W. Patrick, III*	2/1/08-1/31/14

#### **Ninth Judicial District**

Stephen Ashton Hudgins*	2/1/14-1/31/19
Colleen K. Killilea	11/1/09-10/31/15
Stephanie E. Merritt	12/1/14-11/30/20

#### **Tenth Judicial District**

Charles H. Warren*	4/16/10-4/15/16
J. William Watson, Jr.	2/1/10-1/31/16
Robert G. Woodson, Jr.	6/1/14-5/31/19

#### **Eleventh Judicial District**

Robert Beman Beasley, Jr.	12/1/14-11/30/20
Mayo K. Gravatt*	7/1/12-6/30/18
Ray P. Lupold, III	7/1/14-6/30/19

#### **Twelfth Judicial District**

Keith Nelson Hurley	7/1/13-6/30/19
Matthew Donald Nelson	12/1/14-11/30/20
Pamela O'Berry*	4/1/15-3/31/21
James J. O'Connell, III	7/1/11-6/30/17
Thomas L. Vaughn	7/1/12-6/30/18

#### **Thirteenth Judicial District**

Lawrence B. Cann	7/1/13-6/30/19
David Eugene Cheek, Sr.*	7/1/10-6/30/16
Barbara J. Gaden	4/16/13-4/15/19
David M. Hicks	7/1/15-6/30/21
Jacqueline S. McClenney	12/1/15-11/30/21
Tracy W. J. Thorne-Begland	2/1/13-1/31/19

#### **Fourteenth Judicial District**

George Barton Chucker	7/1/13-6/30/19
B. Craig Dunkum	7/1/15-6/30/21
John K. Honey	11/1/15-10/31/21
Mary B. Malveaux*	7/1/11-6/30/17
L. Neil Steverson	2/1/12-1/31/18

## **General District Court Judges**

#### **Fifteenth Judicial District**

Hugh S. Campbell	7/1/13-6/30/19
Robert Eric Reibach	12/1/14-11/30/20
Ricardo Rigual*	7/1/11-6/30/17
John R. Stevens	4/1/12-3/31/18
J. Bruce Strickland	7/1/13-6/30/19

#### **Sixteenth Judicial District**

William G. Barkley	5/1/08-4/30/14
Edward K. Carpenter	6/1/10-5/31/16
Robert H. Downer, Jr.*	6/1/14-5/31/19
Dale B. Durrer	7/1/14-6/30/19

#### **Seventeenth Judicial District**

Thomas J. Kelley, Jr.	2/1/14-1/31/19
Richard J. McCue*	7/1/14-6/30/19
R. Frances O'Brien	7/1/14-6/30/19

#### **Eighteenth Judicial District**

Donald M. Haddock, Jr.	5/1/08-4/30/14
Becky J. Moore*	2/1/10-1/31/16

#### **Nineteenth Judicial District**

Manuel A. Capsalis	7/1/15-6/30/21
Michael Joseph Cassidy*	2/1/11-1/31/17
Thomas E. Gallahue	4/1/10-3/31/16
Richard E. Gardiner	7/1/13-6/30/19
Michael Joshua Lindner	7/1/15-6/30/21
Lisa A. Mayne	10/1/12-9/30/18
William J. Minor, Jr.	4/1/15-3/31/21
Mitchell I. Mutnick	5/1/10-4/30/16
lan M. O'Flaherty	7/1/14-6/30/20
Mark C. Simmons	4/1/12-3/31/18
Tina L. Snee	7/1/15-6/30/21

#### **Twentieth Judicial District**

J. Gregory Ashwell*	7/1/11-6/30/17
J. Frank Buttery, Jr.	7/1/12-6/30/18
Deborah C. Welsh	7/1/12-6/30/18
Dean S. Worcester	3/1/08-2/28/14

#### **Twenty-first Judicial District**

Edwin A. Gendron, Jr.\* 3/1/11-2/28/17

#### **Twenty-second Judicial District**

Robert L Adams, Jr.	1/1/15-12/31/20
George A. Jones, Jr.*	4/1/12-3/31/18

#### **Twenty-third Judicial District**

Francis W. Burkart, III	11/1/08-10/31/14
J. Christopher Clemens	2/1/09-1/31/15
Vincent A. Lilley	7/1/12-6/30/18
Jacqueline F. Ward Talevi*	2/1/09-1/31/15

#### **Twenty-fourth Judicial District**

Harold A. Black*	4/1/10-3/31/16
Sam D. Eggleston, III	7/1/12-6/30/18
Stephanie S. Maddox	7/1/15-6/30/21

#### **Twenty-fifth Judicial District**

William Harrison Cleaveland	2/1/14-1/31/19
William C. Goodwin	7/1/12-6/30/18
John Gregory Mooney*	2/16/14-2/15/19
Gordon F. Saunders	7/1/10-6/30/16

#### **Twenty-sixth Judicial District**

William W. Eldridge, IV	9/17/15-9/16/21
John Stanley Hart, Jr.	12/1/14-11/30/20
W. Dale Houff*	4/16/12-4/15/18
Amy B. Tisinger	7/1/09-6/30/15
David Shaw Whitacre	4/1/09-3/31/15

#### **Twenty-seventh Judicial District**

J. D. Bolt	7/1/12-6/30/18
Erin J. DeHart	7/1/15-6/30/21
Randal J. Duncan	5/1/10-4/30/16
Gino W. Williams*	4/1/15-3/31/21

#### **Twenty-eighth Judicial District**

V. Blake McKinney*	7/1/12-6/30/18
Fric R. Thiessen	7/1/14-6/30/19

#### **Twenty-ninth Judicial District**

Henry A. Barringer*	7/1/14-6/30/19
George Robert Brittain, II	12/1/14-11/30/20

#### **Thirtieth Judicial District**

Shawn L Hines	1/1/15-12/31/20
Clarence E. Phillips*	7/1/12-6/30/18

#### **Thirty-first Judicial District**

Robert P. Coleman	7/1/15-6/30/21
Wallace Semeon Covington, III	12/1/14-11/30/20
William E. Jarvis*	11/1/12-10/31/18
Angela M. Lemmon	7/1/15-6/30/21

Authorized Judges: 124

Judges: 121

Note: "Authorized Judges" refers to the maximum number of judges stated in Virginia Code § 16.1-69.6:1 as of July 1, 2015.

# Juvenile & Domestic Relations District Court Judges

(As of December 31, 2015)

				- • -
First	ludi	ICIA	l Dic	trict

Rufus A. Banks, Jr.	7/1/11-6/30/17
Eileen Anita Olds*	7/1/14-6/30/19
Larry D. Willis, Sr.	5/1/11-4/30/17

#### **Second Judicial District**

Randall M. Blow	4/1/14-3/31/19
Deborah V. Bryan	5/1/10-4/30/16
Tanya Bullock*	7/1/12-6/30/18
Philip C. Hollowell	12/1/14-11/30/20
Deborah M. Paxson	4/1/12-3/31/18
Deborah L. Rawls	3/1/09-2/28/15
Winship C. Tower	7/1/12-6/30/18

#### **Second-A Judicial District**

Croxton Gordon*	2/1/08-1/31/14
-----------------	----------------

#### **Third Judicial District**

Joel P. Crowe	2/1/12-1/31/18
Earle C. Mobley	12/1/14-11/30/20
Alotha C. Willis*	2/16/14-2/15/19

#### **Fourth Judicial District**

M. Randolph Carlson, II	1/1/12-12/31/17
Lauri D. Hogge	4/1/13-3/31/19
Joseph P. Massey*	2/1/10-1/31/16
Lyn M. Simmons	7/1/15-6/30/21
William P. Williams	6/1/12-5/31/18

#### **Fifth Judicial District**

Robert S. Brewbaker, Jr.	5/1/12-4/30/18
Alfreda Talton-Harris*	4/16/10-4/15/16

#### **Sixth Judicial District**

Carson E. Saunders, Jr.*	6/1/14-5/31/19
Jacqueline R. Waymack	6/1/09-5/31/15

#### **Seventh Judicial District**

2/1/10-1/31/2016
2/1/2011-1/31/2017
4/1/2009-3/31/2015
7/1/2012-6/30/2018

#### **Eighth Judicial District**

Jay Edward Dugger*	7/1/2015-6/30/2019
Deborah S. Roe	5/1/2009-4/30/2015
Robert B. Wilson, V	4/1/2015-3/31/2019

#### **Ninth Judicial District**

Wade A. Bowie	7/1/2012-6/30/2018
Cressondra B. Conyers	7/1/2012-6/30/2018
George C. Fairbanks, IV*	2/1/2010-1/31/2016

#### **Tenth Judicial District**

Marvin H. Dunkum	4/1/2010-3/31/2016
Robert H. Morrison	2/1/2015-1/31/2019
S. Anderson Nelson*	4/1/2009-3/31/2015

#### **Eleventh Judicial District**

Phillip T. DiStanislao	2/1/2015-1/31/2019
Valentine W. Southall, Jr *	10/1/2012-9/30/2018

#### **Twelfth Judicial District**

D. Gregory Carr	2/1/10-1/31/16
Bonnie C. Davis	7/1/11-6/30/17
Vanessa L Jones	1/1/15-12/31/20
Scott David Landry	12/1/14-11/30/20
Jayne Ann Pemberton	12/1/14-11/30/20
J. David Rigler*	7/1/12-6/30/18

#### **Thirteenth Judicial District**

4/1/2015-3/31/2019
5/1/2008-4/30/2015
3/1/2008-2/28/2015
5/16/2012-5/15/2018

#### **Fourteenth Judicial District**

Margaret W. Deglau	7/1/2012-6/30/2018
Rondelle D. Herman*	7/1/2012-6/30/2018
Randall G. Johnson, Jr.	7/1/2012-6/30/2018
Denis F. Soden	7/1/2012-6/30/2018
Stuart L. Williams, Jr.	5/1/2010-4/30/2016

#### **Fifteenth Judicial District**

Phillip U. Fines*	7/1/13-6/30/19
John E. Franklin	7/1/15-6/30/21
Shannon O. Hoehl	7/1/11-6/30/17
Julian W. Johnson	4/1/11-3/31/17
R. Michael McKenney	5/1/15-4/30/21
Andrea M. Stewart	7/1/15-6/30/21
Georgia K. Sutton	2/1/14-1/31/20
Frank G Uvanni	7/1/15-6/30/21
Joseph A. Vance, IV	7/1/13-6/30/19

# **Juvenile & Domestic Relations District Court Judges**

#### **Sixteenth Judicial District**

David M. Barredo	12/1/14-11/30/20
Edward DeJ. Berry	2/1/12-1/31/18
Frank W. Somerville*	7/1/12-6/30/18
Deborah S. Tinsley	12/1/14-11/30/20
Claude V. Worrell	7/1/14-6/30/19

#### **Seventeenth Judicial District**

George D. Varoutsos*	3/16/10-3/15/16
Esther L. Wiggins	2/1/11-1/31/17

#### **Eighteenth Judicial District**

Uley Norris Damiani	2/1/09-2/1/15
Constance H. Frogale*	4/1/11-3/31/17

#### **Nineteenth Judicial District**

Gayl Branum Carr	8/1/12-7/31/18
Glenn L. Clayton, II	10/1/12-9/30/18
Kimberly J. Daniel	7/1/14-6/30/19
Teena D. Grodner	4/16/10-4/15/16
Helen Leiner	2/1/14-1/31/19
Thomas P. Mann	2/1/12-1/31/18
Janine M. Saxe*	2/1/08-1/31/14
Thomas P. Sotelo	2/1/09-1/31/15

#### **Twentieth Judicial District**

Pamela L. Brooks	7/1/11-6/30/17
Avelina S. Jacob*	2/10/14-2/9/19
Jonathan S. Lynn	7/1/11-6/30/17

#### **Twenty-first Judicial District**

Robert L. Bushnell	7/1/14-6/30/19
Susan N. Deatherage*	5/1/14-4/30/19

#### **Twenty-second Judicial District**

Timothy W. Allen	7/1/15-6/30/21
Sarah A. Rice*	2/1/12-1/31/18
Brian H. Turpin	7/1/12-6/30/18
Dale M. Wiley	7/1/10-6/30/16

#### **Twenty-third Judicial District**

Leisa K. Ciaffone	7/1/13-6/30/19
Hilary D. Griffith	7/1/15-6/30/21
Frank W. Rogers, III	1/1/15-12/31/20
Onzlee Ware	12/1/14-11/30/20
John Weber III	7/1/15-6/30/21

#### **Twenty-fourth Judicial District**

Jeffrey P. Bennett	7/1/15-6/30/21
Mary K. Driskill	8/1/15-7/31/21
Robert Louis Harrison, Jr.	2/1/10-1/31/16
H. Cary Payne*	7/1/12-6/30/18
A. Ellen White	2/1/13-1/31/19

#### **Twenty-fifth Judicial District**

Laura L. Dascher*	5/1/14-4/30/20
Anita D. Filson	4/1/2015-3/31/19
Linda Schorsch Jones	12/1/14-11/30/20
Paul A. Tucker	7/1/2011-6/30/17

#### **Twenty-sixth Judicial District**

Kimberly Marion Athey	12/1/14-11/30/20
Anthony Wayne Bailey	12/1/14-11/30/20
Kevin C. Black	7/1/15-6/30/21
Elizabeth Kellas Burton*	5/1/10-4/30/16
Hugh David O'Donnell	4/1/15-3/31/21
William W. Sharp	2/1/13-1/31/19

#### **Twenty-seventh Judicial District**

H. Lee Chitwood	2/1/12-1/31/18
Monica D. Cox*	7/1/12-6/30/18
Bradley G. Dalton	12/1/14-11/30/20
Stephanie Murray Shortt	12/1/14-11/30/20
Robert C. Viar, Jr.	5/1/15-4/30/21

#### **Twenty-eighth Judicial District**

Joseph B. Lyle	7/1/15-6/30/21
Kurt J. Pomrenke*	7/1/13-6/30/19
Florence A. Powell	2/1/08-1/31/14

#### **Twenty-ninth Judicial District**

Michael J. Bush*	4/1/09-3/31/15
Martha P. Ketron	2/1/15-1/31/21

#### **Thirtieth Judicial District**

Ronald Kelley Elkins	12/1/14-11/30/20
Elizabeth S. Wills*	2/1/14-1/31/19

#### **Thirty-first Judicial District**

D. Scott Bailey*	2/1/10-1/31/16
Lisa Michelle Baird	7/1/14-6/30/19
George M. DePolo	5/1/08-4/30/14
H. Jan Roltsch-Anoll	12/1/14-11/30/20
Janice Justina Wellington	7/1/08-6/30/14

Authorized Judges: 134

Judges: 125

Note: "Authorized Judges" refers to the maximum number of judges stated in Virginia Code § 16.1-69.6:1 as of July 1, 2015.


# District Judges Leaving the Bench in 2015

	District	
Honorable Timothy S. Wright	1	Elected to Circuit Court January 1, 2015
Honorable Gerrit W. Benson	2	Retired January 27, 2015
Honorable Calvin R. Depew Jr.	2	Retired January 27, 2015
Honorable William S. Moore Jr.	3	Elected to Circuit Court December 1, 2015
Honorable David W. Lannetti	4	Elected to Circuit Court December 1, 2015
Honorable Joseph A. Migliozzi Jr.	4	Elected to Circuit Court December 1, 2015
Honorable Theodore J. Burr Jr.	6	Retired January 27, 2015
Honorable Bryant L. Sugg	7	Elected to Circuit Court December 1, 2015
Honorable Jeffrey W. Shaw	9	Elected to Circuit Court December 1, 2015
Honorable Lynn S. Brice	12	Elected to Circuit Court December 1, 2015
Honorable Edward A. Robbins Jr.	12	Elected to Circuit Court December 1, 2015
Honorable J. Stephen Buis	13	Retired December 31, 2015
Honorable Joi Jeter Taylor	13	Elected to Circuit Court December 1, 2015
Honorable Herbert M. Hewitt	15	Elected to Circuit Court December 1, 2015
Honorable David F. Peterson	15	Retired December 31, 2015
Honorable Richard E. Moore	16	Elected to Circuit Court December 1, 2015
Honorable Grace Burke Carroll	19	Elected to Circuit Court December 1, 2015
Honorable M. Lee Stilwell Jr.	22	Retired June 30, 2015
Honorable Joseph P. Bounds	23	Retired January 27, 2015
Honorable Joseph M. Clarke II	23	Died July 20, 2015
Honorable Ronald Lewis Napier	26	Elected to Circuit Court December 1, 2015
Honorable Bradley W. Finch	27	Elected to Circuit Court December 1, 2015
Honorable Martha P. Ketron	29	Not Re-Elected February 6, 2015
Honorable Richard C. Patterson	29	Elected to Circuit Court December 1, 2015

# District Judges Taking the Bench in 2015

	District	
Honorable Philip C Hollowell	2	Effective December 1, 2015
Honorable Paul David Merullo	2	Effective December 1, 2015
Honorable Earle C Mobley	3	Effective December 1, 2015
Honorable Michael Charles Rosenblum	4	Effective December 1, 2015
Honorable H. Lee Townsend III	6	Effective December 1, 2015
Honorable Christopher Roy Papile	7	Effective December 1, 2015
Honorable Stephanie E. Merritt	9	Effective December 1, 2015
Honorable Robert Beman Beasley, Jr.	11	Effective December 1, 2015
Honorable Scott David Landry	12	Effective December 1, 2015
Honorable Matthew Donald Nelson	12	Effective December 1, 2015
Honorable Jayne Ann Pemberton	12	Effective December 1, 2015
Honorable Robert Eric Reibach	15	Effective December 1, 2015
Honorable Victoria A. B. Willis	15	Effective December 1, 2015
Honorable David M Barredo	16	Effective December 1, 2015
Honorable Deborah S. Tinsley	16	Effective December 1, 2015
Honorable Onzlee Ware	23	Effective December 1, 2015
Honorable Linda Schorsch Jones	25	Effective December 1, 2015
Honorable Kimberly Marion Athey	26	Effective December 1, 2015
Honorable Anthony Wayne Bailey	26	Effective December 1, 2015
Honorable John Stanley Hart, Jr.	26	Effective December 1, 2015
Honorable Bradley G Dalton	27	Effective December 1, 2015
Honorable Stephanie Murray Shortt	27	Effective December 1, 2015
Honorable George Robert Brittain, II	29	Effective December 1, 2015
Honorable Ronald Kelley Elkins	30	Effective December 1, 2015
Honorable Wallace Semeon Covington, III	31	Effective December 1, 2015
Honorable H. Jan Roltsch-Anoll	31	Effective December 1, 2015

# 2015 STATE OF THE JUDICIARY REPORT



# **Magistrate System Regions**



Regions (8)	Judicial Circuits	Judicial Districts	
1	27th, 28th, 29th, 30th	27th, 28th, 29th, 30th	
2	21st, 22nd, 23rd, 24th, 25th	21st, 22nd, 23rd, 24th, 25th	
3	6th, 10th, 11th, 12th	6th, 10th, 11th, 12th	
4	16th, 20th, 26th	16th, 20th, 26th	
5	17th, 18th, 19th, 31st	17th, 18th, 19th, 31st	
6	9th, 13th, 14th, 15th	9th, 13th, 14th, 15th	
7	2nd, 3rd, 4th	2nd, 2nd-A, 3rd, 4th	
8	1st, 5th, 7th, 8th	1st, 5th, 7th, 8th	

## **Information About Virginia's Magistrates**

Magistrates provide an independent, unbiased review of criminal complaints brought to the office by police officers or the general public. Their duties include issuing various types of processes such as arrest warrants, summonses, emergency protective orders, search warrants, subpoenas, mental health orders, and emergency medical orders. Magistrates conduct bond

hearings to determine bail in instances in which an individual is arrested and accept prepayments for traffic infractions and minor misdemeanors. Magistrates also serve as hearing officers for tax setoff hearings.

(As of March 2015)

#### **REGION ONE**

#### **Twenty-seventh Judicial Circuit/District**

Alan Dale Cash

Crystal Dawn Cultice

**Charles Warren Davis** 

Karen Sue Garnand

Ashley Jean Johnson

Robert Harrison Keller

Susan Elaine Kinser

Dane E.M. Little

Jill M. Long\*

Christopher Steven McCraw

Michael Lee Mitchell

Thomas Neil Osborne

Everett G. Puckett

Anthony Lee Rowlett

Freddie Lee Sweet

Jeremy F. West

Christina Kendrick Whitlock

David Deric Wigand

Michael Terrence Williams

Kristi Gross Wilson

Jeffrey Lyle Wright

#### **Twenty-eighth Judicial Circuit/District**

**David Christopher Fields** 

Tamala Hess Gillespie

Mary Johanna Hanzlik\*

Thomas A. Hess

Chasity Hope Perkins-Bush

Mary S. Rouse

Elizabeth Lynn Snead-Combs

James Franklin Weaver

#### **Twenty-ninth Judicial Circuit/District**

Aimee Baxter Corbett

Albert Wayne Hagy

**David Lee Hughes** 

Kevin T. McGlothlin

Carolyn Sue Mullins

Zackary Alan Stoots

#### **Thirtieth Judicial Circuit/District**

Sheldon Todd Adams

Sandy L. Bailey

**Kevin Wesley Cisney** 

Steven Craig Davis

Christie D. Fields

Mona Gaile Freeman

**Andrew Curtis Gardner** 

Janice Susan Garland

Audie L. Kennedy

Jonathan Wayne Robbins\*

Russell Eric Skorupa

Patricia M. Wynn

Joanna Braswell Zimmerman

#### **REGION TWO**

#### **Twenty-first Judicial Circuit/District**

Bonnie R. Bowman

Jordan Scott Bray

Cynthia Lynn Corns

Ann M.S. Hylton\*

Connie A. Lawson

Courtney Denise Reid

Larry Joe Robinett, II

#### **Twenty-second Judicial Circuit/District**

James William Adkins, Jr.

Joseph Allan Blair

Shannon Leigh Cauley

Joyce Williamson Crews

Lauren Nicole Gardner

Caroline E. Jones

David Benjamin McKaig

Joel Severin Nelson

James Dillon Perl

Cynthia Mae Stevens

Joshua Behner Twiggs

#### **Twenty-third Judicial Circuit/District**

Harry Allen Bither

Jamie Kiser Capaldo

Sarah Elisabeth Childress

Elizabeth Logan Chitwood

Lee Carter Edwards-Davis

Jenna Blair Humphries

Sarah R. King

\*Chief Magistrate

# REGION TWO (continued) Twenty-third Judicial Circuit/District (continued)

Josiah Dean Leonard Tiffany Anne Overfelt Stephen Daniel Poff\* Allen W. Secrist Michael Brian Tracey Jason Robert Walsh Robert L. Warren Cynthia Lee Woods

#### **Twenty-fourth Judicial Circuit/District**

Jack William Creasy
Robert Clemm Goad, Jr.
Aubrey Howard Hall, Jr.
Peyton Clark Hash
Jeffrey Allen Hesson
Kang Hwan Lee
Michael John Levens
Deborah Ann Metts
Andrew John Michael
Kristen Dana Pettibone
Barbara Jean Pryor
Laurie Lynn Riddles
Katty Bee Sievers
Catherine L. Thompson
Brenda Faye Young

#### **Twenty-fifth Judicial Circuit/District**

Kimberly Fleshman Hensley Alan Lee Hicks Kathleen Marie Lee Allison Kelly McCray Judith Owens Kitty M. Saunders William Painter Simmons Charles Glisson Smith Eric Douglas Stephenson Robyn Renee Wilhelm Charlene May Worley

# REGION THREE Sixth Judicial Circuit/District

David Lewis Blount
Neill Collins Bradley\*
Sarah Elizabeth Catherman
Amelia Owens Covington
David K. Hoque
Caleb Samuel Kramer
David Earl Lanier, Jr.
Bradley Taylor Mead
Thweatte G. Ozlin

Walter W. Robinson, Jr. Deborah H. Wilson Robert Cochran Wrenn, Jr.

#### **Tenth Judicial Circuit/District**

Avi Baruch Efreom
John Anthony Ellis
David Brian Hawks, Jr.
Kathryn Atkins Jackson
Qiana Chenae Jones
Edmund Walter Newman, Jr.
John Kenneth Pitts
Christopher Alexander Salerno
Jason Hunter Spindle
William Joseph Waller, Jr.
Hannah Marie Whitten

#### **Eleventh Judicial Circuit/District**

Jennifer Elizabeth Chapman Chyrel Cutler Sherry Joy Grizzard David Matthew Guipe Victor R.H. Harrison, III\* Lynnette Odella Hill Joseph A. Kelly, II Jacob Max Lubetkin Jeremy Cornell Ridgeway Robert Clayton Smith Richard Wallace Stevenson Amy R. von Kelsch C. Jacquelyn Whigham

#### **Twelfth Judicial Circuit/District**

Leigh Hill Ashtiani-O'Connell Jonathan Morris Barnett Herell W. Carneal, Jr. Drew Peter Fisher Ciurpita Daniel John Holser\* Daniel Lawrence Holt Gregory Alan Lush Donald Lacy Newcomb Nathan Michael Roberts Tameka Winston Robinson Roman Michael Tedeschi Zohra Wakilpoor Michael Scott Znotens

#### **REGION FOUR**

#### **Sixteenth Judicial Circuit/District**

Avnel Alair Coates Mary Jane Connelly Ruth Ann Dalsky

Elizabeth Rose Doudera

Amanda Paige Drumheller

Jill Harriet Ezersky

Jennifer Suzanne Heishman

Richard Allen Lillard

David A. Pennington

Michelle Jovan Scott

Nikki Andrea Sheridan

Sara Elizabeth Talley

Tyler W. Weimorts

Jason Blair Yarashes

#### **Twentieth Judicial Circuit/District**

James M. Bailor Lawrence D. Black\* Lawrence Conneen Robert Alex Franchok, Jr. C. Milton Harding Louis E. Kroiz

Ashleigh Ryan Levi

Lynn Thompson

## **Twenty-sixth Judicial Circuit/District**

Dena Louise Anderson

Carl Ernest Avery, Jr.

Courtenay W. Canedy

John Russell Clanahan

Aimee Renee Cook

Thomas A. Howell

James Alan Koblish

Leah Louise Lorenz

Monica Lynne Martin\*

Leilani A. Monahan

Michael Joseph Plecnik

Sean Douglas Rankin

**Nettie Arthur Rogers** 

Samuel Willis Thomason

Kathy L. Weakley

Johann P. Wehrle

Phyllis Armentrout Wong

#### **REGION FIVE**

#### **Seventeenth Judicial Circuit/District**

Bruce Charles Adam\*
Jason Matthew Brayton-Lewis
Paul Wilkes Koshetar
John David Kuntz
Shawn B. Lassiter

Benjamin Allen Plummer Scott Lawrence Scher George L. Yaksick, Jr.

#### **Eighteenth Judicial Circuit/District**

Allison Arnold

Barbara Richards Campbell

Bernadette Carol Golinowski

**Robert James Jones** 

**Richard Miles Mollison** 

Holly Sando Rieck

Adam Dominic Willard

#### **Nineteenth Judicial Circuit/District**

Claude J. Beheler\*

Richard Thomas Benderoth

Jonathan B. Bolls

Claude Jacob Bradshaw

Dennis E. Brown

Frederick Bubenhofer

Patricia J. Colgan

Bradley G. Doane

Alyssa D. Emery

**Bradley Alan Farrell** 

Jon Scott Graft

Sylvia Youngsil Hong

Kevin Alan Kleponis

Jacqulyn Pearl Kessel Lane

Susan Elaine Leary

Gina Marie Lunsford

William Loyd Manning

Marla G. McCormick

Kvle C. Schumacher

Andrea Brooke Sirianni

Wilson Talavera

Brian Gilbert Troxler

Justin Michael Wieneke

#### **Thirty-first Judicial Circuit/District**

Alexander Brandler

Cherrelle Martina Bruton

Helen Chong

Jennifer Ashley Christie

Tara L. Crum

Ashley Renae Erickson

David James Fox

Devan Lee Kirk

William N. Klossner

Bill J. Lipsky

Rohit Abraham Mathew

Lawrie Falck Moncure\*

Latonya C. Morris

# REGION FIVE (continued) Thirty-first Judicial Circuit/District (continued)

James Avery Ortte Gary Lee Talbot Candra Ann Walker

# REGION SIX Ninth Judicial Circuit/District

James Alan Beall
Meghan Anne Cox
Heather Dawn Farr
Harvey Bruce Heath
James Michael Lamprecht
Dominick Rocco Littman
Herman W. Moore
James Douglas Mounts
M. Virginia Munoz\*
Edward B. Rondomanski
Suzette M. Sapp
Joshua G. Shrieves
Ryan Christopher Vaughn

#### **Thirteenth Judicial Circuit/District**

John M. Becton
Martesha M. Bishop
Micah Shawn Blankenship
Marissa Anne Boyce
Danielle Annette Ferguson
William Thomas Murray, II
Joe Dennis Norris
Charise Anne Pastor
Pamela Ingram Runyon
Eugene Raymond Shelton, Jr.
Alfred Jennings Stone, Jr.
Gary Michael Wooldridge\*

#### **Fourteenth Judicial Circuit/District**

Jovonni E. Armstead Robert Colmand Blosser, V Rana Nicole Clegg Robert Glenn Hearns Rosanne D. Ibanez Latoya Marie Jackson JEnrique Melvin Madden Sara E. Munoz Madilyn Elaine Pierce Lorna Elizabeth Port Tony Sylvester Tate, Sr. Yvette Ayala Via\* Jeffrey Brian Znotens

# REGION SIX (continued) Fifteenth Judicial Circuit/District

Thomas William Anderson Carolyn Stalnaker Barrett Qiana Cordel Brandon Ramon Lewis Carter Hansi Stevenson Chowdhry Ryan W. Cunningham Thomas R. Dew Tara Louis Estwick Carl Edmund Failmezger Pandora Shea Farmer Jonathan Glenn Goodpasture Susan D. Harris Kaityn Sachetta Herzig Jason James Holder Kristen Marie Johnson Lydia Lovelace King Jennifer Erin Miller Aaron P. Moores Trisha H. Myers Floyd Scott Risley Clifford Yarborough Rose\* Valerie Louise Stepp Jane Elizabeth Tomiko **Erika Tynes Winston** Dawn Michelle Young

# REGION SEVEN Second Judicial Circuit/District

Terri Edwards Abel Beverly L. Anderson Blake Garrett Anderson Kellee Ruth Bland Patrick D. Blankenship Thomas Richard Cahill\* Bertram Basil Cowell **Daniel Richard Danielson** Kelly D. Donnellan **Velber Covington Harris** Douglas Page Kellam Matthew Ryan Lewis Sarah Perry Lewis Walter A. Liffick Jeremy Layne Miller Duane W. Phillips Brittany A. Russell-Taylor Paul Eugene Sutton, II Andrew Ross Truitt Carl Glen Twiford Peter Ganzel Wales Sonjia M. Wheaton Tamyra L Whitehead

# 2015 STATE OF THE JUDICIARY REPORT

# Magistrates

#### **Third Judicial Circuit/District**

Hyae-Min Sarah Chang Candice Lateisha Grimes Richard George Hallenback, Jr. Brandi Denise Mullins Kandace Joyce Turner Amanda Josephine Winchester

#### **Fourth Judicial Circuit/District**

Tracy Rani Trickett Chory Edwin Rogers Consolvo\* **Andrew Louis Gabriel** Andrew Joseph Galle Kimberly Lynette Hutson Shawntina Yvette Kingwood Carly Mills Kramer Nicole Amber Lawson Ryan Johnston McLaughlin Christopher Ian Midgett Evelyn Gudrun Ortolani Richard J. Salvadore Michael Gerard Sternberg Laura Eve Tsai **David Anthony Vitto** Aaron Montreal Ziglar

# REGION EIGHT First Judicial Circuit/District

Sue Bailey Breasette Sarita D. Chandler HeeJoon Kim Holt Joseph William Knowles Marguerite Forker Laraia Gary E. Mason Robert Frank Noote, IV\* Larry Arthur Ray

#### **Fifth Judicial Circuit/District**

Angela Lyn Desmond Sean Patrick Dolan\* Robert Donovan Harness Larry Allen Jacobs Natalie Cara Martin Mandy Leigh Owens Samuel Steven Perfetti Elizabeth Casby Stahlman

#### **Seventh Judicial Circuit/District**

Sherri Lynn Dudley Douglass S. Hertz Gregory James Kaliris Shane A. Lacasse Barbara C. Mahady Ng Kwet Choy Derek Ng Sui Hing Valla Vonga Olliver, II\* Brandon Earl Washington Anna B. Wogan

#### **Eighth Judicial Circuit/District**

Kara S. Akins
Aaron Michael Block
Thomas P. Chisman
Juanita Marie Murkey
Lauren Cara Murphy
Philip Warren Spratley, III
Rachel Elizabeth Welch

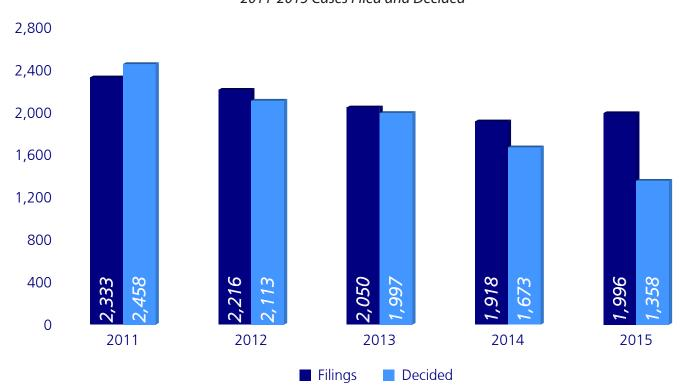
#### OFFICE OF THE EXECUTIVE SECRETARY STAFF

**Shawn Ouentin Barnes** David B. Brumit Mason L. Byrd John William Campbell Charles Noel Crum Edith Elizabeth Edwards-Talbot **Garland Wayne Frye** Jonathan Elder Green Paul Gregory, Jr. Robert D. Hellyer Fred L. Jackson Jeffrey Carson Lanham Don McCown, Jr. Heather Ann Page Ramanathan Michael Paranthaman James Scorzelli Carolyn St. Clair Cheryl Anita Thompson

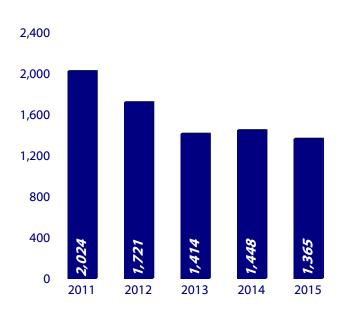
# Statistical Information In Brief

# **Supreme Court of Virginia**

Display 5 **Supreme Court of Virginia**2011-2015 Cases Filed and Decided

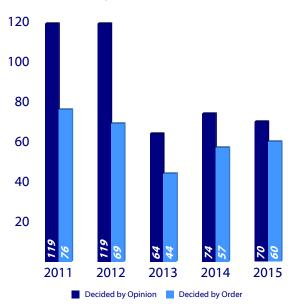


Display 6 **Supreme Court of Virginia**2011-2015 Appeals Granted and Refused



Display 7 **Supreme Court of Virginia**2011-2015 Appeals/Petitions Decided by

Opinions and Orders



# Table 5 **Supreme Court of Virginia**Statistical History 2011-2015

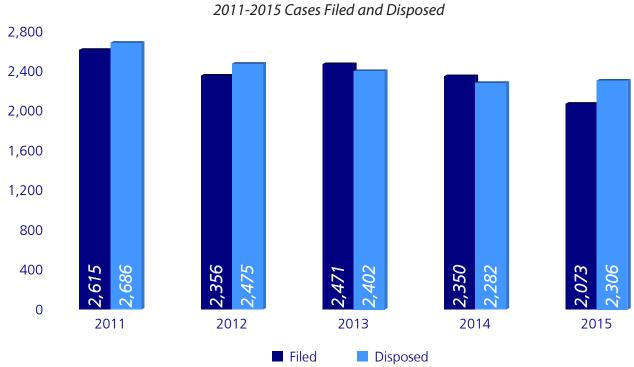
	2011	%Change	2012	%Change	2013	%Change	2014	%Change	2015	%Change	%Change 2011-2015
APPEAL PETITIONS	2011	/ochange	2012	/ochange	2013	/ochange	2017	/ochange	2013	/ochange	/ochange 2011 2015
Granted	<del> </del>										
Appeals of Right	11	-21.4%	10	-9.1%	3	-70.0%	11	266.7%	5	-54.5%	-54.5%
Civil Granted	101	-33.6%	89		79		89		79		-21.8%
Criminal Granted	31	-36.7%	17		25		23		22		-29.0%
Habeas Appeals Granted	5		4		3		6				20.0%
Cases Certified from CAV	0	-100.0%	0		0		0		0		0.0%
Certified Questions of Law Accepted	4		3		2	-33.3%	2	0.0%	1		-
Remanded from U.S. Supreme Court	0		0		0		0		0		_
Total	152	0.0%	123	-19.1%	112	-8.9%	131	17.0%	113	-13.7%	-25.7%
Refused											
Civil	537	5.7%	488	-9.1%	372	-23.8%	341	-8.3%	342	0.3%	-36.3%
Criminal	1,120	-10.3%	999	-10.8%	841	-15.8%	691	-17.8%	630	-8.8%	-43.8%
Habeas Appeals	125	25.0%	110	-12.0%	89	-19.1%	74	-16.9%	50	-32.4%	-60.0%
Total	1,872	-2.4%	1,598	-14.6%	1,302	-18.5%	1,106	-15.1%	1,022	-7.6%	-45.4%
	i										
Total Granted/Refused/Rejected/Procedural Dismissal	2,024	-5.4%	1,721	-15.0%	1,684	-2.1%	1,448	-14.0%	1,365	-5.7%	-32.6%
·											
ORIGINAL JURISDICTION PETITIONS											
Docketed	1	0.0%	3	-	0	-100.0%	0	0.0%	1	100.0%	0.0%
Awarded											
Writ of Habeas Corpus	25	-28.6%	14	-44.0%	12	-14.3%	9	-25.0%	11	22.2%	-56.0%
Writ of Mandamus	0	0.0%	0	0.0%	0	0.0%	0	0.0%	0	0.0%	0.0%
Writ of Prohibition	0	0.0%	0	0.0%	0	0.0%	0	0.0%	0	0.0%	0.0%
Writ of Actual Innocence	2		1	0.0%	1	0.0%	0		0		0.0%
Total	27	-22.9%	15	-44.4%	13	-13.3%	9	-30.8%	11	22.2%	-59.3%
Refused											
Writ of Habeas Corpus	324		284		218		161	-26.1%	147		-54.6%
Writ of Mandamus	69		81	17.4%	77		45	-41.6%	57		-17.4%
Writ of Prohibition	8	700.0%	2		4		5	25.0%	6		-25.0%
Writ of Actual Innocence	5		7	101070	1		5		1	00.070	-80.0%
Total	406	1.2%	374	-7.9%	300	-19.8%	216	-28.0%	211	-2.3%	-48.0%
Total Docketed, Awarded, and Refused	434	-0.7%	392	-9.7%	313	-20.2%	225	-28.1%	223	-0.9%	-48.6%
SUMMARY											
Grand Total of Cases Decided	2,458	-4.6%	2,113	-14.0%	1,997	-5.5%	1,673	-16.2%	1,358	-18.8%	-44.8%
							·				
Total Petitions Filed Annually	2,333	-6.1%	2,216	-5.0%	2,050	-7.5%	1,918	-6.4%	1,996	4.1%	-14.4%

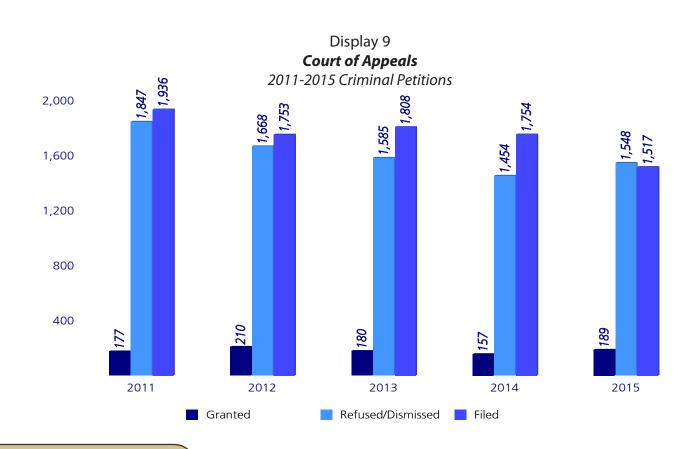
SCV Case Types Filed

SCV Case Types	2011	%Change	2012	%Change	2013	%Change	2014	%Change	2015	%Change	%Change 2011-2015
Actual Innocence	4	-20.0%	7	75.0%	1	-85.7%	5	400.0%	2	-60.0%	-50.0%
Certified Questions of Law	6	-	3	-	3	0.0%	1	-66.7%	1	0.0%	-
Civil	600	-3.8%	600	0.0%	542	-9.7%	578	6.6%	547	-5.4%	-8.8%
Commonwealth Appeals	3	-25.0%	6	100.0%	5	-16.7%	6	20.0%	2	-66.7%	-33.3%
Criminal	1120	-15.0%	1016	-9.3%	874	-14.0%	810	-7.3%	974	20.2%	-13.0%
Death Penalty	3	200.0%	1	-66.7%	0	-100.0%	0	0.0%	0	-	-100.0%
Disciplinary Board	4	100.0%	4	0.0%	0	-100.0%	3	300.0%	3	-	-25.0%
Disciplinary Court	3	-40.0%	2	-33.3%	1	-50.0%	1	0.0%	1	0.0%	-66.7%
Habeas Corpus Appeals	119	5.3%	124	4.2%	130	4.8%	113	-13.1%	92	-18.6%	-22.7%
Injunction Appeals	13	18.2%	7	-46.2%	8	14.3%	9	12.5%	12	33.3%	-7.7%
Interlocutory Appeals	0	-100.0%	3	300.0%	0	(300)	2	-200.0%	0	-	0.0%
Other	0	0.0%	12	0.0%	27	-	27	0.0%	25	-7.4%	-
State Corporation Commission	2	-77.8%	3	50.0%	5	66.7%	6	20.0%	4	-33.3%	100.0%
Workers Compensation	16	77.8%	7	-56.3%	14	100.0%	8	-42.9%	10	25.0%	-37.5%
Writ of Habeas Corpus	358	16.2%	317	-11.5%	330	4.1%	266	-19.4%	253	-4.9%	-29.3%
Writ of Mandamus	76	5.6%	99	30.3%	105	6.1%	72	-31.4%	64	-11.1%	-15.8%
Writ of Prohibition	6	500.0%	5	-16.7%	5	0.0%	11	120.0%	6	-45.5%	0.0%
Totals	2,333	-6.1%	2,216	-5.0%	2,050	-7.5%	1,918	-6.4%	1,996	4.1%	-14.4%

# Court of Appeals of Virginia







# 2015 STATE OF THE JUDICIARY REPORT

# **Statistical Information**

# Table 6 **Court of Appeals**Statistical History 2011-2015

Cases Filed	2011	%Change	2012	%Change	2013	%Change	2014	%Change	2015	%Change	%Change 2011-2015
Criminal Petitions*	1,931	-6.8%	1,751	-9.3%	1,806	3.1%	1,747	-3.3%	1,512	-13.5%	-21.7%
Domestic Relations	279	21.8%	268	-3.9%	251	-6.3%	242	-3.6%	236	-2.5%	-15.4%
Workers' Compensation Commission	176	2.3%	122	-30.7%	196	60.7%	145	-26.0%	101	-30.3%	-42.6%
Administrative Agency	31	-6.1%	33		33	0.0%	23	-30.3%	17	-26.1%	-45.2%
Original Jurisdiction	40	-23.1%	39	-2.5%	42	7.7%	31	-26.2%	27	-12.9%	-32.5%
No Jurisdiction **	123	-4.7%	113	-8.1%	117	3.5%	124	6.0%	132	6.5%	7.3%
Other ***	35	0.0%	30	-14.3%	26	-13.3%	38	46.2%	48	26.3%	37.1%
Total	2,615	-3.9%	2,356	-9.9%	2,471	4.9%	2,350	-4.9%	2,073	-11.8%	-20.7%
Final Dispositions											
Non-Criminal	666	10.1%	606	-9.0%	623	2.8%	630	1.1%	539	-14.4%	-19.1%
Criminal	2,020	-9.4%	1,869	-7.5%	1,779	-4.8%	1,652	-7.1%	1,767	7.0%	-12.5%
Total	2,686	-5.3%	2,475	-7.9%	2,402	-2.9%	2,282	-5.0%	2,306	1.1%	-14.1%
Disposition of Appeals											
Published Opinions	88	-8.3%	121	37.5%	78	-35.5%	76	-2.6%	88	15.8%	0.0%
Unpublished Opinions	327	-19.3%	284	-13.1%	300	5.6%	327	9.0%	295	-9.8%	-9.8%
Orders	391	15.7%	369	-5.6%	374	1.4%	382	2.1%	316	-17.3%	-19.2%
Total	806	-3.9%	774	-4.0%	752	-2.8%	785	4.4%	699	-11.0%	-13.3%
Cases Appealed to the Supreme Court of Virginia	1,190	-14.3%	1,092	-8.2%	956	-12.5%	881	-7.8%	1,058	20.1%	-11.1%
Criminal Petitions											
Filed	1,936	-6.7%	1,753	-9.5%	1,808	3.1%	1,754	-3.0%	1,517	-13.5%	-21.6%
Granted	177	-17.3%	210	18.6%	180	-14.3%	157	-12.8%	189	20.4%	6.8%
Refused/Dismissed/Other	1,847	-11.5%	1,668	-9.7%	1,585	-5.0%	1,454	-8.3%	1,548	6.5%	-16.2%
Percent Granted	8.8		11.2		10.2		9.69		10.88		
Pre-Trial Petitions Filed by Commonwealth											
Filed	21	-16.0%	24	14.3%	13	-45.8%	20	53.8%	28	40.0%	33.3%
Granted	9	-18.2%	12	33.3%	6	-50.0%	8	33.3%	15	87.5%	66.7%
Refused/Dismissed/Other	14	0.0%	10	-28.6%	12	20.0%	5	-58.3%	9	80.0%	-35.7%
Original Jurisdiction											
Filed											
Habeas Corpus	7	-46.2%	6	-14.3%	6	0.0%	4	-33.3%	3	-25.0%	-57.1%
Mandamus/Prohibition	14	-17.6%	9	-35.7%	9	0.0%	10	11.1%	8	-20.0%	-42.9%
Actual Innocence	19	-13.6%	24		27	12.5%	17	-37.0%	16	-5.9%	-15.8%
Total	40	-23.1%	39	-2.5%	42	7.7%	31	-26.2%	27	-12.9%	-32.5%
2: 1											
Disposed		46.70/		50.00/	_	F0 00/	,	0.00/	_	E0.00/	62.50/
Habeas Corpus	8	-46.7%	4		6	50.0%	6 3	0.0%	3	-50.0%	-62.5%
Mandamus/Prohibition Actual Innocence	19 23	11.8% 4.5%	8 21	-57.9% -8.7%	10 26	25.0% 23.8%	20	-70.0% -23.1%	13 16	333.3% -20.0%	-31.6% -30.4%
Total	50	-7.4%	33		42	27.3%	20	-23.1%	32	10.3%	-30.4%
Appeals of Right	30	-7.470	33	-34.070	72	27.570	23	-51.070	32	10.570	-30.070
Filed											
Domestic Relations	279	21.8%	268	-3.9%	251	-6.3%	242	-3.6%	236	-2.5%	-15.4%
Workers' Compensation Commission	176	2.3%	122		196	60.7%	145	-26.0%	101	-30.3%	-42.6%
Administrative Agency	31	-6.1%	33		33	0.0%	23	-30.3%	17	-26.1%	-45.2%
No Jurisdiction**	123	-4.7%	113		117	3.5%	124	6.0%	132	6.5%	7.3%
Other ****	9	28.6%	4		11	175.0%	11	0.0%	15	36.4%	66.7%
Total	618	8.4%	540		608	12.6%	545	-10.4%	501	-8.1%	-18.9%
	510	370	310	. 2.0 /0		. 2.070	3 13	. 51.170	501	3.170	.0.570
T. (.   C   E'  .	2,615	-3.9%	2,356	-9.9%	2,471	4.9%	2,350	-4.9%	2,073	-11.8%	-20.7%
Total Cases Filed											

<sup>\*</sup>Does not include contempt.

<sup>\*\*</sup> These are cases over which the Court of Appeals does not have jurisdiction and which are candidates for transfer to the Supreme Court of Virginia, pursuant to Code § 8.01-677.1. Prior to 1995, these cases were counted under the "Administrative Agency" category.

<sup>\*\*\*</sup>Includes concealed weapons applications, appeals by the Commonwealth before the end of trials and contempt.

# **Trial Court Caseload Statistics**

Table 7

Circuit Courts

2006-2015 Historical Summary

Year	Filings	Percent Change	Dispositions	Percent Change
2006	289,809	4.1%	279,336	3.8%
2007	297,177	2.5%	284,742	1.9%
2008	291,733	-1.8%	289,095	1.5%
2009	288,407	-1.1%	285,172	-1.4%
2010	289,378	0.3%	279,363	-2.0%
2011	283,648	-2.0%	283,432	1.5%
2012	284,951	0.5%	279,084	-1.5%
2013	288,066	1.1%	278,501	-0.2%
2014	281,355	-2.3%	241,967	-13.1%
2015*	384,875	36.5%	362,628	49.9%

<sup>\*</sup>Does not include Alexandria (18th) and Fairfax (19th) circuit court data.

Note: Starting in 2015, special case activities including concealed weapon permits were calculated with civil filings causing substantial increases to case filings and dispositions..

Table 8 **Circuit Courts**2014-2015 Filings\* by Case Category

Case Categories	2014	2015
Civil		
Administrative Law	383	428
Contested Divorce	8,139	8,519
Domestic and Family - Level 1	6,698	7,486
Domestic and Family - Level 2	3,875	3,926
General Civil - Level 1	1,131	1,103
General Civil - Level 2	13,103	13,610
General Civil - Level 3	8,086	9,045
Infraction/Civil Violation	-	1
Probates/Wills and Trusts - Level 1	230	219
Probates/Wills and Trusts - Level 2	2,110	2,233
Protective Orders	258	245
Uncontested Divorce	18,933	19,660
Total	62,973	66,475
Criminal		
Capital Murder	40	52
Misdemeanor	39,006	39,699
Non-Capital Felonies and Related Matters	118,393	116,945
Other Criminally Related Matters	13,133	13,449
Total	170,572	170,145
Other		
Miscellaneous	115,136	127,765
Other	16,804	20,490
Total	131,940	148,255
State Total	365,485	384,875

<sup>\*</sup>Does not include Alexandria (18th) and Fairfax (19th) circuit court data.

Table 9 **Circuit Courts**2014-2015 Percent Changes in Filings and Dispositions

		Total Filings		Tot	al Dispositi	ons
Year	2014	2015	Percent Change	2014	2015	Percent Change
1	8,294	13,443	62.1%	8,793	13,204	50.2%
2	15,155	16,988	12.1%	14,322	16,988	18.6%
3	6,423	9,604	49.5%	7,082	8,918	25.9%
4	14,664	22,628	54.3%	15,413	22,743	47.6%
5	5,681	8,957	57.7%	5,426	8,737	61.0%
6	4,039	5,842	44.6%	4,382	5,458	24.6%
7	6,870	9,461	37.7%	6,605	8,579	29.9%
8	4,748	7,632	60.7%	4,475	6,078	35.8%
9	6,917	12,791	84.9%	6,547	11,506	75.7%
10	7,097	10,114	42.5%	6,993	10,017	43.2%
11	4,607	6,649	44.3%	4,525	6,677	47.6%
12	10,657	16,345	53.4%	10,100	15,590	54.4%
13	10,258	14,412	40.5%	10,375	13,853	33.5%
14	7,914	12,125	53.2%	7,625	11,446	50.1%
15	19,668	30,720	56.2%	19,860	28,984	45.9%
16	9,022	15,739	74.5%	8,531	14,014	64.3%
17	5,598	9,647	72.3%	5,637	7,787	38.1%
18	5,549	5,236	-5.6%	5,508	5,097	-7.5%
19	28,437	28,718	1.0%	25,394	25,837	1.7%
20	6,624	14,555	119.7%	6,246	13,544	116.8%
21	4,361	6,766	55.1%	4,220	6,702	58.8%
22	7,710	11,485	49.0%	7,942	10,518	32.4%
23	7,705	11,089	43.9%	7,959	10,488	31.8%
24	8,497	14,311	68.4%	8,280	13,931	68.2%
25	9,529	14,449	51.6%	8,560	13,979	63.3%
26	14,309	23,082	61.3%	13,821	22,276	61.2%
27	10,846	18,181	67.6%	11,220	16,493	47.0%
28	5,092	8,147	60.0%	4,885	8,147	66.8%
29	8,505	12,616	48.3%	11,065	11,788	6.5%
30	7,405	9,628	30.0%	8,317	9,432	13.4%
31	9,174	17,469	90.4%	9,145	15,331	67.6%
State	281,355	418,829	48.9%	279,253	394,142	41.1%
Urban	141,446	160,843	13.7%	98,717	134,017	35.8%
Rural	139,909	257,986	84.4%	180,536	260,125	44.1%

Note: Starting in 2015, special case activities including concealed weapon permits were calculated with civil filings causing substantial increases in filings and dispositions. In 2015, there were two circuit courts--Alexandria (18th) and Fairfax (19th)--that did not use the Courts Automated Information System - Case Management System (CAIS-CMS). These courts transmitted their own manually- or electronically-tabulated data.

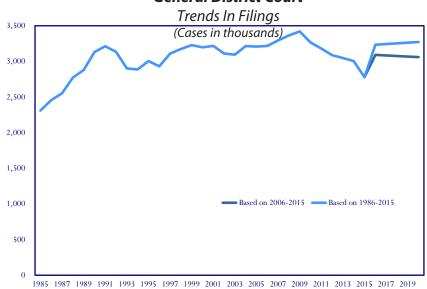
Table 10 **General District Courts**2006-2015 Historical Summary

		Percent		Percent
Year	Filings	Change	Dispositions	Change
2006	3,216,627	0.3%	3,235,054	-0.2%
2007	3,294,759	2.4%	3,314,096	2.4%
2008	3,363,593	2.1%	3,385,946	2.2%
2009	3,419,971	1.7%	3,437,902	1.5%
2010	3,265,992	-4.5%	3,289,278	-4.3%
2011	3,180,260	-2.6%	3,208,211	-2.5%
2012	3,087,041	-2.9%	3,109,841	-3.1%
2013	3,047,674	-1.3%	3,059,644	-1.6%
2014	3,004,109	-1.4%	3,012,512	-1.5%
2015	2,779,596	-7.5%	2,798,156	-7.1%

	Criminal (	Cases	Traffic C	ases	Civil Ca	ses
		Percent		Percent		Percent
Year	Filings	Change	Filings	Change	Filings	Change
2006	393,330	1.8%	1,936,328	0.2%	886,969	-0.2%
2007	395,515	0.6%	1,985,315	2.5%	913,929	3.0%
2008	398,402	0.7%	2,019,786	1.7%	945,405	3.4%
2009	385,488	-3.2%	2,114,404	4.7%	920,079	-2.7%
2010	385,633	0.0%	2,046,254	-3.2%	834,105	-9.3%
2011	403,052	4.5%	1,935,280	-5.4%	841,928	0.9%
2012	404,575	0.4%	1,871,374	-3.3%	811,092	-3.7%
2013	394,673	-2.4%	1,868,859	-0.1%	784,142	-3.3%
2014	388,006	-1.7%	1,886,749	1.0%	729,354	-7.0%
2015	359,173	-7.4%	1,699,529	-9.9%	720,894	-1.2%

Display 10

# **General District Court**



# 2015 STATE OF THE JUDICIARY REPORT

# **Statistical Information**

Table 11 **General District Courts** 

2014-2015 Percent Changes in Filings and Dispositions

Dispositions

Filings

			Percent			Percent
District	2014	2015	Change	2014	2015	Change
1	99,149	93,549	-5.6%	98,960	93,649	-5.4%
2	162,670	152,339	-6.4%	162,725	155,076	-4.7%
2A	34,464	35,588	3.3%	34,522	35,528	2.9%
3	41,004	42,690	4.1%	41,016	43,193	5.3%
4	112,684	114,536	1.6%	115,674	115,486	-0.2%
5	69,278	69,950	1.0%	69,442	70,007	0.8%
6	121,524	113,094	-6.9%	119,792	113,547	-5.2%
7	85,146	70,166	-17.6%	85,575	71,530	-16.4%
8	68,754	62,773	-8.7%	68,980	62,819	-8.9%
9	83,943	70,516	-16.0%	84,143	71,068	-15.5%
10	65,874	58,264	-11.6%	65,477	58,690	-10.4%
11	52,795	51,238	-2.9%	53,351	51,483	-3.5%
12	118,478	106,038	-10.5%	119,628	107,705	-10.0%
13	132,200	129,768	-1.8%	132,368	131,386	-0.7%
14	111,244	107,857	-3.0%	111,068	107,891	-2.9%
15	195,999	167,800	-14.4%	198,406	168,265	-15.2%
16	99,504	86,590	-13.0%	99,458	87,021	-12.5%
17	75,453	69,163	-8.3%	76,576	70,084	-8.5%
18	32,559	29,775	-8.6%	33,019	29,873	-9.5%
19	340,786	302,697	-11.2%	337,170	304,649	-9.6%
20	86,395	81,235	-6.0%	86,377	80,876	-6.4%
21	26,024	23,980	-7.9%	25,964	23,982	-7.6%
22	49,125	47,580	-3.1%	49,281	47,671	-3.3%
23	87,487	76,500	-12.6%	88,790	78,505	-11.6%
24	74,257	66,133	-10.9%	74,411	67,258	-9.6%
25	88,041	80,998	-8.0%	88,214	81,536	-7.6%
26	124,196	118,077	-4.9%	124,198	118,311	-4.7%
27	130,040	126,645	-2.6%	131,069	126,308	-3.6%
28	57,822	53,599	-7.3%	58,340	53,651	-8.0%
29	37,775	35,177	-6.9%	38,477	35,501	-7.7%
30	29,379	28,104	-4.3%	29,385	28,274	-3.8%
31	110,060	107,177	-2.6%	110,656	107,333	-3.0%
State	3,004,109	2,779,596	-7.5%	3,012,512	2,798,156	-7.1%
Urban	1,604,382	1,484,516	-7.5%	1,607,265	1,493,831	-7.1%
Rural	1,399,727	1,295,080	-7.5%	1,405,247	1,304,325	-7.2%

Table 12 **Juvenile & Domestic Relations District Courts** 2006-2015 Historical Summary

		Percent		Percent
Year	Filings	Change	Disposition	Change
2006	533,546	2.1%	540,421	0.1%
2007	536,114	0.5%	540,234	0.0%
2008	525,029	-2.1%	534,434	-1.1%
2009	512,991	-2.3%	519,514	-2.8%
2010	502,291	-2.1%	509,720	-1.9%
2011	500,924	-0.3%	509,129	-0.1%
2012	504,064	0.6%	511,145	0.4%
2013	483,681	-4.0%	496,946	-2.8%
2014	476,218	-1.5%	487,604	-1.9%
2015	465,278	-2.3%	473,226	-2.9%

	Juvenile	e Cases	Adul	t Cases
		Percent		Percent
Year	Filings	Change	Filings	Change
2006	284,048	2.6%	249,498	1.5%
2007	282,585	-0.5%	253,529	1.6%
2008	281,438	-0.4%	243,591	-3.9%
2009	269,727	-4.2%	243,264	-0.1%
2010	256,290	-5.0%	246,001	1.1%
2011	255,974	-0.1%	244,950	-0.4%
2012	256,966	0.4%	247,098	0.9%
2013	248,082	-3.5%	235,599	-4.7%
2014	246,078	-0.8%	230,140	-2.3%
2015	246,351	0.1%	221,927	-3.6%

# Display 13 **Juvenile & Domestic Relations District Courts**

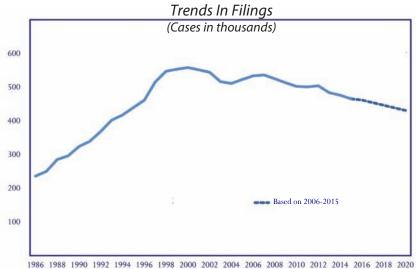



Table 13

Juvenile & Domestic Relations District Courts

2014-2015 Percent Changes in Filings and Workload Analysis (Weighted Filings)

**Filings Dispositions** Percent Percent **District** 2014 2015 Change 2014 2015 Change 1 13,581 14,904 9.7% 14,339 14,546 1.4% 2 28,728 26,475 -7.8% 30,150 27,763 -7.9% 2A 2,930 2,879 -1.7% 3,104 2,965 -4.5% 3 9,973 2.0% 10,710 -3.5% 10,169 10,335 4 19,803 18,091 -8.6% 20,527 18,624 -9.3% 5 1.3% 3.9% 8,561 8,673 8,632 8,965 6 8,299 8,369 0.8% 8,345 8,442 1.2% 7 13,763 12,988 -5.6% 14,191 13,349 -5.9% 8 11,681 11,395 -2.4% 12,054 11,613 -3.7% 9 13,984 12,765 -8.7% 14,152 12,785 -9.7% 10 11,904 10,645 -10.6% 11,934 10,984 -8.0% 11 9,203 9,105 -1.1% 9,454 9,365 -0.9% 12 21,145 -3.2% -2.4% 21,841 22,093 21,559 13 0.7% 15,111 15,757 4.3% 15,613 15,718 14 -4.6% -4.7% 19,452 18,563 20,175 19,217 15 35,158 33,913 -3.5% 35,444 34,148 -3.7% 16 19,442 19,606 0.8% 19,779 19,576 -1.0% 17 4,401 4,375 -0.6% 4,632 4,473 -3.4% 18 5,172 5,085 -1.7% 5,057 5,192 2.7% 19 28,889 30,200 4.5% 29,120 30,856 6.0% 20 10,939 10,718 -2.0% 10,933 10,917 -0.1% 21 7,875 7,904 -3.4% 8,153 -3.4% 8,185 22 5.9% 13,544 5.6% 13,019 13,791 12,830 23 8.0% 16,781 2.3% 15,448 16,683 16,408 24 19,675 18,728 -4.8% 20,042 18,855 -5.9% 25 16,776 16,396 -2.3% 17,269 16,357 -5.3% 26 -4.9% 25,650 24,162 -5.8% 25,806 24,533 27 16,910 16,784 16,651 -0.8% 17,330 -2.4% -1.7% -5.8% 28 9,234 9,074 9,765 9,196 29 10,149 9,937 -2.1% 10,024 10,122 1.0% 30 8,110 7,410 -8.6% 8,280 7,565 -8.6% 31 20,594 18,998 -7.7% 21,038 19,820 -5.8% State 465,278 -2.3% 487,604 473,226 -2.9% 476,218 Urban 228,437 224,828 -1.6% 236,107 229,846 -2.7% Rural 247,781 240,450 -3.0% 251,497 243,380 -3.2%

# 2015 STATE OF THE JUDICIARY REPORT



# Appendix Trial Court Caseload Statistics

## **2015 Circuit Courts**

				Filings			Dispositions			Population	
											Percent
Circuit 1	<u>Court</u> Chesapeake	<u>Judgeships</u> 5	<u>Civil</u> 7,733	<u>Criminal</u> 5,710	<u>Total</u> 13,443	<u>Civil</u> 7,568	<u>Criminal</u> 5,636	<u>Total</u> 13,204	<b>2010</b> 222,209	2015 238,283	<u>Change</u> 7.2%
•	Спезареаке	J	7,733	3,710	13,443	7,508	3,030	13,204	222,209	230,203	7.270
2	Accomack	10	899	429	1,328	794	512	1,306	33,164	33,516	1.1%
	Northampton		359	530	889	304	476	780	12,389	12,176	-1.7%
	Virginia Beach		6,571	8,200	14,771	6,022	8,300	14,322	437,994	453,500	3.5%
	Total		7,829	9,159	16,988	7,120	9,288	16,408	483,547	499,192	3.2%
3	Portsmouth	5	5,322	4,282	9,604	5,079	3,839	8,918	95,535	96,874	1.4%
4	Norfolk	9	15,313	7,315	22,628	14,827	7,916	22,743	242,803	247,189	1.8%
5	Isle of Wight	3	1,194	517	1,711	1,088	515	1,603	35,270	36,438	3.3%
	Southampton/Franklin City		722	818	1,540	683	845	1,528	27,152	27,086	-0.2%
	Suffolk		2,616	3,090	5,706	2,517	3,089	5,606	84,585	90,426	6.9%
	Total		4,532	4,425	8,957	4,288	4,449	8,737	147,007	153,950	4.7%
6	Brunswick	2	348	724	1,072	282	617	899	17,434	16,930	-2.9%
	Greensville/Emporia		239	572	811	203	501	704	18,170	17,886	-1.6%
	Hopewell		586	764	1,350	541	748	1,289	22,591	22,984	1.7%
	Prince George		1,166	582	1,748	1,138	692	1,830	35,725 7,058	37,131 6,819	3.9% -3.4%
	Surry Sussex		228 275	43 315	271 590	73 268	60 335	133 603	12,087	11,887	-3.4% -1.7%
	Total		2,842	3,000	5,842	2,505	2,953	5,458	113,065	113,637	0.5%
7	Nouve ort Nouve	5	5,049	4.412	0.461	4,233	4 246	9 570	180,719	183,454	1 50/-
	Newport News			4,412	9,461		4,346	8,579			1.5%
8	Hampton	4	4,654	2,978	7,632	3,343	2,735	6,078	137,436	138,626	0.9%
9	Charles City	4	196	94	290	169	79	248	7,256	7,331	1.0%
	Gloucester King & Queen		1,551 217	831 220	2,382 437	1,415 168	810 266	2,225 434	36,858 6,945	37,072 7,190	0.6% 3.5%
	King William		534	220 256	790	420	200 244	664	15,935	16,253	3.5% 2.0%
	Mathews		311	170	481	102	152	254	8,978	8,737	-2.7%
	Middlesex		342	189	531	74	246	320	10,959	11,082	1.1%
	New Kent		803	418	1,221	305	536	841	18,429	20,468	11.1%
	Williamsburg/James City		2,410	1,228	3,638	2,243	1,364	3,607	81,077	88,185	8.8%
	York/Poquoson		1,985	1,036	3,021	1,857	1,056	2,913	77,614	81,825	5.4%
	Total		8,349	4,442	12,791	6,753	4,753	11,506	264,051	278,143	5.3%
10	Appomattox	3	543	334	877	510	321	831	14,973	15,455	3.2%
	Buckingham		415	393	808	385	404	789	17,146	16,988	-0.9%
	Charlotte		369	222	591	327	219	546	12,586	12,454	-1.0%
	Cumberland		267	176	443	84	199	283	10,052	9,989	-0.6%
	Halifax Lunenburg		1,305 303	1,086 298	2,391 601	1,122 127	1,188 409	2,310 536	36,241 12,914	35,766 12,435	-1.3% -3.7%
	Mecklenburg		1,003	1,930	2,933	1,018	1,902	2,920	32,727	31,608	-3.4%
	Prince Edward		568	902	1,470	577	1,225	1,802	23,368	23,631	1.1%
	Total		4,773	5,341	10,114	4,150	5,867	10,017	160,007	158,326	-1.1%
11	Amelia	3	467	331	798	459	307	766	12,690	12,909	1.7%
	Dinwiddie		962	678	1,640	964	802	1,766	28,001	28,753	2.7%
	Nottoway		461	314	775	438	368	806	15,853	16,261	2.6%
	Petersburg		878	1,249	2,127	844	1,236	2,080	32,420	32,057	-1.1%
	Powhatan Total		999 3,767	310 2,882	1,309 6,649	884 3,589	375 3,088	1,259 6,677	28,046 117,010	28,442 118,422	1.4% 1.2%
			3,7 07	2,002	0,049	3,307	3,000	0,077			
12	Chesterfield	5	8,338	6,160	14,498	7,720	6,239	13,959	316,236	333,450	5.4%
	Colonial Heights Total		640 8,978	1,207 7,367	1,847 16,345	451 8,171	1,180 7,419	1,631 15,590	17,411 333,647	17,215 350,665	-1.1% 5.1%
13	Richmond City	8	7,955	6,457	14,412	6,868	6,985	13,853	204,214	217,938	6.7%
14	Henrico	5							306,935	320,717	4.5%
			6,872	5,253	12,125	5,971	5,475	11,446			
15	Caroline Essex	9	1,075 316	1,023 282	2,098 598	1,013 303	1,194 242	2,207 545	28,545 11,151	29,792 10,914	4.4% -2.1%
	Fredericksburg		1,070	2,230	3,300	1,020	2,314	3,334	24,286	26,969	11.0%
	Hanover		3,546	2,230 2,371	5,917	3,027	2,508	5,535	99,863	104,013	4.2%
	King George		218	696	914	248	802	1,050	23,584	24,600	4.3%
	Lancaster		419	342	761	405	468	873	11,391	11,297	-0.8%
	Northumberland		363	264	627	131	286	417	12,330	12,220	-0.9%
	Richmond County		356	174	530	333	197	530	9,254	9,119	-1.5%
	Spotsylvania Stafford		4,198	1,965	6,163	3,958	2,023	5,981	122,397 128,961	128,998 140,176	5.4% 8.7%
	Westmoreland		4,411 395	4,352 654	8,763 1,049	3,878 161	3,939 534	7,817 695	128,961 17,454	140,176	8.7% 1.6%
	Total		16,367	14,353	30,720	14,477	14,507	28,984	489,216	515,823	5.4%
						•					

## **2015 Circuit Courts**

		[		Filings			Dispositions			Population	
											Percent
Circuit	Court	<u>Judgeships</u>	Civil	Criminal	Total	<u>Civil</u>	Criminal	Total	<u>2010</u>	<u>2015</u>	<u>Change</u>
16	Albemarle	5	2,779	964	3,743	2,258	1,075	3,333	98,970	105,051	6.1%
	Charlottesville		600	909	1,509	308	872	1,180	43,475	48,210	10.9%
	Culpeper		1,492	982	2,474	1,377	1,061	2,438	46,689	48,908	4.8%
	Fluvanna Goochland		793 798	384 257	1,177 1,055	716 699	354 299	1,070 998	25,691 21,717	26,162 22,277	1.8% 2.6%
	Greene		796 774	282	1,055	148	273	421	18,403	19,840	7.8%
	Louisa		1,317	857	2,174	1,175	764	1,939	33,153	34,244	3.3%
	Madison		564	181	745	575	198	773	13,308	13,099	-1.6%
	Orange		1,027	779	1,806	884	978	1,862	33,481	34,015	1.6%
	Total		10,144	5,595	15,739	8,140	5,874	14,014	334,887	351,806	5.1%
	Total		10,144	3,373	13,737	0,140	3,074	14,014	334,007	331,000	5.170
17	Arlington/Falls Church	4	5,414	4,233	9,647	3,800	3,987	7,787	219,959	248,861	13.1%
		2							420.066	450 574	1.1.00/
18	Alexandria	3	<del></del>	Not Available			-Not Available		139,966	159,571	14.0%
19	Fairfax County/City	15		Not Available			-Not Available		1,104,291	1,152,523	4.4%
20	Fauquier	4	2,627	949	3,576	2,561	1,132	3,693	65,203	67,898	4.1%
	Loudoun		8,017	2,526	10,543	7,085	2,337	9,422	312,311	374,451	19.9%
	Rappahannock		343	93	436	313	116	429	7,373	7,308	-0.9%
	Total		10,987	3,568	14,555	9,959	3,585	13,544	384,887	449,657	16.8%
		_									
21	Henry	3	2,017	1,680	3,697	2,000	1,752	3,752	54,151	52,822	-2.5%
	Martinsville		496	1,258	1,754	444	1,085	1,529	13,821	13,474	-2.5%
	Patrick Total		665 2 1 7 9	650	1,315	651	770 3.607	1,421	18,490	18,450	-0.2% 2.0%
	iotai		3,178	3,588	6,766	3,095	3,607	6,702	86,462	84,746	-2.0%
22	Danville	4	1,105	2,868	3,973	759	2,882	3,641	43,055	42,544	-1.2%
	Franklin County		1,936	1,843	3,779	1,718	1,698	3,416	56,159	56,373	0.4%
	Pittsylvania		2,399	1,334	3,733	2,246	1,215	3,461	63,506	63,255	-0.4%
	Total		5,440	6,045	11,485	4,723	5,795	10,518	162,720	162,172	-0.3%
	D 1 C'	_	2.702	2 206	5.000	2 504	2 2 4 2	4.004	07.022	02.775	2.40/
23	Roanoke City	6	2,703	2,386	5,089	2,581	2,240	4,821	97,032	93,775	-3.4%
	Roanoke County		2,812	1,789	4,601	2,638	1,738	4,376	92,376	99,681	7.9%
	Salem Total		718 6,233	681	1,399	677	614 4,592	1,291	24,802	25,438	2.6% 2.2%
	TOTAL		0,233	4,856	11,089	5,896	4,392	10,488	214,210	218,894	2.2%
24	Amherst	5	1,163	897	2,060	1,044	782	1,826	32,353	32,028	-1.0%
	Bedford County/City		2,950	830	3,780	2,725	894	3,619	74,874	77,575	3.6%
	Campbell		1,977	1,148	3,125	1,843	1,190	3,033	54,842	56,167	2.4%
	Lynchburg		2,147	2,130	4,277	2,045	2,453	4,498	75,568	78,675	4.1%
	Nelson		672	397	1,069	561	394	955	15,020	14,993	-0.2%
	Total		8,909	5,402	14,311	8,218	5,713	13,931	252,657	259,438	2.7%
	All 1 (C : .		010	1.040	4.050	764	1 000	1000	22.244	24.742	2.20/
25	Alleghany/Covington	4	810	1,048	1,858 4,047	764 2,225	1,099 1,657	1,863 3,882	22,211 73,750	21,713	-2.2% 1.5%
	Augusta Bath		2,436 179	1,611 92	271		91	152		74,881	-0.1%
			1,118	826	1,944	61 1,039	971	2,010	4,731 33,148	4,727 33,486	1.0%
	Botetourt Buena Vista		1,116	253	427	1,039	262	432	6,650	6,817	2.5%
	Craig		280	64	344	268	80	348	5,190	5,192	0.0%
	Highland		129	19	148	104	23	127	2,321	2,277	-1.9%
	Lexington/Rockbridge		907	1,035	1,942	842	1,004	1,846	29,349	29,573	0.8%
	Staunton		704	966	1,670	569	956	1,525	23,746	24,542	3.4%
	Waynesboro		1,185	613	1,798	1,143	651	1,794	21,006	21,795	3.8%
	Total		7,922	6,527	14,449	7,185	6,794	13,979	222,102	225,003	1.3%
26	Clarke	5	387	232	619	344	248	592	14,034	14,206	1.2%
	Frederick		2,249	2,446	4,695	2,065	2,309	4,374	78,305	82,623	5.5%
	Page		691	976	1,667	654	955	1,609	24,042	23,719	-1.3%
	Rockingham/Harrisonburg		4,097	2,997	7,094	3,792	3,347	7,139	125,228	163,009	30.2%
	Shenandoah		1,831	1,347	3,178	1,427	1,438	2,865	41,993	42,228	0.6%
	Warren		1,918	1,248	3,166	1,878	1,107	2,985	37,575	38,829	3.3%
	Winchester Total		718 11,891	1,945 11,191	2,663 23,082	708 10,868	2,004 11,408	2,712 22,276	26,203 347,380	27,515 392,129	5.0% 12.9%
	Total		11,091	11,191	23,082	10,808	11,408	22,270	347,380	392,129	12.970
27	Bland	5	289	53	342	247	82	329	6,824	6,684	-2.1%
	Carroll/Galax		1,651	1,069	2,720	1,513	1,149	2,662	37,084	36,326	-2.0%
	Floyd		577	331	908	536	423	959	15,279	15,430	1.0%
	Giles		608	789	1,397	653	703	1,356	17,286	17,179	-0.6%
	Grayson		820	523	1,343	209	522	731	15,533	16,087	3.6%
	Montgomery		3,226	1,656	4,882	2,641	1,632	4,273	94,392	98,121	4.0%
	Pulaski		1,650	1,208	2,858	1,524	1,309	2,833	34,872	34,841	-0.1%
	Radford		347	725	1,072	325	838	1,163	16,408	17,420	6.2%
	Wythe		1,346	1,313	2,659	1,224	963	2,187	29,235	28,743	-1.7%
	Total		10,514	7,667	18,181	8,872	7,621	16,493	266,913	270,831	1.5%
28	Bristol	3	904	1,185	2,089	893	1,409	2,302	17,835	17,625	-1.2%
20	Smyth	٠	1,520	1,185	2,605	1,482	1,086	2,568	32,208	31,417	-1.2%
	Washington		1,979	1,474	3,453	1,808	1,469	3,277	54,876	54,130	-1.4%
	Total		4,403	3,744	8,147	4,183	3,964	8,147	104,919	103,172	-1.7%
						,	, i				

#### **2015 Circuit Courts**

				Filings			Dispositions			Population	
											Percent
Circuit	<u>Court</u>	<u>Judgeships</u>	<u>Civil</u>	Criminal	Total	Civil	Criminal	Total	<b>2010</b>	<u> 2015</u>	Change
29	Buchanan	4	988	1,571	2,559	811	1,398	2,209	24,098	22,983	-4.6%
	Dickenson		695	658	1,353	723	676	1,399	15,903	15,339	-3.5%
	Russell		1,556	1,337	2,893	1,033	1,395	2,428	28,897	28,008	-3.1%
	Tazewell		1,853	3,958	5,811	1,736	4,016	5,752	45,078	44,051	-2.3%
	Total		5,092	7,524	12,616	4,303	7,485	11,788	113,976	110,381	-3.2%
30	Lee	3	922	1,418	2,340	801	1,495	2,296	25,587	25,182	-1.6%
	Scott		953	1,735	2,688	890	1,542	2,432	23,177	22,759	-1.8%
	Wise/Norton		1,713	2,887	4,600	1,689	3,015	4,704	45,410	43,889	-3.3%
	Total		3,588	6,040	9,628	3,380	6,052	9,432	94,174	91,830	-2.5%
31	Prince William/Manassas/ Manassas Park	5	11,974	5,495	17,469	9,809	5,522	15,331	454,096	500,740	10.3%
State		158	216,024	168,851	384,875	191,373	171,255	362,628	8,001,024	8,412,993	5.1%

Starting in 2015, special case activities including concealed weapon permits were calculated with civil filings. In 2015, there were two circuit courts--Alexandria (18th) and Fairfax (19th)--that did not use the Courts Automated Information System - Case Management System (CAIS-CMS). These courts transmitted their own manually- or electronically-tabulated data.

# **2015 General District Courts**

			Filing	gs			Disposi	tions	
<u>Judicial</u> <u>District</u> 1	<b><u>Court</u></b> Chesapeake	Criminal 9,344	<u>Traffic</u> 47,089	<u>Civil</u> 37,116	<u>Total</u> 93,549	<b>Criminal</b> 9,237	<u>Traffic</u> 47,094	<u>Civil</u> 37,318	<b>Total</b> 93,649
2	Virginia Beach	17,192	67,366	67,781	152,339	17,640	69,341	68,095	155,076
2A	Accomack	1,532	9,962	3,703	15,197	1,590	9,920	3,693	15,203
28	Northampton	863	18,871	657	20,391	848	18,817	660	20,325
	Total	2,395	28,833	4,360	35,588	2,438	28,737	4,353	35,528
3	Portsmouth	6,864	18,058	17,768	42,690	6,977	18,523	17,693	43,193
4	Norfolk								
	Norfolk-Criminal	14,197	156	0	14,353	14,758	164	0	14,922
	Norfolk-Traffic	2,146	38,521	0	40,667	2,206	38,961	0	41,167
	Norfolk-Civil	0	0	59,516	59,516	0	0	59,397	59,397
	Total	16,343	38,677	59,516	114,536	16,964	39,125	59,397	115,486
5	Franklin City	846	1,075	1,429	3,350	810	1,044	1,435	3,289
	Isle of Wight	1,416	12,674	1,684	15,774	1,249	12,553	1,659	15,461
	Southampton	683	22,606	692	23,981	649	22,528	688	23,865
	Suffolk	3,519	13,355	9,971	26,845	3,660	13,735	9,997	27,392
	Total	6,464	49,710	13,776	69,950	6,368	49,860	13,779	70,007
6	Brunswick	589	20,627	829	22,045	579	20,556	835	21,970
	Emporia	875	13,044	1,842	15,761	980	13,364	1,883	16,227
	Greensville	590	19,170	829	20,589	601	19,057	872	20,530
	Hopewell	1,849	17,786	3,383	23,018	1,887	17,795	3,372	23,054
	Prince George	999	8,359	2,292	11,650	1,019	8,409	2,260	11,688
	Surry	274 630	1,045 17,526	221 335	1,540	251 655	1,056	211 327	1,518 18,560
	Sussex Total	5,806	17,526 97,557	9,731	18,491 113,094	5,972	17,578 97,815	9,760	18,560
	Total	3,800	91,551	9,731	113,034	3,972	97,013	9,700	113,547
7	Newport News	0.572	54.4	7.5	0.450	0.426	C 4 4	70	0.050
	Newport News-Criminal	8,572	511	75 470	9,158	9,136	644	78	9,858
	Newport News-Traffic Newport News-Civil	1,308 2,199	23,453 0	478 33,570	25,239 35,769	1,456 2,199	23,762 0	480 33,775	25,698 35,974
	Total	12,079	23,964	33,370 34,123	70,166	12,791	24,406	34,333	71,530
							•	·	
8	Hampton	7,917	32,876	21,980	62,773	7,947	32,773	22,099	62,819
9	Charles City	286	1,234	213	1,733	301	1,250	220	1,771
	Gloucester	1,779	10,773	1,843	14,395	1,819	11,063	1,852	14,734
	King & Queen	719	2,495	200	3,414	729	2,518	202	3,449
	King William	805	2,932	1,005	4,742	740	2,939	1,024	4,703
	Mathews Middlesex	252 565	833 866	174 344	1,259 1,775	243 517	862 908	162 330	1,267 1,755
	New Kent	705	7,683	2,552	10,940	689	7,846	2,580	11,115
	Williamsburg/James City	3,063	9,537	4,002	16,602	3,109	9,577	3,979	16,665
	York/Poquoson	2,843	9,265	3,548	15,656	2,812	9,248	3,549	15,609
	Total	11,017	45,618	13,881	70,516	10,959	46,211	13,898	71,068
10	Appomattox	734	2,581	886	4,201	718	2,619	897	4,234
	Buckingham	625	3,622	536	4,783	560	3,644	533	4,737
	Charlotte	445	3,386	500	4,331	459	3,479	490	4,428
	Cumberland	398	4,186	412	4,996	439	4,133	406	4,978
	Halifax	1,823	8,123	2,760	12,706	1,871	8,288	2,775	12,934
	Lunenburg	354	2,796	461	3,611	300	2,771	466	3,537
	Mecklenburg Prince Edward	1,588 1,698	10,188 5,302	3,208 1,652	14,984 8,652	1,515 1,792	10,311 5,383	3,212 1,629	15,038 8,804
	Total	7,665	40,184	1,652	58,264	7,654	5,383 40,628	10,408	58,690
11	Amelia	374	3,932	357	4,663	406	4,013	349	4,768
••	Dinwiddie	1,226	10,298	1,262	12,786	1,315	10,419	1,239	12,973
	Nottoway	803	4,101	691	5,595	786	4,082	676	5,544
	Petersburg	2,806	10,978	8,895	22,679	2,877	11,027	8,849	22,753
	Powhatan	728	4,120	667	5,515	678	4,103	664	5,445
	Total	5,937	33,429	11,872	51,238	6,062	33,644	11,777	51,483

## **2015 General District Courts**

			Filing	gs		Dispositions				
Judicial District	Court	Criminal	<u>Traffic</u>	<u>Civil</u>	<u>Total</u>	Criminal	<u>Traffic</u>	<u>Civil</u>	<u>Total</u>	
12	Chesterfield	12,498	50,938	30,955	94,391	13,165	51,769	31,027	95,961	
	Colonial Heights	2,976	6,568	2,103	11,647	2,971	6,655	2,118	11,744	
	Total	15,474	57,506	33,058	106,038	16,136	58,424	33,145	107,705	
13	Richmond City									
	Richmond-Criminal	10,098	63	340	10,501	10,550	76	336	10,962	
	Richmond-Traffic	2,135	46,452	332	48,919	2,409	47,214	334	49,957	
	Richmond-Civil	0	0	60,638	60,638	0	0	60,587	60,587	
	Richmond-Manchester	5,275	4,248	187	9,710	5,321	4,390	169	9,880	
	Total	17,508	50,763	61,497	129,768	18,280	51,680	61,426	131,386	
14	Henrico	14,085	59,637	34,135	107,857	14,317	59,540	34,034	107,891	
15	Caroline	2,010	13,563	1,300	16,873	1,946	13,484	1,313	16,743	
	Essex	625	6,341	973	7,939	565	6,377	980	7,922	
	Frederickburg	3,041	5,003	18,071	26,115	3,120	5,031	17,918	26,069	
	Hanover	3,920	20,933	4,870	29,723	4,163	20,984	4,860	30,007	
	King George	836	7,416	863	9,115	806	7,280	882	8,968	
	Lancaster	386	1,211	886	2,483	388	1,202	877	2,467	
	Northumberland	649	1,484	340	2,473	681	1,522	335	2,538	
	Richmond County	396	2,914	902	4,212	423	2,960	903	4,286	
	Spotsylvania	5,543	15,022	7,535	28,100	5,458	15,020	7,542	28,020	
	Stafford	6,564	20,490	8,418	35,472	6,799	20,757	8,359	35,915	
	Westmoreland	975	3,550	770	5,295	945	3,636	749	5,330	
	Total	24,945	97,927	44,928	167,800	25,294	98,253	44,718	168,265	
16	Albemarle	2,656	12,523	7,368	22,547	2,717	12,617	7,374	22,708	
	Charlottesville	2,424	6,388	5,190	14,002	2,487	6,407	5,188	14,082	
	Culpeper	2,393	8,106	2,867	13,366	2,468	8,168	2,872	13,508	
	Fluvanna	509	2,685	656	3,850	514	2,710	650	3,874	
	Goochland	515	5,802	532	6,849	505	5,817	530	6,852	
	Greene	716	3,489	922	5,127	675	3,455	929	5,059	
	Louisa	1,327	3,988	1,254	6,569	1,405	3,998	1,292	6,695	
	Madison	465	3,802	419	4,686	462	3,790	419	4,671	
	Orange	1,036	6,990	1,568	9,594	997	7,035	1,540	9,572	
	Total	12,041	53,773	20,776	86,590	12,230	53,997	20,794	87,021	
17	Arlington	6,323	52,150	6,187	64,660	6,403	52,788	6,275	65,466	
	Falls Church	381	3,820	302	4,503	432	3,887	299	4,618	
	Total	6,704	55,970	6,489	69,163	6,835	56,675	6,574	70,084	
18	Alexandria	4,858	16,817	8,100	29,775	4,915	16,739	8,219	29,873	
19	Fairfax City	581	8,887	74	9,542	598	8,928	75	9,601	
	Fairfax County	25,248	232,632	35,275	293,155	24,599	234,817	35,632	295,048	
	Total	25,829	241,519	35,349	302,697	25,197	243,745	35,707	304,649	
20	Fauquier	2,562	14,459	2,234	19,255	2,572	14,520	2,273	19,365	
	Loudoun	7,126	39,528	11,493	58,147	6,730	39,431	11,503	57,664	
	Rappahannock	290	3,327	216	3,833	300	3,331	216	3,847	
	Total	9,978	57,314	13,943	81,235	9,602	57,282	13,992	80,876	
21	Henry	1,906	8,583	3,809	14,298	1,991	8,493	3,784	14,268	
	Martinsville	921	2,355	2,867	6,143	959	2,432	2,863	6,254	
	Patrick Total	569 3,396	2,603 13,541	367 7,043	3,539 23,980	513 3,463	2,572 13,497	375 7,022	3,460 23,982	
22	Danville	4,907	9,902	6,042	20,851	4,944	9,761	6,043	20,748	
	Franklin County	3,098	7,772	2,560	13,430	3,095	7,838	2,527	13,460	
	Pittsylvania	1,685	9,648	1,966	13,299	1,684	9,807	1,972	13,463	
	Total	9,690	27,322	10,568	47,580	9,723	27,406	10,542	47,671	

## **2015 General District Courts**

			Filing	gs					
<u>Judicial</u>	_								
<u>District</u>	<u>Court</u>	<u>Criminal</u>	<u>Traffic</u>	<u>Civil</u>	Total	<u>Criminal</u>	<u>Traffic</u>	<u>Civil</u>	<u>Total</u>
23	Roanoke City	6,685	17,618	19,522	43,825	7,264	18,709	19,627	45,600
	Roanoke County	3,474	15,915	3,431	22,820	3,529	16,096	3,402	23,027
	Salem	1,534	6,023	2,298	9,855	1,554	6,017	2,307	9,878
	Total	11,693	39,556	25,251	76,500	12,347	40,822	25,336	78,505
24	Amherst	1,394	8,576	1,636	11,606	1,561	8,712	1,658	11,931
	Bedford County/City	2,883	8,207	3,037	14,127	2,951	8,329	3,063	14,343
	Campbell	1,705	6,115	3,066	10,886	1,836	6,324	3,071	11,231
	Lynchburg	5,633	10,338	8,773	24,744	5,683	10,423	8,836	24,942
	Nelson	600	3,565	605	4,770	628	3,595	588	4,811
	Total	12,215	36,801	17,117	66,133	12,659	37,383	17,216	67,258
	10141	12,213	30,001	.,,,	00,133	12,033	37,303	17,210	07,230
25	Alleghany	1,290	6,217	947	8,454	1,368	6,232	954	8,554
	Augusta	2,205	10,705	2,496	15,406	2,270	10,841	2,505	15,616
	Bath	361	1,612	120	2,093	352	1,625	125	2,102
	Botetourt	1,401	16,840	873	19,114	1,386	16,917	888	19,191
	Buena Vista	309	1,164	248	1,721	328	1,168	246	1,742
	Craig	158	486	155	799	166	507	155	828
	Highland	61	951	81	1,093	76	952	83	1,111
	Lexington/Rockbridge	1,701	14,643	1,139	17,483	1,673	14,799	1,137	17,609
	Staunton	1,970	4,075	1,806	7,851	1,886	4,065	1,869	7,820
	Waynesboro	1,482	2,536	2,966	6,984	1,422	2,547	2,994	6,963
	Total	10,938	59,229	10,831	80,998	10,927	59,653	10,956	81,536
		,	,	,			,	,	21,222
26	Clarke	506	4,809	318	5,633	523	4,795	318	5,636
	Frederick	3,015	12,864	2,774	18,653	3,370	13,029	2,776	19,175
	Page	1,171	4,137	1,728	7,036	1,320	4,162	1,755	7,237
	Rockingham/Harrisonburg	7,413	21,101	10,300	38,814	7,136	21,198	10,470	38,804
	Shenandoah	1,942	12,342	3,810	18,094	1,899	12,037	3,807	17,743
	Warren	2,508	6,983	3,743	13,234	2,427	6,909	3,770	13,106
	Winchester	3,101	3,904	9,608	16,613	3,075	3,897	9,638	16,610
	Total	19,656	66,140	32,281	118,077	19,750	66,027	32,534	118,311
27	Bland	330	7,715	175	8,220	248	7,556	172	7,976
	Carroll	1,352	21,479	998	23,829	1,419	21,395	990	23,804
	Floyd	304	1,756	423	2,483	314	1,776	424	2,514
	Galax	1,328	2,135	842	4,305	1,288	2,114	863	4,265
	Giles	852	6,576	873	8,301	905	6,541	881	8,327
	Grayson	700	1,190	960	2,850	695	1,218	943	2,856
	Montgomery	2,700	19,516	5,704	27,920	2,709	19,718	5,717	28,144
	Pulaski	2,423	10,378	1,635	14,436	2,373	10,282	1,614	14,269
	Radford	1,947	1,805	750	4,502	1,943	1,779	758	4,480
	Wythe	2,751	25,797	1,251	29,799	2,522	25,907	1,244	29,673
	Total	14,687	98,347	13,611	126,645	14,416	98,286	13,606	126,308
28	Bristol	1,647	7,200	1,433	10,280	1,645	7,091	1,440	10,176
20	Smyth	1,749	18,236	1,433	21,946	1,676	18,302	1,934	21,912
	Washington	2,878	15,491	3,004	21,373	2,934	15,669	2,960	21,563
	Total	6,274	40,927	6,398	53,599	6,255	41,062	6,334	53,651
	Total	0,274	40,527	0,370	33,377	0,233	41,002	0,554	33,031
29	Buchanan	1,306	4,151	1,981	7,438	1,248	4,204	2,003	7,455
	Dickenson	954	1,968	587	3,509	1,103	2,050	591	3,744
	Russell	1,587	6,268	1,142	8,997	1,661	6,297	1,051	9,009
	Tazewell	3,814	8,491	2,928	15,233	3,946	8,562	2,785	15,293
	Total	7,661	20,878	6,638	35,177	7,958	21,113	6,430	35,501
		,	,,,,,,,,,,,,,,,,,,,,,,,,,,,,,,,,,,,,,,,	,		,	,	,	,
30	Lee	1,446	3,865	846	6,157	1,518	3,859	841	6,218
	Scott	1,466	5,991	650	8,107	1,397	5,967	661	8,025
	Wise/Norton	2,817	8,698	2,325	13,840	2,861	8,872	2,298	14,031
	Total	5,729	18,554	3,821	28,104	5,776	18,698	3,800	28,274
	D. Marille (I.)								
31	Prince William/Manassas/ Manassas Park	16,789	62 6 47	26,741	107,177	17,013	62 F00	26,721	107,333
31	I GIK	10,/69	63,647	20,741	107,177	17,013	63,599	20,721	107,333
State		359,173	1,699,529	720,894	2,779,596	364,102	1,712,038	722,016	2,798,156

## 2015 Juvenile and Domestic Relations District Courts

		Filings			Dispositions			Population		
Judicial District	Carret		عاد الم	Total	lunzanii -	عاام ۸	Tetal	2010	2015	Percent
<u>District</u> 1	<u>Court</u> Chesapeake	<u>Juvenile</u> 7,296	<u><b>Adult</b></u> 7,608	<u><b>Total</b></u> 14,904	<u>Juvenile</u> 6,914	<u><b>Adult</b></u> 7,632	<u>Total</u> 14,546	<b>2010</b> 222,209	2015 238,283	<u>Change</u> 7.2%
2	Virginia Beach	12,904	13,571	26,475	13,123	14,640	27,763	437,994	453,500	3.5%
2A	Accomack	928	1,012	1,940	907	1,142	2,049	33,164	33,516	1.1%
	Northampton	465	474	939	455	461	916	12,389	12,176	-1.7%
	Total	1,393	1,486	2,879	1,362	1,603	2,965	45,553	45,692	0.3%
3	Portsmouth	4,283	5,886	10,169	4,213	6,122	10,335	95,535	96,874	1.4%
4	Norfolk Norfolk-Criminal	7,711	10,380	18,091	7,669	10,955	18,624	242,803	247,189	1.8%
	Norfolk-Traffic Norfolk-Civil									
	Total	7,711	10,380	18,091	7,669	10,955	18,624	242,803	247,189	1.8%
5	Franklin City	222	414	636	230	445	675	8,582	8,535	-0.5%
	Isle of Wight	890	1,072	1,962	873	1,023	1,896	35,270	36,438	3.3%
	Southampton	399	549	948	428	577	1,005	18,570	18,551	-0.1%
	Suffolk	2,086	3,041	5,127	2,246	3,143	5,389	84,585	90,426	6.9%
	Total	3,597	5,076	8,673	3,777	5,188	8,965	147,007	153,950	4.7%
6	Brunswick	597	476	1,073	567	487	1,054	17,434	16,930	-2.9%
	Emporia	367	352	719	385	349	734	5,927	6,082	2.6%
	Greensville	318	268	586	354	289	643	12,243	11,804	-3.6%
	Hopewell	1,389	1,463	2,852	1,345	1,504	2,849	22,591	22,984	1.7%
	Prince George	1,096 215	878 219	1,974 434	1,074 209	907 228	1,981 437	35,725	37,131	3.9%
	Surry Sussex	387	344	731	209 378	228 366	744	7,058 12,087	6,819 11,887	-3.4% -1.7%
	Total	4,369	4,000	8,369	4,312	4,130	8,442	113,065	113,637	0.5%
7	Newport News	6,324	6,664	12,988	6,252	7,097	13,349	180,719	183,454	1.5%
	Newport News-Criminal Newport News-Traffic Newport News-Civil									
	Total	6,324	6,664	12,988	6,252	7,097	13,349	180,719	183,454	1.5%
8	Hampton	5,970	5,425	11,395	5,944	5,669	11,613	137,436	138,626	0.9%
9	Charles City	97	161	258	83	150	233	7,256	7,331	1.0%
	Gloucester	1,272	1,342	2,614	1,301	1,356	2,657	36,858	37,072	0.6%
	King & Queen	220	201	421	213	211	424	6,945	7,190	3.5%
	King William	542	407	949	525	382	907	15,935	16,253	2.0%
	Mathews	228	146	374	242	172	414	8,978	8,737	-2.7%
	Middlesex	351	265	616	372	249	621	10,959	11,082	1.1%
	New Kent	474	314	788	544	342	886	18,429	20,468	11.1%
	Williamsburg/James City	2,112	1,521	3,633	2,045	1,504	3,549	81,077	88,185	8.8%
	York/Poquoson	1,719	1,393	3,112	1,703	1,391	3,094	77,614	81,825	5.4%
	Total	7,015	5,750	12,765	7,028	5,757	12,785	264,051	278,143	5.3%
10	Appomattox	756	515	1,271	709	534	1,243	14,973	15,455	3.2%
	Buckingham	436	403	839	432	402	834	17,146	16,988	-0.9%
	Charlotte	396	374	770	384	376	760	12,586	12,454	-1.0%
	Cumberland	393	312	705	417	336	753	10,052	9,989	-0.6%
	Halifax Lunenburg	932 489	1,391 381	2,323 870	960 505	1,519 413	2,479 918	36,241 12,014	35,766	-1.3% -3.7%
	Mecklenburg	1,221	1,259	2,480	1,181	1,338	2,519	12,914 32,727	12,435 31,608	-3.4%
	Prince Edward	704	683	1,387	727	751	1,478	23,368	23,631	1.1%
	Total	5,327	5,318	10,645	5,315	5,669	10,984	160,007	158,326	-1.1%
11	Amelia	424	346	770	400	341	741	12,690	12,909	1.7%
••	Dinwiddie	953	1,048	2,001	1,008	1,074	2,082	28,001	28,753	2.7%
	Nottoway	674	517	1,191	752	538	1,290	15,853	16,261	2.7%
	Petersburg	1,660	2,314	3,974	1,675	2,445	4,120	32,420	32,057	-1.1%
	Powhatan	675	494	1,169	648	484	1,132	28,046	28,442	1.4%
	Total	4,386	4,719	9,105	4,483	4,882	9,365	117,010	118,422	1.2%
12	Chesterfield	10,560	8,745	19,305	10,755	8,790	19,545	316,236	333,450	5.4%
								•		
	Colonial Heights	1,020	820	1,840	1,131	883	2,014	17,411	17,215	-1.1%

## 2015 Juvenile and Domestic Relations District Courts

				Filings			Dispositions			Population		
Richmond City   Richmond Cit				A	T. 1.1		A	Taril	2010	2015		
Richmond Criminal Richmond-Cord Richmond Criminal Richmond-Cord Richmond-Cord Richmond-Cord Richmond Manchester Total											_	
Richmond-Cival   Richmond-Cival   Richmond-Cival   Richmond-Manchester   Total   7,727   8,090   15,757   7,626   8,092   15,718   204,214   217,938   6,796   6,796   7,727   8,090   15,777   7,626   8,092   15,718   204,214   217,938   6,796   7,727   7,727   7,726   8,092   15,718   7,727   306,935   320,717   4,576   7,727   7,728   7,727   7,728   7,727   7,728   7,727   7,728   7,	13	•	7,727	0,030	13,737	7,020	0,072	13,710	204,214	217,550	0.7 70	
Richmond-Manchester												
Total 7,727 8,839 15,757 7,626 8,092 15,718 204,214 217,938 6,7%   14 Hentco 9,246 9,317 18,563 9,557 9,660 19,217 360,935 320,717 4,5%   52 Caroline 1,527 1,308 2,835 1,517 1,400 3,017 22,846 22,729 4,45%   1,527 1,308 1,325 1,317 1,400 3,017 22,846 22,729 4,45%   1,528 1,52		Richmond-Civil										
Henrico					_							
Caroline		Total	7,727	8,030	15,757	7,626	8,092	15,718	204,214	217,938	6.7%	
Caroline	14	Henrico	9.246	9.317	18.563	9,557	9.660	19.217	306.935	320.717	4.5%	
Essex							,,,,,,					
Fredericburg	15											
Hanover (2,789   2,2795   5,084   2,577   2,207   4,784   99,865   104,013   4,2%   King George (977   682   1,659   977   714   1,169   2,254   2,460   4,260												
King George												
Lancaster Northumberland Lancaster Northumberland Lancaster Northumberland Lancaster Northumberland Lancaster Northumberland Bitchmond County 265 209 474 267 217 484 2924 2937 12330 12220 12398 Spotsylwania 4,510 3,564 8,074 4,518 3,617 1,8189 12397 12397 12398 5,546 Sufford 5,259 4,469 9,728 5,547 4,539 9,886 128,961 140,176 8,769 Total 18,409 15,504 33,913 18,404 15,708 15,100 15,504 15,50												
Bichmond County   265   299   447   267   217   484   9,254   9,119   1.15%   SprityAvania   4,510   3,546   8,074   4,518   3,671   8,189   12,397   12,998   5,446   5,446   9,728   5,347   4,539   9,886   128,961   140,176   8,7%   Total   18,409   15,504   33,913   18,440   15,708   34,148   489,216   515,823   5,466   7,001		3 3										
Spotsylvania		Northumberland	416	419	835	459	414	873	12,330	12,220	-0.9%	
Stafford   S.259		Richmond County	265	209	474	267	217	484	9,254	9,119	-1.5%	
Westmoreland   18,409   15,504   33,913   18,440   15,708   34,148   489,216   515,823   5,4%						-						
Total						-						
16												
Charlottesville Culpeper (2,002 2,129 413,136) 1,389 2,279 (1,336) 1,389 2,275 43,475 48,210 10.99% Charlottesville Culpeper Fluvanna (750 543 1,293 566 529 1,095 2,6691 26,162 18% Goochland (420 293 713 403 301 704 21,717 2,2277 2,67% Cerene (631 453 1,084 615 467 1,082 18,403 19,840 7,8% Louisa (1,264 1,243 2,597 1,291 1,338 2,629 33,133 34,244 3,33% Madison (573 316 889 773 306 879 13,308 13,099 1-16% Orange (1,260 1,247 2,597 1,224 1,303 2,527 33,481 34,015 1,6% Total (10,454 9),352 19,060 10,232 9,344 19,576 334,887 33,1806 51,087 Total (10,464 1,743 4,231 2,571 1,749 4,320 20,7627 234,678 13,0% Falls Church (78 66 144 87 66 153 12,332 14,183 15,0% Total (2,662 1,713 4,375 2,658 1,815 4,473 21,999 248,861 13,15 1,76% Total (2,662 1,713 4,375 2,658 1,815 4,473 21,999 248,861 13,15 1,76% Total (2,662 1,713 4,375 2,658 1,815 4,473 21,999 248,861 13,15 1,76% Total (17,011 13,189 30,200 17,517 13,339 30,856 1,881,726 1,129,330 4,4% Total (17,011 13,189 30,200 17,517 13,339 30,856 1,881,726 1,129,330 4,4% Total (17,011 13,189 30,200 17,517 13,339 30,856 1,881,726 1,129,330 4,4% Total (17,011 13,189 30,200 17,517 13,339 30,856 1,881,726 1,129,330 4,4% Total (18,704 1,704 3,797 3,123 1,886 461 7,373 7,308 4,9% Reppahannock (263 177 440 273 188 461 7,373 7,308 4,9% Total (3,709 3,014 7,004 3,979 3,123 7,102 312,311 37,451 19,9% Reppahannock (263 177 440 273 188 461 7,373 7,308 4,9% Martinsville (544 1,334 6,99 6,67 1,134 1,801 13,821 13,474 2,5% Patrick (720 614 13,34 699 6,667 1,134 1,801 13,821 13,474 2,5% Patrick (720 614 3,348 4,437 7,875 3,370 4,534 7,904 86,662 84,746 2,0% Total (6,038 7,506 13,544 6,683 8,99 8,182 1,6781 21,242) 218,894 2,2% Total (6,038 7,506 13,544 6,683 8,99 8,182 1,6781 21,242) 218,894 2,2%  20 Danville (1,111 3,68 1,000 2,000 1		Total	18,409	15,504	33,913	18,440	15,/08	34,148	489,216	515,823	5.4%	
Culpeper   2,002   2,129   4,131   2,059   2,209   4,268   46,669   48,908   4,8%   6,600   6,100   1,000	16		•			•					6.1%	
Fluvarina   750   543   1,293   566   529   1,095   25,691   26,162   18   18   18   18   18   18   18   1						•						
Goochland		• •										
Greene												
Louisa   1,264   1,243   2,507   1,291   1,338   2,629   33,153   34,244   3,3%   Madison   573   316   889   573   306   879   13,308   13,009   1.16%   Total   10,454   9,152   19,606   10,232   9,344   19,576   334,887   351,806   5,1%   10,704   10,754   10,757   10,222   9,344   19,576   334,887   351,806   5,1%   10,704   10,754   10,7												
Madison   573   316   889   573   306   879   13,308   13,099   1,6%   Crange   1,260   1,247   2,597   1,224   1,303   2,527   334,817   351,806   5,1%   Total   10,454   9,152   19,606   10,232   9,344   19,576   334,887   351,806   5,1%   351,806   351,806   3,1%   351,806   351,80												
Drange												
Total												
Falls Church   78		_	•				-					
Falls Church   78												
Total   2,662   1,713   4,375   2,658   1,815   4,473   219,959   248,861   13.1%	17	3					-					
18         Alexandria         2,905         2,180         5,085         3,023         2,169         5,192         139,966         159,571         14.0%           19         Fairfax City Fairfax County         T.011         13,189         30,200         17,517         13,339         30,856         1,081,726         1,129,330         4,4%           70tal         17,011         13,189         30,200         17,517         13,339         30,856         1,104,291         1,152,523         4,4%           20         Fauquier Loudoun         2,017         1,257         3,274         2,054         1,300         3,354         65,203         67,898         4,1%           Rappahannock Total         263         1,77         440         2,73         188         461         7,373         7,308         -0.9%           21         Henry Martinsville         2,064         2,687         4,751         2,004         2,774         4,778         54,151         52,822         2.25%           Patrick         720         614         1,334         699         626         1,325         18,490         18,450         -0.2%           Total         3,438         4,437         7,875         3,370         5,0												
19         Fairfax City Fairfax County         17,011         13,189         30,200         17,517         13,339         30,856         1,081,726         1,129,330         4,4%           Total         17,011         13,189         30,200         17,517         13,339         30,856         1,104,291         1,152,523         4,4%           20         Fauquier Loudoun         2,017         1,257         3,274         2,054         1,300         3,354         65,203         67,898         4,1%           Rappahannock         263         1,77         40         3,979         3,123         7,102         312,311         374,451         19,9%           Rotal         6,270         4,448         10,718         6,306         4,611         10,917         384,887         449,657         16,8%           Patrick         7,004         2,687         4,751         2,004         2,774         4,778         54,151         52,822         -2.5%           Martinsville         654         1,136         1,790         667         1,134         1,801         13,821         13,474         -2.5%           Patrick         720         614         1,334         699         626         1,325         18,49		i otal	2,002	1,713	1,575	2,030	1,015	1,175	213,333	2 10,001	13.170	
Fairfax County Total   17,011   13,189   30,200   17,517   13,339   30,856   1,081,726   1,129,330   4.4%   17,011   13,189   30,200   17,517   13,339   30,856   1,081,726   1,129,330   4.4%   10,101   13,189   30,200   17,517   13,339   30,856   1,104,291   1,152,523   4.4%   10,101   13	18	Alexandria	2,905	2,180	5,085	3,023	2,169	5,192	139,966	159,571	14.0%	
Total 17,011 13,189 30,200 17,517 13,339 30,856 1,104,291 1,152,523 4.4%  20 Fauquier 2,017 1,257 3,274 2,054 1,300 3,354 65,203 67,898 4.1% Loudoun 3,990 3,014 7,004 3,979 3,123 7,102 312,311 374,451 19,996 Rappahannock 263 177 440 273 188 461 7,373 7,308 -0.99% Total 6,270 4,448 10,718 6,306 4,611 10,917 384,887 449,657 16.8%  21 Henry 2,064 2,687 4,751 2,004 2,774 4,778 54,151 52,822 -2.59% Martinsville 654 1,136 1,790 667 1,134 1,801 13,821 13,474 -2.59% Patrick 720 614 1,334 699 626 1,325 18,490 18,450 -0.29% Total 3,438 4,437 7,875 3,370 4,534 7,904 86,462 84,746 -2.09% Total 3,438 4,437 7,875 3,370 4,534 7,904 86,462 84,746 -2.09% Pittsylvania 2,046 1,914 3,960 2,091 1,976 4,067 63,506 63,255 -0.49% Pittsylvania 2,046 1,914 3,960 2,091 1,976 4,067 63,506 63,255 -0.49% Total 6,038 7,506 13,544 6,246 7,545 13,791 162,720 162,172 -0.39% Roanoke City 5,079 4,888 9,967 4,829 4,898 9,727 97,032 93,775 -3.49% Roanoke County 2,768 2,352 5,120 2,877 2,470 5,347 92,376 99,681 7,996 Salem 798 798 1,596 893 814 1,707 24,802 25,438 2,696 Total 8,645 8,038 116,683 8,599 8,182 16,781 214,210 218,894 2.296 Campbell 1,764 1,727 3,491 1,882 1,864 3,746 54,842 56,167 2,496 Campbell 1,764 1,727 3,491 1,882 1,864 3,746 54,842 56,167 2,496 Campbell 1,764 1,727 3,491 1,882 1,864 3,746 54,842 56,167 2,496 Campbell 1,764 1,727 3,491 1,882 1,864 3,746 54,842 56,167 2,496 Campbell 1,764 1,727 3,491 1,882 1,864 3,746 54,842 56,167 2,496 Campbell 1,764 1,727 3,491 1,882 1,864 3,746 54,842 56,167 2,496 Campbell 1,764 1,727 3,491 1,882 1,864 3,746 54,842 56,167 2,496 Campbell 1,764 1,727 3,491 1,882 1,864 3,746 54,842 56,167 2,496 Campbell 1,764 1,727 3,491 1,882 1,864 3,746 54,842 56,167 2,496 Campbell 1,764 1,727 3,491 1,882 1,864 3,746 54,842 56,167 2,496 Campbell 1,764 1,727 3,491 1,882 1,864 3,746 54,842 56,167 2,496 Campbell 1,764 1,727 3,491 1,882 1,864 3,746 54,842 56,167 2,496 Campbell 1,764 1,727 3,491 1,882 1,864 3,746 54,842 56,167 2,496 Campbell 1,764 1,727 3,491 1,882 1,864 3,746 54,842 56,167 2,496 Campbell 1,764 1,727	19	Fairfax City							22,565	23,193	2.8%	
Fauquier   2,017   1,257   3,274   2,054   1,300   3,354   65,203   67,898   4.1%   Loudoun   3,990   3,014   7,004   3,979   3,123   7,102   312,311   374,451   19,9%   3,754   1,300   3,354   65,203   67,898   4.1%   1,300   3,354   1,300   3,354   1,300   3,354   1,300   3,354   1,300   3,354   1,300   3,354   1,300   3,354   1,300   3,354   1,300   3,354   1,300   3,354   1,300   3,354   1,300   3,354   1,300   3,354   1,300   3,354   1,300   3,354   1,300   3,354   1,300   3,354   1,300   3,354   1,300   3,320   1,09%   1,09%   1,09%   1,091   3,348,87   449,657   16,8%   16,8%   1,091   1,300   1,30		•	17,011	13,189	30,200	17,517	13,339	30,856			4.4%	
Loudoun   3,990   3,014   7,004   3,979   3,123   7,102   312,311   374,451   19.9%   Rappahannock   263   177   440   273   188   461   7,373   7,308   -0.9%   70tal   6,270   4,448   10,718   6,306   4,611   10,917   384,887   449,657   16.8%   70tal   7,004   2,774   4,778   54,151   52,822   -2.5%   7,004   7,0		Total	17,011	13,189	30,200	17,517	13,339	30,856	1,104,291	1,152,523	4.4%	
Loudoun   3,990   3,014   7,004   3,979   3,123   7,102   312,311   374,451   19.9%   Rappahannock   263   177   440   273   188   461   7,373   7,308   -0.9%   70tal   6,270   4,448   10,718   6,306   4,611   10,917   384,887   449,657   16.8%   70tal   7,004   2,774   4,778   54,151   52,822   -2.5%   7,004   7,0	20	Fauguier	2.017	1.257	3.274	2.054	1.300	3.354	65.203	67.898	4.1%	
Rappahannock   263   177   440   273   188   461   7,373   7,308   -0.9%   6,270   4,448   10,718   6,306   4,611   10,917   384,887   449,657   16.8%		·				-						
Henry		Rappahannock										
Martinsville         654         1,136         1,790         667         1,134         1,801         13,821         13,474         -2.5%           Patrick         720         614         1,334         699         626         1,325         18,490         18,450         -0.2%           Total         3,438         4,437         7,875         3,370         4,534         7,904         86,462         84,746         -2.0%           22         Danville         1,611         3,285         4,896         1,690         3,320         5,010         43,055         42,544         -1.2%           Franklin County         2,381         2,307         4,688         2,465         2,249         4,714         56,159         56,373         0,4%           Pittsylvania         2,046         1,914         3,960         2,091         1,976         4,067         63,506         63,255         -0.4%           Total         6,038         7,506         13,544         6,246         7,545         13,791         162,720         162,172         -0.3%           23         Roanoke City         5,079         4,888         9,967         4,829         4,898         9,727         97,032         93,775		Total	6,270	4,448	10,718	6,306	4,611	10,917	384,887	449,657	16.8%	
Martinsville         654         1,136         1,790         667         1,134         1,801         13,821         13,474         -2.5%           Patrick         720         614         1,334         699         626         1,325         18,490         18,450         -0.2%           Total         3,438         4,437         7,875         3,370         4,534         7,904         86,462         84,746         -2.0%           22         Danville         1,611         3,285         4,896         1,690         3,320         5,010         43,055         42,544         -1.2%           Franklin County         2,381         2,307         4,688         2,465         2,249         4,714         56,159         56,373         0,4%           Pittsylvania         2,046         1,914         3,960         2,091         1,976         4,067         63,506         63,255         -0.4%           Total         6,038         7,506         13,544         6,246         7,545         13,791         162,720         162,172         -0.3%           23         Roanoke City         5,079         4,888         9,967         4,829         4,898         9,727         97,032         93,775	21	Henry	2.064	2.687	4.751	2.004	2.774	4.778	54.151	52.822	-2.5%	
Patrick Total         720         614         1,334         699         626         1,325         18,490         18,450         -0.2%           Total         3,438         4,437         7,875         3,370         4,534         7,904         86,462         84,746         -2.0%           22         Danville Franklin County         1,611         3,285         4,896         1,690         3,320         5,010         43,055         42,544         -1.2%           Franklin County         2,381         2,307         4,688         2,465         2,249         4,714         56,159         56,373         0.4%           Pittsylvania Total         2,046         1,914         3,960         2,091         1,976         4,067         63,506         63,255         -0.4%           Total         6,038         7,506         13,544         6,246         7,545         13,791         162,720         162,172         -0.3%           23         Roanoke City Roanoke County         5,079         4,888         9,967         4,829         4,898         9,727         97,032         93,775         -3,4%           Roanoke County Sale         2,768         2,352         5,120         2,877         2,470         5,347 </td <td></td>												
22       Danville Franklin County       1,611       3,285       4,896       1,690       3,320       5,010       43,055       42,544       -1.2%         Franklin County       2,381       2,307       4,688       2,465       2,249       4,714       56,159       56,373       0.4%         Pittsylvania       2,046       1,914       3,960       2,091       1,976       4,067       63,506       63,255       -0.4%         Total       6,038       7,506       13,544       6,246       7,545       13,791       162,720       162,172       -0.3%         23       Roanoke City       5,079       4,888       9,967       4,829       4,898       9,727       97,032       93,775       -3.4%         Roanoke County       2,768       2,352       5,120       2,877       2,470       5,347       92,376       99,681       7.9%         Salem       798       798       1,596       893       814       1,707       24,802       25,438       2.6%         Total       8,645       8,038       16,683       8,599       8,182       16,781       214,210       218,894       2.2%         24       Amherst       1,548       1,202												
Franklin County Pittsylvania 2,381 2,307 4,688 2,465 2,249 4,714 56,159 56,373 0,4% Pittsylvania 2,046 1,914 3,960 2,091 1,976 4,067 63,506 63,255 -0,4% Total 6,038 7,506 13,544 6,246 7,545 13,791 162,720 162,172 -0,3%  Roanoke City Roanoke County 2,768 2,352 5,120 2,877 2,470 5,347 92,376 99,681 7,9% Salem 798 798 798 798 1,596 893 814 1,707 24,802 25,438 2,6% Total 8,645 8,038 16,683 8,599 8,182 16,781 214,210 218,894 2.2%  Amherst Bedford County/City 3,431 2,206 5,637 3,315 2,212 5,527 74,898 77,575 3,6% Campbell 1,764 1,727 3,491 1,882 1,864 3,746 54,842 56,167 2,4% Lynchburg 3,023 2,939 5,962 3,041 3,068 6,109 75,568 78,675 4,1% Nelson 510 378 888 470 392 862 15,020 14,993 -0.2%		Total	3,438	4,437	7,875	3,370	4,534	7,904	86,462	84,746	-2.0%	
Franklin County Pittsylvania 2,381 2,307 4,688 2,465 2,249 4,714 56,159 56,373 0,4% Pittsylvania 2,046 1,914 3,960 2,091 1,976 4,067 63,506 63,255 -0,4% Total 6,038 7,506 13,544 6,246 7,545 13,791 162,720 162,172 -0,3%  Roanoke City Roanoke County 2,768 2,352 5,120 2,877 2,470 5,347 92,376 99,681 7,9% Salem 798 798 798 798 1,596 893 814 1,707 24,802 25,438 2,6% Total 8,645 8,038 16,683 8,599 8,182 16,781 214,210 218,894 2.2%  Amherst Bedford County/City 3,431 2,206 5,637 3,315 2,212 5,527 74,898 77,575 3,6% Campbell 1,764 1,727 3,491 1,882 1,864 3,746 54,842 56,167 2,4% Lynchburg 3,023 2,939 5,962 3,041 3,068 6,109 75,568 78,675 4,1% Nelson 510 378 888 470 392 862 15,020 14,993 -0.2%	22	Danville	1 611	3 285	4 896	1 690	3 320	5.010	43.055	42 544	-1 2%	
Pittsylvania Total  2,046 1,914 3,960 2,091 1,976 4,067 63,506 63,255 -0.4% 6,038 7,506 13,544 6,246 7,545 13,791 162,720 162,172 -0.3%  Roanoke City Formula	~~					-						
Total 6,038 7,506 13,544 6,246 7,545 13,791 162,720 162,172 -0.3%  Roanoke City 5,079 4,888 9,967 4,829 4,898 9,727 97,032 93,775 -3.4% Roanoke County 2,768 2,352 5,120 2,877 2,470 5,347 92,376 99,681 7.9% Salem 798 798 1,596 893 814 1,707 24,802 25,438 2.6% Total 8,645 8,038 16,683 8,599 8,182 16,781 214,210 218,894 2.2%  Amherst 1,548 1,202 2,750 1,400 1,211 2,611 32,353 32,028 -1.0% Bedford County/City 3,431 2,206 5,637 3,315 2,212 5,527 74,898 77,575 3.6% Campbell 1,764 1,727 3,491 1,882 1,864 3,746 54,842 56,167 2,4% Lynchburg 3,023 2,939 5,962 3,041 3,068 6,109 75,568 78,675 4.1% Nelson 510 378 888 470 392 862 15,020 14,993 -0.2%		•										
Roanoke County Salem 798 798 1,596 893 814 1,707 24,802 25,438 2.6% Total  Amherst Bedford County/City Campbell Lynchburg Nelson 510 378 2,768 2,352 5,120 2,877 2,470 5,347 92,376 99,681 7.9% 8,98 814 1,707 24,802 25,438 2.6% 1,596 893 814 1,707 24,802 25,438 2.6% 16,781 214,210 218,894 2.2% 1,600 1,211 2,611 32,353 32,028 -1.0% 3,431 2,206 5,637 3,315 2,212 5,527 74,898 77,575 3.6% 6,167 2.4% 1,764 1,727 3,491 1,882 1,864 3,746 54,842 56,167 2.4% 1,900 Nelson 510 378 888 470 392 862 15,020 14,993 -0.2%		•										
Roanoke County Salem 798 798 1,596 893 814 1,707 24,802 25,438 2.6% Total  Amherst Bedford County/City Campbell Lynchburg Nelson 510 378 2,768 2,352 5,120 2,877 2,470 5,347 92,376 99,681 7.9% 8,98 814 1,707 24,802 25,438 2.6% 1,596 893 814 1,707 24,802 25,438 2.6% 16,781 214,210 218,894 2.2% 1,600 1,211 2,611 32,353 32,028 -1.0% 3,431 2,206 5,637 3,315 2,212 5,527 74,898 77,575 3.6% 6,167 2.4% 1,764 1,727 3,491 1,882 1,864 3,746 54,842 56,167 2.4% 1,900 Nelson 510 378 888 470 392 862 15,020 14,993 -0.2%	23	Roanoke City	5 079	4 888	9 967	4 270	4 808	9 727	97.032	93 775	-3 4%	
Salem         798         798         1,596         893         814         1,707         24,802         25,438         2.6%           Total         8,645         8,038         16,683         8,599         8,182         16,781         214,210         218,894         2.2%           24         Amherst         1,548         1,202         2,750         1,400         1,211         2,611         32,353         32,028         -1.0%           Bedford County/City         3,431         2,206         5,637         3,315         2,212         5,527         74,898         77,575         3.6%           Campbell         1,764         1,727         3,491         1,882         1,864         3,746         54,842         56,167         2.4%           Lynchburg         3,023         2,939         5,962         3,041         3,068         6,109         75,568         78,675         4.1%           Nelson         510         378         888         470         392         862         15,020         14,993         -0.2%	23	•										
Total 8,645 8,038 16,683 8,599 8,182 16,781 214,210 218,894 2.2%  24 Amherst 1,548 1,202 2,750 1,400 1,211 2,611 32,353 32,028 -1.0% Bedford County/City 3,431 2,206 5,637 3,315 2,212 5,527 74,898 77,575 3.6% Campbell 1,764 1,727 3,491 1,882 1,864 3,746 54,842 56,167 2.4% Lynchburg 3,023 2,939 5,962 3,041 3,068 6,109 75,568 78,675 4.1% Nelson 510 378 888 470 392 862 15,020 14,993 -0.2%		•										
Bedford County/City     3,431     2,206     5,637     3,315     2,212     5,527     74,898     77,575     3.6%       Campbell     1,764     1,727     3,491     1,882     1,864     3,746     54,842     56,167     2.4%       Lynchburg     3,023     2,939     5,962     3,041     3,068     6,109     75,568     78,675     4.1%       Nelson     510     378     888     470     392     862     15,020     14,993     -0.2%												
Bedford County/City     3,431     2,206     5,637     3,315     2,212     5,527     74,898     77,575     3.6%       Campbell     1,764     1,727     3,491     1,882     1,864     3,746     54,842     56,167     2.4%       Lynchburg     3,023     2,939     5,962     3,041     3,068     6,109     75,568     78,675     4.1%       Nelson     510     378     888     470     392     862     15,020     14,993     -0.2%	24	Amhorst	1 540	1 202	2.750	1 400	1 211	2 6 1 1	22.252	22.020	1.00/	
Campbell     1,764     1,727     3,491     1,882     1,864     3,746     54,842     56,167     2.4%       Lynchburg     3,023     2,939     5,962     3,041     3,068     6,109     75,568     78,675     4.1%       Nelson     510     378     888     470     392     862     15,020     14,993     -0.2%	24											
Lynchburg     3,023     2,939     5,962     3,041     3,068     6,109     75,568     78,675     4.1%       Nelson     510     378     888     470     392     862     15,020     14,993     -0.2%												
Nelson 510 378 888 470 392 862 15,020 14,993 -0.2%		•										
		•				470						
		Total	10,276	8,452	18,728	10,108	8,747	18,855	252,681	259,438	2.7%	

#### 2015 Juvenile and Domestic Relations District Courts

		Filings			Dispositions			Population		
<u>Judicial</u>			g.							Percent
<b>District</b>	<u>Court</u>	Juvenile	Adult	<u>Total</u>	Juvenile	<u>Adult</u>	Total	<u>2010</u>	<u>2015</u>	<u>Change</u>
25	Alleghany	1,003	808	1,811	930	788	1,718	22,211	21,713	-2.2%
	Augusta	3,085	2,080	5,165	3,089	2,028	5,117	73,750	74,881	1.5%
	Bath	122	82	204	125	68	193	4,731	4,727	-0.1%
	Botetourt	883	705	1,588	931	670	1,601	33,148	33,486	1.0%
	Buena Vista	331	295	626	340	293	633	6,650	6,817	2.5%
	Craig	204	149	353	222	138	360	5,190	5,192	0.0%
	Highland	45	34	79	59	39	98	2,321	2,277	-1.9%
	Lexington/Rockbridge	1,053	846	1,899	1,031	850	1,881	29,349	29,573	0.8%
	Staunton	1,237	1,048	2,285	1,216	1,087	2,303	23,746	24,542	3.4%
	Waynesboro	1,229	1,157	2,386	1,243	1,210	2,453	21,006	21,795	3.8%
	Total	9,192	7,204	16,396	9,186	7,171	16,357	222,102	225,003	1.3%
26	Clarke	504	259	763	489	268	757	14,034	14,206	1.2%
	Frederick	3,063	2,196	5,259	3,156	2,325	5,481	78,305	82,623	5.5%
	Page	1,073	951	2,024	1,022	1,008	2,030	24,042	23,719	-1.3%
	Rockingham/Harrisonburg	3,991	3,167	7,158	4,179	3,302	7,481	125,228	133,009	6.2%
	Shenandoah	1,707	1,202	2,909	1,629	1,212	2,841	41,993	42,228	0.6%
	Warren	1,882	1,616	3,498	1,833	1,582	3,415	37,575	38,829	3.3%
	Winchester	1,445	1,106	2,551	1,380	1,148	2,528	26,203	27,515	5.0%
	Total	13,665	10,497	24,162	13,688	10,845	24,533	347,380	362,129	4.2%
27	Bland	181	148	329	195	179	374	6,824	6,684	-2.1%
	Carroll	1,220	854	2,074	1,214	900	2,114	30,042	29,283	-2.5%
	Floyd	432	319	751	433	354	787	15,279	15,430	1.0%
	Galax	325	388	713	278	348	626	7,042	7,043	0.0%
	Giles	882	601	1,483	865	682	1,547	17,286	17,179	-0.6%
	Grayson	502	409	911	574	407	981	15,533	16,087	3.6%
	Montgomery	1,854	1,917	3,771	1,851	1,968	3,819	94,392	98,121	4.0%
	Pulaski	1,739	1,290	3,029	1,628	1,372	3,000	34,872	34,841	-0.1%
	Radford	390	362	752	472	385	857	16,408	17,420	6.2%
	Wythe	1,723	1,115	2,838	1,680	1,125	2,805	29,235	28,743	-1.7%
	Total	9,248	7,403	16,651	9,190	7,720	16,910	266,913	270,831	1.5%
28	Bristol	1,510	679	2,189	1,422	794	2,216	17,835	17,625	-1.2%
	Smyth	2,107	1,347	3,454	2,039	1,317	3,356	32,208	31,417	-2.5%
	Washington	2,141	1,290	3,431	2,266	1,358	3,624	54,876	54,130	-1.4%
	Total	5,758	3,316	9,074	5,727	3,469	9,196	104,919	103,172	-1.7%
29	Buchanan	1,270	953	2,223	1,301	979	2,280	24,098	22,983	-4.6%
	Dickenson	1,012	618	1,630	1,001	619	1,620	15,903	15,339	-3.5%
	Russell	1,558	1,118	2,676	1,492	1,184	2,676	28,897	28,008	-3.1%
	Tazewell	1,701	1,707	3,408	1,629	1,917	3,546	45,078	44,051	-2.3%
	Total	5,541	4,396	9,937	5,423	4,699	10,122	113,976	110,381	-3.2%
30	Lee	1,042	1,008	2,050	1,033	1,032	2,065	25,587	25,182	-1.6%
	Scott	728	609	1,337	693	657	1,350	23,177	22,759	-1.8%
	Wise/Norton	2,126	1,897	4,023	2,228	1,922	4,150	45,410	43,889	-3.3%
	Total	3,896	3,514	7,410	3,954	3,611	7,565	94,174	91,830	-2.5%
•	Prince William/Manassas/ Manassas	42.545		40.00	4	c =	40.005		<b>502 5</b> 1	4.5.50
31	Park	10,815	8,183	18,998	11,059	8,761	19,820	454,096	500,740	10.3%
State		243,351	221,927	465,278	244,187	229,039	473,226	8,001,024	8,382,993	4.8%