



Virginia 2016 State of the Judiciary Report Office of the Executive Secretary Supreme Court of Virginia, Richmond

Mission:

To provide an independent, accessible, responsive forum for the just resolution of disputes in order to preserve the rule of law and to protect all rights and liberties guaranteed by the United States and Virginia constitutions.



Public Domain Image Source: Virginia Commonwealth University Libraries

General Information for Individuals with Disabilities

The Virginia Court System has adopted a policy of non-discrimination in both employment and in access to its facilities, services, programs and activities. For further information, contact the Office of the Executive Secretary, Supreme Court of Virginia, 100 North Ninth Street, Third Floor, Richmond, Virginia 23219 or access our website http://www.courts.state.va.us. The telephone number is 804/786-6455; communication through a telecommunications device (TDD) is also available at this number.

Editors

Chris Wade, Senior Management Information Analyst
Amanda G. Johnson, Court Research Analyst
Magdalena Nopova, Court Data Analyst
Department of Judicial Planning of the Office of the Executive Secretary
http://www.courts.state.va.us/courtadmin/aoc/judpln/




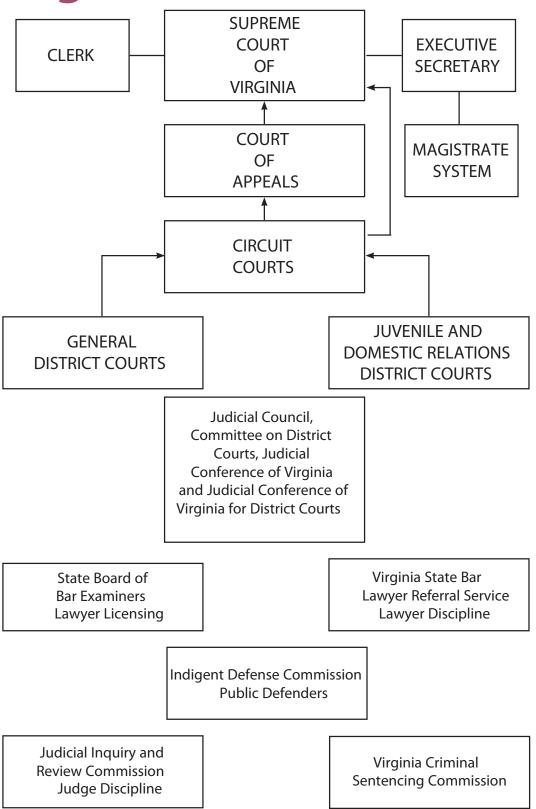
Table of Contents

Virginia Judicial Branch	
Virginia Courts Structure	. 5
Magistrate System Organizational Chart	. 6
State of the Judiciary Address	. 7
Office of the Executive Secretary	. 13
Judicial Administration	. 13
Educational Services	. 14
Fiscal Snapshot FY2016	. 14
Awards and Honors	. 20
Policy-Making Bodies	. 21
Judicial Council of Virginia	. 22
Committees of the Judicial Council of Virginia	. 23
Committees of the Judicial Conference of Virginia	. 24
Committee on District Courts	
Committees of the Judicial Conference of Virginia for District Courts	. 26
Access to Justice Commission	
Advisory Committee on Domestic Violence Issues in Virginia's Courts	. 28
State Drug Treatment Court Advisory Committee	. 29
Virginia's Judges and Magistrates	. 31
Justices of the Supreme Court of Virginia	. 32
Judges of the Court of Appeals of Virginia	. 33
Judicial Boundaries	. 34
Circuit Court Judges	. 35
General District Court Judges	
Juvenile & Domestic Relations District Court Judges	. 41
Magistrate System Regional Map	
Magistrates	. 46
Statistical Information in Brief	. 51
Supreme Court of Virginia	
Court of Appeals of Virginia	
Circuit Court	
General District Court	
Juvenile and Domestic Relations District Court	. 60
Magistrate System	. 62

Appendix

Trial Court Statistics

Virginia Judicial Branch



Route of Appeal -

Virginia Courts Structure

SUPREME COURT

Seven Justices sit *en banc* and in panels

Case types:

- · Mandatory jurisdiction: capital criminal, State Corporation Commission, and attorney and judicial disciplinary cases.
- · Discretionary jurisdiction: civil, noncapital criminal, juvenile and domestic relations. Some original jurisdiction cases.

COURT OF APPEALS

Eleven Judges sit en banc and in panels

Case types:

- · Mandatory jurisdiction in domestic relations and some administrative agency proceedings. Some original jurisdiction cases.
- · Discretionary jurisdiction in noncapital criminal and traffic cases.

CIRCUIT COURT (31 circuits: 120 courts)

171 Judgeships

Case types:

- · Tort, contract, other civil claims (over \$3,000), mental health, administrative agency appeals, miscellaneous civil, domestic relations, estate jurisdiction and civil appeals from district courts.
- · Felony, misdemeanor, criminal appeals from district courts.
- · Ordinance violations.

Jury trials.

DISTRICT COURT (32 districts: 79 general district courts; 77 juvenile and domestic relations district courts; 45 combined district courts)

124 General District Judges and 134 J&DR District Judges

Case types:

- Tort, contract, other civil claims (up to \$15,000); separate small claims docket (for matters up to \$4,500).
- · Misdemeanors. DUI jurisdiction.
- · Ordinance violations.
- · Moving traffic, parking, miscellaneous traffic jurisdiction.
- · Juvenile jurisdiction, support/custody, interstate support, domestic violence, miscellaneous domestic relations, mental health.
- · Preliminary hearings in felony cases.

No jury trials.

(As of December 31, 2016)

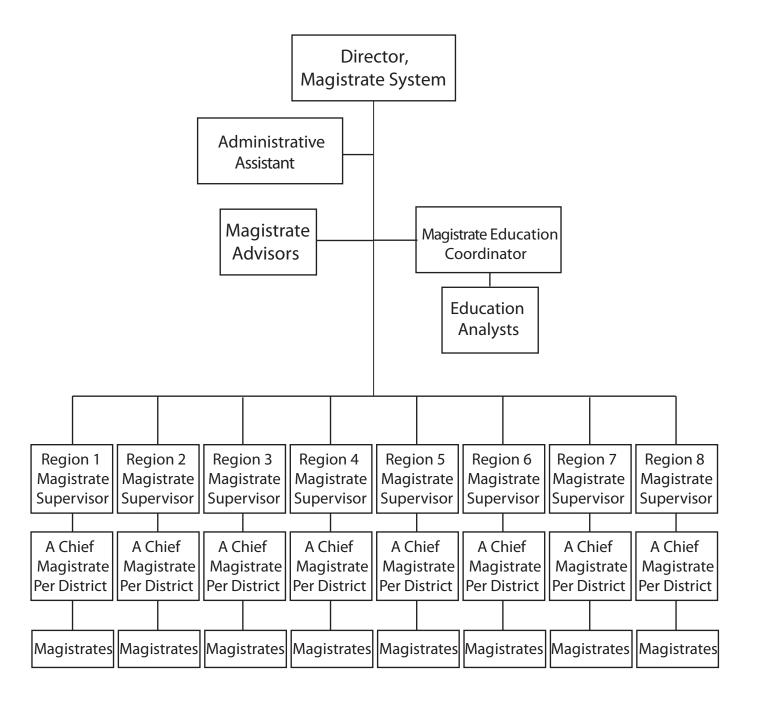
Court of last resort

Intermediate appellate court

Trial courts of general jurisdiction

Trial courts of limited jurisdiction

Magistrate System Organizational Chart



Presented on May 10, 2016, to the Judicial Conference of Virginia, by the Honorable Donald W. Lemons, Chief Justice.

Good morning, judges of the Commonwealth and guests. To my fellow judges, it is an honor to be your colleague in the judiciary. Being selected to be a judge is recognition of professional achievement. A high level of confidence is placed in you to serve the citizens of the Commonwealth in matters of great importance to them. Chief Justice John Marshall famously and succinctly summarized the enterprise we are in. He said:

"The judicial department comes home in its effects to every man's fireside; it passes on his property, his reputation, his life, his all. Is it not to the last degree important that he should be rendered perfectly and completely independent, with nothing to influence or control him but God and his conscience?"

A high level of confidence is placed in you to serve the citizens of the Commonwealth in matters of great importance to them.

Recently, The New York Times carried an article about what it called the "partisan warfare over control of the Supreme Court." Interestingly, the article was not addressing the current vacancy on the United States Supreme Court; rather, it was directed at the battles currently being waged in the various states. These controversies have enormous consequences for the independence of the judiciary.

"Ground-zero" for the controversies appears to be in Kansas where the executive and legislative branches have been angered by particular state supreme court decisions. Among



The Honorable Donald W. Lemons
Chief Justice of the Supreme Court of Virginia

these rulings, the Kansas Supreme Court held that their Constitution required more equitable distribution of funding for public schools and declared that the state's public schools must shut down altogether if poorer districts do not get more money. The governor and the legislature responded by threating to suspend all funding for the Kansas court system. Additionally, a bill has passed the Kansas Senate that expands the basis for impeachment of judges. A few of the new provisions, stated in vague terms, provide for impeachment for:

- 1. Failure to perform adequately the duties of office;
- 2. Attempting to subvert fundamental laws and introduce arbitrary power;
- 3. Attempting to usurp the power of the legislative or executive branch of government;
- 4. Exhibiting discourteous conduct toward litigants, jurors, witnesses, lawyers, or others with whom the judge deals in an official capacity;
- 5. Exhibiting wanton or reckless judicial conduct; or
- 6. Failure to properly supervise, administer, or discipline judicial personnel.

Of course, the elective process for selecting justices in most states attracts well-

financed campaigns in support of special interests. Thirty-eight states have popular elections for their justices either directly or by retention elections. Spending on television ads for the election of two justices in Arkansas this year reached over \$1.2 million with the candidates being attacked as being too cozy with trial lawyers.

Ads in Wisconsin from out-of-state groups from the political right and the political left have pushed campaign spending to more than \$3.2 million dollars for one seat in 2016.

The cost of television ads from unions and plaintiff's lawyers in Pennsylvania reached \$16.5 million in a recent election for 3 of its supreme court seats.

In Oklahoma, where the court ruled that a Ten Commandments monument must be removed from the Capitol, bills have been introduced to give the governor and the legislature more control over the election of the court, and another bill has been introduced to increase the size of the court. Of course it is being called a "court-packing" bill.

These efforts are often referred to as a means to make the judiciary more responsive to the people and to make the judiciary more "democratic."

I believe we are witnessing a fully engaged battle over the fundamental role of judges in America.

In "Federalist 78," Hamilton states that "the judiciary, from the nature of its functions, will always be the least dangerous to the political rights of the constitution; because it will be least in a capacity to annoy or injure them." Arguing that the judiciary has "no influence over either the sword or the purse," Hamilton concludes that the judiciary is "the weakest of the three departments of power" primarily, he states, because it has "neither Force nor Will, but merely judgment." If he were transported in time to this era in our nation's history, perhaps Mr. Hamilton would revise his analysis. At the very least, we can see that not everyone in America agrees with him.

There are those who forcefully maintain

that the judiciary has strayed beyond its designated role in the American system and usurped the powers of the two other branches, showing little regard for democratic majority rule. There are those who are informed by the Madisonian principal of protection of fundamental rights and minority interests who assert that the judiciary is the only place where protection of such rights and interests will be found. The debate is not new. It has gone on since our founding. It is a particularly hot topic today.

The judiciary has a good, cooperative relationship with the other two branches of government in Virginia, and we should all be grateful for that.

Despite the difficulties of the selection process for a justice of our Supreme Court during this last session of the General Assembly, we do not have nearly the tension experienced in other states. The judiciary has a good, cooperative relationship with the other two branches of government in Virginia, and we should all be grateful for that.

There are many things of significance to report; however, time constraints permit only the inclusion of highlights.

Last fall, I proposed to the chairs of House and Senate Courts Committees that a presentation be made to a joint meeting of the committees concerning the Judicial Performance Evaluation Program. The suggestion was well received; and, on the first day of the 2016 General Assembly Session, Justice Powell and Pat Davis, the JPE coordinator, joined me at the Capitol. I told the members that we desire transparency

in the process, and a good start to achieve that objective would be to give them up-to-date information on how we are implementing the program. I am pleased to say that the meeting was extremely productive and resulted in members of the Courts Committees volunteering to reciprocate in this effort at transparency by appearing at our Judicial Conferences. Today we have a special portion of the Judicial Conference's agenda devoted to this topic. In my opinion, the JPE program is a good thing. It is here to stay. We need to embrace it and continue to improve it.

Every year before the General Assembly convenes, the chief justice and the executive secretary meet with the governor and with members of the General Assembly to discuss budget priorities and legislation. I am pleased to report that the General Assembly provided that all judges and full time judicial branch employees will receive a 3% pay increase effective November 10, 2016. I expressed to the governor and his staff and to key members of budget committees how grateful we are for these increases; however, I pointed out that those judicial department employees at the lowest end of the pay scale needed a one-time adjustment in compensation so that the percentage increases would be much more meaningful to them. I am pleased to report that the General Assembly approved the sum of \$2.5 million to provide an additional increase to our deputy district clerks at the lower end of the pay scale. The legislature accepted our suggestion that the Committee on District Courts develop a plan for allocation of these pay increases.

We also continue to make progress on the number of funded judgeships in the Commonwealth. As you may recall, a Weighted Caseload Study was conducted by the National Center for State Courts and submitted to the General Assembly in 2014. At the time that study was submitted, there were 402 authorized judgeships in the Code of Virginia, but only approximately 350 were funded and filled. The Weighted Caseload Study indicated a need for 429 judgeships. This session, the General

Assembly filled 23 vacant and newly-created judgeships, bringing the funded number of judgeships to 408. I congratulate and welcome all of our new judges to the bench.

The General Assembly has also asked us to update the weighted caseload model, with a report due by the 2018 session. Additional factors to be considered are use of interpreters, law clerks, retired or substitute judges, pro se litigants, and population growth or decline.

Last year, at this conference, I noted that one quarter of Virginia's judges were newly elected to their positions. That presented a significant training challenge. I would like to thank Dr. Caroline Kirkpatrick and her staff for all the work they did to meet those increased training needs. One key component of our new judge training is the mentor program. I would also like to thank Judge Marla Decker, Chair of the Mentor Program Advisory Committee, and the 57 judges who participated in the new mentor judge workshop in March. This program would not be possible without the many volunteer hours put in by our mentor judges.

For a number of years, court appointed counsel seeking a waiver of the statutory cap were denied payment of the waiver if the funds appropriated for waivers were exhausted at the time the case was concluded. Typically, this meant that court appointed counsel submitting their vouchers in the latter months of the fiscal year may not have received the approved waiver amounts they were expecting. I am happy to report that the appropriation for waiver of the statutory caps for court appointed counsel has been increased by \$450,000 to \$4.65 million each year of the biennium budget.

Like many other states, we are experiencing an unfortunate surge in heroin use in the Commonwealth. Judges, medical professionals, police, legislators, and executive branch leaders have joined together to seek solutions. For the first time in over a decade, in this session of the General Assembly, drug courts received new funding. First, \$100,000 was allocated to pilot programs in Norfolk and

Henrico in each year of the biennium budget for the utilization of a non-narcotic, non-addictive, injectable prescription drug treatment regimen that has been successful in other states. In addition to support drug court dockets, \$300,000 the first year of the biennium and \$960,000 in the second year was appropriated for jurisdictions with high drug-related caseloads.

I have often pointed out that when we speak of drug courts, what we are really talking about are dockets in the court system. The legislature creates courts. Courts create dockets to manage caseloads. In addition to drug court dockets, many localities have sought to create other problem solving dockets. Among them are veterans' dockets and mental health dockets. First, we must remember that the localities must desire and request such problem solving dockets. Additionally, the interests of public safety require that local commonwealth's attorneys retain a veto over participation in these dockets. We must have approval, oversight, and supervision of these dockets by the Supreme Court. These well-meaning efforts will be subject to deserved criticism without best practices being observed and implemented. The General Assembly has requested that the Supreme Court develop a Rule of Court to accomplish this objective. In response to that request, I will be appointing a Problem-Solving Dockets Taskforce to assist with drafting such a Rule and preparing best practice quidelines.

Justice Bernard Goodwyn and his co-chair, John Whitfield, continue to provide impressive leadership to the Access to Justice Commission. Let me share some highlights with you.

- Upon the urging of the Commission, the Supreme Court amended the commentary to Canon 4B to make it clear that judges may participate in pro bono recognition efforts and are permitted to encourage lawyers to provide pro bono services; Additionally, the commentary to Canon 3B was amended to clarify the assistance a judge may provide to self-represented litigants;
 - Practice points for judges concerning

self-represented litigants have been developed, and you have received a laminated copy of these suggestions for your use;

• Upon the encouragement of the Commission, the Virginia State Bar will host an on-line pro bono website which will permit low-income Virginians to ask legal questions in a private forum and have the questions answered by volunteer Virginia lawyers. The portal will be called Virginia.freelegalanswers.org and will begin operation in August 2016.

In March, the Civil Rights Division of the Department of Justice sent a letter to all chief justices and to all state court administrators to call attention to what was characterized as illegal enforcement of court fines and costs in certain jurisdictions, and to share best practices with respect to imposition and collection of fines and costs. This letter was certainly timely, as the General Assembly passed legislation providing for the Supreme Court to draft a new Rule regarding payment plans for court fines and costs. I have put together a working group to craft such a rule, which will not only facilitate the collection of court fines and costs, but also assure the fair treatment of the citizens of this Commonwealth, many of whom are indigent.

The Judicial Ethics Advisory Committee is up and running and is chaired by former Chief Justice Cynthia Kinser. The Committee provides a place where judges may ask judicial ethics questions and have them answered with opinions that are made public. The opinions do not reveal the name of the requesting judge. You may find the order creating the committee on the Supreme Court website. The process is described in detail in the order. I want to point out there is a provision for emergency requests. Kenney Grigg in the Office of the Executive Secretary is counsel to the committee. You may contact him directly with questions you may have. Please avail yourself of this advisory service. It was created to support and assist the judges of the Commonwealth.

All of you are subject to the provisions of the Conflict of Interest Act. It is very clear

that COIA was enacted with the legislative and executive branches in mind, not the judicial branch. Many of you have expressed frustration in the attempt to interpret rules that do not seem to have you in mind but, literally construed, sweep you within its provisions. We have expressed our concerns and suggested that a separate statute applicable to the judiciary should be considered. I am pleased to share with you the language of House Bill 1362 and Senate Bill 692 which include an enactment clause that provides:

That the Supreme Court of Virginia shall report to the Virginia Conflict of Interest and Ethics Advisory Council on the application of the State and Local Government Conflict of Interests Act to members of the judiciary. Such report shall be made no later than October 1, 2016, and shall include an evaluation of the feasibility of creating separate statutory provisions applicable to members of the judiciary. In making its report, the Supreme Court of Virginia shall consult with staff of the Virginia Conflict of Interest and Ethics Advisory Council, statewide bar associations, and others as the Court deems necessary.

We are hopeful that our report will result in improvements to this Act so that its application to members of the judiciary will be more appropriate.


Finally, let me comment on a matter of concern to all of us that has received much attention in the media. I am speaking of the writ of actual innocence issued on behalf of Keith Allen Harward. I commend Olga Akselrod from the Innocence Project and Alice Armstrong from the Office of the Attorney General for their admirable cooperation in search of the truth. And the comprehensive reporting of Frank Green of the Richmond Times Dispatch deserves special acknowledgement. In recent years, the Supreme Court of Virginia has issued five writs of actual innocence based upon biological evidence. Nationwide, according to the National Registry of Exonerations, there have been 1,778 exonerations since 1989. All of us who have taken an oath to uphold the Constitution of the

United States and the Constitution of Virginia and to faithfully and impartially discharge our duties should be vigilant to the circumstances

There are 37 active drug court dockets in Virginia... mental health dockets in Norfolk Circuit Court, Petersburg General District Court, Richmond General District Court, and the Roanoke General District Court... [as well as] a veterans docket in Fairfax General District Court, and two veterans' tracks within the adult drug treatment courts in the cities of Hampton and Norfolk.

that may cause a miscarriage of justice, and we must be alert to the possibility that others may be wrongly imprisoned. One innocent person who is imprisoned is one person too many.

It is an honor to be your colleague. Thank you for your service to the citizens of the Commonwealth.



Office of the Executive Secretary

The Office of the Executive Secretary (OES) provides administrative assistance and direction to the courts of the Commonwealth and to Virginia's magistrates through its eleven departments and various related programs. The OES includes the office of the Assistant Executive Secretary and Counsel, the Court Improvement Program, Educational Services, Fiscal Services, Historical Commission, Human Resources, Judicial Information Technology, Judicial Planning, Judicial Programs, Judicial Services, Legal Research, and Legislative & Public Relations.



Karl Hade Executive Secretary

Administration in Virginia's Courts

Assistant Executive Secretary & Counsel

The Department of the Assistant Executive Secretary & Counsel supports the Executive Secretary, particularly with legal matters involving OES or the judicial branch.

Court Improvement Program

The office of the Court Improvement Program is responsible for court activities relating to children and families and for the qualification of lawyers as guardians *ad litem* for children and for incapacitated adults.

Educational Services

The Educational Services Department's mission is to provide the Virginia judiciary learning opportunities for continued personal and professional growth. The department provides information and continuing education opportunities for judges, clerks, magistrates, substitute judges, special justices, and administrative hearing officers.

Fiscal Services

The Department of Fiscal Services is the court system's financial management center for the Supreme Court, Court of Appeals, circuit court judges, general district and J&DR district courts, magistrates, the Judicial Inquiry and Review Commission, and the Virginia Criminal Sentencing Commission.

Human Resources

The mission of the Human Resources
Department is to attract, develop and retain the
most highly proficient workforce that supports
the mission, vision, and goals of Virginia's judicial
system. We endeavor to address the diverse
human resources needs of Virginia's judicial
system through guidance, consultation, and
training.

Judicial Information Technology

The Department of Judicial Information Technology's (DJIT) mission is to support Virginia's Judiciary by providing and maintaining reliable, effective, innovative, and timely technology solutions for the courts' business processes.

Judicial Planning

The Department of Judicial Planning develops and maintains an effective planning capability within Virginia's judicial system. Working with judicial policy-making bodies (such as the Judicial Council of Virginia and the Committee on District Courts), the Department assists the Chief Justice and Supreme Court of Virginia in identifying present and future needs and developing and implementing innovative programs and solutions that address those needs. The Department is structurally divided between planning function staff and staff dedicated to specific programmatic or special projects.

Judicial Services

The Department of Judicial Services (DJS) serves as the liaison between the Judiciary's administrative offices and the courts throughout the Commonwealth, providing administrative services through publications, trainings, field visits, and the research and support of various programs. The Department serves the courts of this Commonwealth through its six divisions: Circuit Court Services, General District Court Services, Magistrate Services, Foreign Language Services, Dispute Resolution Services, and Drug Treatment Court Services.

Legal Research

The Legal Research Department provides staff support and direct assistance to the Office of the Executive Secretary and the judiciary.

Legislative & Public Relations

The Department of Legislative & Public Relations manages legislative matters, and handles media and public relations for Virginia's Judicial System.

Magistrate Services

The Department of Magistrate Services (DMS) has over 400 employees, including magistrates, chief magistrates, magistrate regional supervisors and other support staff. Magistrates provide an independent, unbiased review of complaints and petitions brought by law enforcement officers, other government officials, and citizens.

Educational Services

One of the major activities of the Educational Services Department is to develop, organize, conduct, and participate in conferences, orientation programs, and other special in-state educational programs held annually. The following conferences were held during 2016:

Judicial Conference of Virginia
Judicial Conference of Virginia for District Courts
Conference for Virginia Circuit Court Clerks
Conference for Virginia Magistrates
Conference for Virginia Hearing Officers
Managing the Capital Case in Virginia Workshop
Pre-Bench Orientation
Regional Meetings for Virginia Substitute Judges

Fiscal Snapshot FY2016

The General Assembly appropriated \$435.3 million for the judicial system for fiscal year 2016-2017. This constituted an increase of 5.3% from the \$413.3 million that was budgeted in fiscal year 2015-2016. These funds comprised one percent of the total state biennium budget.

Total judicial system expenditures in FY 2016 totaled \$421.2 million. Of the total judicial system expenditures, 69.7% or \$293.5 million was for operational costs: personal services (salaries, wage and fringe benefits) totaled \$256.3 million (or 87.3% of operational costs) and automation needs, services, supplies, and equipment totaled \$37.3 (or 12.7% of operational costs). Grant funds, Criminal Fund costs, and costs related to the involuntary mental commitment (IMC) process constituted the remainder (\$127.6 million) of total court system expenditures in fiscal year 2016.

Display 1

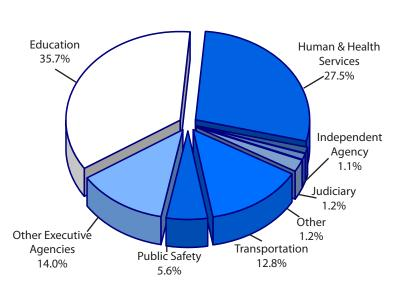
Judiciary's Share of 2015-2016

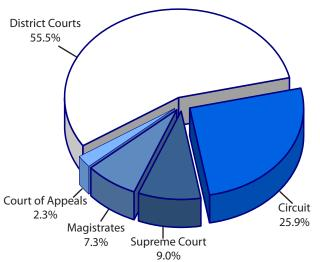
Appropriations

Display 2

Judiciary's Distribution of 2015-2016

Appropriations





Display 3

Circuit Court Expenditures 2015-2016

Pre-trial, Trial, and Appellate Processes

Criminal Fund
48.9%

Salaries
24.4%

Fringe Benefits
170%

Display 4 **District Court Expenditures 2015-2016**Pre-trial, Trial, and Appellate Processes

Criminal Fund
26.7%

Other
6.2%

Salaries
40.2%

Table 1 **Pre-Trial and Appellate Processes**Fiscal Year 2016 Expenditures

	Supreme	Court of	Circuit	District	Magistrate		% of
	Court	Appeals	Courts*	Courts	System	Total	Total
Personal Service Costs							
Salaries/Judges/Justices	1,525,944	2,140,058	26,019,572	36,199,230	0	65,884,804	25.7%
Salaries/Other Employees	12,592,715	3,734,862	669,087	57,770,890	20,179,611	94,947,165	37.1%
Wage	321,088	45,393	0	1,055,986	0	1,422,467	0.6%
Substitute/Retired Judges	0	10,150	991,200	1,689,325	0	2,690,675	1.0%
Fringe Benefits	6,002,938	2,779,989	18,597,205	55,102,430	8,838,677	91,321,239	35.6%
Total	20,442,685	8,710,452	46,277,064	151,817,861	29,018,288	256,266,350	87.3%
CAIS/MIS	8,253,259	3,355	7,934,256	6,875,608	915,913	23,982,391	64.3%
Services	2,041,298	275,700	1,193,929	2,852,349	698,826	7,062,102	18.9%
Supplies/Equipment	585,125	39,866	349,992	1,708,792	222,548	2,906,323	7.8%
Insurance/Rentals	2,403,171	481,784	45,786	358,355	39,276	3,328,372	8.9%
Total	13,282,853	800,705	9,523,963	11,795,104	1,876,563	37,279,188	12.7%
Total Operations	33,725,538	9,511,157	55,801,027	163,612,965	30,894,851	293,545,538	100.0%
Cuant Antivitus	4 2 4 2 0 2 2	0	0	0	0	4 2 4 2 0 2 2	2.20/
Grant Activity	4,242,923	0	0	0	0	4,242,923	3.3%
Criminal Fund	39	4	53,411,797	62,425,174	0	115,837,014	90.8%
Invol. Mental Commit. Fund	0	0	0	7,548,631	0	7,548,631	5.9%
Total Other	4,242,962	4	53,411,797	69,973,805	0	127,628,568	100.0%
GRAND TOTAL	37,968,500	9,511,161	109,212,824	233,586,770	30,894,851	421,174,106	
Positions	154.6	69.1	165.0	1877.8	446.2	2714.7	

^{*}These figures do not include the state funds expended in support of the circuit court clerks' offices and their staff members. It also does not include locally funded positions.

Table 2

Judicial Appropriations

	Expended	Budgeted*
Agency/Program	FY 15-16	FY 16-17
Supreme Court		
Appellate Review	9,359,270	12,467,787
Law Library Services	1,027,488	993,184
General Management & Direction	26,482,577	30,054,739
Judicial Training	1,099,165	899,140
Total	37,968,500	46,553,095
Court of Appeals		
Appellate Review	9,511,161	9,569,436
Circuit Courts		
Trial Process	109,212,824	113,655,476
District Courts		
General	105,716,192	113,655,476
Trial Process		
Juvenile & Domestic Relations	98,200,029	95,397,113
Trial Process		
Combined	29,670,548	26,294,376
Trial Process		
District Courts Total	233,586,769	232,984,233
Magistrate System	-	-
Pre-Trial Assistance	30,894,851	32,538,067
GRAND TOTAL	421,174,105	435,300,307

Grant Activity

Grant activity in FY 2016 totaled \$4.2 million. The largest single expenditure of funds on grant activities (\$3,209,000) occurred with the

U.S. Department of Services for the Drug Court Programs in Virginia. Details of all grant activity are listed below.

	Grant Activity During I	Fiscal Year 2016		Expended
Grant Number	Title	Duration	Awarded	thru FY2016
U.S. Department of Jus		0/4/0040 06/00/47	±4.00.000	÷ 60 0 60
2010-WC-AX-K012	Pulaski Protective Order	9/1/2010-06/30/17	\$100,000	\$68,062
2010-RM-BX-004	Norfolk, Second Chance Act	9/1/2010-09/30/15	\$464,405	\$464,405
2012-DC-BX-0050	Advancing Virginia's Drug Cts	10/01/12-09/30/16	\$1,500,000	\$1,206,564
#60118	Drug Court Programs in VA	each fiscal yr	\$3,209,000	\$3,044,710
	(non federal)	prior yr carry fwd	\$379,441	\$155,170
U.S. Dept Health & Hur				
G-1401VASCIP	CIP-Basic	10/01/13-09/30/15	\$232,918	\$75,217
G-1401VASCIT	CIP-Training	10/01/13-09/30/15	\$206,757	\$48,770
G-1401VASCID	CIP-Data Sharing	10/01/13-09/30/15	\$206,757	\$146,619
G-1501VASCIP	CIP-Basic	10/01/14-09/30/16	\$233,704	\$143,554
G-1501VASCIT	CIP-Training	10/01/14-09/30/16	\$207,338	\$35,038
G-1501VASCID	CIP-Data Sharing	10/01/14-09/30/16	\$207,338	\$56,813
G-1601VASCIP	CIP-Basic	10/01/15-09/30/17	\$235,204	\$0
G-1601VASCIT	CIP-Training	10/01/15-09/30/17	\$208,900	\$0
G-1601VASCID	CIP-Data Sharing	10/01/15-09/30/17	\$208,900	\$0
VA Dept Crim Justice Sv	<u>C</u>			
#15-M4161VA14	VSTOP/I-CAN	01/01/15-03/30/16	\$137,349	\$137,349
#16-N4161VA15	VSTOP/I-CAN	01/01/16-06/30/17	\$137,349	\$30,744
VA Dept Motor Vehicle				
55021-5760	Enhanced Traffic Records	10/01/14-09/30/15	\$37,700	\$27,820
55313-6052	Reduce Driver-related crash	10/01/14-09/30/15	\$106,000	\$81,568
55274-6013	Impaired driver training	10/01/14-09/30/15	\$92,101	\$3,953
55428-6167	Judicial Outreach	10/01/14-09/30/15	\$71,250	\$19,794
55436-6184	Judicial Outreach	10/01/14-09/30/15	\$23,750	\$4,295
56268-6468	Reduce Driver-related crash	10/01/14-09/30/15	\$105,600	\$73,392
56207-6407	Judicial Outreach	10/01/15-09/30/16	\$71,250	\$19,700
56222-6422	Judicial Outreach	10/01/15-09/30/16	\$23,750	\$7,841
VA Dept of State Police				
2011-NS-BX-K007	NARIP Equip. grant (extended)	10/01/11-09/30/14	\$481,850	\$277,318
2011-MU-BX-K157	FY2011 NCHIP (extended)	10/01/11-09/30/13	\$66,888	\$30,875
2012-RU-BX-K006	FY2012 NCHIP (extended)	10/01/12-06/30/14	\$76,800	\$41,800
2013-DG-BX-K018	FY2013 NCHIP	10/01/13-09/30/16	\$164,806	\$34,912
2014-RU-BX-K033	FY2014 NCHIP	10/01/14-09/30/16	\$301,879	\$0
State Justice Institute				
70022	SJI Distance Learning Worksh	06/01/15-05/01/16	\$16,976	\$16,508
VA Dept Soc Services				
#CSE-15-026	MOU SCV and DSS	10/01/14-09/30/15	\$148,619	\$148,619
#CSE-15-026	MOU SCV and DSS	10/01/15-09/30/16	\$148,619	\$85,000

Utilization of Substitute and Retired Recalled Judges in the District Courts

In order to meet demands placed upon the courts when a vacancy exists on the bench, when a sitting judge is asked to fulfill certain administrative duties, or when a sitting judge must disqualify or recuse himself or herself in conflict cases, the district courts must call upon

substitute judges and recall retired judges to assist in the processing of cases. During 2016, the total cost of the utilization of substitute and retired recalled judges in the district courts totaled about \$1.7 million for a total of 7,638 days (30.6 full-time equivalency positions) equating to an average of 31.1 days per district court judge.

Table 3 **Utilization of Substitute and Retired Recalled Judges***January 1, 2016 - December 31, 2016

_	Genera	al District	Courts	J&DI	R District (Courts	Com	b. Distri	ct Courts_		District Co	urt Tota	als	
Dist	RR Days	Sub Days	Total Cost (\$)	RR Days	Sub Days	Total Cost(\$)	RR Days	Sub Days	Total Cost(\$)	Total Days	Total Cost(\$)	Util FTE		Days/ Judge
1	40.0	37.5	17,500	17.0	108.0	25,600	0.0	0.0	0.0	202.5	43,100	8.0	7.0	28.9
2	51.0	61.5	25,050	90.0	108.0	44,100	0.0	0.0	0.0	310.5	69,150	1.2	14.0	22.2
3	38.0	55.0	20,500	2.0	97.0	19,900	0.0	0.0	0.0	192	40,400	8.0	6.0	32.0
4	276.0	64.0	81,800	62.0	114.0	38,300	0.0	0.0	0.0	516	120,100	2.1	10.0	51.6
5	39.0	34.5	16,650	9.0	59.5	14,150	21.0	18.0	8,600	181	39,400	0.7	5.0	36.2
6	0.0	0.0	0	0.0	0.0	0	62.0	88.0	33,100	150	33,100	0.6	6.0	25.0
7	63.0	43.0	24,350	78.0	17.0	22,900	0.0	0.0	0.0	201	47,250	8.0	8.0	25.1
8	171.0	26.0	47,950	29.0	22.0	11,650	0.0	0.0	0.0	248	59,600	1.0	5.0	49.6
9	32.0	28.5	13,450	110.0	35.0	34,500	3.0	0.5	600	209	48,550	8.0	6.0	34.8
10	3.0	23.5	5,450	16.0	16.0	7,200	7.0	20.5	5,850	86	18,500	0.3	6.0	14.3
11	19.0	4.0	5,550	0.0	14.0	2,800	51.0	26.0	17,950	114	26,300	0.5	5.0	22.8
12	82.0	45.5	29,600	17.0	179.5	39,900	0.0	0.0	0.0	324	69,500	1.3	11.0	29.5
13	40.0	66.5	23,300	135.0	75.5	48,850	0.0	0.0	0.0	317	72,150	1.3	10.0	31.7
14	146.0	28.0	42,100	19.0	88.0	22,350	0.0	0.0	0.0	281	64,450	1.1	10.0	28.1
15	147.0	97.5	56,250	78.0	118.0	43,100	26.0	35.5	13,600	502	112,950	2.0	16.0	31.4
16	65.0	14.0	19,050	31.0	24.0	12,550	65.0	26.0	21,450	225	53,050	0.9	9.0	25.0
17	40.0	49.5	19,900	19.0	22.0	9,150	0.0	0.0	0.0	130.5	29,050	0.5	5.0	26.1
18	29.0	37.0	14,650	8.0	39.5	9,900	0.0	0.0	0.0	113.5	24,550	0.5	4.0	28.4
19	172.0	79.0	58,800	36.0	199.0	48,800	0.0	0.0	0.0	486	107,600	1.9	17.0	28.6
20	118.0	81.5	43,050	34.0	73.5	23,200	7.0	3.0	2,350	317	68,600	1.3	7.0	45.3
21	76.0	91.5	37,300	44.0	0.0	10,875	0.0	0.0	0.0	211.5	48,175	0.8	3.0	70.5
22	52.0	0.0	13,000	42.0	8.0	11,975	0.0	0.0	0.0	102	24,975	0.4	6.0	17.0
23	163.0	67.0	53,275	74.0	26.0	23,700	47.0	10.5	13,225	387.5	90,200	1.6	9.0	43.1
24	107.0	4.5	27,650	86.0	43.5	30,200	0.0	0.0	0.0	241	57,850	1.0	8.0	30.1
25	47.0	73.0	26,350	31.0	119.5	31,650	45.0	53.5	45,200	469	103,200	1.9	7.0	67.0
26	85.0	21.0	25,450	76.0	79.5	34,900	0.0	0.0	0.0	261.5	60,350	1.0	11.0	23.8
27	190.0	19.5	51,400	11.0	59.0	14,550	30.0	45.5	16,600	355	82,550	1.4	9.0	39.4
28	42.0	18.5	14,200	9.0	19.5	6,150	0.0	0.0	0.0	89	20,350	0.4	5.0	17.8
29	2.0	13.5	3,200	1.0	5.5	1,350	7.0	23.5	6,450	52.5	11,000	0.2	5.0	10.5
30	2.0	3.5	1,200	0.0	26.0	5,200	17.0	20.5	8,350	69	14,750	0.3	4.0	17.3
31	68.0	14.5	19,900	96.0	80.5	40,100	0.0	0.0	0.0	259	60,000	1.0	10.0	25.9
32 (2A)	16.0	3.0	4,600	4.0	11.5	3,300	0.0	0.0	0.0	34.5	7,900	0.1	2.0	17.3
Total	2421.0	1205.5 \$8	842,475.00	1264.0	1888.0	692,850	488.0	371.0	193,325	7637.5	\$1,728,650	30.6	246.0	31.1

^{*}Substitute/retired recalled judge days include days where a substitute judge was called upon to sit because of an existing vacancy on the bench.

Utilization of Retired Recalled Judges in the Circuit Courts

The circuit courts also face the need to recall retired judges from time to time to assist with the caseloads of the courts and provide

adequate resources when temporary judicial vacancies exist. In order to meet these demands placed upon the courts, the circuit courts during 2016 utilized retired judges for 3,845 days. This represented 15.4 full-time equivalent positions.

Table 4 **Utilization of Retired Recalled Circuit Judges* Days Utilized and Expenditures**January 1, 2016 - December 31, 2016

a.	Total	Total	Current	Utilized
Circuit	Days	Cost	FTE	FTE
1	324	81,000	4	1.3
2	52	13,000	9	0.2
3	69	17,250	4	0.3
4	95	23,750	8	0.4
5	166	41,500	3	0.7
6	96	24,000	2	0.4
7	71	17,750	5	0.3
8	167	41,750	3	0.7
9	246	61,500	4	1.0
10	105	26,250	4	0.4
11	23	5,750	3	0.1
12	119	29,750	6	0.5
13	238	59,500	7	1.0
14	12	3,000	5	0.1
15	323	80,750	11	1.3
16	306	76,500	5	1.2
17	88	22,000	3	0.4
18	68	17,000	3	0.3
19	118	29,500	14	0.5
20	311	77,750	5	1.2
21	38	9,500	3	0.2
22	28	7,000	4	0.1
23	40	10,000	5	0.2
24	56	14,000	5	0.2
25	328	81,750	5	1.3
26	29	7,250	8	0.1
27	60	15,000	6	0.2
28	57	14,250	3	0.2
29	16	4,000	5	0.1
30	12	3,000	4	0.1
31	164	41,000	6	0.7
32 (2A)	20	5,000	0	0.1
Total	3,845	961,000	162	15.4

^{*}Substitute/retired recalled judge days include days where a substitute judge was called upon to sit because of an existing vacancy on the bench.

Awards and Honors

The Honorable Harry L. Carrico Outstanding Career Service Award

In 2004, the Judicial Council of Virginia created an Outstanding Career Service Award in honor of the Honorable Harry L. Carrico, retired Chief Justice of Virginia. This award is presented annually to one who, over an extended career, demonstrates exceptional leadership in the administration of the courts while exhibiting the traits of integrity, courtesy, impartiality, wisdom, and humility. In 2016, the award was bestowed upon the Honorable Lawrence L. Koontz, Jr., Senior Justice of the Supreme Court of Virginia.

A native of Roanoke, Virginia, Senior Justice Koontz received his undergraduate degree from Virginia Tech and his law degree from the T.C. Williams School of Law at the University of Richmond. Senior Justice Koontz was appointed to the Roanoke Juvenile and Domestic Relations Court in 1967, where he served until 1976, when he was elected a judge of the Twenty-third Judicial Circuit. In 1985, Senior Justice Koontz was elected a judge of the newly formed Court of Appeals of Virginia and served as Chief Judge of the Court of Appeals for eight years from 1985 to 1993. First elected to a 12-year term on the Supreme Court of Virginia in 1995, Senior Justice Koontz retired from the Court and took Senior Justice status in 2011.

During his career, Senior Justice Koontz served as a president of the Virginia Juvenile Judges Association, the Roanoke Valley Mental Health Association, the first President of the Ted Dalton Inn of Court (Roanoke area), and as a member of the Judicial Council of Virginia.

Senior Justice Koontz is a recipient of the Virginia Trial Lawyers Association Distinguished Service Award. Senior Justice Koontz has also served as a member of the Board of Governors, Family Law Section, Virginia State Bar, and as a faculty member of the Virginia State Bar's Professionalism Course.

Judicial Policy-Making Bodies, Commissions, and Study Groups

Judicial Council of Virginia

Committees of the Judicial Council of Virginia

Committees of the Judicial Conference of Virginia

Committees of the Judicial Conference of Virginia for District Courts

Access to Justice Commission

Committee on District Courts

Advisory Committee on Domestic Violence Issues in Virginia's Courts
State Drug Treatment Court Advisory Committee

Judicial Council of Virginia

The Judicial Council of Virginia is charged with the responsibility for making a continuous study of the organization, rules and methods of procedure and practice of the judicial system of the Commonwealth. It is also responsible for examining the work accomplished and results produced by the system and its individual offices and courts. A report of the proceedings and recommendations of the Council is made to the General Assembly and to the Supreme Court on an annual basis.

The Chief Justice of the Supreme Court is presiding officer for the Council whose membership includes one Court of Appeals judge, six circuit court judges, one general district court judge, one juvenile and domestic relations district court judge, two attorneys qualified to practice in the Supreme Court and the Chairmen of the Committees for Courts of Justice in the Virginia Senate and House of Delegates. Council members are appointed by the Chief Justice and serve for four years or at the pleasure of the Chief Justice.

The Honorable Donald W. Lemons, Chief Justice, Chair

The Honorable Glen A. Huff, Chief Judge, Court of Appeals of Virginia

The Honorable Jerrauld C. Jones, Judge

The Honorable Joseph W. Milam, Jr., Judge

The Honorable Nolan B. Dawkins, Judge

The Honorable Cheryl V. Higgins, Judge

The Honorable Clifford L. Athey, Jr., Judge

The Honorable Tammy S. McElyea, Judge

The Honorable Deborah V. Bryan, Judge

The Honorable William H. Cleaveland, Judge

The Honorable Mark D. Obenshain, Member, Senate of Virginia

The Honorable William J. Howell*, Speaker, Virginia House of Delegates

The Honorable David B. Albo, Member, Virginia House of Delegates

Richard Cullen, Esquire

Monica Taylor Monday, Esquire

Lucia Anna Trigiani, Esquire*

Karl R. Hade, Executive Secretary

(As of March 2016)

*By Invitation of the Chief Justice

Committees of the Judicial Council of Virginia

Executive Committee

The Honorable Donald W. Lemons, Chief Justice The Honorable Glen A. Huff, Chief Judge The Honorable Jerrauld C. Jones, Judge The Honorable Cheryl V. Higgins, Judge

Judicial Administration

The Honorable Joseph W. Milam, Jr. (Chair) The Honorable Nolan B. Dawkins The Honorable Deborah V. Bryan Lucia Anna Trigiani, Esq.

(As of November 2016)

Committees of the Judicial Conference of Virginia

The **Judicial Conference of Virginia** was organized to discuss and to consider means and methods of improving the administration of justice in the Commonwealth. Active members include the Chief Justice and Justices of the Supreme Court, all judges of the Court of Appeals and the circuit courts and all retired

Justices and judges of these courts. The Chief Justice serves as President of the Conference. Six circuit court judges, one Court of Appeals judge and one retired judge are elected to serve on the Conference's Executive Committee. The Conference conducts its business through nine standing committees.

Executive Committee

The Honorable Donald W. Lemons, Chief Justice, Chair The Honorable Glen A. Huff, Chief Judge The Honorable Cleo E. Powell*, Justice The Honorable Thomas J. Wilson, IV The Honorable Louise M. DiMatteo The Honorable Paul W. Cella The Honorable Mary Jane Hall The Honorable C. Randall Lowe The Honorable John T. Cook The Honorable Pamela Baskervill

Judicial Administration

The Honorable Lisa B. Kemler, Judge, Chair, The Honorable Sage B. Johnson, The Honorable Marla Graff Decker, The Honorable Cheryl V. Higgins, The Honorable Bonnie L. Jones, The Honorable Gary A. Hicks,) The Honorable Joseph W. Milam, Jr., The Honorable Bruce D. White,

Judicial Education

The Honorable Beverly W. Snukals, Chair The Honorable Rossie D. Alston, Jr. The Honorable Daniel R. Bouton The Honorable Kimberley S. White The Honorable Nolan B. Dawkins The Honorable Steven C. Mahan The Honorable Lorraine Nordlund The Honorable Deanis L. Simmons

(As of November 2016)

*By Invitation of the Chief Justice

Committee on District Courts

The **Committee on District Courts** was created to assist the Chief Justice in the administrative supervision of Virginia's unified court system. Among the statutorily mandated responsibilities of the CDC are recommending new judgeships and certifying the need to fill district court vacancies, authorizing the number of clerks, magistrates and personnel in each district, establishing guidelines and policies for court system personnel and fixing salary classification schedules for district court personnel and magistrates.

Membership of the Committee includes the Chairmen of the Committees for Courts of Justice in the Senate and House of Delegates, two members of each of the Courts of Justice Committees appointed by the respective Chairmen, the Speaker of the House of Delegates, the Majority Leader of the Senate of Virginia, one circuit court judge, two general district court judge and two juvenile and domestic relations district court judge. These judicial members are appointed by the Chief Justice and serve at his pleasure.

Executive Committee

The Honorable Donald W. Lemons, Chief Justice, Supreme Court of Virginia, Chair The Honorable Michael E. McGinty, Judge Ninth Judicial Circuit The Honorable Pamela O'Berry, Judge, Twelfth Judicial District The Honorable Thomas K. Norment, Jr., Member, Senate of Virginia The Honorable David B. Albo, Member, House of Delegates

Members

The Honorable Michael E. McGinty, Judge, Ninth Judicial Circuit (2nd term expires 8/31/19)

The Honorable Tanya Bullock, Judge, Second Judicial District (1st term expires 2/28/19)

The Honorable Clarence E. Phillips, Judge, Thirtieth Judicial District (1st term expires 6/30/17)

The Honorable Pamela O'Berry, Judge, Twelfth Judicial District (2nd term expires 9/30/19)

The Honorable Uley N. Damiani, Judge, Eighteenth Judicial District (1st term expires 6/30/17)

The Honorable Ryan T. McDougle, Member, Senate of Virginia

The Honorable Thomas K. Norment, Jr., Member, Senate of Virginia

The Honorable Mark D. Obenshain, Member, Senate of Virginia

The Honorable Richard H. Stuart, Member, Senate of Virginia

The Honorable William J. Howell, Speaker of the House

The Honorable David B. Albo, Member, House of Delegates

The Honorable Charniele L. Herring, member, House of Delegates

Karl R. Hade, Executive Secretary

The Committee is fortunate to have the capable assistance of three Advisory Committees. In combination, these committees provide expertise in every facet of court operation and provide invaluable advice concerning the establishment of administrative policy.

JUDGES ADVISORY COMMITTEE

The Honorable Pamela Brooks, Judge, Twentieth Judicial District 11/1/16-10/31/18 (2nd term)
The Honorable J. William Watson, Jr., Judge, Tenth Judicial District 11/1/16–10/31/18 (1st term)

CLERKS' ADVISORY COMMITTEE

Ms. Dana Franklin, Clerk, Prince Edward Combined District Courts

Ms. Christopher Eric Barr, Clerk, Fairfax General District Court

Ms. Ginger L. Webb, Clerk, Buena Vista Combined District Courts

11/1/16-10/31/18 (2nd term)

MAGISTRATES' ADVISORY COMMITTEE

Mr. Sean P. Dolan, Chief Magistrate, Fifth Judicial District 11/1/16 –10/31/18 (1st term)
Mr. Victor Harrison, Chief Magistrate, Eleventh Judicial District 11/1/16-10/31/18 (2nd term)

(As of October 2016)

Committees of the Judicial Conference of Virginia for District Courts

The Judicial Conference of Virginia for District Courts is similar to the Judicial Conference for circuit courts in its mission and responsibilities. Membership includes the Chief Justice, who serves as President and all active judges of the general district and juvenile

and domestic relations district courts. Seven district court judges are elected to serve on the Executive Committee of the Conference. The Conference has a committee structure similar to the Judicial Conference of Virginia.

Executive Committee

The Honorable Donald W. Lemons, Chief Justice, Supreme Court of Virginia, Chair

General District

The Honorable Pamela O'Berry, Judge The Honorable Gordon S. Vincent., Chief Judge The Honorable Randal J. Duncan., Judge The Honorable Lisa A. Mayne, Judge

Juvenile & Domestic Relations

The Honorable Rufus A. Banks, Jr., Judge The Honorable Anita D. Filson, Judge The Honorable Denis F. Soden, Judge The Honorable Elizabeth S. Wills, Judge

Retired Judge

The Honorable Philip Trompeter, Retired Judge

Judge Education General District

The Honorable J. Frank Buttery, Jr., Judge The Honorable Gino W. Williams, Chief Judge The Honorable Tonya Henderson-Stith, Judge The Honorable Becky J. Moore, Chief Judge

Juvenile & Domestic Relations

The Honorable Ellen White, Judge, Chair The Honorable Michael J. Bush, Chief Judge The Honorable Barry G. Logsdon, Judge The Honorable Denis F. Soden, Judge

Law Revision

General District

The Honorable J. Gregory Ashwell, Chief Judge The Honorable William H. Cleaveland, Judge The Honorable Colleen K. Killilea, Judge

Juvenile & Domestic Relations

The Honorable D. Gregory Carr, Judge, Chair The Honorable Robert S. Brewbaker, Jr., Judge The Honorable Marilynn C. Goss, Chief Judge The Honorable Frank W. Somerville, Chief Judge

Nominations, Resolutions & Memorials General District

The Honorable Jacqueline Ward Talevi, Chief Judge, Chair The Honorable Michael J. Cassidy, Chief Judge The Honorable Phillip L. Hairston, Judge The Honorable Roxie O. Holder, Judge

Juvenile & Domestic Relations

The Honorable Michelle J. Atkins, Judge The Honorable Elizabeth Kellas Burton, Chief Judge The Honorable R. Michael McKenney, Judge The Honorable Florence A. Powell, Judge

(As of January 2016)

Access to Justice Commission

Chair

The Honorable S. Bernard Goodwyn, Justice Supreme Court of Virginia

Co-Chair

John Whitfield, Executive Director Blue Ridge Legal Services, Inc.

Commission Members

Carl Ayers, Director
Virginia Department of Social Services

Mark D. Braley, Executive Director Legal Services Corporation of Virginia

Andrea L. Bridgeman, Associate General Counsel Freddie Mac

The Honorable Deborah V. Bryan, Judge Virginia Beach Juvenile and Domestic Relations District Court

Tara L. Casey, Director for Pro Bono Service, University of Richmond

Karl A. Doss, Director Access to Legal Services, Virginia State Bar

Larry T. Harley, Executive Director Southwest Virginia Legal Aid Society, Inc.

The Honorable Chaz W. Haywood, Clerk of Court Rockingham County Circuit Court

The Honorable Tonya Henderson-Stith, Judge Hampton General District Court

The Honorable Mary B. Malveaux, Judge Court of Appeals of Virginia

James V. Meath, Attorney Williams Mullen

Lonnie D. Nunley, Attorney Hunton & Williams, LLP

Scott C. Oostdyk, Attorney McGuireWoods

Daniel E. Ortiz, Attorney Blankingship and Keith, P.C.

Stephen Otero, Vice President/Sr. Associate General Counsel Capital One

Gail Warren, State Law Librarian Supreme Court of Virginia

Ray White, Executive Director Virginia Law Foundation

(As of December 2016)

Advisory Committee on Domestic Violence Issues in Virginia's Courts

Committee Chair

The Honorable Avelina S. Jacob, Chief Judge Loudoun County Juvenile and Domestic Relations District Court

Committee Members

The Honorable Mary Jane Hall, Judge Norfolk Circuit Court

The Honorable Tonya Henderson-Stith, Chief Judge Hampton General District Court

The Honorable Cressondra B. Conyers Gloucester J&DR District Court

The Honorable J. Bruce Strickland, Judge Stafford County General District Court

The Honorable Richard S. Wallerstein, Jr., Judge Henrico County Circuit Court

The Honorable Claude V. Worrell, Judge Charlottesville J&DR District Court

Thomas R. Cahill, Chief Magistrate Second Judicial District

Heather A. Page, Chief Magistrate Twenty-fourth Judicial District

Wendy S. Hughes, Clerk of Court Chesterfield County Circuit Court

Nancy Lynn Tierney, Clerk of Court King George Combined District Court

Mary Alice Trimble, Clerk of Court Charlottesville General District Court

Karl R. Hade, Executive Secretary Supreme Court of Virginia

Office of the Executive Secretary Committee Staff:

Cyril W. Miller, Jr., Director Department of Judicial Planning

Madelynn Herman, Sr. Domestic Violence Program Analyst Department of Judicial Planning

Office of the Executive Secretary Staff:

Caroline Kirkpatrick, Director Department of Judicial Education

Eileen Smith, Staff Attorney Department of Legal Research

Kristi Wright, Director
Department of Legislative and Public Relations

State Drug Treatment Court Advisory Committee

Committee Chair

The Honorable Donald W. Lemons, Chief Justice, Supreme Court of Virginia, Chair

Committee Members

The Honorable Jerrauld C. Jones, Judge, Vice Chair*
Norfolk Circuit Court

Karl R. Hade, Executive Secretary*
Office of the Executive Secretary

The Honorable Jack Hurley, Judge*
Tazewell Circuit Court

The Honorable Charles S. Sharp, Judge* Stafford Circuit Court

Susan Morrow, President*
Virginia Drug Court Association

Major Steve Thompson Virginia Association of Chiefs of Police

The Honorable Jack Weisenburger Virginia Sheriff's Association

The Honorable Llezelle Dugger, Clerk Charlottesville Circuit Court

Anna Burton, SA Program Manager Department of Corrections

The Honorable Louise DiMatteo, Judge Arlington Circuit Court

Julie Truitt, Program Manager
Department of Behavioral Health and
Developmental Services

The Honorable Frederick G. Rockwell, III, Judge Chesterfield Circuit Court

Angela Coleman, Executive Director Commission on Virginia Alcohol Safety Action Program

Fran Ecker, Director Department of Criminal Justice Services

Maria Jankowski, Deputy Director Virginia Indigent Defense Commission Greg Hopkins, Vice President Virginia Drug Court Association

Bettina Coghill Virginia Community Criminal Justice Assoc.

Cheryl Robinette, Coordinator Tazewell Adult Drug Court

Natale Ward Christian, Executive Director Hampton/Newport News CSB Virginia Association of Community Services Boards

The Honorable Lavraia Jenkins, Commonwealth's Attorney Fredericksburg Commonwealth's Attornys Association

The Honorable Chadwick S. Dotson, Judge Wise Circuit Court

The Honorable Barry Logsdon, Judge Newport News J&DR District Court

Deron Phipps, Policy & Planning Director Department of Juvenile Justice

Anne Kiser, Family Service Project Manager Virginia Departmne of Social Services

Office of the Executive Secretary Staff


Paul DeLosh, Director Judicial Services Department

Anna T. Powers, State Drug Court Coordinator Judicial Services Department

Brittney Journigan, Drug Court Data Analyst Judicial Services Department

Regina Glaser, Drug Court Analyst Judicial Services Department

*Executive Committee Member



Virginia's Judges and Magistrates

Information About Virginia's Judges

The Justices of the **Supreme Court of Virginia** are elected by a majority vote of each House of the General Assembly for a term of twelve years. Interim appointments are made by the Governor subject to election by the General Assembly at the next regular session. By law, the Chief Justice is selected by a vote of the seven members of the Court.

The **Court of Appeals** Judges are elected by a majority vote of each House of the General Assembly. They serve for eight-year terms. Interim appointments are made by the Governor subject to election by the General Assembly at the next regular session. The Chief Judge is elected by a vote of the eleven judges for a term of four years.

The Judges of the **Circuit Courts** are elected and receive interim appointments in the same manner as the Court of Appeals Judges. The Chief Judge of the circuit is elected for a two-year term by a vote of the judges serving in the circuit.

The Judges of Virginia's **District Courts** are elected by a majority vote of each House of the General Assembly for terms of six years. Vacancies in district court judgeships occurring when the General Assembly is not in session are filled by the circuit court judges of the corresponding circuit. The judges so appointed must be elected by the next session of the General Assembly. Each district has a Chief General District Court Judge and a Chief Juvenile & Domestic Relations District Court Judge, both elected by peer vote for a two-year term. The Chief Judge is the administrative head of the respective courts in the district and is responsible for the management of the courts.

Justices of the Supreme Court of Virginia

	Date	
	Commenced	Present Term
Donald W. Lemons, Chief Justice	3/16/2000	3/16/2012-3/15/2024
S. Bernard Goodwyn	10/10/2007	2/1/2008-1/31/2020
LeRoy F. Millette, Jr.	8/18/2008	2/1/2009-1/31/2021
William C. Mims	4/1/2010	4/1/2010-3/31/2022
Elizabeth A. McClanahan	8/1/2011	8/1/2011-7/31/2023
Cleo E. Powell	8/1/2011	8/1/2011-7/31/2023
D. Arthur Kelsey	2/1/2015	2/1/2015-1/31/2027
Stephen R. McCullough	3/3/2016	3/3/2016-3/2/2028

SENIOR JUSTICES OF THE SUPREME COURT OF VIRGINIA

Charles S. Russell Elizabeth B. Lacy Lawrence L. Koontz, Jr. LeRoy F. Millette, Jr.

CLERK OF THE SUPREME COURT OF VIRGINIA

Patricia L. Harrington

EXECUTIVE SECRETARY

Karl R. Hade

(As of December 31, 2016)

Judges of the Court of Appeals of Virginia

Present Term

Glen A. Huff, Chief Judge	8/1/2016-7/31/2019
Robert J. Humphreys	4/16/2016-4/15/2024
William G. Petty	3/16/2014-3/15/2022
Randolph A. Beales	4/16/2014-4/15/2022
Rossie D. Alston, Jr.	3/1/2009-2/28/2017
Teresa M. Chafin	6/1/2012-5/31/2020
Marla Graff Decker	2/1/2014-1/31/2022
Richard Y. AtLee, Jr.	2/1/2015-1/31/2023
Mary Grace O'Brien	2/1/2015-1/31/2023
Wesley G. Russell, Jr.	2/1/2015-1/31/2023
Mary B. Malveaux	4/16/2016-4/15/2024

SENIOR JUDGES OF THE COURT OF APPEALS OF VIRGINIA

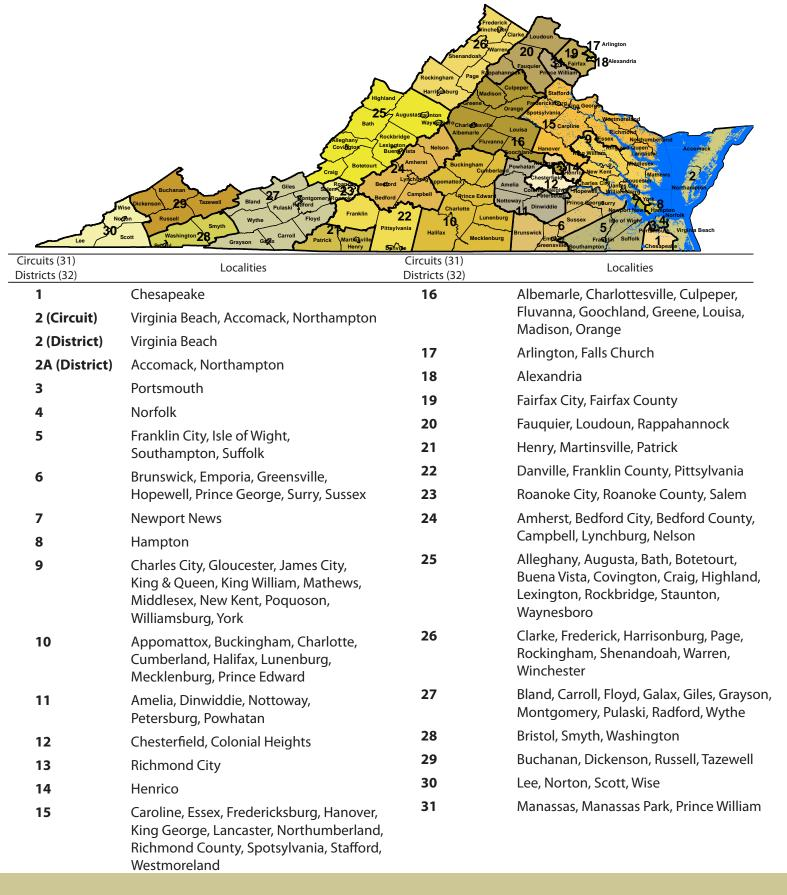
Rudolph Bumgardner, III Jean Harrison Clements James W. Haley, Jr. Robert P. Frank Walter S. Felton, Jr.

CLERK OF THE COURT OF APPEALS OF VIRGINIA

Cynthia L. McCoy

(As of December 31, 2016)

Judicial Boundaries



(As of December 31, 2016)

First Judicial Circuit

Marjorie T. Arrington	5/01/2016-4/30/2024
John W. Brown	5/01/2016-4/30/2024
Randall D. Smith*	3/01/2013-2/28/2021
Timothy S. Wright	1/01/2015-12/31/2022

Second Judicial Circuit

Glenn R. Croshaw	8/01/2011-7/31/2019
Steven C. Frucci	2/01/2014-1/31/2022
James Clayton Lewis	1/01/2015-12/31/2022
W. Revell Lewis, III	8/01/2011-7/31/2019
Leslie L. Lilley	3/01/2009-2/28/2017
Stephen C. Mahan	10/01/2010-9/30/2018
William R. O'Brien*	2/01/2013-1/31/2021
H. Thomas Padrick, Jr.	2/13/2014-2/12/2022
A. Bonwill Shockley	3/16/2016-3/15/2024

Third Judicial Circuit

Kenneth R. Melvin	2/01/2010-1/31/2018
William S. Moore, Jr.*	12/01/2014-11/30/2022
Johnny E. Morrison	2/01/2015-1/31/2023

Fourth Judicial Circuit

Michelle J. Atkins	7/01/2015-6/30/2023
John R. Doyle, III*	2/01/2009-1/31/2017
Junius P. Fulton, III	2/01/2013-1/31/2021
Mary Jane Hall	3/01/2009-2/28/2017
Jerrauld C. Jones	2/01/2009-1/31/2017
David W. Lannetti	12/01/2014-11/30/2022
Everett A. Martin, Jr.	3/16/2011-3/15/2019
Joseph A. Migliozzi, Jr.	12/01/2014-11/30/2022

Fifth Judicial Circuit

Carl Edward Eason, Jr.*	2/01/2011-1/31/2019
Lawson Wayne Farmer	12/01/2014-11/30/2022
Robert H. Sandwich, Jr.	2/01/2014-1/31/2022

Sixth Judicial Circuit

Nathan Curtis Lee	2/01/2013-1/31/2021	
W. Allan Sharrett*	7/01/2012-6/30/2020	Fourteenth Judicial Circuit

Seventh Judicial Circuit

Timothy S. Fisher	2/01/2014-1/31/2022
Gary A. Mills	7/01/2015-6/30/2023
David F. Pugh	4/01/2011-3/31/2019
Bryant L. Sugg*	12/01/2014-11/30/2022
C. Peter Tench	4/01/2011-3/31/2019

Eighth Judicial Circuit

Christopher W. Hutton	9/01/2011-8/31/2019
Bonnie L. Jones	3/01/2009-2/28/2017
Wilford Taylor, Jr.*	7/01/2011-6/30/2019

Ninth Judicial Circuit

B. Elliott Bondurant	1/01/2015-12/31/2022
Michael E. McGinty*	7/01/2012-6/30/2020
Richard H. Rizk	7/01/2015-6/30/2023
Jeffrey W. Shaw	12/01/2014-11/30/2022

Tenth Judicial Circuit

Donald Carl Blessing	12/01/2014-11/30/2022
S. Anderson Nelson	7/01/2016-6/30/2024
Leslie M. Osborn*	4/01/2016-3/31/2024
Kimberley S. White	2/01/2013-1/31/2021

Eleventh Judicial Circuit

Paul W. Cella*	7/01/2011-6/30/2019
Dennis M. Martin, Sr.	7/01/2015-6/30/2023
Joseph M. Teefey, Jr.	1/01/2015-12/31/2022

Twelfth Judicial Circuit

Lynn S. Brice	12/01/2014-11/30/2022
Timothy J. Hauler*	7/01/2009-6/30/2017
David E. Johnson	12/01/2014-11/30/2022
Steven C. McCallum	7/01/2012-6/30/2020
Edward A. Robbins, Jr.	12/01/2014-11/30/2022
Frederick G. Rockwell, III	5/01/2010-4/30/2018

Thirteenth Judicial Circuit

Bradley B. Cavedo	2/01/2011-1/31/2019
Phillip L. Hairston	7/01/2015-6/30/2023
C. N. Jenkins, Jr.*	10/01/2014-9/30/2022
William R Marchant	1/01/2015-12/31/2022
Gregory L. Rupe	7/01/2012-6/30/2020
Beverly W. Snukals	4/01/2010-3/31/2018
Joi Jeter Taylor	12/01/2014-11/30/2022

Loo A Howele In	0/01/2014 7/21/2022
Lee A. Harris, Jr.	8/01/2014-7/31/2022
Gary A. Hicks	2/01/2016-1/31/2024
John Marshall	7/01/2015-6/30/2023
Richard S. Wallerstein, Jr.	7/01/2012-6/30/2020
James Stephen Yoffy*	7/01/2011-6/30/2019

*Chief Judge

Fifteenth Judicial Circuit

Sarah L. Deneke	7/01/2011-6/30/2019
Joseph J. Ellis	5/01/2016-4/30/2024
J. Overton Harris*	5/01/2016-4/30/2024
Herbert M. Hewitt	12/01/2014-11/30/2022
Patricia Kelly	7/01/2013-6/30/2021
Michael E. Levy	7/01/2013-6/30/2021
R. Michael McKenney	7/01/2016-6/30/2024
Ricardo Rigual	7/01/2016-6/30/2024
Charles S. Sharp	2/01/2009-1/31/2017
Victoria A. B. Willis	12/01/2014-11/30/2022
Gordon F. Willis	4/01/2015-3/31/2023

Sixteenth Judicial Circuit

Daniel R. Bouton	4/01/2016-3/31/2024
Cheryl V. Higgins	4/01/2015-3/31/2023
Richard E. Moore	12/01/2014-11/30/2022
Timothy K. Sanner*	4/01/2011-3/31/2019
Susan L. Whitlock	7/01/2012-6/30/2020

Seventeenth Judicial Circuit

Louise M. DiMatteo	7/01/2012-6/30/2020
Daniel S. Fiore, II	7/01/2012-6/30/2020
William T. Newman, Jr.*	3/01/2009-2/28/2017

Eighteenth Judicial Circuit

James C. Clark	1/01/2012-12/31/2019
Nolan B. Dawkins	5/01/2016-4/30/2024
Lisa Bondareff Kemler*	3/01/2013-2/28/2021

Nineteenth Judicial Circuit

Milleteelitti Jaaltiai Cii C	ait
Penney S. Azcarate	7/01/2015-6/30/2023
Randy I. Bellows	2/01/2011-1/31/2019
Jan L. Brodie	2/01/2009-1/31/2017
Grace Burke Carroll	12/01/2014-11/30/2022
Michael F. Devine	4/01/2010-3/31/2018
Richard E. Gardiner	11/01/2016-2/20/2017
Brett A. Kassabian	2/01/2010-1/31/2018
Thomas P. Mann	7/01/2016-6/30/2024
Daniel Eric Ortiz	1/01/2015-12/31/2022
David Stanford Schell	2/01/2009-1/31/2017
Stephen C. Shannon	7/01/2015-6/30/2023
Robert J. Smith	2/01/2016-1/31/2024
John M. Tran	7/01/2013-6/30/2021
Bruce D. White*	1/16/2016-1/15/2024

Twentieth Judicial Circuit

Douglas L. Fleming, Jr.	7/01/2015-6/30/2023
Jeanette A. Irby	12/01/2014-11/30/2022
Burke F. McCahill	7/01/2016-6/30/2024
Jeffrey W. Parker*	5/01/2009-4/30/2017
Stephen E. Sincavage	2/01/2014-1/31/2022

Twenty-first Judicial Circuit

Martin F. Clark, Jr.	5/01/2011-4/30/2019
G. Carter Greer	3/01/2013-2/28/2021
David V. Williams*	3/01/2014-2/28/2022

Twenty-second Judicial Circuit

Joseph W. Milam, Jr.	2/01/2009-1/31/2017
Stacey W. Moreau*	7/01/2012-6/30/2020
Clyde H Perdue, Jr.	1/01/2015-12/31/2022
James J. Reynolds	7/01/2013-6/30/2021

Twenty-third Judicial Circuit

William D. Broadhurst	11/01/2010-10/31/2018
David B. Carson	7/01/2013-6/30/2021
J. Christopher Clemens	7/01/2016-6/30/2024
Charles N. Dorsey*	7/01/2010-6/30/2018
James R. Swanson	4/01/2009-3/31/2017

Twenty-fourth Judicial Circuit

R. Edwin Burnette, Jr.	7/01/2015-6/30/2023
John T. Cook	6/01/2016-5/31/2024
Michael T. Garrett	7/01/2015-6/30/2023
James W. Updike, Jr.	4/01/2014-3/31/2022
F. Patrick Yeatts*	7/01/2011-6/30/2019

Twenty-fifth Judicial Circuit

Anita D. Filson	7/01/2016-6/30/2024
Victor V. Ludwig	5/01/2016-4/30/2024
Charles L. Ricketts, III	2/01/2014-1/31/2022
Malfourd W. Trumbo*	2/01/2012-2/01/2020

Twenty-sixth Judicial Circuit

Bruce D. Albertson	7/01/2013-6/30/2021
Clifford Lynwood Athey, Jr.*	7/01/2012-6/30/2020
Neil Randolph Bryant	7/01/2015-6/30/2023
Dennis Lee Hupp	8/01/2016-7/31/2024
Alexander R. Iden	7/01/2015-6/30/2023
Ronald Lewis Napier	12/01/2014-11/30/2022
Clark Andrew Ritchie	12/01/2014-11/30/2022
Thomas J. Wilson, IV	5/01/2016-4/30/2024

Twenty-seventh Judicial Circuit

Bradley W. Finch	12/01/2014-11/30/2022
Brett L. Geisler	4/01/2011-3/31/2019
H. Lee Harrell	7/01/2015-6/30/2023
Marcus H. Long, Jr.	7/01/2012-6/30/2020
Josiah T. Showalter, Jr.*	4/01/2014-3/31/2022
Robert M. D. Turk	7/01/2016-6/30/2024

Twenty-eighth Judicial Circuit

Sage B. Johnson*	7/01/2012-6/30/2020
C. Randall Lowe	2/01/2009-1/31/2017
Deanis L. Simmons	7/01/2013-6/30/2021

Twenty-ninth Judicial Circuit

Jack S. Hurley, Jr.*2/01/2013-1/31/2021Patrick R. Johnson5/01/2016-4/30/2024Michael Lee Moore4/01/2010-3/31/2018Richard C. Patterson12/01/2014-11/30/2022Henry A. Vanover4/01/2010-3/31/2018

Thirtieth Judicial Circuit

Chadwick S. Dotson*	7/1/11-6/30/19
Jeffrey Hamilton	12/1/14-11/30/22
John C. Kilgore	7/1/11-6/30/19
Tammy S. McElyea	4/1/14-3/31/21

Thirty-first Judicial Circuit

Lon Edward Farris	8/1/12-7/31/20
Tracy Calvin Hudson	7/1/15-6/30/23
Kimberly A. Irving	7/1/15-6/30/23
Craig D. Johnston*	3/1/09-2/28/17
Steven S. Smith	7/1/15-6/30/23
Carroll A. Weimer, Jr.*	7/1/13-6/30/21

Authorized Judges: 171

Judges: 158

Note: "Authorized Judges" refers to the maximum number of judges stated in Virginia Code § 17.1-507 as of July 1, 2016..

Circuit Court Judges Leaving the Bench in 2016

	Circuit	
Honorable James C. Hawks	3	Retired November 30, 2016
Honorable Joel C. Cunningham	10	Retired March 31, 2016
Honorable Harry T. Taliaferro, III	15	Retired June 30, 2016
Honorable Lorraine Nordlund	19	Retired October 31, 2016
Honorable David Stanford Schell	19	Retired December 31, 2016
Honorable Burke F. McCahill	20	Retired December 31, 2016

Circuit Court Judges Taking the Bench in 2016

	Circuit	
Honorable S. Anderson Nelson	10	Effective July 1, 2016
Honorable R. Michael McKenney	15	Effective July 1, 2016
Honorable Ricardo Rigual	15	Effective July 1, 2016
Honorable Richard E. Gardiner	19	Effective November 1, 2016
Honorable Thomas P. Mann	19	Effective July 1, 2016
Honorable J. Christopher Clemens	23	Effective July 1, 2016
Honorable Anita D. Filson	25	Effective July 1, 2016

General District Court Judges

(As of December 31, 2016)

First Judicial District

 Philip J. Infantino, III
 4/01/2015-3/31/2021

 Michael R. Katchmark
 7/01/2012-6/30/2018

 Robert G. MacDonald*
 1/01/2015-12/31/2020

 Stephen J. Telfeyan
 7/01/2015-6/30/2021

Second Judicial District

Robert F. Hagans, Jr. 7/01/2015-6/30/2021
Teresa N. Hammons 4/01/2016-3/31/2022
Elizabeth S. Hodges 2/01/2014-1/31/2020
Salvatore R. laquinto 2/01/2014-1/31/2020
Daniel Roger Lahne 7/01/2012-6/30/2018
Paul David Merullo 12/01/2014-11/30/2020
Gene A. Woolard* 6/01/2016-5/31/2022

Second-A Judicial District

Gordon S. Vincent* 7/01/2012-6/30/2018

Third Judicial District

Roxie O. Holder* 10/01/2012-9/30/2018 Douglas B. Ottinger 2/01/2016-1/31/2022 Morton V. Whitlow 2/01/2016-1/31/2022

Fourth Judicial District

S. Clark Daugherty

Joan E. Mahoney*

Michael Charles Rosenblum

Tasha D. Scott

Bruce A. Wilcox

5/01/2012-4/30/2018

2/01/2014-1/31/2020

12/01/2014-11/30/2020

7/01/2015-6/30/2021

4/01/2015-3/31/2021

Fifth Judicial District

Alfred W. Bates, III* 7/01/2011-6/30/2017 W. Parker Councill 5/01/2014-4/30/2020 James A. Moore 7/01/2013-6/30/2019

Sixth Judicial District

C. Ridley Bain 2/01/2013-1/31/2019
Stephen D. Bloom* 2/01/2014-1/31/2020
Bruce A. Clark, Jr. 7/01/2012-6/30/2018
H. Lee Townsend, III 12/01/2014-11/30/2020

Seventh Judicial District

Tyneka L. D. Flythe 7/01/2015-6/30/2021

Matthew Woodrow Hoffman 7/01/2016-2/12/2017

Christopher R. Papile* 12/01/2014-11/30/2020

Michael S. Stein 7/01/2015-6/30/2021

Eighth Judicial District

Tonya Henderson-Stith* 5/01/2015-4/30/2021 Albert W. Patrick, III 2/01/2014-1/31/2020

Ninth Judicial District

 Stephen Ashton Hudgins
 2/01/2013-1/31/2019

 Colleen K. Killilea
 11/01/2015-10/31/2021

 Stephanie E. Merritt*
 12/01/2014-11/30/2020

Tenth Judicial District

Charles H. Warren* 4/16/2016-4/15/2022 J. William Watson, Jr. 2/01/2016-1/31/2022 Robert G. Woodson, Jr. 6/01/2013-5/31/2019

Eleventh Judicial District

Robert Beman Beasley, Jr. 12/01/2014-11/30/2020 Mayo K. Gravatt* 7/01/2012-6/30/2018 Ray P. Lupold, III 2/01/2014-1/31/2020

Twelfth Judicial District

Keith Nelson Hurley7/01/2013-6/30/2019Matthew Donald Nelson12/01/2014-11/30/2020Pamela O'Berry*4/01/2015-3/31/2021James J. O'Connell, III7/01/2011-6/30/2017Thomas L. Vaughn7/01/2012-6/30/2018

Thirteenth Judicial District

Lawrence B. Cann 7/01/2013-6/30/2019
David Eugene Cheek, Sr. 7/01/2016-6/30/2022
Barbara J. Gaden 4/16/2013-4/15/2019
David M. Hicks 7/01/2015-6/30/2021
Jacqueline S. McClenney 12/01/2015-11/30/2021
Tracy W. J. Thorne-Begland* 2/01/2013-1/31/2019

Fourteenth Judicial District

Thomas O. Bondurant, Jr. 9/01/2016-2/12/2017 George Barton Chucker* 7/01/2013-6/30/2019 B. Craig Dunkum 7/01/2015-6/30/2021 John K. Honey 11/01/2015-10/31/2021 L. Neil Steverson 2/01/2012-1/31/2018

^{*}Chief Judge

General District Court Judges

Fifteenth Judicial District

 David B. Caddell, Jr.
 7/01/2016-6/30/2022

 Hugh S. Campbell
 7/01/2013-6/30/2019

 John S. Martin
 7/01/2016-6/30/2022

 Richard T. McGrath
 7/01/2016-6/30/2022

 Robert Eric Reibach
 12/01/2014-11/30/2020

 John R. Stevens*
 4/01/2012-3/31/2018

 J. Bruce Strickland
 7/01/2013-6/30/2019

Sixteenth Judicial District

William G. Barkley 5/01/2014-4/30/2020 Robert H. Downer, Jr.* 6/01/2013-5/31/2019 Dale B. Durrer 7/01/2013-6/30/2019 Claiborne H. Stokes, Jr. 7/01/2016-6/30/2022

Seventeenth Judicial District

Thomas J. Kelley, Jr. 2/01/2013-1/31/2019 Richard J. McCue 7/01/2013-6/30/2019 R. Frances O'Brien* 7/01/2013-6/30/2019

Eighteenth Judicial District

Donald M. Haddock, Jr. 5/01/2014-4/30/2020 Becky J. Moore* 2/01/2016-1/31/2022

Nineteenth Judicial District

Michael Harry Cantrell 7/01/2016-6/30/2022 Manuel A. Capsalis 7/01/2015-6/30/2021 Michael Joseph Cassidy* 2/01/2011-1/31/2017 Michael Joshua Lindner 7/01/2015-6/30/2021 Lisa A. Mayne 10/01/2012-9/30/2018 William J. Minor, Jr. 4/01/2015-3/31/2021 Mitchell I. Mutnick 5/01/2016-4/30/2022 Mark C. Simmons 4/01/2012-3/31/2018 Tina L. Snee 7/01/2015-6/30/2021 Susan J. Stoney 11/01/2016-2/20/2017

Twentieth Judicial District

 J. Gregory Ashwell*
 7/01/2011-6/30/2017

 J. Frank Buttery, Jr.
 7/01/2012-6/30/2018

 Deborah C. Welsh
 7/01/2012-6/30/2018

 Dean S. Worcester
 3/01/2014-2/28/2020

Twenty-first Judicial District

Marcus A. Brinks* 7/01/2016-6/30/2022

Twenty-second Judicial District

Robert L Adams, Jr. 1/01/2015-12/31/2020 George A. Jones, Jr.* 4/01/2012-3/31/2018

Twenty-third Judicial District

Francis W. Burkart, III 11/01/2014-10/31/2020 Vincent A. Lilley 7/01/2012-6/30/2018 Thomas W. Roe, Jr. 7/01/2016-6/30/2022 Jacqueline F. Ward Talevi* 2/01/2015-1/31/2021

Twenty-fourth Judicial District

 Sam D. Eggleston, III*
 7/01/2012-6/30/2018

 Randy C. Krantz
 7/01/2016-6/30/2022

 Stephanie S. Maddox
 7/01/2015-6/30/2021

Twenty-fifth Judicial District

William Harrison Cleaveland 2/01/2013-1/31/2019
W. Chapman Goodwin 7/01/2012-6/30/2018
Gordon F. Saunders* 7/01/2016-6/30/2022

Twenty-sixth Judicial District

William W. Eldridge, IV 9/17/2015-9/16/2021
John Stanley Hart, Jr. 12/01/2014-11/30/2020
W. Dale Houff* 4/16/2012-4/15/2018
Amy B. Tisinger 7/01/2015-6/30/2021
Ian R. D. Williams 7/01/2015-6/30/2021

Twenty-seventh Judicial District

J. D. Bolt 7/01/2012-6/30/2018 Erin J. DeHart 7/01/2015-6/30/2021 Randal J. Duncan 5/01/2016-4/30/2022 Gino W. Williams* 4/01/2015-3/31/2021

Twenty-eighth Judicial District

V. Blake McKinney* 7/01/2012-6/30/2018 Eric R. Thiessen 7/01/2013-6/30/2019

Twenty-ninth Judicial District

Henry A. Barringer* 7/01/2013-6/30/2019 George Robert Brittain, II 12/01/2014-11/30/2020

Thirtieth Judicial District

Shawn L Hines 1/01/2015-12/31/2020 Clarence E. Phillips* 7/01/2012-6/30/2018

Thirty-first Judicial District

Robert P. Coleman 7/01/2015-6/30/2021
Wallace Semeon Covington, III 12/01/2014-11/30/2020
Angela Lemmon Horan 7/01/2015-6/30/2021
William E. Jarvis* 11/01/2012-10/31/2018
Petula C. Metzler 7/01/2016-6/30/2022

Authorized Judges: 134

Judges: 125

Note: "Authorized Judges" refers to the maximum number of judges stated in Virginia Code § 16.1-69.6:1 as of July 1, 2016.

*Chief Judge

Juvenile & Domestic Relations District Court Judges

(As of December 31, 2016)

First	Jud	ıcıa	l Die	strict

Rufus A. Banks, Jr.*	7/01/2011-6/30/2017
Eileen Anita Olds	7/01/2013-6/30/2019
Larry D. Willis, Sr.	5/01/2011-4/30/2017

Second Judicial District

Randall M. Blow	4/01/2013-3/31/2019
Deborah V. Bryan	5/01/2016-4/30/2022
Tanya Bullock*	7/01/2012-6/30/2018
Philip C Hollowell	12/01/2014-11/30/2020
Deborah M. Paxson	4/01/2012-3/31/2018
Deborah L. Rawls	3/01/2015-2/28/2021
Winship C. Tower	7/01/2012-6/30/2018

Second-A Judicial District

Third Judicial District

Joel P. Crowe*	2/01/2012-1/31/2018
Earle C Mobley	12/01/2014-11/30/2020
Alotha C. Willis	2/16/2013-2/15/2019

Fourth Judicial District

M. Randolph Carlson, II	1/01/2012-12/31/2017
Lauri D. Hogge	4/01/2013-3/31/2019
Joseph P. Massey*	2/01/2016-1/31/2022
Lyn M. Simmons	7/01/2015-6/30/2021
William P. Williams	6/01/2012-5/31/2018

Fifth Judicial District

Robert S. Brewbaker, Jr.*	5/01/2012-4/30/2018
James E. Wiser	7/01/2016-6/30/2022

Sixth Judicial District

Carson E. Saunders, Jr.*	6/01/2013-5/31/2019
Jacqueline R. Waymack	6/01/2015-5/31/2021

Seventh Judicial District

Ronald Everett Bensten	2/01/2016-1/31/2022
Thomas W. Carpenter	2/01/2011-1/31/2017
Judith Anne Kline	4/01/2015-3/31/2021
Barry G. Logsdon*	7/01/2012-6/30/2018

Eighth Judicial District

Jay Edward Dugger*	7/01/2013-6/30/2019
Deborah S. Roe	5/01/2015-4/30/2021
Robert B. Wilson, V	4/01/2013-3/31/2019
*Chief Judge	

Ninth Judicial District

Wade A. Bowie	7/01/2012-6/30/2018
Cressondra B. Conyers	7/01/2012-6/30/2018
George C. Fairbanks, IV*	2/01/2016-1/31/2022

Tenth Judicial District

Marvin H. Dunkum*	4/01/2016-3/31/2022
Nora J. Miller	7/01/2016-6/30/2022
Robert H. Morrison	2/01/2013-1/31/2019

Eleventh Judicial District

Phillip T. DiStanislao	2/01/2013-1/31/2019
Valentine W. Southall, Jr *	10/01/2012-9/30/2018

Twelfth Judicial District

D. Gregory Carr	2/01/2016-1/31/2022
Vanessa L Jones	1/01/2015-12/31/2020
Scott David Landry	12/01/2014-11/30/2020
Jayne Ann Pemberton*	12/01/2014-11/30/2020
J. David Rigler	7/01/2012-6/30/2018

Thirteenth Judicial District

Richard B. Campbell	4/01/2013-3/31/2019
Marilynn C. Goss	5/01/2014-4/30/2020
Mary E. Langer	8/01/2016-7/31/2022
Ashlev K. Tunner*	5/16/2012-5/15/2018

Fourteenth Judicial District

Margaret W. Deglau	7/01/2012-6/30/2018
Rondelle D. Herman	7/01/2012-6/30/2018
Randall G. Johnson, Jr.	7/01/2012-6/30/2018
Denis F. Soden	7/01/2012-6/30/2018
Stuart L. Williams, Jr.*	5/01/2016-4/30/2022

Fifteenth Judicial District

Phillip U. Fines	7/01/2013-6/30/2019
John E. Franklin	7/01/2015-6/30/2021
Shannon O. Hoehl*	7/01/2011-6/30/2017
Julian W. Johnson	4/01/2011-3/31/2017
William L. Lewis	7/01/2016-6/30/2022
Andrea M. Stewart	7/01/2015-6/30/2021
Georgia K. Sutton	2/01/2014-1/31/2020
Frank G Uvanni	7/01/2015-6/30/2021
Joseph A. Vance, IV	7/01/2013-6/30/2019

Juvenile & Domestic Relations District Court Judges

Sixteenth Judicial District

 David M Barredo
 12/01/2014-11/30/2020

 Edward DeJ. Berry
 2/01/2012-1/31/2018

 Frank W. Somerville
 7/01/2012-6/30/2018

 Deborah S. Tinsley*
 12/01/2014-11/30/2020

 Claude V. Worrell
 7/01/2013-6/30/2019

Seventeenth Judicial District

Robin L. Robb 7/01/2016-6/30/2022 George D. Varoutsos* 3/16/2016-3/15/2022

Eighteenth Judicial District

Uley Norris Damiani 2/01/2015-1/31/2021 Constance H. Frogale* 4/01/2011-3/31/2017

Nineteenth Judicial District

Gayl Branum Carr8/01/2012-8/31/2018Glenn L. Clayton, II10/01/2012-9/30/2018Kimberly J. Daniel7/01/2013-6/30/2019Helen Leiner2/01/2013-1/31/2019Todd G. Petit7/01/2016-6/30/2022Janine M. Saxe2/01/2014-1/31/2020Thomas P. Sotelo*2/01/2015-1/31/2021

Twentieth Judicial District

Pamela L. Brooks* 7/01/2011-6/30/2017 Avelina S. Jacob 2/10/2013-2/09/2019 Jonathan S. Lynn 7/01/2011-6/30/2017

Twenty-first Judicial District

Robert L. Bushnell 7/01/2013-6/30/2019 Susan N. Deatherage* 5/01/2013-4/30/2019

Twenty-second Judicial District

Timothy W. Allen 7/01/2015-6/30/2021
Sarah A. Rice* 2/01/2012-1/31/2018
Brian H. Turpin 7/01/2012-6/30/2018
Dale M. Wiley 7/01/2016-6/30/2022

Twenty-third Judicial District

Leisa K. Ciaffone 7/01/2013-6/30/2019 Hilary D. Griffith 7/01/2015-6/30/2021 Frank W. Rogers, III 1/01/2015-12/31/2020 Onzlee Ware* 12/01/2014-11/30/2020 John Weber, III 7/01/2015-6/30/2021

Twenty-fourth Judicial District

Jeffrey P. Bennett7/01/2015-6/30/2021Mary K. Driskill8/01/2015-7/31/2021Robert Louis Harrison, Jr.2/01/2016-1/31/2022H. Cary Payne7/01/2012-6/30/2018A. Ellen White*2/01/2013-1/31/2019

Twenty-fifth Judicial District

Laura L. Dascher* 5/01/2014-4/30/2020 Linda Schorsch Jones 12/01/2014-11/30/2020 Correy R. Smith 7/01/2016-6/30/2022 Paul A. Tucker 7/01/2011-6/30/2017

Twenty-sixth Judicial District

Kimberly Marion Athey12/01/2014-11/30/2020Anthony Wayne Bailey12/01/2014-11/30/2020Kevin C. Black7/01/2015-6/30/2021Elizabeth Kellas Burton*5/01/2016-4/30/2022Hugh David O'Donnell4/01/2015-3/31/2021William W. Sharp2/01/2013-1/31/2019

Twenty-seventh Judicial District

H. Lee Chitwood 2/01/2012-1/31/2018
Monica D. Cox* 7/01/2012-6/30/2018
Bradley G Dalton 12/01/2014-11/30/2020
Stephanie Murray Shortt 12/01/2014-11/30/2020
Robert C. Viar, Jr. 5/01/2015-4/30/2021

Twenty-eighth Judicial District

Joseph B. Lyle 7/01/2015-6/30/2021 Kurt J. Pomrenke 7/01/2013-6/30/2019 Florence A. Powell* 2/01/2014-1/31/2020

Twenty-ninth Judicial District

Michael J. Bush* 4/01/2015-3/31/2021 Martha P. Ketron 2/01/2015-1/31/2021 Laura F. Robinson 7/01/2016-6/30/2022

Thirtieth Judicial District

Ronald Kelley Elkins 12/01/2014-11/30/2020 Elizabeth S. Wills* 2/01/2013-1/31/2019

Thirty-first Judicial District

D. Scott Bailey 2/01/2016-1/31/2022
Lisa Michelle Baird* 7/01/2013-6/30/2019
George M. DePolo 5/01/2014-4/30/2020
H. Jan Roltsch-Anoll 12/01/2014-11/30/2020
Janice Justina Wellington 7/01/2014-6/30/2020

Authorized Judges: 134

Judges: 124

Note: "Authorized Judges" refers to the maximum number of judges stated in Virginia Code § 16.1-69.6:1 as of July 1, 2016.


*Chief Judge

District Judges Leaving the Bench in 2016

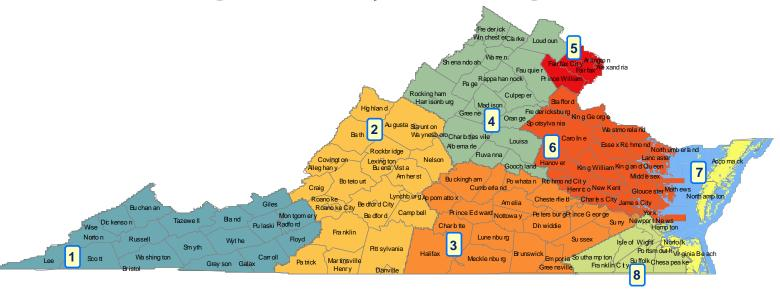
	District	
Honorable Winship C. Tower	2	Retired December 31, 2016
Honorable Alfreda Talton-Harris	5	Retired March 31, 2016
Honorable Richard C. Kerns	7	Retired June 30, 2016
Honorable M. Woodrow Griffin, Jr.	8	Retired January 31, 2016
Honorable S. Anderson Nelson	10	Elected to Circuit Court July 1, 2016
Honorable Bonnie C. Davis	12	Retired September 30, 2016
Honorable Angela Edwards Roberts	13	Retired July 31, 2016
Honorable Mary B. Malveaux	14	Elected to Court of Appeals April 16, 2016
Honorable R. Michael McKenney	15	Elected to Circuit Court July 1, 2016
Honorable Ricardo Rigual	15	Elected to Circuit Court July 1, 2016
Honorable Edward K. Carpenter	16	Retired May 31, 2016
Honorable Esther L. Wiggins	17	Retired May 31, 2016
Honorable Thomas E. Gallahue	19	Retired March 31, 2016
Honorable Richard E. Gardiner	19	Elected to Circuit Court November 1, 2016
Honorable Teena D. Grodner	19	Retired April 30, 2016
Honorable Thomas P. Mann	19	Elected to Circuit Court July 1, 2016
Honorable Ian M. O'Flaherty	19	Retired June 30, 2016
Honorable Edwin A. Gendron, Jr.	21	Retired January 31, 2016
Honorable J. Christopher Clemens	23	Elected to Circuit Court July 1, 2016
Honorable Vincent A. Lilley	23	Retired December 31, 2016
Honorable Harold A. Black	24	Retired March 31, 2016
Honorable Anita D. Filson	25	Elected to Circuit Court July 1, 2016
Honorable John Gregory Mooney	25	Retired March 31, 2016

District Judges Taking the Bench in 2016

	District	
Honorable James E. Wiser	5	Effective July 1, 2016
Honorable Nora J. Miller	10	Effective July 1, 2016
Honorable Mary E. Langer	13	Effective August 1, 2016
Honorable Thomas O. Bondurant, Jr.	14	Effective September 1, 2016
Honorable David B. Caddell, Jr.	15	Effective July 1, 2016
Honorable William L. Lewis	15	Effective July 1, 2016
Honorable John S. Martin	15	Effective July 1, 2016
Honorable Richard T. McGrath	15	Effective July 1, 2016
Honorable Claiborne H. Stokes, Jr.	16	Effective July 1, 2016
Honorable Robin L. Robb	17	Effective July 1, 2016
Honorable Michael Harry Cantrell	19	Effective July 1, 2016
Honorable Matthew Woodrow Hoffman	19	Effective July 1, 2016
Honorable Todd G. Petit	19	Effective July 1, 2016
Honorable Susan J. Stoney	19	Effective November 1, 2016
Honorable Marcus A. Brinks	21	Effective July 1, 2016
Honorable Thomas W. Roe, Jr.	23	Effective July 1, 2016
Honorable Randy C. Krantz	24	Effective July 1, 2016
Honorable Correy R. Smith	25	Effective July 1, 2016
Honorable Laura F. Robinson	29	Effective July 1, 2016
Honorable Petula C. Metzler	31	Effective July 1, 2016



Magistrate System Regions



Regions (8)	Judicial Circuits	Judicial Districts
1	27th, 28th, 29th, 30th	27th, 28th, 29th, 30th
2	21st, 22nd, 23rd, 24th, 25th	21st, 22nd, 23rd, 24th, 25th
3	6th, 10th, 11th, 12th	6th, 10th, 11th, 12th
4	16th, 20th, 26th	16th, 20th, 26th
5	17th, 18th, 19th, 31st	17th, 18th, 19th, 31st
6	9th, 13th, 14th, 15th	9th, 13th, 14th, 15th
7	2nd, 3rd, 4th	2nd, 2nd-A, 3rd, 4th
8	1st, 5th, 7th, 8th	1st, 5th, 7th, 8th

Information About Virginia's Magistrates

Magistrates provide an independent, unbiased review of criminal complaints brought to the office by police officers or the general public. Their duties include issuing various types of processes such as arrest warrants, summonses, emergency protective orders, search warrants, subpoenas, mental health orders, and emergency medical orders. Magistrates conduct bond

hearings to determine bail in instances in which an individual is arrested and accept prepayments for traffic infractions and minor misdemeanors. Magistrates also serve as hearing officers for tax setoff hearings.

(As of March 2016)

REGION ONE

Twenty-seventh Judicial Circuit/District

Alan Dale Cash

Crystal Dawn Cultice

Charles Warren Davis

Karen Sue Garnand

Ashley Jean Johnson

Robert Harrison Keller

Susan Elaine Kinser

Dane F.M. Little

Jill M. Long*

Christopher Steven McCraw

Michael Lee Mitchell

Tessa Marie Neal

Thomas Neil Osborne

Tiffany Anne Overfelt

Everett G. Puckett

Anthony Lee Rowlett

Freddie Lee Sweet

Jeremy F. West

Christina Kendrick Whitlock

David Deric Wigand

Michael Terrence Williams

Jeffrey Lyle Wright

Twenty-eighth Judicial Circuit/District

David Christopher Fields

Tamala Hess Gillespie

Mary Johanna Hanzlik*

Thomas A. Hess

David Matthew Morangello

Chasity Hope Perkins-Bush

Mary S. Rouse

Elizabeth Lynn Snead-Combs

James Franklin Weaver

Twenty-ninth Judicial Circuit/District

Joshua W. Fuller

Albert Wayne Hagy

Kevin T. McGlothlin

Carolyn Sue Mullins

Thirtieth Judicial Circuit/District

Sheldon Todd Adams

Sandy L. Bailey

Kevin Wesley Cisney

Christie D. Fields

Mona Gaile Freeman

Andrew Curtis Gardner

Audie L. Kennedy

Jonathan Wayne Robbins*

Russell Eric Skorupa

Janice Susan Sturgill

Patricia M. Wynn

REGION TWO

Twenty-first Judicial Circuit/District

Bonnie R. Bowman

Jordan Scott Bray

Shannon Leigh Cauley

Cynthia Lynn Corns

Ann M.S. Hylton*

Connie A. Lawson

Courtney Denise Reid

Larry Joe Robinett, II

Twenty-second Judicial Circuit/District

James William Adkins, Jr.

George Michael Afentakis

Joseph Allan Blair

Joyce Williamson Crews*

Justin Heath Hatcher

Joel Severin Nelson

Lea Pilson

Cynthia Mae Stevens

Joshua Behner Twiggs

Twenty-third Judicial Circuit/District

Harry Allan Bither

Jamie Kiser Capaldo

Elizabeth Logan Chitwood

Lee Carter Edwards-Davis

Jenna Blair Humphries

Sarah R. King

Josiah Dean Leonard

Aimee Roebke Lucas

Stephen Daniel Poff*

Joseph Anthony Quattrochi

REGION TWO (continued) Twenty-third Judicial Circuit/District (continued)

Allen W. Secrist Alfred Jennings Stone, Jr. Jason Robert Walsh Robert L. Warren Carolyn A. Watson Cynthia Lee Woods

Twenty-fourth Judicial Circuit/District

Joshua J. Armstrong
Jack William Creasy
Jonathan L. Davison
Robert Clemm Goad, Jr.
Aubrey Howard Hall, Jr.
Daniel Brian Harris
Jeffrey Allen Hesson
Kang Hwan Lee
Deborah Ann Metts
Andrew John Michael*
Kristen Dana Pettibone
Barbara Jean Pryor
Laurie Lynn Riddles
Catherine L. Thompson
Brenda Faye Young

Twenty-fifth Judicial Circuit/District

Benjamin C. Barredo, III
Clinton C. Cohen
Vera L. Hailey
Kimberly Fleshman Hensley
Alan Lee Hicks
Kathleen Marie Lee
Allison Kelly McCray
Judith Owens
Kitty M. Saunders
William Painter Simmons
Charles Glisson Smith
Eric Douglas Stephenson
Robyn Renee Wilhelm*
Charlene May Worley

REGION THREE Sixth Judicial Circuit/District

David Lewis Blount
Neill Collins Bradley*
Amelia Owens Covington
David K. Hoque
Caleb Samuel Kramer
David Earl Lanier, Jr.
Courtney Taylor Magner
Bradley Taylor Mead

Thweatte G. Ozlin Walter W. Robinson, Jr. Deborah H. Wilson Robert Cochran Wrenn, Jr.

Tenth Judicial Circuit/District

Avi Baruch Efreom
John Anthony Ellis
Lauren Nicole Gardner
David Brian Hawks, Jr.
Qiana Chenae Jones
Edmund Walter Newman, Jr.
John Kenneth Pitts
Christopher Alexander Salerno*
Katie Jane Smith
Jason Hunter Spindle
Hannah Marie Whitten
Joshua D. Wolfe

Eleventh Judicial Circuit/District

Jennifer Elizabeth Chapman Chyrel Cutler David Matthew Guipe Victor R.H. Harrison, III* Joseph A. Kelly, II Jacob Max Lubetkin Jeremy Corneil Ridgeway Robert Clayton Smith Richard Wallace Stevenson Amy R. von Kelsch

Twelfth Judicial Circuit/District

Leigh Hill Ashtiani-O'Connell Jonathan Morris Barnett Herell W. Carneal, Jr. Drew Peter Fisher Ciurpita Daniel John Holser* Daniel Lawrence Holt Gregory Alan Lush Donald Lacy Newcomb Tameka Winston Robinson Roman Michael Tedeschi Zohra Wakilpoor Michael Scott Znotens

^{*}Chief Magistrate

REGION FOUR

Sixteenth Judicial Circuit/District

Avnel Alair Coates* Mary Jane Connelly Ruth Ann Dalsky Jill Harriet Ezersky Justin Craig Garwood Richard Allen Lillard

Gina Marie Lunsford

David A. Pennington

Michelle Jovan Scott

Kristi Lynn Shalton

Tyler W. Weimorts

Twentieth Judicial Circuit/District

James M. Bailor

Lawrence D. Black*

Lawrence Conneen

C. Milton Harding

Seth Ian Howard

Louis E. Kroiz

Ashleigh Ryan Levi

Lynn Thompson

William Joseph Waller, Jr.

Twenty-sixth Judicial Circuit/District

Dena Louise Anderson

Carl Ernest Avery, Jr.

Anita B Baldock-Bryant

Courtenay W. Canedy

John Russell Clanahan

Victoria Catherine Dronsick

James Ellington

Meryln D. Goeschl

Carrie Coffelt Hodges

Thomas A. Howell

James Alan Koblish

Leah Louise Lorenz

Monica Lynne Martin*

Leilani A. Monahan

Michael Joseph Plecnik

Sean Douglas Rankin

Nettie Arthur Rogers

Phyllis Armentrout Wong

Kateland Alan Woodcock

Johann P. Wehrle

Phyllis Armentrout Wong

REGION FIVE

Seventeenth Judicial Circuit/District

Bruce Charles Adam*

Allison Arnold

Jason Matthew Brayton-Lewis

Paul Wilkes Koshetar

John David Kuntz

Shawn B. Lassiter

Benjamin Allen Plummer

Neena K. Scaria

George L. Yaksick, Jr.

Eighteenth Judicial Circuit/District

Barbara Richards Campbell

Sanchelle Charles

Duha Mongy El-Quesny

John P. Fucetola

Nathan Thomas Hurtz

Robert James Jones

Scott Lawrence Scher

Adam Dominic Willard*

Nineteenth Judicial Circuit/District

Karen Olowin Ampeh

Claude J. Beheler*

Richard Thomas Benderoth

Jonathan B. Bolls

Claude Jacob Bradshaw

Dennis E. Brown

Frederick Bubenhofer

Patricia J. Colgan

Bradley G. Doane

Alyssa D. Emery

Bradlev Alan Farrell

Thomas William Gow

Jon Scott Graft

Sylvia Youngsil Hong

Kevin Alan Kleponis

Jacqulyn Pearl Kessel Lane

Susan Elaine Leary

Marla G. McCormick

Kyle C. Schumacher

Andrea Brooke Sirianni

Wilson Talavera

Brian Gilbert Troxler

Justin Michael Wieneke

Thirty-first Judicial Circuit/District

Alexander Brandler

Cherrelle Martina Bruton

Jennifer Ashley Christie

Tara L. Crum

Elisha Roberts Dillard

David James Fox

REGION FIVE (continued) Thirty-first Judicial Circuit/District (continued)

Devan Lee Kirk
Bill J. Lipsky
Lawrie Falck Moncure*
Latonya C. Morris
James Avery Ortte
Sandra Rae Sylvester
Gary Lee Talbot
Candra Ann Walker
Nathan Curtis Welch

REGION SIX Ninth Judicial Circuit/District

James Alan Beall
Meghan Anne Cox
Heather Dawn Farr
Harvey Bruce Heath
James Michael Lamprecht
Dominick Rocco Littman
Herman W. Moore
James Douglas Mounts
M. Virginia Munoz*
Suzette M. Sapp
Joshua G Shrieves
Ryan Christopher Vaughn

Thirteenth Judicial Circuit/District

Martesha M Bishop
Micah Shawn Blankenship
Cassandra Diamond Emery
Danielle Annette Ferguson
Deborah Kate Greenberg
Jennifer Suzanne Heishman
William Thomas Murray, II
Joe Dennis Norris
Charise Anne Pastor
Eugene Raymond Shelton, Jr.
Gary Michael Wooldridge*
Dawn Michelle Young

Fourteenth Judicial Circuit/District

Yvette Anita Ayala*
Leonard Fitzgerald Broadnax
Rana Nicole Clegg
Bonita Renee Comer
Robert Glenn Hearns
Latoya Marie Jackson
Enrique Melvin Madden
Sara E. Munoz
Madilyn Elaine Pierce
Tony Sylvester Tate, Sr.
Jeffrey Brian Znotens

REGION SIX (continued) Fifteenth Judicial Circuit/District

Carolyn Stalnaker Barrett Qiana Cordel Brandon Ramon Lewis Carter Sarah Elizabeth Catherman Hansi Stevenson Chowdhry Ryan W. Cunningham Thomas R. Dew Tara Louise Estwick Pandora Shea Farmer Kara L. Glascoe Jonathan Glenn Goodpasture Susan D Harris Kaitlyn Sachetta Herzig Jack Wayne Hill, Jr. Lydia Lovelace King Mary-Lynn Krusz Jennifer Erin Miller Aaron P. Moores Trisha H Myers Mary Margaret Parsons Floyd Scott Risley Clifford Yarborough Rose* Suzanne Elizabeth Sheehan Valerie Louise Stepp Jane Elizabeth Tomiko

Thomas William Anderson

REGION SEVEN Second Judicial Circuit/District

Blake Garrett Anderson Kellee Ruth Bland Patrick D. Blankenship Karly Rose Cahill Bertram Basil Cowell **Daniel Richard Danielson** Veronica Durrant **Velber Covington Harris** Douglas Page Kellam Sarah Perry Lewis Jeremy Layne Miller Evelyn Gudrun Ortolani Sylvia Victorina Perry Duane W. Phillips Larry Arthur Ray Brittany A Russell-Taylor Paul Eugene Sutton, II **Andrew Ross Truitt** Laura Eve Tsai* Carl Glen Twiford Peter Ganzel Wales Sonjia M. Wheaton

Tamyra L Whitehead

Third Judicial Circuit/District

Alexander H. Ballin Mistee Nicole Colbert Richard George Hallenback, Jr. Kandace Joyce Turner-Ford Leslie Pendry VanOrden David Ray Whitfield Amanda Josephine Winchester*

Fourth Judicial Circuit/District

Edwin Rogers Consolvo*
Darron Jacob Enns
Emerald Leigh Frierson
Andrew Louis Gabriel
Andrew Joseph Galle
Amanda Lee Gregory
Kimberly Lynette Hutson
Tiffany Lynne Kaczynski
Ryan Johnston McLaughlin
Christopher Ian Midgett
Richard J. Salvadore
Michael Gerard Sternberg
David Anthony Vitto

REGION EIGHT First Judicial Circuit/District

Sue Bailey Breasette Sarita D. Chandler HeeJoon Kim Holt Joseph William Knowles Marguerite Forker Laraia Gary E. Mason Robert Frank Noote, IV* Christie C. Turner

Fifth Judicial Circuit/District

Angela Lyn Desmond Sean Patrick Dolan* Robert Donovan Harness Larry Allen Jacobs Caroline E. Jones Natalie Cara Martin David Benjamin McKaig Mandy Leigh Owens Samuel Steven Perfetti Elizabeth Casby Stahlman

Seventh Judicial Circuit/District

Sherri Lynn Dudley Douglass S. Hertz Gregory James Kaliris Shane A. Lacasse Barbara C. Mahady Valla Vonga Olliver, II* Brandon Earl Washington Anna B Wogan

Eighth Judicial Circuit/District

Kara S. Akins Thomas P. Chisman Shawntina Yvette Kingwood Lauren Cara Murphy Sara Elizabeth Rowley Philip Warren Spratley, III Rachel Elizabeth Welch

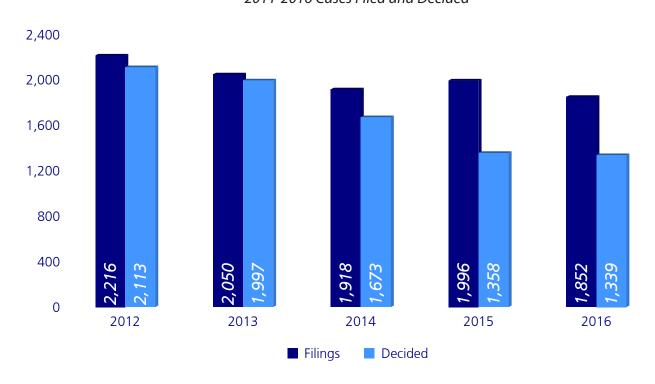
OFFICE OF THE EXECUTIVE SECRETARY STAFF

Shawn Ouentin Barnes David B. Brumit Thomas Richard Cahill John William Campbell Charles Noel Crum Edith Elizabeth Edwards-Talbot Garland Wavne Frve Jonathan Elder Green Paul Akers Gregory, Jr. Robert D. Hellyer Fred L. Jackson Jeffrey Carson Lanham Don Errol McCown, Jr. Heather Anne Page Ramanathan Michael Paranthaman James Scorzelli Carolyn B. St. Clair Cheryl Anita Thompson

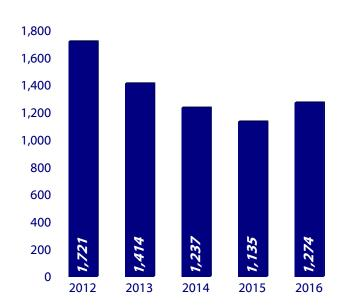
Statistical Information In Brief

Supreme Court of Virginia

Display 5 **Supreme Court of Virginia**2011-2016 Cases Filed and Decided



Display 6 **Supreme Court of Virginia**2011-2016 Appeals Granted and Refused



Display 7 **Supreme Court of Virginia**2011-2016 Appeals/Petitions Decided by

Opinions and Orders



Table 5 **Supreme Court of Virginia**Statistical History 2011-2016

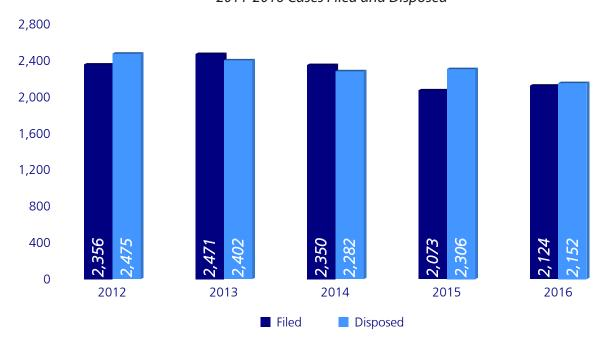
	2012	%Change	2013	%Change	2014	%Change	2015	%Change	2016	%Change	%Change 2012-2016
APPEAL PETITIONS											
Granted											
Appeals of Right	10	-9.1%	3	-70.0%	11	266.7%	5	-54.5%	10	100.0%	0.0%
Civil Granted	89	-11.9%	79	-11.2%	89	12.7%	79	-11.2%	95	20.3%	6.7%
Criminal Granted	17	-45.2%	25	47.1%	23	-8.0%	22	-4.3%	30	36.4%	76.5%
Habeas Appeals Granted	4	-20.0%	3	-25.0%	6	100.0%	6	0.0%	4	-33.3%	0.0%
Cases Certified from CAV	0	0.0%	0	0.0%	0	0.0%	0	0.0%	2	0.0%	0.0%
Certified Questions of Law Accepted	3	-25.0%	2	-33.3%	2	0.0%	1	-50.0%	1	0.0%	-66.7%
Remanded from U.S. Supreme Court	0	0.0%	0	0.0%	0	0.0%	0	0.0%	0	0.0%	0.0%
Total	123		112		131	17.0%	113	-13.7%	142		15.4%
Refused	400	0.40/	272	22.00/	244	0.20/	242	0.20/	240	7.00/	2.4.00/
Civil	488		372	-23.8%	341	-8.3%	342	0.3%	318		-34.8%
Criminal	999		841	-15.8%	691	-17.8%	630	-8.8%	746		-25.3%
Habeas Appeals	110		89	-19.1%	74	-16.9%	50	-32.4%	68		-38.2%
Total	1,598	-14.6%	1,302	-18.5%	1,106	-15.1%	1,022	-7.6%	1,132	10.8%	-29.2%
Total Granted/Refused	1,721	-15.0%	1,414	-17.8%	1,237	-12.5%	1,135	-8.2%	1,274	12.2%	-26.0%
ORIGINAL JURISDICTION PETITIONS											
Docketed	3	200.0%	1	-66.7%	0	-100.0%	1	0.0%	1	100.0%	-66.7%
Awarded											
Writ of Habeas Corpus	14	-44.0%	12	-14.3%	9	-25.0%	11	22.2%	8	-27.3%	-42.9%
Writ of Mandamus	0		0		0	0.0%	0		0		0.0%
Writ of Prohibition	0		0		0	0.0%	0		0		0.0%
Writ of Actual Innocence	1		1		0	0.0%	0		0		0.0%
Total	15		13		9	-30.8%	11		8		-46.7%
Refused	204	12.20/	210	22.20/	161	26.10/	1.47	0.70/	112	22.10/	60.20/
Writ of Habeas Corpus	284		218		161	-26.1%	147		113		-60.2%
Writ of Mandamus	81		77		45	-41.6%	57		76		-6.2%
Writ of Prohibition	2		4		5	25.0%	6		5		150.0%
Writ of Actual Innocence	7 374		1	-85.7%	5	400.0%	1		105	4.474	-85.7%
Total	3/4	-7.9%	300	-19.8%	216	-28.0%	211	-2.3%	195	-7.6%	-47.9%
Total Docketed, Awarded, and Refused	392	-9.7%	314	-19.9%	225	-28.3%	223	-0.9%	204	-8.5%	-48.0%
	•		•		•				•		
SUMMARY	24:0	44621	4 700	40.000	4 465	45.42	4.255	7.424	4 4==	0.621	
Grand Total of Cases Decided	2,113	-14.0%	1,728	-18.2%	1,462	-15.4%	1,358	-7.1%	1,478	8.8%	-30.1%
Total Petitions Filed Annually	2,216	-5.0%	2,050	-7.5%	1,918	-6.4%	1,996	4.1%	1,852	-7.2%	-16.4%

SCV Case Types Filed —

SCV Case Types	2012	%Change	2013	%Change	2014	%Change	2015	%Change	2016	%Change	%Change 2012-2016
Actual Innocence	7	75.0%	1	-85.7%	5	400.0%	2	-60.0%	3	50.0%	-57.1%
Certified Questions of Law	3	-50.0%	3	0.0%	1	-66.7%	1	0.0%	1	0.0%	-66.7%
Civil	600	0.0%	542	-9.7%	578	6.6%	547	-5.4%	569	4.0%	-5.2%
Commonwealth Appeals	6	100.0%	5	-16.7%	6	20.0%	2	-66.7%	9	350.0%	50.0%
Criminal	1016	-9.3%	874	-14.0%	810	-7.3%	974	20.2%	776	-20.3%	-23.6%
Death Penalty	1	-66.7%	0	-100.0%	0	0.0%	0	0.0%	0	0.0%	-100.0%
Disciplinary Board	4	0.0%	0	-100.0%	3	0.0%	3	300.0%	2	-33.3%	-50.0%
Disciplinary Court	2	-33.3%	1	-50.0%	1	0.0%	1	0.0%	0	-100.0%	-100.0%
Habeas Corpus Appeals	124	4.2%	130	4.8%	113	-13.1%	92	-18.6%	114	23.9%	-8.1%
Injunction Appeals	7	-46.2%	8	14.3%	9	12.5%	12	33.3%	10	-16.7%	42.9%
Interlocutory Appeals	3	0.0%	0	300.0%	2	0.0%	0	-200.0%	2	0.0%	-33.3%
Other	12	0.0%	27	0.0%	27	0.0%	25	-7.4%	21	-16.0%	75.0%
State Corporation Commission	3	50.0%	5	66.7%	6	20.0%	4	-33.3%	9	125.0%	200.0%
Workers' Compensation	7	-56.3%	14	100.0%	8	-42.9%	10	25.0%	9	-10.0%	28.6%
Writ of Habeas Corpus	317	-11.5%	330	4.1%	266	-19.4%	253	-4.9%	218	-13.8%	-31.2%
Writ of Mandamus	99	30.3%	105	6.1%	72	-31.4%	64	-11.1%	105	64.1%	6.1%
Writ of Prohibition	5	-16.7%	5	0.0%	11	120.0%	6	-45.5%	4	-33.3%	-20.0%
Totals	2,216	-5.0%	2,050	-7.5%	1,918	-6.4%	1,996	4.1%	1,852	-7.2%	-16.4%

Court of Appeals of Virginia

Display 8 **Court of Appeals**2011-2016 Cases Filed and Disposed



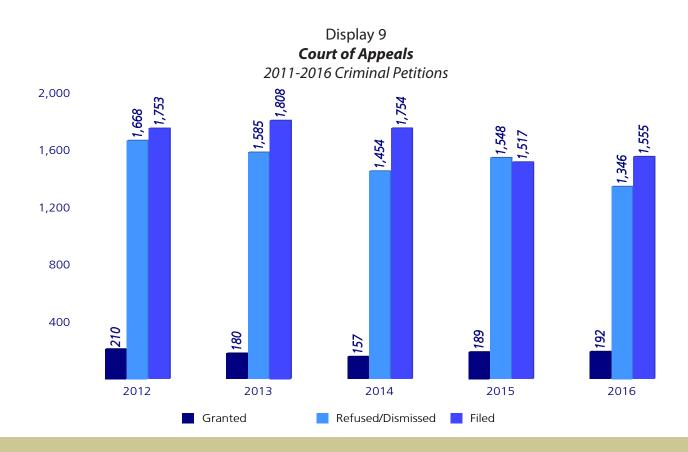


Table 6 **Court of Appeals**Statistical History 2011-2016

Cases Filed	2012	%Change	2013	%Change	2014	%Change	2015	%Change	2016	%Change	%Change 2012-2016
Criminal Petitions*	1,751	-9.3%	1,806	3.1%	1,747	-3.3%	1,512	-13.5%	1,555	2.8%	-11.2%
Domestic Relations	268	-3.9%	251	-6.3%	242	-3.6%	236	-2.5%	250	5.9%	-6.7%
Workers' Compensation Commission	122	-30.7%	196	60.7%	145	-26.0%	101	-30.3%	90	-10.9%	-26.2%
Administrative Agency	33	6.5%	33	0.0%	23	-30.3%	17	-26.1%	19	11.8%	-42.4%
Original Jurisdiction	39	-2.5%	42	7.7%	31	-26.2%	27	-12.9%	36	33.3%	-7.7%
No Jurisdiction **	113	-8.1%	117	3.5%	124	6.0%	132	6.5%	135	2.3%	19.5%
Other ***	30	-14.3%	26	-13.3%	38	46.2%	48	26.3%	39	-18.8%	30.0%
Total	2,356	-9.9%	2,471	4.9%	2,350	-4.9%	2,073	-11.8%	2,124	2.5%	-9.8%
Final Dispositions											
Non-Criminal	606	-9.0%	623	2.8%	630	1.1%	539	-14.4%	569	5.6%	-6.1%
Criminal	1,869	-7.5%	1,779	-4.8%	1,652	-7.1%	1,767	7.0%	1,583	-10.4%	-15.3%
Total	2,475	-7.9%	2,402	-2.9%	2,282	-5.0%	2,306	1.1%	2,152	-6.7%	-13.1%
Disposition of Appeals							· ·				
Published Opinions	121	37.5%	78	-35.5%	76	-2.6%	88	15.8%	66	-25.0%	-45.5%
Unpublished Opinions	284	-13.1%	300	5.6%	327	9.0%	295	-9.8%	288	-2.4%	1.4%
Orders	369	-5.6%	374	1.4%	382	2.1%	316	-17.3%	368	16.5%	-0.3%
Total	774	-4.0%	752	-2.8%	785	4.4%	699	-11.0%	722	3.3%	-6.7%
Cases Appealed to the Supreme Court of Virginia	1,092	-8.2%	956	-12.5%	881	-7.8%	1,058	20.1%	851	-19.6%	-22.1%
Criminal Petitions											
Filed	1,753	-9.5%	1,808	3.1%	1,754	-3.0%	1,517	-13.5%	1,555	2.5%	-11.3%
Granted	210		180	-14.3%	157	-12.8%	189	20.4%	192		-8.6%
Refused/Dismissed/Other	1,668	-9.7%	1,585	-5.0%	1,454	-8.3%	1,548	6.5%	1,346	-13.0%	-19.3%
Percent Granted	11.2		10.2		9.7		10.88		12.48		
Pre-Trial Petitions Filed by Commonwealth											
Filed	24	14.3%	13	-45.8%	20	53.8%	28	40.0%	15	-46.4%	-37.5%
Granted	12		6	-50.0%	8	33.3%	15	87.5%	7	-53.3%	-41.7%
Refused/Dismissed/Other	10	-28.6%	12	20.0%	5	-58.3%	9	80.0%	9	0.0%	-10.0%
Original Jurisdiction											
Filed											
Habeas Corpus	6	-14.3%	6	0.0%	4	-33.3%	3	-25.0%	4	33.3%	-33.3%
Mandamus/Prohibition	9	-35.7%	9	0.0%	10	11.1%	8	-20.0%	11	37.5%	22.2%
Actual Innocence	24	26.3%	27	12.5%	17	-37.0%	16	-5.9%	21	31.3%	-12.5%
Total	39	-2.5%	42	7.7%	31	-26.2%	27	-12.9%	36	33.3%	-7.7%
Disposed											
Habeas Corpus	4	-50.0%	6	50.0%	6	0.0%	3	-50.0%	4	33.3%	0.0%
Mandamus/Prohibition	8	-57.9%	10	25.0%	3	-70.0%	13	333.3%	9	-30.8%	12.5%
Actual Innocence	21	-8.7%	26	23.8%	20	-23.1%	16	-20.0%	20	25.0%	-4.8%
Total	33	-34.0%	42	27.3%	29	-31.0%	32	10.3%	33	3.1%	0.0%
Appeals of Right											
Filed											
Domestic Relations	268	-3.9%	251	-6.3%	242	-3.6%	236	-2.5%	250	5.9%	-6.7%
Workers' Compensation Commission	122	-30.7%	196	60.7%	145	-26.0%	101	-30.3%	90	-10.9%	-26.2%
Administrative Agency	33	6.5%	33	0.0%	23	-30.3%	17	-26.1%	19	11.8%	-42.4%
No Jurisdiction**	113	-8.1%	117	3.5%	124	6.0%	132	6.5%	135	2.3%	19.5%
Other ****	4	-55.6%	11	175.0%	11	0.0%	15	36.4%	24	60.0%	500.0%
Total	540	-12.6%	608	12.6%	545	-10.4%	501	-8.1%	518	3.4%	-4.1%
Total Cases Filed	2,356	-9.9%	2,471	4.9%	2,350	-4.9%	2,073	-11.8%	2,124	2.5%	-9.8%
Total Petitions Refused and Cases Disposed	2,475	-7.9%	2,402	-2.9%	2,282	-5.0%	2,306	1.1%	2,152	-6.7%	-13.1%

^{*}Does not include contempt.

^{**} These are cases over which the Court of Appeals does not have jurisdiction and which are candidates for transfer to the Supreme Court of Virginia, pursuant to Code § 8.01-677.1. Prior to 1995, these cases were counted under the "Administrative Agency" category.

^{***}Includes concealed weapons applications, appeals by the Commonwealth before the end of trials and contempt.

Trial Court Caseload Statistics

Table 7 **Circuit Courts**

2007-2016 Historical Summary

Year	Filings	Percent Change	Dispositions	Percent Change
2007	297,177	2.5%	284,742	1.9%
2008	291,733	-1.8%	289,095	1.5%
2009	288,407	-1.1%	285,172	-1.4%
2010	289,378	0.3%	279,363	-2.0%
2011	283,648	-2.0%	283,432	1.5%
2012	284,951	0.5%	279,084	-1.5%
2013	288,066	1.1%	278,501	-0.2%
2014	281,355	-2.3%	241,967	-13.1%
2015*	384,875	36.5%	362,628	49.9%
2016*	397,525	3.3%	371,778	2.5%

^{*}Does not include Alexandria (18th) and Fairfax (19th) circuit court data.

Note: Starting in 2015, special case activities including concealed weapon permits were calculated with civil filings causing substantial increases to case filings and dispositions..

Table 8 **Circuit Courts**2015-2016 Filings** by Case Category

Case Categories	2015	2016
Civil		
Administrative Law	428	541
Contested Divorce	8,519	8,777
Domestic and Family - Level 1	7,486	8,282
Domestic and Family - Level 2	3,926	3,929
General Civil - Level 1	1,103	979
General Civil - Level 2	13,610	13,317
General Civil - Level 3	9,045	9,158
Infraction/Civil Violation	1	-
Probates/Wills and Trusts - Level 1	219	238
Probates/Wills and Trusts - Level 2	2,233	2,389
Protective Orders	245	263
Uncontested Divorce	19,660	19,567
Total	66,475	67,440
Criminal		
Capital Murder	52	93
Misdemeanor	39,699	41,284
Non-Capital Felonies and Related Matters	116,945	124,176
Other Criminally Related Matters	13,449	13,563
Total	170,145	179,116
Other		
Miscellaneous	133,301	150,969
Other	20,490	24,266
Total	153,791	175,235
State Total	390,411	421,791

^{**}Totals may not match other tables due to case category calculations and regularly updated case filing information in the database.

Table 9 **Circuit Courts**2015-2016 Percent Changes in Filings and Dispositions

Total Filings Total Dispositions Percent Percent 2015 2015 2016 Change 2016 Change Year 1 13,443 14,644 8.9% 13,204 13,327 0.9% 2 16,988 24,015 41.4% 16,988 15,847 -6.7% 3 9,604 8,211 -14.5% 8,918 7,853 -11.9% 4 22,628 22,687 0.3% 22,743 22,142 -2.6% 5 8,957 9,460 5.6% 8,737 9,623 10.1% 5,954 6 5,842 6,223 6.5% 5,458 9.1% 7 8,987 9,461 -5.0% 8,579 8,563 -0.2% 8 7,632 7,730 1.3% 6,078 6,540 7.6% 9 12,791 14,010 9.6% 9.5% 11,506 12,614 10 10,114 9,860 -2.3% -2.5% 10,017 9,782 11 6,649 7,145 7.5% 6,677 6,773 1.4% 12 16,345 17,891 9.5% 15,590 17,449 11.9% 13 12,396 -17.7% 14,412 -14.0% 13,853 11,396 14 12,125 12,471 2.9% 11,446 11,421 -0.2% 15 30,720 32,285 5.1% 28,984 30,086 3.8% 16 15,739 15,818 0.5% 14,014 14,004 -0.1% 17 9,647 8,546 -11.4% 7,787 7,698 -1.1% 18 5,236 6,897 31.7% 5,097 5,409 6.1% 19 28,718 28,618 -0.3% 25,837 27,830 7.7% 20 14,555 13,891 -4.6% 13,544 13,897 2.6% 21 6,766 7,505 10.9% 6,702 6,870 2.5% 22 11,485 12,434 8.3% 10,518 12,725 21.0% 23 11,089 12,138 9.5% 10,488 11,601 10.6% 24 9.2% 14,311 15,622 13,931 15,549 11.6% 25 13,979 14,449 15,351 6.2% 14,540 4.0% 26 23,082 21,522 -6.8% 22,276 20,889 -6.2% 27 18,181 18,511 1.8% 16,493 17,161 4.1% 28 8,147 8,695 6.7% 8,147 8,310 2.0% 29 12,616 13,224 4.8% 11,788 12,741 8.1% 30 9,628 8,828 -8.3% 9,432 9,804 3.9% 31 17,469 17,425 -0.3% 15,331 16,619 8.4% 2.8% State 418,829 433,040 3.4% 394,142 405,017 134,609 Urban 194,797 167,141 -14.2% 139,114 -3.2% 224,032 265,899 18.7% 255,028 270,408 Rural 6.0%

Note: Starting in 2015, special case activities including concealed weapon permits were calculated with civil filings causing substantial increases in filings and dispositions. In 2016, there were two circuit courts--Alexandria (18th) and Fairfax (19th)--that did not use the Courts Automated Information System - Case Management System (CAIS-CMS). These courts transmitted their own manually- or electronically-tabulated data.

Table 10 **General District Courts**2007-2016 Historical Summary

		Percent		Percent
Year	Filings	Change	Dispositions	Change
2007	3,294,759	2.4%	3,314,096	2.4%
2008	3,363,593	2.1%	3,385,946	2.2%
2009	3,419,971	1.7%	3,437,902	1.5%
2010	3,265,992	-4.5%	3,289,278	-4.3%
2011	3,180,260	-2.6%	3,208,211	-2.5%
2012	3,087,041	-2.9%	3,109,841	-3.1%
2013	3,047,674	-1.3%	3,059,644	-1.6%
2014	3,004,109	-1.4%	3,012,512	-1.5%
2015	2,779,596	-7.5%	2,798,156	-7.1%
2016	2,691,775	-3.2%	2,709,436	-3.2%

	Criminal Cases		Traffic C	ases	Civil Ca	ses
		Percent		Percent		Percent
Year	Filings	Change	Filings	Change	Filings	Change
2007	395,515	0.6%	1,985,315	2.5%	913,929	3.0%
2008	398,402	0.7%	2,019,786	1.7%	945,405	3.4%
2009	385,488	-3.2%	2,114,404	4.7%	920,079	-2.7%
2010	385,633	0.0%	2,046,254	-3.2%	834,105	-9.3%
2011	403,052	4.5%	1,935,280	-5.4%	841,928	0.9%
2012	404,575	0.4%	1,871,374	-3.3%	811,092	-3.7%
2013	394,673	-2.4%	1,868,859	-0.1%	784,142	-3.3%
2014	388,006	-1.7%	1,886,749	1.0%	729,354	-7.0%
2015	359,173	-7.4%	1,699,529	-9.9%	720,894	-1.2%
2016	351,180	-2.2%	1,608,093	-5.4%	732,502	1.6%

Display 10

General District Court

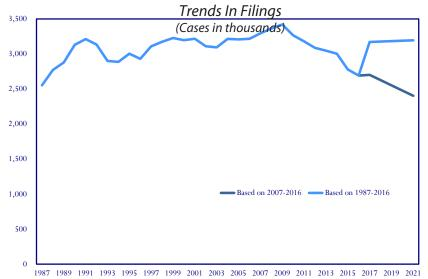


Table 11 **General District Courts**

2015-2016 Percent Changes in Filings and Dispositions

Filings Dispositions

District	2015	2016	Percent	2015	2016	Percent
District	2015	2016	Change	2015	2016	Change
1	93,549	90,183	-3.6%	93,649	90,565	-3.3%
2	152,339	147,660	-3.1%	155,076	154,843	-0.2%
2A	35,588	33,669	-5.4%	35,528	33,503	-5.7%
3	42,690	35,899	-15.9%	43,193	36,776	-14.9%
4	114,536	111,483	-2.7%	115,486	112,354	-2.7%
5	69,950	60,035	-14.2%	70,007	60,404	-13.7%
6	113,094	105,831	-6.4%	113,547	104,859	-7.7%
7	70,166	67,274	-4.1%	71,530	67,553	-5.6%
8	62,773	56,662	-9.7%	62,819	57,293	-8.8%
9	70,516	69,787	-1.0%	71,068	71,066	0.0%
10	58,264	54,681	-6.1%	58,690	54,919	-6.4%
11	51,238	49,965	-2.5%	51,483	50,462	-2.0%
12	106,038	94,800	-10.6%	107,705	96,177	-10.7%
13	129,768	134,344	3.5%	131,386	136,433	3.8%
14	107,857	102,874	-4.6%	107,891	103,029	-4.5%
15	167,800	157,762	-6.0%	168,265	158,321	-5.9%
16	86,590	92,184	6.5%	87,021	92,436	6.2%
17	69,163	56,398	-18.5%	70,084	57,065	-18.6%
18	29,775	34,087	14.5%	29,873	34,607	15.8%
19	302,697	322,708	6.6%	304,649	319,399	4.8%
20	81,235	78,172	-3.8%	80,876	77,862	-3.7%
21	23,980	22,374	-6.7%	23,982	22,202	-7.4%
22	47,580	41,545	-12.7%	47,671	42,090	-11.7%
23	76,500	72,282	-5.5%	78,505	74,514	-5.1%
24	66,133	64,147	-3.0%	67,258	64,083	-4.7%
25	80,998	75,960	-6.2%	81,536	75,389	-7.5%
26	118,077	114,267	-3.2%	118,311	114,788	-3.0%
27	126,645	120,364	-5.0%	126,308	120,553	-4.6%
28	53,599	53,083	-1.0%	53,651	53,316	-0.6%
29	35,177	34,352	-2.3%	35,501	35,168	-0.9%
30	28,104	27,015	-3.9%	28,274	26,923	-4.8%
31	107,177	109,928	2.6%	107,333	110,484	2.9%
State	2,779,596	2,691,775	-3.2%	2,798,156	2,709,436	-3.2%
Urban	1,484,516	1,436,582	-3.2%	1,493,831	1,473,762	-1.3%
Rural	1,295,080	1,255,193	-3.1%	1,304,325	1,235,674	-5.3%

Table 12

Juvenile & Domestic Relations District Courts

2007-2016 Historical Summary

		Percent		Percent
Year	Filings	Change	Disposition	Change
2007	536,114	0.5%	540,234	0.0%
2008	525,029	-2.1%	534,434	-1.1%
2009	512,991	-2.3%	519,514	-2.8%
2010	502,291	-2.1%	509,720	-1.9%
2011	500,924	-0.3%	509,129	-0.1%
2012	504,064	0.6%	511,145	0.4%
2013	483,681	-4.0%	496,946	-2.8%
2014	476,218	-1.5%	487,604	-1.9%
2015	465,278	-2.3%	473,226	-2.9%
2016	505,474	8.6%	497,336	5.1%

	Juvenile	Cases	Adul	t Cases
		Percent		Percent
Year	Filings	Change	Filings	Change
2007	282,585	-0.5%	253,529	1.6%
2008	281,438	-0.4%	243,591	-3.9%
2009	269,727	-4.2%	243,264	-0.1%
2010	256,290	-5.0%	246,001	1.1%
2011	255,974	-0.1%	244,950	-0.4%
2012	256,966	0.4%	247,098	0.9%
2013	248,082	-3.5%	235,599	-4.7%
2014	246,078	-0.8%	230,140	-2.3%
2015	246,351	0.1%	221,927	-3.6%
2016	245,209	-0.5%	260,265	17.3%

Display 13

Juvenile & Domestic Relations District Courts

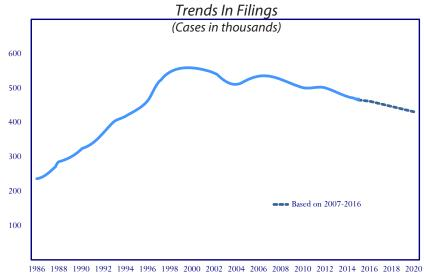


Table 13 **Juvenile & Domestic Relations District Courts**2015-2016 Percent Changes in Filings and Dispositions

Filings Dispositions

			Percent			Percent
District	2015	2016	Change	2015	2016	Change
1	14,904	14,686	-1.5%	14,546	13,994	-3.8%
2	26,475	28,345	7.1%	27,763	26,873	-3.2%
2A	2,879	2,873	-0.2%	2,965	2,808	-5.3%
3	10,169	11,618	14.2%	10,335	11,103	7.4%
4	18,091	21,446	18.5%	18,624	19,933	7.0%
5	8,673	9,105	5.0%	8,965	8,904	-0.7%
6	8,369	8,508	1.7%	8,442	8,218	-2.7%
7	12,988	14,737	13.5%	13,349	14,587	9.3%
8	11,395	12,469	9.4%	11,613	12,345	6.3%
9	12,765	15,422	20.8%	12,785	15,341	20.0%
10	10,645	12,039	13.1%	10,984	11,698	6.5%
11	9,105	10,275	12.9%	9,365	9,727	3.9%
12	21,145	22,680	7.3%	21,559	22,411	4.0%
13	15,757	18,731	18.9%	15,718	18,247	16.1%
14	18,563	19,904	7.2%	19,217	19,684	2.4%
15	33,913	36,500	7.6%	34,148	36,155	5.9%
16	19,606	21,718	10.8%	19,576	21,509	9.9%
17	4,375	4,811	10.0%	4,473	4,717	5.5%
18	5,085	5,656	11.2%	5,192	5,615	8.1%
19	30,200	31,179	3.2%	30,856	32,459	5.2%
20	10,718	10,962	2.3%	10,917	11,145	2.1%
21	7,875	8,308	5.5%	7,904	8,510	7.7%
22	13,544	13,612	0.5%	13,791	13,459	-2.4%
23	16,683	18,787	12.6%	16,781	18,540	10.5%
24	18,728	21,165	13.0%	18,855	20,803	10.3%
25	16,396	17,325	5.7%	16,357	17,302	5.8%
26	24,162	25,922	7.3%	24,533	25,736	4.9%
27	16,651	18,032	8.3%	16,910	18,255	8.0%
28	9,074	9,836	8.4%	9,196	9,677	5.2%
29	9,937	10,901	9.7%	10,122	10,452	3.3%
30	7,410	7,616	2.8%	7,565	7,365	-2.6%
31	18,998	20,306	6.9%	19,820	19,764	-0.3%
State	465,278	505,474	8.6%	473,226	497,336	5.1%
Urban	224,828	245,355	9.1%	229,846	240,272	4.5%
Rural	240,450	260,119	8.2%	243,380	257,064	5.6%

Table 14

Magistrate System 2016 Statistics

	2016
Bail Processes	
Commitment (DC-352)	190,734
Recognizance (DC-330)	178,470
Release (DC-353)	128,024
Arrest Processes	
Felony (DC-312)	150,228
Misdemeanor (local) (DC-315)	60,789
Misdemeanor (state) (DC-314)	201,104
Summons (DC-319)	85,558
Extradition (DC-374)	40,516
Capias (DC-361 or DC361X)	38,624
Dangerous dog (DC-396)	38,709
Protective Orders	
Emergency protective order (DC-382)	18,111
Emergency protective order – family abuse (DC-626)	37,982
Mental and Medical Health Processes	
Temporary detention order (DC894A)	24,121
Temporary detention order (juvenile) (DC-895)	2,338
Emergency custody order (DC-492)	8,317
Medical – Temporary detention order (DC-490)	400
Medical – Emergency custody order (DC-488)	39
Search Warrants	
Search warrant (DC-339)	22,065
Search warrant (tracking) (DC-341)	199
Search warrant (real time location data) (DC-309)	683

Appendix Trial Court Caseload Statistics

2016 Circuit Courts

				Filings			Dispositions			Population	
.	<u>.</u> .			.		··					Percent
Circuit 1	<u>Court</u> Chesapeake	Judgeships 5	<u>Civil</u> 7,557	<u>Criminal</u> 7,087	<u>Total</u> 14,644	<u>Civil</u> 6,990	Criminal 6,337	<u>Total</u> 13,327	2010 222,209	2016 240,485	Change 8.2%
_		_									
2	Accomack	9	1,047	502	1,549	1,250	406	1,656	33,164	33,330	0.5%
	Northampton		338	756	1,094	274	598	872	12,389	12,139	-2.0%
	Virginia Beach		13,482	7,890	21,372	5,510	7,809	13,319	437,994	453,628	3.6%
	Total		14,867	9,148	24,015	7,034	8,813	15,847	483,547	499,097	3.2%
3	Portsmouth	4	4,211	4,000	8,211	3,904	3,949	7,853	95,535	96,179	0.7%
4	Norfolk	8	14,700	7,987	22,687	14,653	7,489	22,142	242,803	247,087	1.8%
5	Isle of Wight	3	1,161	718	1,879	1,224	557	1,781	35,270	37,074	5.1%
	Southampton/Franklin City		847	1,062	1,909	838	1,002	1,840	27,152	26,839	-1.2%
	Suffolk		2,705	2,967	5,672	2,680	3,322	6,002	84,585	91,722	8.4%
	Total		4,713	4,747	9,460	4,742	4,881	9,623	147,007	155,635	5.9%
6	Brunswick	3	368	779	1,147	350	750	1,100	17,434	16,687	-4.3%
	Greensville/Emporia		234	463	697	312	531	843	18,170	17,608	-3.1%
	Hopewell		652	851	1,503	765	852	1,617	22,591	22,901	1.4%
	Prince George		1,195	799	1,994	1,123	597	1,720	35,725	36,656	2.6%
	Surry		235	65	300	41	61	102	7,058	6,743	-4.5%
	Sussex		257	325	582	267	305	572	12,087	11,745	-2.8%
	Total		2,941	3,282	6,223	2,858	3,096	5,954	113,065	112,340	-0.6%
7	Newport News	6	4,783	4,204	8,987	4,319	4,244	8,563	180,719	183,218	1.4%
8	Hampton	3	3,866	3,864	7,730	3,524	3,016	6,540	137,436	137,492	0.0%
9	Charles City	4	213	209	422	79	123	202	7,256	7,253	0.0%
	Gloucester		1,523	923	2,446	1,426	882	2,308	36,858	36,983	0.3%
	King & Queen		230	121	351	205	154	359	6,945	7,156	3.0%
	King William		613	288	901	601	239	840	15,935	16,333	2.5%
	Mathews		275	177	452	100	189	289	8,978	8,647	-3.7%
	Middlesex		377	329	706	55	258	313	10,959	11,049	0.8%
	New Kent		818	504	1,322	758	379	1,137	18,429	20,895	13.4%
	Williamsburg/James City		2,457	1,380	3,837	2,386	1,259	3,645	81,077	89,044	9.8%
	York/Poquoson Total		2,437 8,943	1,136 5,067	3,573 14,010	2,469 8,079	1,052 4,535	3,521 12,614	77,614 264,051	80,872 278,232	4.2% 5.4%
10	Appomattox	4	588	386	974	588	394	982	14,973	15,388	2.8%
	Buckingham		538	323	861	501	400	901	17,146	16,913	-1.4%
	Charlotte		376	303	679	379	291	670	12,586	12,316	-2.1%
	Cumberland		293	195	488	72	173	245	10,052	9,857	-1.9%
	Halifax		1,236	972	2,208	1,177	1,154	2,331	36,241	35,584	-1.8%
	Lunenburg		357	176	533	335	217	552	12,914	12,365	-4.3%
	Mecklenburg		1,058	1,581	2,639	1,043	1,486	2,529	32,727	31,347	-4.2%
	Prince Edward		575	903	1,478	545	1,027	1,572	23,368	23,593	1.0%
	Total		5,021	4,839	9,860	4,640	5,142	9,782	160,007	157,363	-1.7%
11	Amelia	3	470	274	744	466	320	786	12,690	12,856	1.3%
	Dinwiddie		1,000	647	1,647	997	558	1,555	28,001	28,363	1.3%
	Nottoway Petersburg		454 942	444 1,372	898 2,314	461 887	317 1,392	778 2,279	15,853 32,420	16,106 32,018	1.6% -1.2%
	Powhatan		1,229	313	1,542	1,060	315	1,375	28,046	28,696	2.3%
	Total		4,095	3,050	7,145	3,871	2,902	6,773	117,010	118,039	0.9%
12	Chesterfield	6	9,497	6,549	16,046	9,276	6,554	15,830	316,236	333,963	5.6%
	Colonial Heights		607	1,238	1,845	303	1,316	1,619	17,411	17,312	-0.6%
	Total		10,104	7,787	17,891	9,579	7,870	17,449	333,647	351,275	5.3%
13	Richmond City	8	6,033	6,363	12,396	5,316	6,080	11,396	204,214	221,679	8.6%
14	Henrico	5	7,105	5,366	12,471	6,175	5,246	11,421	306,935	321,233	4.7%
15	Caroline	11	1,032	1,042	2,074	778	823	1,601	28,545	29,704	4.1%
	Essex		284	348	632	283	311	594	11,151	10,792	-3.2%
	Fredericksburg		1,430	2,342	3,772	1,278	2,121	3,399	24,286	27,025	11.3%
	Hanover King Goorgo		3,840	2,339	6,179	3,733	2,244	5,977	99,863	105,210	5.4%
	King George Lancaster		282	871 372	1,153	288	796 321	1,084	23,584 11 391	24,724 11,236	4.8% -1.4%
	Northumberland		382 333	372 460	754 793	398 354	321 393	719 747	11,391 12,330	11,236	-1.4%
	Richmond County		200	292	793 492	35 4 185	198	383	9,254	9,029	-2.0% -2.4%
	Spotsylvania		4,188	2,703	6,891	3,971	2,183	6,154	122,397	129,668	5.9%
	Stafford		4,354	4,171	8,525	4,192	4,431	8,623	128,961	141,915	10.0%
	Westmoreland		453	567	1,020	155	650	805	17,454	17,695	1.4%
	Total		16,778	15,507	32,285	15,615	14,471	30,086	489,216	519,087	6.1%

2016 Circuit Courts

		ı	2010 Circuit Courts						Daniel d'an			
		l		Filings			Dispositions			Population	Percent	
Circuit	Court	<u>Judgeships</u>	Civil	Criminal	<u>Total</u>	Civil	Criminal	Total	<u>2010</u>	2016	Change	
16	Albemarle	6	2,656	1,131	3,787	1,790	1,023	2,813	98,970	105,715	6.8%	
	Charlottesville		612	929	1,541	159	962	1,121	43,475	49,071	12.9%	
	Culpeper Fluvanna		1,559 809	887 422	2,446 1,231	1,591 845	998 443	2,589 1,288	46,689 25,691	49,388 26,133	5.8% 1.7%	
	Goochland		796	269	1,065	816	291	1,107	21,717	22,312	2.7%	
	Greene		684	306	990	161	341	502	18,403	19,785	7.5%	
	Louisa		1,252	766	2,018	1,219	770	1,989	33,153	34,316	3.5%	
	Madison		451	232	683	458	192	650	13,308	13,099	-1.6%	
	Orange		1,225	832	2,057	1,256	689	1,945	33,481	33,777	0.9%	
	Total		10,044	5,774	15,818	8,295	5,709	14,004	334,887	353,596	5.6%	
17	Arlington/Falls Church	3	3,604	4,942	8,546	3,273	4,425	7,698	219,959	250,814	14.0%	
	-				,							
18	Alexandria	4		Not Available			-Not Available		139,966	159,464	13.9%	
19	Fairfax County/City	15		Not Available		-	-Not Available		1,104,291	1,160,547	5.1%	
20	Fauquier	5	2,240	1,082	3,322	2,130	951	3,081	65,203	68,168	4.5%	
	Loudoun		7,925	2,280	10,205	7,961	2,508	10,469	312,311	385,327	23.4%	
	Rappahannock		264	100	364	269	78	347	7,373	7,308	-0.9%	
	Total		10,429	3,462	13,891	10,360	3,537	13,897	384,887	460,803	19.7%	
21	Henry	2	2,130	2,082	4,212	2,027	1,814	3,841	54,151	52,352	-3.3%	
	Martinsville		300	1,065	1,365	278	1,027	1,305	13,821	13,544	-2.0%	
	Patrick		835	1,093	1,928	854	870	1,724	18,490	18,039	-2.4%	
	Total		3,265	4,240	7,505	3,159	3,711	6,870	86,462	83,935	-2.9%	
22	Danville	5	1,305	3,099	4,404	1,181	3,321	4,502	43,055	41,967	-2.5%	
	Franklin County		1,948	1,904	3,852	1,999	2,060	4,059	56,159	56,205	0.1%	
	Pittsylvania		2,673	1,505	4,178	2,728	1,436	4,164	63,506	62,614	-1.4%	
	Total		5,926	6,508	12,434	5,908	6,817	12,725	162,720	160,786	-1.2%	
23	Roanoke City	5	2 0 4 5	2 5 5 7	E 402	2.756	2.505	5,261	97,032	99,644	2.7%	
23	Roanoke County	5	2,845 3,016	2,557 2,018	5,402 5,034	2,756 3,131	2,505 1,714	4,845	92,376	93,924	1.7%	
	Salem		791	911	1,702	766	729	1,495	24,802	25,476	2.7%	
	Total		6,652	5,486	12,138	6,653	4,948	11,601	214,210	219,044	2.3%	
24	Amherst	5	1,072	822	1,894	1,002	823	1,825	32,353	32,140	-0.7%	
	Bedford County/City	3	3,324	1,146	4,470	3,424	1,055	4,479	74,874	77,465	3.5%	
	Campbell		2,231	1,139	3,370	2,302	1,227	3,529	54,842	55,562	1.3%	
	Lynchburg		2,507	2,390	4,897	2,256	2,592	4,848	75,568	79,531	5.2%	
	Nelson		539	452	991	540	328	868	15,020	14,835	-1.2%	
	Total		9,673	5,949	15,622	9,524	6,025	15,549	252,657	259,533	2.7%	
25	Alleghany/Covington	5	747	1,128	1,875	801	1,046	1,847	22,211	21,526	-3.1%	
	Augusta		2,650	1,563	4,213	2,541	1,432	3,973	73,750	74,809	1.4%	
	Bath		218	104	322	273	110	383	4,731	4,652	-1.7%	
	Botetourt		1,327	947	2,274	1,375	797	2,172	33,148	33,176	0.1%	
	Buena Vista Craig		221 251	256 69	477 320	203 231	249 48	452 279	6,650 5,190	6,502 5,216	-2.2% 0.5%	
	Highland		93	63	156	93	40	135	2,321	2,300	-0.9%	
	Lexington/Rockbridge		975	1,365	2,340	891	1,155	2,046	29,349	29,542	0.7%	
	Staunton		652	1,068	1,720	692	1,027	1,719	23,746	24,453	3.0%	
	Waynesboro		935	719	1,654	896	638	1,534	21,006	21,837	4.0%	
	Total		8,069	7,282	15,351	7,996	6,544	14,540	222,102	224,013	0.9%	
26	Clarke	8	474	282	756	385	233	618	14,034	14,240	1.5%	
	Frederick		2,554	2,112	4,666	2,665	2,122	4,787	78,305	83,998	7.3%	
	Page		778	1,226	2,004	770	1,150	1,920	24,042	23,586	-1.9%	
	Rockingham/Harrisonburg Shenandoah		3,348	2,813	6,161	3,175	2,856	6,031	125,228 41,993	133,959	7.0%	
	Warren		1,448 1,724	1,357 1,164	2,805 2,888	1,329 1,730	1,042 1,146	2,371 2,876	37,575	41,938 39,181	-0.1% 4.3%	
	Winchester		704	1,538	2,242	656	1,630	2,286	26,203	27,531	5.1%	
	Total		11,030	10,492	21,522	10,710	10,179	20,889	347,380	364,433	4.9%	
27	Bland	7	338	148	486	302	139	441	6,824	6,571	-3.7%	
	Carroll/Galax		1,464	1,345	2,809	1,448	1,142	2,590	37,084	35,903	-3.2%	
	Floyd		603	358	961	667	287	954	15,279	15,321	0.3%	
	Giles		693	574	1,267	608	818	1,426	17,286	17,024	-1.5%	
	Grayson		798	651	1,449	232	600	832	15,533	15,926	2.5%	
	Montgomery		2,434	2,272	4,706	2,113	2,126	4,239	94,392	98,509	4.4%	
	Pulaski Radford		1,353 409	1,635 695	2,988 1,104	1,428 367	1,498 721	2,926 1,088	34,872 16,408	34,577 17,228	-0.8% 5.0%	
	Wythe		1,345	1,396	2,741	1,306	1,359	2,665	29,235	28,462	-2.6%	
	Total		9,437	9,074	18,511	8,471	8,690	17,161	266,913	269,521	1.0%	
28	Bristol	4	728	1 260	1.006	697	1 2/1	2,038	17,835	17,669	-0.9%	
20	Smyth	7	728 1,256	1,268 1,290	1,996 2,546	1,247	1,341 1,217	2,038	32,208	31,052	-0.9%	
	Washington		2,182	1,971	4,153	2,263	1,545	3,808	54,876	53,410	-2.7%	
	Total		4,166	4,529	8,695	4,207	4,103	8,310	104,919	102,131	-2.7%	

2016 Circuit Courts

				Filings			Dispositions			Population	
											Percent
Circuit	Court	<u>Judgeships</u>	<u>Civil</u>	Criminal	Total	Civil	Criminal	Total	2010	<u> 2016</u>	Change
29	Buchanan	5	1,015	1,348	2,363	994	1,361	2,355	24,098	22,473	-6.7%
	Dickenson		610	678	1,288	596	627	1,223	15,903	14,996	-5.7%
	Russell		1,379	1,801	3,180	1,458	1,709	3,167	28,897	27,697	-4.2%
	Tazewell		2,021	4,372	6,393	1,916	4,080	5,996	45,078	43,369	-3.8%
	Total		5,025	8,199	13,224	4,964	7,777	12,741	113,976	108,535	-4.8%
30	Lee	4	909	1,356	2,265	918	1,176	2,094	25,587	24,653	-3.7%
	Scott		1,034	1,336	2,370	1,082	1,785	2,867	23,177	22,733	-1.9%
	Wise/Norton		1,660	2,533	4,193	1,579	3,264	4,843	45,410	43,358	-4.5%
	Total		3,603	5,225	8,828	3,579	6,225	9,804	94,174	90,744	-3.6%
31	Prince William/Manassas/ Manassas Park	6	11,769	5,656	17,425	10,633	5,986	16,619	454,096	505,468	11.3%
State		171	218,409	179,116	397,525	199,031	172,747	371,778	8,001,024	8,411,808	5.1%

Starting in 2015, special case activities including concealed weapon permits were calculated with civil filings. In 2016, there were two circuit courts--Alexandria (18th) and Fairfax (19th)--that did not use the Courts Automated Information System - Case Management System (CAIS-CMS). These courts transmitted their own manually- or electronically-tabulated data.

2016 General District Courts

			F:I:		Dispositions				
<u>Judicial</u>			Filing	gs			Disposi	tions	
<u>District</u> 1	<u>Court</u> Chesapeake	Criminal 8,889	<u>Traffic</u> 42,480	<u>Civil</u> 38,814	<u>Total</u> 90,183	Criminal 8,873	<u>Traffic</u> 43,019	<u>Civil</u> 38,673	<u>Total</u> 90,565
2	Virginia Beach	16,165	65,531	65,964	147,660	16,748	71,942	66,153	154,843
2A	Accomack	1,501	8,485	4,051	14,037	1,470	8,542	4,052	14,064
	Northampton	875	17,856	901	19,632	864	17,686	889	19,439
	Total	2,376	26,341	4,952	33,669	2,334	26,228	4,941	33,503
3	Portsmouth	5,950	12,651	17,298	35,899	6,133	13,343	17,300	36,776
4	Norfolk								
	Norfolk-Criminal	14,072	207	0	14,279	14,266	204	0	14,470
	Norfolk-Traffic Norfolk-Civil	1,599 0	33,300 0	0 62,305	34,899 62,305	1,710 0	34,003 0	0 62,171	35,713 62,171
	Total	15,671	33,507	62,305	111,483	15,976	34,207	62,171	112,354
5	Franklin City	616	900	1,767	3,283	764	931	1,738	3,433
	Isle of Wight	1,844	12,131	1,821	15,796	1,748	12,091	1,851	15,690
	Southampton	683	16,817	788	18,288	689	16,894	789	18,372
	Suffolk	3,249	9,956	9,463	22,668	3,233	10,185	9,491	22,909
	Total	6,392	39,804	13,839	60,035	6,434	40,101	13,869	60,404
6	Brunswick	549	20,080	565	21,194	616	19,889	565	21,070
	Emporia	760	9,573	1,823	12,156	718	9,677	1,828	12,223
	Greensville	472	17,571	736	18,779	511	17,587	732	18,830
	Hopewell	1,994	17,182	3,450	22,626	1,937	16,651	3,388	21,976
	Prince George	1,128	8,694	2,427	12,249	1,159	8,536	2,434	12,129
	Surry Sussex	238 400	1,221 16,385	192 391	1,651 17,176	248 429	1,189 16,193	202 370	1,639 16,992
	Total	5,541	90,706	9,584	105,831	5,618	89,722	9,519	104,859
		-,	2 4,1 2 2	-,	,			-,	,
7	Newport News Newport News-Criminal	8,131	539	81	8,751	8,042	551	66	8,659
	Newport News-Criminal Newport News-Traffic	1,229	23,059	364	24,652	1,249	23,253	353	24,855
	Newport News-Civil	1,431	0	32,440	33,871	1,450	0	32,589	34,039
	Total	10,791	23,598	32,885	67,274	10,741	23,804	33,008	67,553
8	Hampton	7,655	27,759	21,248	56,662	7,684	28,250	21,359	57,293
9	Charles City	210	656	198	1,064	223	691	197	1,111
	Gloucester	1,641	10,129	1,886	13,656	1,740	11,101	1,891	14,732
	King & Queen	697	3,210	223	4,130	735	3,247	213	4,195
	King William Mathews	639 352	2,418 901	1,290 221	4,347 1,474	701 354	2,442 893	1,266 225	4,409 1,472
	Middlesex	444	773	366	1,583	489	778	354	1,472
	New Kent	830	6,246	2,264	9,340	824	6,421	2,204	9,449
	Williamsburg/James City	3,420	9,144	4,026	16,590	3,346	9,216	4,057	16,619
	York/Poquoson	2,949	10,466	4,188	17,603	2,851	10,411	4,196	17,458
	Total	11,182	43,943	14,662	69,787	11,263	45,200	14,603	71,066
10	Appomattox	755	2,075	1,115	3,945	750	2,116	1,126	3,992
	Buckingham	603	2,953	596	4,152	702	3,040	579	4,321
	Charlotte	452	3,844	441	4,737	498	3,763	443	4,704
	Cumberland	443	3,801	443	4,687	440	3,814	441	4,695
	Halifax Lunenburg	1,741 350	7,562 2,353	2,718 389	12,021 3,092	1,749 373	7,523 2,380	2,630 393	11,902 3,146
	Mecklenburg	1,305	2,353 8,965	389 3,307	13,577	3/3 1,377	2,380 8,920	3,300	3,146 13,597
	Prince Edward	1,503	5,160	1,809	8,470	1,577	5,186	1,758	8,562
	Total	7,150	36,713	10,818	54,681	7,507	36,742	10,670	54,919
11	Amelia	340	3,442	348	4,130	327	3,393	341	4,061
	Dinwiddie	1,284	9,180	1,601	12,065	1,353	9,480	1,616	12,449
	Nottoway	681	3,941	708	5,330	702	3,903	701	5,306
	Petersburg	2,646	10,275	9,095	22,016	2,751	10,326	9,170	22,247
	Powhatan Total	916 5 967	4,767	741	6,424	924	4,738	737 12 565	6,399
	Total	5,867	31,605	12,493	49,965	6,057	31,840	12,565	50,462

2016 General District Courts

			Filing	gs		Dispositions			
Judicial District	<u>Court</u>	Criminal	<u>Traffic</u>	<u>Civil</u>	Total	<u>Criminal</u>	<u>Traffic</u>	Civil	Total
12	Chesterfield	12,112	43,016	28,972	84,100	12,414	43,763	29,276	85,453
	Colonial Heights	3,052	5,461	2,187	10,700	3,147	5,461	2,116	10,724
	Total	15,164	48,477	31,159	94,800	15,561	49,224	31,392	96,177
13	Richmond City								
	Richmond-John Marshall	2,315	47,538	307	50,160	2,065	48,847	298	51,210
	Richmond-Manchester	4,411	2,985	404	7,800	4,949	3,256	411	8,616
	Richmond-Civil	, 0	0	64,894	64,894	0	0	65,077	65,077
	Richmond-Marsh	9,165	1,296	1,029	11,490	9,744	756	1,030	11,530
	Total	15,891	51,819	66,634	134,344	16,758	52,859	66,816	136,433
14	Henrico	14,993	52,311	35,570	102,874	14,241	52,547	36,241	103,029
15	Caroline	1,947	12,278	1,356	15,581	1,949	12,469	1,345	15,763
	Essex	822	5,943	1,066	7,831	838	6,049	1,093	7,980
	Frederickburg	2,636	3,920	18,709	25,265	2,616	3,950	18,656	25,222
	Hanover	4,272	17,225	5,021	26,518	4,134	17,370	5,020	26,524
	King George	974	6,183	810	7,967	1,026	6,280	822	8,128
	Lancaster	482	1,681	602	2,765	492	1,668	587	2,747
	Northumberland	902	1,730	412	3,044	875	1,730	424	3,029
	Richmond County	404	2,473	908	3,785	403	2,454	916	3,773
	Spotsylvania	5,524	14,363	8,329	28,216	5,545	14,427	8,236	28,208
	Stafford	6,245	17,105	7,921	31,271	6,326	17,194	7,824	31,344
	Westmoreland	772	3,939	808	5,519	886	3,930	787	5,603
	Total	24,980	86,840	45,942	157,762	25,090	87,521	45,710	158,321
16	Albemarle	2,679	12,304	8,924	23,907	2,701	12,388	8,910	23,999
	Charlottesville	2,488	5,719	7,428	15,635	2,493	5,794	7,374	15,661
	Culpeper	2,123	8,265	2,813	13,201	2,232	8,315	2,836	13,383
	Fluvanna	687	3,177	754	4,618	618	3,148	727	4,493
	Goochland	653	5,622	575	6,850	607	5,562	558	6,727
	Greene	767	4,222	916	5,905	746	4,248	925	5,919
	Louisa	1,195	4,308	1,316	6,819	1,260	4,301	1,311	6,872
	Madison	452	4,335	328	5,115	451	4,320	342	5,113
	Orange Total	1,059 12,103	7,482 55,434	1,593 24,647	10,134 92,184	1,118 12,226	7,516 55,592	1,635 24,618	10,269 92,436
17	Arlington	6,852	38,223	6,587	51,662	6,965	38,763	6,566	52,294
	Falls Church	327	4,148	261	4,736	370	4,134	267	4,771
	Total	7,179	42,371	6,848	56,398	7,335	42,897	6,833	57,065
18	Alexandria	4,351	21,638	8,098	34,087	4,617	21,866	8,124	34,607
19	Fairfax City	26,725	250,157	35,423	312,305	24,662	248,981	35,432	309,075
	Fairfax County	529	9,816	58	10,403	504	9,762	58	10,324
	Total	27,254	259,973	35,481	322,708	25,166	258,743	35,490	319,399
20	Fauquier	2,578	13,754	2,377	18,709	2,634	13,633	2,321	18,588
	Loudoun	7,148	38,124	10,457	55,729	7,147	38,054	10,368	55,569
	Rappahannock	228	3,282	224	3,734	212	3,271	222	3,705
	Total	9,954	55,160	13,058	78,172	9,993	54,958	12,911	77,862
21	Henry	1,881	8,109	3,629	13,619	1,804	8,100	3,616	13,520
	Martinsville	848	1,701	2,491	5,040	802	1,628	2,502	4,932
	Patrick	675	2,584	456	3,715	647	2,653	450	3,750
	Total	3,404	12,394	6,576	22,374	3,253	12,381	6,568	22,202
22	Danville	3,983	7,801	6,335	18,119	4,181	8,137	6,345	18,663
	Franklin County	2,675	6,310	2,251	11,236	2,585	6,316	2,256	11,157
	Pittsylvania	1,299	8,468	2,423	12,190	1,380	8,483	2,407	12,270
	Total	7,957	22,579	11,009	41,545	8,146	22,936	11,008	42,090

2016 General District Courts

			Filings Dispositions						
<u>Judicial</u>	C	Culuuduu al	T (C) -	Ci. II	T.4.1	C	T (C: -	Ciii	T.4.1
District 23	<u>Court</u> Roanoke City	<u>Criminal</u> 7,183	<u>Traffic</u> 15,183	<u>Civil</u> 17,656	<u>Total</u> 40,022	<u>Criminal</u> 8,116	<u>Traffic</u> 16,178	<u>Civil</u> 17,681	<u>Total</u> 41,975
23	Roanoke County	3,416	14,806	3,534	21,756	3,595	15,043	3,556	22,194
	Salem	1,743	6,372	2,389	10,504	1,568	6,390	2,387	10,345
	Total	12,342	36,361	23,579	72,282	13,279	37,611	23,624	74,514
24	Amherst	1 106	8,568	1.050	12.012	1,431	8,377	1 060	11,776
24	Bedford County/City	1,486 2,729	8,368 7,741	1,959 3,223	12,013 13,693	2,727	6,377 7,653	1,968 3,227	13,607
	Campbell	1,537	6,973	3,422	11,932	1,601	6,981	3,406	11,988
	Lynchburg	5,409	7,914	8,769	22,092	5,566	7,989	8,800	22,355
	Nelson	642	3,180	595	4,417	625	3,115	617	4,357
	Total	11,803	34,376	17,968	64,147	11,950	34,115	18,018	64,083
25	Alleghany	1,213	5,225	1,105	7,543	1,231	5,241	1,096	7,568
	Augusta	2,805	10,847	2,474	16,126	2,525	10,668	2,481	15,674
	Bath	335	1,954	. 89	2,378	342	1,945	84	2,371
	Botetourt	1,184	13,136	899	15,219	1,203	13,053	890	15,146
	Buena Vista	400	1,265	296	1,961	394	1,260	295	1,949
	Craig	178	748	135	1,061	180	736	137	1,053
	Highland	91	664	100	855	91	670	100	861
	Lexington/Rockbridge	2,256	13,444	1,156	16,856	2,062	13,424	1,159	16,645
	Staunton	2,045	3,781	1,886	7,712	2,109	3,758	1,879	7,746
	Waynesboro	1,400	1,514	3,335	6,249	1,502	1,571	3,303	6,376
	Total	11,907	52,578	11,475	75,960	11,639	52,326	11,424	75,389
26	Clarke	481	5,158	423	6,062	460	5,163	413	6,036
	Frederick	2,833	15,508	3,244	21,585	2,938	15,506	3,252	21,696
	Page	1,186	3,767	1,599	6,552	1,318	3,751	1,622	6,691
	Rockingham/Harrisonburg	8,137	21,537	8,566	38,240	8,006	21,487	8,663	38,156
	Shenandoah	2,201	10,843	3,603	16,647	2,005	10,761	3,667	16,433
	Warren	2,014	5,109	3,921	11,044	2,145	5,250	3,924	11,319
	Winchester	2,748	3,308	8,081	14,137	2,936	3,334	8,187	14,457
	Total	19,600	65,230	29,437	114,267	19,808	65,252	29,728	114,788
27	Bland	282	9,048	147	9,477	330	9,148	145	9,623
	Carroll	1,577	20,355	974	22,906	1,483	20,197	975	22,655
	Floyd	290	1,455	394	2,139	277	1,445	395	2,117
	Galax	993	1,885	674	3,552	1,147	1,917	672	3,736
	Giles	912 658	6,510 1,234	870 599	8,292 2,491	845 604	6,558 1,203	877 597	8,280 2,404
	Grayson Montgomery	2,737	1,23 4 17,656	5,704	26,097	2,758	17,620	5,687	26,065
	Pulaski	2,448	8,631	1,767	12,846	2,476	8,775	1,786	13,037
	Radford	1,874	1,778	861	4,513	1,875	1,858	849	4,582
	Wythe	2,455	24,243	1,353	28,051	2,527	24,180	1,347	28,054
	Total	14,226	92,795	13,343	120,364	14,322	92,901	13,330	120,553
28	Bristol	1,636	7,116	1,511	10,263	1,699	7,231	1,499	10,429
	Smyth	2,044	15,076	2,159	19,279	2,018	15,197	2,081	19,296
	Washington	2,724	17,647	3,170	23,541	2,823	17,594	3,174	23,591
	Total	6,404	39,839	6,840	53,083	6,540	40,022	6,754	53,316
29	Buchanan	1,337	4,061	1,793	7,191	1,296	4,107	1,783	7,186
	Dickenson	803	1,887	677	3,367	874	1,904	647	3,425
	Russell	1,258	5,548	1,260	8,066	1,290	5,621	1,299	8,210
	Tazewell	3,309	7,585	4,834	15,728	3,691	8,043	4,613	16,347
	Total	6,707	19,081	8,564	34,352	7,151	19,675	8,342	35,168
30	Lee	1,468	3,456	923	5,847	1,412	3,477	941	5,830
	Scott	1,334	5,228	768	7,330	1,364	5,298	738	7,400
	Wise/Norton	2,837	8,428	2,573	13,838	2,825	8,361	2,507	13,693
	Total	5,639	17,112	4,264	27,015	5,601	17,136	4,186	26,923
	Prince William/Manassas/ Manassas								
31	Park	15,693	67,087	27,148	109,928	16,057	67,275	27,152	110,484
State		351,180	1,608,093	732,502	2,691,775	354,101	1,622,235	733,100	2,709,436

2016 Juvenile and Domestic Relations District Courts

			Filings		D	ispositions		Ро	pulation	
Judicial District	Ca4	lineau!!-	عاد الم	Total	lunzanii -	عاد.اء ۸	Total	2010	2016	Percent
<u>District</u> 1	Court Chesapeake	<u>Juvenile</u> 6,821	<u>Adult</u> 7,865	<u>Total</u> 14,686	<u>Juvenile</u> 6,517	<u>Adult</u> 7,477	<u>Total</u> 13,994	2010 222,209	2016 240,485	Change 8.2%
2	Virginia Beach	12,856	15,489	28,345	12,639	14,234	26,873	437,994	453,628	3.6%
2A	Accomack	947	954	1,901	940	910	1,850	33,164	33,330	0.5%
	Northampton	471	501	972	448	510	958	12,389	12,139	-2.0%
	Total	1,418	1,455	2,873	1,388	1,420	2,808	45,553	45,469	-0.2%
3	Portsmouth	4,095	7,523	11,618	4,010	7,093	11,103	95,535	96,179	0.7%
4	Norfolk Norfolk-Criminal	8,263	13,183	21,446	7,962	11,971	19,933	242,803	247,087	1.8%
	Norfolk-Traffic Norfolk-Civil									
	Total	8,263	13,183	21,446	7,962	11,971	19,933	242,803	247,087	1.8%
5	Franklin City	228	412	640	218	391	609	8,582	8,597	0.2%
	Isle of Wight	868	1,239	2,107	942	1,177	2,119	35,270	37,074	5.1%
	Southampton	440	609	1,049	485	586	1,071	18,570	18,242	-1.8%
	Suffolk Total	2,248 3,784	3,061 5,321	5,309	2,249	2,856 5,010	5,105 8,904	84,585 147,007	91,722 155,635	8.4% 5.9%
	iotai	3,70 4	3,321	9,105	3,894	3,010	0,904	147,007	155,055	3.9%
6	Brunswick	439	522	961	422	455	877	17,434	16,687	-4.3%
	Emporia	377	509	886	366	494	860	5,927	5,983	0.9%
	Greensville	303	365 1.507	668	318	322	640	12,243	11,625	-5.0%
	Hopewell Prince George	1,414 1,009	1,587 926	3,001 1,935	1,331 1,092	1,499 896	2,830 1,988	22,591 35,725	22,901 36,656	1.4% 2.6%
	Surry	1,009	215	368	1,092	203	361	7,058	6,743	-4.5%
	Sussex	320	369	689	318	344	662	12,087	11,745	-2.8%
	Total	4,015	4,493	8,508	4,005	4,213	8,218	113,065	112,340	-0.6%
7	Newport News	6,137	8,600	14,737	6,156	8,431	14,587	180,719	183,218	1.4%
	Newport News-Criminal Newport News-Traffic Newport News-Civil									
	Total	6,137	8,600	14,737	6,156	8,431	14,587	180,719	183,218	1.4%
8	Hampton	6,015	6,454	12,469	6,034	6,311	12,345	137,436	137,492	0.0%
9	Charles City	120	164	284	121	161	282	7,256	7,253	0.0%
	Gloucester	1,325	1,516	2,841	1,296	1,467	2,763	36,858	36,983	0.3%
	King & Queen	240	197	437	239	198	437	6,945	7,156	3.0%
	King William	1,028	876	1,904	1,040	868	1,908	15,935	16,333	2.5%
	Mathews	256	254	510	268	276	544	8,978	8,647	-3.7%
	Middlesex New Kent	355 515	405 435	760 950	348 543	389 461	737 1,004	10,959 18,429	11,049 20,895	0.8% 13.4%
	Williamsburg/James City	2,192	1,926	4,118	2,201	1,907	4,108	81,077	89,044	9.8%
	York/Poquoson	2,132	1,601	3,618	2,000	1,558	3,558	77,614	80,872	4.2%
	Total	8,048	7,374	15,422	8,056	7,285	15,341	264,051	278,232	5.4%
10	Appomattox	705	665	1,370	675	696	1,371	14,973	15,388	2.8%
	Buckingham	641	762	1,403	699	650	1,349	17,146	16,913	-1.4%
	Charlotte	397	497	894	368	476	844	12,586	12,316	-2.1%
	Cumberland	317	407	724	290	415	705	10,052	9,857	-1.9%
	Halifax	936	1,786	2,722	944	1,695	2,639	36,241	35,584	-1.8%
	Lunenburg Mecklenburg	449 1,201	423 1,477	872 2,678	464 1,167	402 1,465	866 2,632	12,914 32,727	12,365 31,347	-4.3% -4.2%
	Prince Edward	627	749	1,376	609	683	1,292	23,368	23,593	1.0%
	Total	5,273	6,766	12,039	5,216	6,482	11,698	160,007	157,363	-1.7%
11	Amelia	382	403	785	375	409	784	12,690	12,856	1.3%
	Dinwiddie	1,038	1,131	2,169	1,026	1,063	2,089	28,001	28,363	1.3%
	Nottoway	566	571	1,137	549	563	1,112	15,853	16,106	1.6%
	Petersburg	2,185	2,617	4,802	2,158	2,208	4,366	32,420	32,018	-1.2%
	Powhatan	756	626	1,382	749	627	1,376	28,046	28,696	2.3%
	Total	4,927	5,348	10,275	4,857	4,870	9,727	117,010	118,039	0.9%
12	Chesterfield	10,490	10,223	20,713	10,428	10,116	20,544	316,236	333,963	5.6%
	Colonial Heights	1,019	948	1,967	954 11 292	913	1,867	17,411	17,312	-0.6% 5.3%
	Total	11,509	11,171	22,680	11,382	11,029	22,411	333,647	351,275	5.3%

2016 Juvenile and Domestic Relations District Courts

			Filings		D	ispositions		Po	pulation	
<u>Judicial</u>										Percent
<u>District</u> 13	<u>Court</u> Richmond City	<u>Juvenile</u> 8,000	<u>Adult</u> 10,731	<u>Total</u> 18,731	<u>Juvenile</u> 8,112	<u>Adult</u> 10,135	<u>Total</u> 18,247	2010 204,214	2016 221,679	Change 8.6%
13	Richmond-John Marshall	8,000	10,731	10,/31	0,112	10,133	10,247	204,214	221,079	0.0%
	Richmond-Manchester									
	Richmond-Civil									
	Richmond-Marsh									
	Total	8,000	10,731	18,731	8,112	10,135	18,247	204,214	221,679	8.6%
14	Henrico	9,093	10,811	19,904	9,315	10,369	19,684	306,935	321,233	4.7%
15	Caroline	1 241	1 576	2.017	1 207	1 5 4 2	2.020	20 545	20.704	4 10/
15	Essex	1,341 349	1,576 420	2,917 769	1,287 357	1,543 441	2,830 798	28,545 11,151	29,704 10,792	4.1% -3.2%
	Frederickburg	1,476	1,286	2,762	1,479	1,284	2,763	24,286	27,025	11.3%
	Hanover	2,762	2,605	5,367	2,670	2,522	5,192	99,863	105,210	5.4%
	King George	531	506	1,037	530	468	998	23,584	24,724	4.8%
	Lancaster	292	520	812	329	500	829	11,391	11,236	-1.4%
	Northumberland	401	720	1,121	392	704	1,096	12,330	12,089	-2.0%
	Richmond County	232	253	485	209	255	464	9,254	9,029	-2.4%
	Spotsylvania	4,606	4,174	8,780	4,516	4,252	8,768	122,397	129,668	5.9%
	Stafford	5,566	5,426	10,992	5,552	5,446	10,998	128,961	141,915	10.0%
	Westmoreland Total	625 18,181	833 18,319	1,458 36,500	620 17,941	799 18,214	1,419 36,155	17,454 489,216	17,695 519,087	1.4% 6.1%
	iotai	10,101	10,319	30,300	17,941	10,214	30,133	409,210	319,067	0.1%
16	Albemarle	2,278	1,830	4,108	2,299	1,779	4,078	98,970	105,715	6.8%
	Charlottesville	1,487	1,598	3,085	1,569	1,562	3,131	43,475	49,071	12.9%
	Culpeper Fluvanna	2,191 759	2,166 647	4,357	2,259 688	2,208	4,467	46,689 25,601	49,388	5.8% 1.7%
	Goochland	506	324	1,406 830	526	622 324	1,310 850	25,691 21,717	26,133 22,312	2.7%
	Greene	758	571	1,329	701	578	1,279	18,403	19,785	7.5%
	Louisa	1,297	1,364	2,661	1,219	1,345	2,564	33,153	34,316	3.5%
	Madison	645	380	1,025	635	375	1,010	13,308	13,099	-1.6%
	Orange	1,465	1,452	2,917	1,368	1,452	2,820	33,481	33,777	0.9%
	Total	11,386	10,332	21,718	11,264	10,245	21,509	334,887	353,596	5.6%
17	Arlington	2,615	2,050	4,665	2,579	1,994	4,573	207,627	236,691	14.0%
	Falls Church	79	67	146	75	69	144	12,332	14,123	14.5%
	Total	2,694	2,117	4,811	2,654	2,063	4,717	219,959	250,814	14.0%
18	Alexandria	2,888	2,768	5,656	2,938	2,677	5,615	139,966	159,464	13.9%
19	Fairfax City							22,565	23,257	3.1%
	Fairfax County	16,820	14,359	31,179	17,719	14,740	32,459	1,081,726	1,137,290	5.1%
	Total	16,820	14,359	31,179	17,719	14,740	32,459	1,104,291	1,160,547	5.1%
20	Fauquier	1,714	1,368	3,082	1,783	1,363	3,146	65,203	68,168	4.5%
	Loudoun	3,864	3,621	7,485	3,936	3,650	7,586	312,311	385,327	23.4%
	Rappahannock	231	164	395	249	164	413	7,373	7,308	-0.9%
	Total	5,809	5,153	10,962	5,968	5,177	11,145	384,887	460,803	19.7%
21	Henry	2,147	2,800	4,947	2,181	2,888	5,069	54,151	52,352	-3.3%
	Martinsville	744	1,225	1,969	767	1,210	1,977	13,821	13,544	-2.0%
	Patrick	656	736	1,392	703	761	1,464	18,490	18,039	-2.4%
	Total	3,547	4,761	8,308	3,651	4,859	8,510	86,462	83,935	-2.9%
22	Danville	1,604	3,126	4,730	1,551	2,834	4,385	43,055	41,967	-2.5%
	Franklin County	2,214	2,326	4,540	2,233	2,291	4,524	56,159	56,205	0.1%
	Pittsylvania	2,427	1,915	4,342	2,626	1,924	4,550	63,506	62,614	-1.4%
	Total	6,245	7,367	13,612	6,410	7,049	13,459	162,720	160,786	-1.2%
23	Roanoke City	5,065	6,350	11,415	4,941	6,152	11,093	97,032	93,924	-3.2%
	Roanoke County	2,563	2,815	5,378	2,649	2,749	5,398	92,376	99,644	7.9%
	Salem	987	1,007	1,994	1,043	1,006	2,049	24,802	25,476	2.7%
	Total	8,615	10,172	18,787	8,633	9,907	18,540	214,210	219,044	2.3%
24	Amherst	1,546	1,592	3,138	1,411	1,561	2,972	32,353	32,140	-0.7%
	Bedford County/City	3,198	2,511	5,709	3,181	2,436	5,617	74,898	77,465	3.4%
	Campbell	1,841	2,171	4,012	1,886	2,170	4,056	54,842	55,562	1.3%
	Lynchburg	3,464	3,726	7,190	3,521	3,495	7,016	75,568	79,531	5.2%
	Nelson	469	647	1,116	478 10.477	664 10.226	1,142	15,020	14,835	-1.2%
	Total	10,518	10,647	21,165	10,477	10,326	20,803	252,681	259,533	2.7%

2016 Juvenile and Domestic Relations District Courts

		Filings			Dispositions			Population		
<u>Judicial</u>			-			•				Percent
District	<u>Court</u>	Juvenile	Adult	<u>Total</u>	Juvenile	Adult	<u>Total</u>	<u>2010</u>	2016	<u>Change</u>
25	Alleghany	929	1,014	1,943	868	1,039	1,907	22,211	21,526	-3.1%
	Augusta	2,399	2,407	4,806	2,341	2,387	4,728	73,750	74,809	1.4%
	Bath	130	95	225	129	94	223	4,731	4,652	-1.7%
	Botetourt	1,041	839	1,880	1,059	855	1,914	33,148	33,176	0.1%
	Buena Vista	312	306	618	380	311	691	6,650	6,502	-2.2%
	Craig	178	146	324	197	146	343	5,190	5,216	0.5%
	Highland	54	40	94	73	36	109	2,321	2,300	-0.9%
	Lexington/Rockbridge	1,131	945	2,076	1,148	921	2,069	29,349	29,542	0.7%
	Staunton	1,289	1,269	2,558	1,262	1,225	2,487	23,746	24,453	3.0%
	Waynesboro	1,429	1,372	2,801	1,416	1,415	2,831	21,006	21,837	4.0%
	Total	8,892	8,433	17,325	8,873	8,429	17,302	222,102	224,013	0.9%
26	Clarke	480	271	751	468	282	750	14,034	14,240	1.5%
	Frederick	3,114	2,355	5,469	3,015	2,267	5,282	78,305	83,998	7.3%
	Page	1,098	986	2,084	1,106	933	2,039	24,042	23,586	-1.9%
	Rockingham/Harrisonburg	4,090	3,683	7,773	4,297	3,690	7,987	125,228	133,959	7.0%
	Shenandoah	1,689	1,645	3,334	1,797	1,623	3,420	41,993	41,938	-0.1%
	Warren	1,880	1,807	3,687	1,779	1,739	3,518	37,575	39,181	4.3%
	Winchester	1,547	1,277	2,824	1,524	1,216	2,740	26,203	27,531	5.1%
	Total	13,898	12,024	25,922	13,986	11,750	25,736	347,380	364,433	4.9%
27	Bland	189	147	336	193	129	322	6,824	6,571	-3.7%
	Carroll	1,166	1,213	2,379	1,249	1,185	2,434	30,042	29,074	-3.2%
	Floyd	442	348	790	486	341	827	15,279	15,321	0.3%
	Galax	405	403	808	397	383	780	7,042	6,829	-3.0%
	Giles	1,107	594	1,701	1,100	639	1,739	17,286	17,024	-1.5%
	Grayson	451	445	896	470	489	959	15,533	15,926	2.5%
	Montgomery	1,945	2,065	4,010	1,958	2,089	4,047	94,392	98,509	4.4%
	Pulaski	1,800	1,620	3,420	1,797	1,640	3,437	34,872	34,577	-0.8%
	Radford	449	476	925	435	479	914	16,408	17,228	5.0%
	Wythe	1,551	1,216	2,767	1,579	1,217	2,796	29,235	28,462	-2.6%
	Total	9,505	8,527	18,032	9,664	8,591	18,255	266,913	269,521	1.0%
28	Bristol	1,286	797	2,083	1,296	777	2,073	17,835	17,669	-0.9%
	Smyth	2,173	1,710	3,883	2,162	1,621	3,783	32,208	31,052	-3.6%
	Washington	2,078	1,792	3,870	2,099	1,722	3,821	54,876	53,410	-2.7%
	Total	5,537	4,299	9,836	5,557	4,120	9,677	104,919	102,131	-2.7%
29	Buchanan	1,299	1,061	2,360	1,298	993	2,291	24,098	22,473	-6.7%
	Dickenson	1,091	686	1,777	1,053	620	1,673	15,903	14,996	-5.7%
	Russell	1,780	1,375	3,155	1,694	1,319	3,013	28,897	27,697	-4.2%
	Tazewell	1,629	1,980	3,609	1,566	1,909	3,475	45,078	43,369	-3.8%
	Total	5,799	5,102	10,901	5,611	4,841	10,452	113,976	108,535	-4.8%
30	Lee	998	885	1,883	997	820	1,817	25,587	24,653	-3.7%
	Scott	1,007	767	1,774	1,001	747	1,748	23,177	22,733	-1.9%
	Wise/Norton	1,952	2,007	3,959	1,910	1,890	3,800	45,410	43,358	-4.5%
	Total	3,957	3,659	7,616	3,908	3,457	7,365	94,174	90,744	-3.6%
	Prince William/Manassas/ Manassas									
31	Park	10,664	9,642	20,306	10,512	9,252	19,764	454,096	505,468	11.3%
State		245,209	260,265	505,474	245,309	252,027	497,336	8,001,024	8,411,808	5.1%