





Virginia 2021 State of the Judiciary Report Office of the Executive Secretary Supreme Court of Virginia Richmond, Virginia

Mission:

To provide an independent, accessible, responsive forum for the just resolution of disputes in order to preserve the rule of law and to protect all rights and liberties guaranteed by the United States and Virginia constitutions.



General Information for Individuals with Disabilities

The Virginia Court System has adopted a policy of non-discrimination in both employment and in access to its facilities, services, programs and activities. For further information, contact the Office of the Executive Secretary, Supreme Court of Virginia, 100 North Ninth Street, Third Floor, Richmond, Virginia 23219 or access our website http://www.courts.state.va.us. The telephone number is 804/786-6455; communication through a telecommunications device (TDD) is also available at this number.

Editors

Chris Wade, Senior Management Information Analyst Amanda G. Johnson, Senior Planning Analyst Maggie Nopova, Senior Planning Analyst Susan Newman, Court Analyst Department of Judicial Planning of the Office of the Executive Secretary

www.vacourts.gov

Table of Contents

Office of the Executive Secretary	8
Fiscal Snapshot FY2021	10
Virginia's Courts Jurisdiction and Structure	
Virginia's Justices, Judges, and Magistrates	17
Justices of the Supreme Court of Virginia	17
Judges of the Court of Appeals of Virginia	17
Judicial Boundaries	
Circuit Court Judges	19
General District Court Judges	23
Juvenile & Domestic Relations District Court Judges	25
Magistrate System Regional Map	29
Magistrates	30
Policy-Making Bodies	35
Judicial Council of Virginia	35
Committees of the Judicial Council of Virginia	35
Committees of the Judicial Conference of Virginia	
Committee on District Courts	
Advisory Committees of the Committee on District Courts	38
Committees of the Judicial Conference of Virginia for District Courts	38
Access to Justice Commission	39
Advisory Committee on Domestic Violence Issues in Virginia's Courts	40
State Drug Treatment Court Advisory Committee	40
District Court Staffing Model Workgroup	41
Statistics in Brief	
Supreme Court of Virginia	42
Court of Appeals of Virginia	42
Circuit Court	43
General District Court	44
Juvenile and Domestic Relations District Court	44
Magistrate System	45

Appendix

Trial Court Statistics Fiscal Reports

Tables

Table 1. Fiscal Year 2021 Expenditures	10
Table 2. Judicial Appropriations	11
Table 3. Grant Activity During Fiscal Year 2021	12
Table 4. Justices of the Supreme Court of Virginia	17
Table 5. Judges of the Court of Appeals of Virginia	17
Table 6. Circuit Court Judges	19
Table 7. District Court Judges	
Table 8. Magistrates	30
Table 9. Supreme Court of Virginia: 2021 Statistics	42
Table 10. Court of Appeals: 2021 Statistics	42
Table 11. Circuit Courts: 2021 Filings and Dispositions	43
Table 12. General District Courts: 2021 Filings and Dispositions	44
Table 13. J&DR District Courts: 2021 Dispositions	44
Table 14. Magistrate Statistics 2021	45

Figures

Figure 1. Judiciary's Share of 2020-2021 Appropriations	10
Figure 2. Judiciary's Distribution of 2020-2021 Appropriations	10
Figure 3. Circuit Court Expenditures 2020-2021	10
Figure 4. District Court Expenditures 2020-2021	10
Figure 5. Virginia Judicial Branch	14
Figure 6. Virginia's Court Structure	15
Figure 7. Judicial Boundaries	18
Figure 8. Magistrate Regions	29

Office of the Executive Secretary

The Office of the Executive Secretary (OES) provides administrative assistance and direction to the courts of the Commonwealth and to Virginia's magistrates through its eleven departments and various related programs. The OES includes the office of the Assistant Executive Secretary and Counsel, the Court Improvement Program, Educational Services, Fiscal Services, Human Resources, Judicial Information Technology, Judicial Planning, Judicial Services, Legal Research, Legislative & Public Relations and Magistrate Services.

Assistant Executive Secretary & Counsel

Edward M. Macon

The Department of the Assistant Executive Secretary & Counsel supports the Executive Secretary, particularly with legal matters involving OES or the judicial branch.

Court Improvement Program

Sandra Karison

The Virginia Court Improvement Program works in the area of juvenile and family law to integrate best practices into the policy and routines of the court system. CIP focuses on improving the ability of the court system to manage and resolve cases involving children who are abused or neglected or are in foster care. CIP supports courts to timely and effectively resolve these cases and to ensure compliance with federal and state laws and standards. CIP staff members participate on state multidisciplinary committees and in initiatives to address the needs of children and families. The Court Improvement Program also implements standards promulgated by the Judicial Council of Virginia governing lawyers who serve as guardians ad litem for children and for incapacitated persons under Title 64.2.

Educational Services

Caroline E. Kirkpatrick

The Educational Services Department's mission is to provide the Virginia judiciary learning opportunities for continued personal and professional growth. The department provides information and continuing education opportunities for judges, clerks, magistrates, substitute judges, special justices, and administrative hearing officers.

Fiscal Services

Barry M. Wenzig

The Department of Fiscal Services is the court system's financial management center for the Supreme Court, Court of Appeals, circuit court judges, general district and J&DR district courts, magistrates, the Judicial Inquiry and Review Commission, and the Virginia Criminal Sentencing Commission.

Human Resources

Renée Fleming Mills

The mission of the Human Resources Department is to support and uphold the Virginia Judicial system's goals by fostering a positive and engaging work environment while identifying and responding to the changing needs of our diverse organization.



Karl Hade Executive Secretary

Judicial Information Technology

Michael J. Riggs, Sr.

The Department of Judicial Information Technology's (DJIT) mission is to support Virginia's Judiciary by providing and maintaining reliable, effective, innovative, and timely technology solutions for the courts' and magistrates' business processes.

Judicial Planning

Cyril W. Miller, Jr.

The Department of Judicial Planning develops and maintains an effective planning capability within Virginia's judicial system. Working with judicial policy-making bodies (such as the Judicial Council of Virginia and the Committee on District Courts), the Department assists the Chief Justice and Supreme Court of Virginia in identifying present and future needs and developing and implementing innovative programs and solutions that address those needs. The Department is structurally divided between planning function staff and staff dedicated to specific programmatic or special projects.

Judicial Services

Paul F. DeLosh

The Department of Judicial Services (DJS) serves as the liaison between the Judiciary's administrative offices and the courts throughout the Commonwealth, providing administrative services through publications, trainings, field visits, and the research and support of various programs. The Department serves the courts of this Commonwealth through its six divisions: Circuit Court Services, General District Court Services, Juvenile and Domestic Relations District Court Services, Foreign Language Services, Dispute Resolution Services, Specialty Docket Services, and Records Mangement Services.

Legal Research

Steven L. Dalle Mura

The Legal Research Department provides staff support and direct assistance to the Office of the Executive Secretary and the judiciary.

Legislative & Public Relations

Alisa Padden

The Department of Legislative & Public Relations manages legislative matters, and handles media and public relations for Virginia's Judicial System.

Magistrate Services

Jonathan E. Green

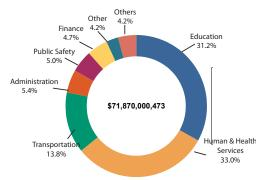
The Department of Magistrate Services (DMS) has over 400 employees, including magistrates, chief magistrates, magistrate regional supervisors and other support staff. Magistrates provide an independent, unbiased review of complaints and petitions brought by law enforcement officers, other government officials, and citizens.

Fiscal Snapshot FY2021

The General Assembly appropriated \$ 584.5 million for the judicial system for fiscal year 2020-2021. This constituted an increase of 7.2% from the \$545.4 million that was budgeted in fiscal year 2019-2020. These funds comprised less than one percent of the total state biennium budget.

Total judicial system expenditures in fiscal year 2021 totaled \$429.9 million. Of the total judicial system expenditures, 73.3% or \$315.3 million was for operational costs: personal services (salaries, wage and fringe benefits) totaled \$269.4 million (or 85.4% of operational costs) and automation needs, services, supplies, and equipment totaled \$43.7 (or 13.9% of operational costs). Grant funds, Criminal Fund costs, and costs related to the involuntary mental commitment (IMC) process constituted the remainder (\$114.6 million) of total court system expenditures in fiscal year 2021.

Figure 1. Judiciary's Share of 2020-2021 Appropriations





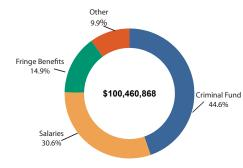


Table 1. Fiscal Year Expenditures, 2020-2021

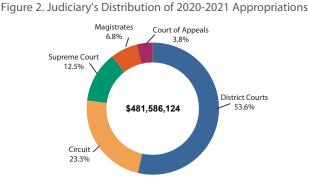
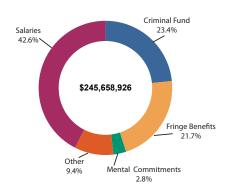


Figure 4. District Court Expenditures 2020-2021 Pre-trial, Trial, and Appellate Processes



	Supreme	Court of	Circuit	District	Magistrate		% of
	Court	Appeals	Courts*	Courts	System	Total	Total
Personal Service Costs							
Salaries/Judges/Justices	1,584,969	2,053,684	29,388,436	40,833,767	0	73,860,856	27.4%
Salaries/Other Employees	16,366,270	4,055,698	457,443	61,129,049	20,850,451	102,858,911	38.2%
Wage	379,793	17,597		1,086,310	728	1,484,428	0.6%
Substitute/Retired Judges	0	3,750	903,538	1,625,846		2,533,134	0.9%
Fringe Benefits	7,864,133	2,632,395	15,005,113	53,372,485	9,795,085	88,669,211	32.9%
Total	26,195,165	8,763,124	45,754,530	158,047,457	30,646,264	269,406,540	85.0%
CAIS/MIS	5,241,084		8,174,191	17,038,165	1,625,980	32,079,420	10.2%
Services	2,610,869	172,655	1,184,798	3,799,051	387,868	8,155,241	2.6%
Supplies/Equipment	655,921	20,721	514,786	2,002,052	281,420	3,474,900	1.1%
Insurance/Rentals	2,912,259	444,109	35,476	356,986	32,585	3,781,415	1.2%
Total	11,420,133	637,485	9,909,251	23,196,254	2,327,853	47,490,976	15.0%
Total Operations	37,615,298	9,400,609	55,663,781	181,243,711	32,974,117	316,897,516	100.0%
Grant Activity	5,389,744	0	0	0	0	5.389.744	4.7%
Criminal Fund	19	100	44,797,087	57,491,004	0	102,288,210	89.3%
Invol. Mental Commit. Fund	0	0	0	6,924,211	0	6,924,211	6.0%
Total Other	5,389,763	100	44,797,087	64,415,215	0	114,602,165	100.0%
GRAND TOTAL	43,005,061	9,400,709	100,460,868	245,658,926	32,974,117	431,499,681	
Positions	167.6	96.1	165.0	1,967.8	446.2	2,842.7	

*These figures do not include the state funds expended in support of the circuit court clerks' offices and their staff members. It also does not include locally funded positions.

Supreme Court of Virginia | 2021 State of the Judiciary Report

Fiscal Snapshot FY2021

Table 2. Judicial Appropriations

Agency/Program	Expended FY 20-21	Budgeted* FY 21-22 *
Supreme Court		
Appellate Review	10,077,513	14,694,927
Law Library Services	1,041,707	1,076,534
General Management & Direction	31,679,373	43,501,601
Judicial Training	206,468	899,140
Total	43,005,061	60,172,202
Court of Appeals		
Appellate Review	9,400,709	18,197,264
Circuit Courts		
Trial Process	100,460,868	112,174,403
District Courts		
General	121,901,727	128,310,347
Trial Process		
Juvenile & Domestic Relations	103,806,835	106,848,692
Trial Process		
Combined	19,950,364	23,136,034
Trial Process		
District Courts Total	245,658,926	258,295,073
Magistrate System		
Pre-Trial Assistance	32,974,117	32,747,182
GRAND TOTAL	431,499,681	481,586,124

* 2021 Reconvened Special Session I - Chapter 552

Grant Activity

Grant activity in FY 2021 totaled \$5.4 million. The largest single expenditure of funds on grant activities (\$3,008,243) occurred with the U.S. Department of Services for the Drug Court Programs in Virginia. Details of all grant activity are listed in Table 3.

Utilization of Substitute and Retired Recalled Judges in the District Courts

In order to meet demands placed upon the courts when a vacancy exists on the bench, when a sitting judge is asked to fulfill certain administrative duties, or when a sitting judge must disqualify or recuse himself or herself in conflict cases, the district courts must call upon substitute judges and recall retired judges to assist in the processing of cases. During 2021, the total cost of the utilization of substitute and retired recalled judges in the district courts totaled about \$1.8 million for a total of 8,105.5 days (32.4 full-time equivalency positions) equating to an average of 29.5 days per district court judge. Appendix.

Utilization of Retired Recalled Judges in the Circuit Courts

The circuit courts also face the need to recall retired judges from time to time to assist with the caseloads of the courts and provide adequate resources when temporary judicial vacancies exist. In order to meet these demands placed upon the courts, the circuit courts during 2021 utilized retired judges for 2,841 days at a total cost of \$710,250. This represented 11.4 full-time equivalent positions. Appendix.

Fiscal Snapshot FY2021

Table 3. Grant Activity During Fiscal Year 2021

Cuent Number	T :41	Demotio	A	Expended thru
Grant Number	Title	Duration	Awarded	FY2021
#60118 Non-federal	Original 14 courts:	Carry	Current fiscal yr	\$2,901,500 \$515,657
Non-rederal	Original 14 courts: Admin Budget	Carry	forward from 2020 Current fiscal yr	\$207,500
	Admin Budget	Carry	forward from 2020	\$207,500 \$30,963
	Evaluation Budget	Carry	Current fiscal yr	\$100,000
	Evaluation Budget	Carry	forward from 2020	\$37,476
	Vivitrol Pilot Courts	curry	Current fiscal yr	\$150,000
	Vivitrol Pilot Courts	Carry	forward from 2020	\$16,342
	Additional Drug Courts		Current fiscal yr	\$1,785,885
	Additional Drug Courts	Carry	forward from 2020	\$425,885
	Drug offender Assessment		Current fiscal yr	\$177,925
	Behavioral Health Docket		Current fiscal yr	\$500,000
		Total:		\$6,423,248
	State support for drug/mental health c	courts		
U.S. Dept Health & Human				
Court Improvement-118256			Annual	\$235,780
Court Improvement-118257			Annual	\$209,586
Court Improvement-118258			Annual	\$209,586
	Federal financial support for state cour	ts		\$654,952
VA Dept Crim Justice Svc	N/2 1 A 2 (NA/			6455 407
VSTOP	Violence Against Women		Annual	\$155,187
Federal Dent of Justice	Federal financial support for domestic	courts		
Federal Dept of Justice	Very Cropt 115620		10 year avaluation	6214041
Adult Drug Court Discretiona	ary Grant-115050		10 year evaluation	\$314,941
Domestic Violence Mentor C	ourt_118250		study	\$149,574
OVW-TA-AX-KOO2	Federal financial support for domestic	courts		JT+J,J7+
	rederar infancial support for domestic	courts		
Training VA's Drug Court and	Veteran Docket		Annual	\$562,542
VA Dept Motor Vehicles				
Outreach Liaison	Provide training for court		Annual	\$63,600
	employees/judges		/	<i>\$03,000</i>
Outreach Liaison	Provide training for court		Annual	\$16,650
	employees/judges		,	<i>ų</i> 10,0000
Reduce Impaired	Fund annual conference to		Annual	\$144,394
Driving	train court employees			,
				\$224,644

Virginia's Courts Jurisdiction and Structure

The Supreme Court of Virginia, which sits in Richmond and is composed of seven Justices, concluded its two hundred and forty-third year of operation in 2021. The Chief Justice of the Supreme Court is elected by a majority of the Court's Justices and serves a four-year term. The Court meets for five-day sessions beginning in September of each year and every seventh week until completion of the June docket. There are no formal sessions of court during July and August.

The Court's original jurisdiction may be invoked by way of petition for habeas corpus, mandamus, or prohibition. Appellate jurisdiction is invoked by appeal or writ of error attacking the judgment of a trial court. The Court hears appeals from the circuit courts involving civil cases (excluding domestic relations cases), criminal cases in which a sentence of death has been imposed, habeas appeals, and appeals from the State Corporation Commission.

Additionally, the Supreme Court is empowered to deal with matters concerning judicial censure, retirement, and removal. Subject to some statutory limitations, cases decided by the Court of Appeals may be appealed to the Supreme Court. The Supreme Court may, on its own motion or that of the Court of Appeals, certify a case originally appealed to the Court of Appeals for review by the Supreme Court before it has been determined by the Court of Appeals.

During the recess periods between sessions of the Court, the Justices conduct extensive legal research upon cases awaiting decision, draft and review opinions, study cases in which petitions for appeal have been filed, conduct hearings on petitions for appeal, and attend to administrative duties.

In addition to its appellate functions of examining results reached in lower courts and of redefining and developing the body of state law, the Supreme Court is also authorized to adopt rules of practice and procedure and to oversee changes in the organization of lower courts. The Supreme Court is responsible for the general supervision of the entire Virginia Judicial System.

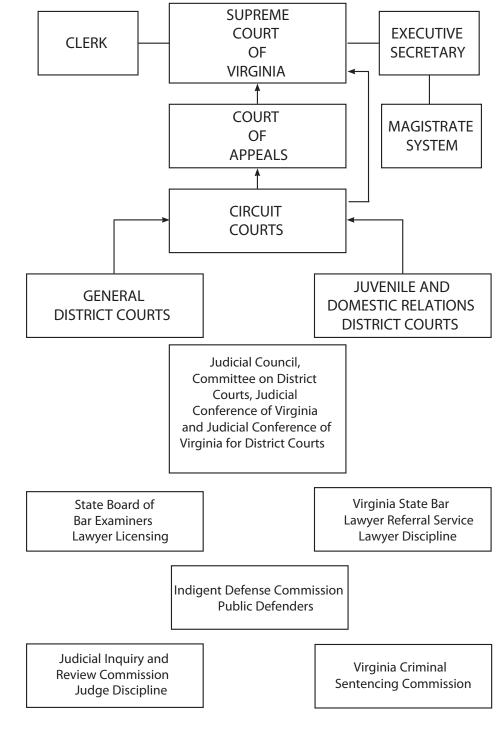
The Court of Appeals of Virginia completed its thirty-sixth year of operation in 2021. Established in 1985, the Court of Appeals was composed of 11 judges until 2021 when the court increased to 17 judges. The judges sit in panels of three in various regions of the state. The Chief Judge of the Court of Appeals is elected by a majority of the Court's judges and serves a eight-year term.

The Court of Appeals sits in various regional locations in order to provide convenient access to Virginia's citizens. These locations are normally in Alexandria, Norfolk, Richmond, and Salem. The clerk of the Court of Appeals is headquartered in Richmond and receives, processes, and maintains permanent records of appeals and other official documents filed with the Court.

The Court of Appeals hears appeals from circuit courts in all criminal matters except death penalty cases and in all domestic relations matters. In addition, appeals from decisions of the Virginia Workers' Compensation Commission and from most administrative agencies are taken to the Court. The Court also has original jurisdiction to issue writs of mandamus, prohibition, and habeas corpus in any case over which the Court would have appellate jurisdiction. The Court has authority to hear appeals as a matter of right from:

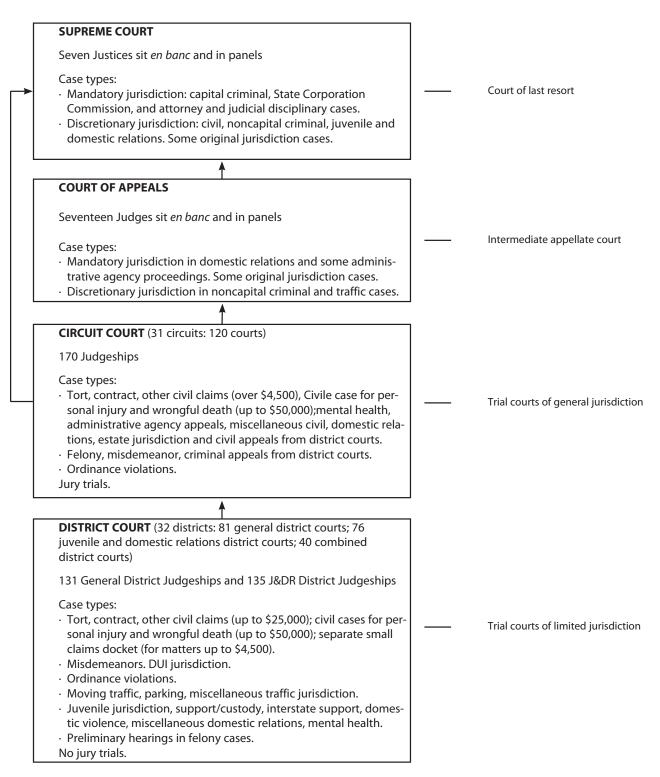
- any final judgment, order, or decree of a circuit court involving affirmance or annulment of a marriage, divorce, custody, spousal or child support, or control or disposition of a child, as well as other domestic relations cases;
- any final decision of the Virginia Workers' Compensation Commission (a state agency responsible for handling workers' compensation claims);
- any final decision of a circuit court on appeal from a decision of an administrative agency (example: the Department of Health); and
- any interlocutory order granting, dissolving, or denying an injunction or adjudicating the principles of a cause in any of the cases listed above.

Figure 5. Virginia Judicial Branch



Route of Appeal

Figure 6. Virginia's Court Structure



(As of December 31, 2021)

Virginia's Courts Jurisdiction and Structure

The Circuit Courts are Virginia's trial courts of general jurisdiction and have the authority to try a full range of civil and criminal cases. The circuit court system consists of 31 judicial circuits encompassing 120 separate circuit courts in the various counties and cities of the state. As of December 31, 2021, 167 judges and 120 locally elected clerks serve in the circuit courts. The judges of the Circuit Courts are elected and receive interim appointments in the same manner as the Court of Appeals judges. The Chief Judge of the circuit is elected for a two-year term by a vote of the judges serving in the circuit. See Table 23. In 2021, there were two courts, Alexandria (18th) and Fairfax (19th), that did not use the Courts Automated Information System - Case Management System (CAIS-CMS). These courts transmitted their own manually-or electronically-tabulated data. Statistical information has been italicized for these courts in the tables in this section.

In Virginia, the district court system, operational since 1973, is comprised of two distinct courts. A variety of criminal, traffic, and civil cases are heard by the general district courts. In criminal matters, the general district courts hear misdemeanor cases and hold preliminary hearings for felony cases. In civil cases, the general district court has exclusive jurisdiction in suits involving amounts of \$4,500 or less and concurrent jurisdiction with the circuit courts in suits involving amounts up to \$25,000 up to \$50,000 in civil cases for personal injury and wrongful death.

In many instances, a citizen's first contact with Virginia's Judicial System comes through the office of the Magistrate. A principal function of the magistrate is to provide an independent, unbiased review of complaints of criminal conduct brought to the office by law enforcement or the general public. Magistrate duties include issuing various types of processes such as arrest warrants, summonses, bonds, search warrants, subpoenas, and certain civil warrants. Magistrates also conduct bail hearings in instances in which an individual is arrested on a warrant charging him or her with a criminal offense. Magistrates provide services on an around-the-clock basis, conducting hearings in person or through the use of video-conferencing systems.

The magistrate system for the Commonwealth is divided into eight regions, and each magistrate is authorized to exercise his or her powers throughout the magisterial region for which he or she is appointed. Each region is comprised of between three and five judicial districts. There are magistrate offices located throughout Virginia, including at least one in each of Virginia's 32 judicial districts.

Information About Virginia's Judges

The Justices of the Supreme Court of Virginia are elected by a majority vote of each House of the General Assembly for a term of twelve years. Interim appointments are made by the Governor subject to election by the General Assembly at the next regular session. By law, the Chief Justice is selected by a vote of the seven members of the Court.

The Court of Appeals Judges are elected by a majority vote of each House of the General Assembly. They serve for eight-year terms. Interim appointments are made by the Governor subject to election by the General Assembly at the next regular session. The Chief Judge is elected by a vote of the eleven judges for a term of four years.

The Judges of the Circuit Courts are elected and receive interim appointments in the same manner as the Court of Appeals Judges. The Chief Judge of the circuit is elected for a two-year term by a vote of the judges serving in the circuit.

The Judges of Virginia's District Courts are elected by a majority vote of each House of the General Assembly for terms of six years. Vacancies in district court judgeships occurring when the General Assembly is not in session are filled by the circuit court judges of the corresponding circuit. The judges so appointed must be elected by the next session of the General Assembly. Each district has a Chief General District Court Judge and a Chief Juvenile & Domestic Relations District Court Judge, both elected by peer vote for a two-year term. The Chief Judge is the administrative head of the respective courts in the district and is responsible for the management of the courts.

Supreme Court of Virginia | 2021 State of the Judiciary Report

Table 4. Justices of the Supreme Court of Virginia

	Date	
	Commenced	Present Term
Donald W. Lemons, Chief Justice	3/16/2000	3/16/2012-3/15/2024
D. Arthur Kelsey	2/01/2015	2/01/2015-1/31/2027
S. Bernard Goodwyn	10/10/2007	2/01/2020-1/31/2032
Cleo E. Powell	8/01/2011	8/01/2011-7/31/2023
William C. Mims	4/01/2010	4/01/2010-3/31/2022
Stephen R. McCullough	3/03/2016	3/03/2016-3/02/2028
Teresa M. Chafin	9/01/2020	9/01/2019-8/31/2031

Senior Justices of the Supreme Court of Virginia

Charles S. Russell Lawrence L. Koontz, Jr. LeRoy F. Millette, Jr.

Clerk of the Supreme Court of Virginia

Muriel-Theresa Pitney

Executive Secretary

Karl R. Hade

Table 5. Judges of the Court of Appeals of Virginia

Marla Graff Decker, Chief Judge Robert J. Humphreys Randolph A. Beales Clifford Lynwood Athey, Jr. Glen A. Huff Richard Y. Atlee, Jr. Mary Grace O'Brien Wesley G. Russell, Jr. Mary B. Malveaux Vernida R. Chaney Frank K. Friedman Junius P. Fulton III Doris E. Henderson Causey Lisa M. Lorish Daniel Eric Ortiz Stuart A. Raphael Dominique A. Callins

Senior Judges of the Court of Appeals of Virginia

Rosemarie Annunziata Jean Harrison Clements James W. Haley, Jr. Robert P. Frank William G. Petty

Clerk of the Court of Appeals of Virginia

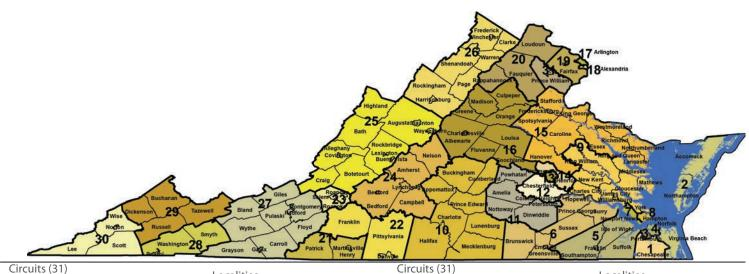
A. John Vollino (As of December 31, 2021)

Present Term

2/01/2014-1/31/2022 4/16/2016-4/15/2024 4/16/2014-4/15/2022 9/01/2019-8/31/2027 8/01/2019-7/31/2027 2/01/2015-1/31/2023 2/01/2015-1/31/2023 2/01/2015-1/31/2023 4/16/2016-4/15/2024 9/01/2021-8/31/2029 9/01/2021-8/31/2029 9/01/2021-8/31/2029 9/01/2021-8/31/2029 9/01/2021-8/31/2029 9/01/2021-8/31/2029 9/01/2021-8/31/2029 11/01/2021-10/31/2029

2021

Figure 7. Judicial Boundaries



Districts (31)	Localities	Districts (31)	Localities
1	Chesapeake	16	Albemarle, Charlottesville, Culpeper, Fluvanna, Goochland, Greene, Louisa,
2 (Circuit)	Virginia Beach, Accomack, Northampton		Madison, Orange
2 (District)	Virginia Beach	17	Arlington, Falls Church
2A (District)	Accomack, Northampton	18	Alexandria
3	Portsmouth	19	Fairfax City, Fairfax County
4	Norfolk	20	Fauquier, Loudoun, Rappahannock
5	Franklin City, Isle of Wight, Southampton, Suffolk	21	Henry, Martinsville, Patrick
6	Brunswick, Emporia, Greensville,	22	Danville, Franklin County, Pittsylvania
0	Hopewell, Prince George, Surry, Sussex	23	Roanoke City, Roanoke County, Salem
7	Newport News	24	Amherst, Bedford City, Bedford County, Campbell, Lynchburg, Nelson
8	Hampton	25	Alleghany, Augusta, Bath, Botetourt,
9	Charles City, Gloucester, James City, King & Queen, King William, Mathews, Middlesex, New Kent, Poquoson, Williamsburg, York	23	Buena Vista, Covington, Craig, Highland, Lexington, Rockbridge, Staunton, Waynesboro
10	Appomattox, Buckingham, Charlotte, Cumberland, Halifax, Lunenburg, Mecklenburg, Prince Edward	26	Clarke, Frederick, Harrisonburg, Page, Rockingham, Shenandoah, Warren, Winchester
11	Amelia, Dinwiddie, Nottoway, Petersburg, Powhatan	27	Bland, Carroll, Floyd, Galax, Giles, Grayson, Montgomery, Pulaski, Radford, Wythe
12	Chesterfield, Colonial Heights	28	Bristol, Smyth, Washington
13	Richmond City	29	Buchanan, Dickenson, Russell, Tazewell
14	Henrico	30	Lee, Norton, Scott, Wise
15	Caroline, Essex, Fredericksburg, Hanover, King George, Lancaster, Northumberland, Richmond County, Spotsylvania, Stafford,	31	Manassas, Manassas Park, Prince William

Supreme Court of Virginia | 2021 State of the Judiciary Report

Westmoreland

Table 6. Circuit Court Judges

First Judicial Circuit

Marjorie T. Arrington Rufus A. Banks, Jr. John W. Brown* Robert G. MacDonald Stephen J. Telfeyan

Second Judicial Circuit

Kevin M. Duffan Steven C. Frucci James Clayton Lewis W. Revell Lewis, III James Clayton Lewis Leslie L. Lilley* Stephen C. Mahan A. Bonwill Shockley 4/01/2020-3/31/2028 2/01/2014-1/31/2022 1/01/2015-12/31/2022 8/01/2019-7/31/2027 1/01/2015-12/31/2022 3/01/2017-2/28/2025 10/01/2018-9/30/2026 3/16/2016-3/15/2024

7/01/2017-6/30/2025

2/01/2018-1/31/2026

2/01/2015-1/31/2023

5/01/2016-4/30/2024

7/01/2018-6/30/2026

5/01/2016-4/30/2024

3/16/2021-3/15/2029

4/01/2019-3/31/2027

Third Judicial Circuit

Joel P. Crowe* Kenneth R. Melvin Johnny E. Morrison Brenda C. Spry

Fourth Judicial Circuit

Michelle J. Atkins John R. Doyle, III Mary Jane Hall Jerrauld C. Jones David W. Lannetti* Everett A. Martin, Jr. Tasha Scott

Fifth Judicial Circuit

Carl Edward Eason, Jr.* Lawson Wayne Farmer Matthew A. Glassman Robert H. Sandwich, Jr.

Sixth Judicial Circuit

Carson E. Saunders, Jr. W. Allan Sharrett William Edward Tomko, III* 7/01/2019-6/30/2027 7/01/2020-6/30/2028 7/01/2017-6/30/2025

Seventh Judicial Circuit

Timothy S. Fisher Tyneka L. D. Flythe Gary A. Mills Christopher R. Papile* Bryant L. Sugg

Eighth Judicial Circuit

Michael A. Gaten* Christopher W. Hutton Bonnie L. Jones

Ninth Judicial Circuit

B. Elliott Bondurant* Richard H. Rizk Jeffrey W. Shaw Holly B. Smith

Tenth Judicial Circuit

Donald Carl Blessing S. Anderson Nelson James William Watson, Jr. Kimberley S. White*

Eleventh Judicial Circuit

 Paul W. Cella*
 7/01/2019-6/30/2027

 Dennis M. Martin, Sr.
 7/01/2015-6/30/2023

 Joseph M. Teefey, Jr.
 1/01/2015-12/31/2022

Twelfth Judicial Circuit

Lynn S. Brice David E. Johnson Steven C. McCallum Jayne Ann Pemberton Edward A. Robbins, Jr.* Frederick G. Rockwell, III

Thirteenth Judicial Circuit

Claire G. Cardwell Bradley B. Cavedo David Eugene Cheek, Sr. Phillip L. Hairston Clarence N. Jenkins, Jr. William R. Marchant* Jacqueline S. McClenney 10/1/2021-9/30/2029 2/01/2019-1/31/2027 7/01/2020-6/30/2028 7/01/2015-6/30/2023 10/01/2014-9/30/2022 1/01/2015-12/31/2022

4/1/2021-3/31/2029

(As of December 31, 2021)

2/01/2014-1/31/2022

7/01/2015-6/30/2023

7/01/2017-6/30/2025

7/01/2018-6/30/2026

9/01/2019-8/31/2027

3/01/2017-2/28/2025

1/01/2015-12/31/2022

7/01/2015-6/30/2023

7/1/2021-6/30/2029

12/01/2014-11/30/2022

12/01/2014-11/30/2022

7/01/2016-6/30/2024

4/16/2019-4/15/2027

2/01/2021-1/31/2029

12/01/2014-11/30/2022

12/01/2014-11/30/2022

12/01/2014-11/30/2022

7/01/2020-6/30/2028

9/1/2021-8/31/2029

5/01/2018-4/30/2026

12/01/2014-11/30/2022

4/1/2021-3/31/2029

2/16/2021-2/15/2029 7/01/2015-6/30/2023 2/01/2017-1/31/2025 3/01/2017-2/28/2025 2/01/2017-1/31/2025

2/01/2017-1/31/2025 12/01/2014-11/30/2022 3/16/2019-3/15/2027 9/1/2021-8/21/2029

2/01/2019-1/31/2027 12/01/2014-11/30/2022

12/01/2014-11/30/2022 7/01/2019-6/30/2027 2/01/2014-1/31/2022

Table 6. Circuit Court Judges (continued)

Fourteenth Judicial Circuit

 Lee A. Harris, Jr.*
 8/01/2014-7/31/2022

 Rondelle D. Herman
 3/16/2021-3/15/2029

 Randall G. Johnson, Jr.
 7/01/2019-6/30/2027

 John Marshall
 7/01/2015-6/30/2023

 Richard S. Wallerstein, Jr.
 7/01/2020-6/30/2028

Fifteenth Judicial Circuit

Sarah L. Deneke* William E. Glover J. Overton Harris Herbert M. Hewitt Patricia Kelly Michael E. Levy R. Michael McKenney Ricardo Rigual James Bruce Strickland Gordon F. Willis Victoria A. B. Willis

7/01/2019-6/30/2027 7/01/2019-6/30/2027 5/01/2016-4/30/2024 12/01/2014-11/30/2022 7/01/2013-6/30/2021 7/01/2013-6/30/2024 7/01/2016-6/30/2024 4/1/2020-3/31/2028 4/01/2015-3/31/2023 12/01/2014-11/30/2022

Sixteenth Judicial Circuit

 Dale B. Durrer
 7/01/2018-6/30/2026

 David B. Franzen
 7/01/2020-6/30/2028

 Cheryl V. Higgins
 4/01/2015-3/31/2023

 Richard E. Moore
 12/01/2014-11/30/2022

 Timothy K. Sanner*
 4/01/2020-3/31/2027

 Claude V. Worrell, Jr.
 7/01/2019-6/30/2027

Seventeenth Judicial Circuit

Louise M. DiMatteo Daniel S. Fiore, II William T. Newman, Jr.* Judith L. Wheat

Eighteenth Judicial Circuit

James C. Clark Lisa Bondareff Kemler* Kathleen M. Uston lit 1/01/2020-12/31/2027 3/01/2021-2/28/2029

4/1/2021-3/31/2029

7/01/2020-6/30/2028

7/01/2020-6/30/2028

3/01/2017-2/28/2025

7/01/2020-6/30/2027

Nineteenth Judicial Circuit

Penney S. Azcarate* Randy I. Bellows David Bernhard Donte L. Bugg Grace Burke Carroll Michael F. Devine Richard E. Gardiner Brett A. Kassabian Thomas P. Mann David A. Oblon Tania M. L. Saylor Stephen C. Shannon Robert J. Smith John M. Tran 7/01/2015-6/30/2023 2/01/2019-1/31/2027 7/01/2017-6/30/2025 3/16/2019-3/15/2027 12/01/2014-11/30/2022 4/01/2018-3/31/2026 2/01/2017-1/31/2025 2/01/2018-1/31/2026 7/01/2018-12/31/2025 7/1/2021-6/30/2029 7/01/2015-6/30/2023 2/01/2016-1/31/2024 7/01/2021-6/30/2029

Twentieth Judicial Circuit

7/01/2019-6/30/2027
7/01/2015-6/30/2023
12/01/2014-11/30/2022
11/01/2019-10/31/2027
2/01/2014-1/31/2022

Twenty-first Judicial Circuit

Marcus A. Brinks	5/01/2019-4/30/2027
G. Carter Greer*	3/01/2021-2/28/2029
David V. Williams	3/01/2014-2/28/2022

Twenty-second Judicial Circuit

Timothy W. Allen	4/1/2021-3/31/2029
Joseph W. Milam, Jr.	2/01/2017-1/31/2025
Stacey W. Moreau	7/01/2020-6/30/2028
James J. Reynolds*	7/01/2021-6/30/2029

Twenty-third Judicial Circuit

29
24
26
25
28

Twenty-fourth Judicial Circuit

 John T. Čook
 6/01/2016-5/31/2024

 Michael R. Doucette
 5/01/2020-4/30/2028

 Michael T. Garrett*
 7/01/2015-6/30/2023

 James W. Updike, Jr.
 4/01/2014-3/31/2022

 James F. Watson
 7/01/2019-6/30/2027

 F. Patrick Yeatts
 7/01/2019-6/30/2027

Twenty-fifth Judicial Circuit

Joel R. Branscom	2/01/2018-1/31/2026
Paul A. Dryer	4/01/2019-3/31/2027
W. Chapman Goodwin*	2/01/2017-1/31/2025
Anne M. Reed	7/01/2020-6/30/2028
Christopher B. Russell	7/01/2020-3/31/2028
Edward K. Stein	7/01/2019-6/30/2027

Twenty-sixth Judicial Circuit

Bruce D. Albertson	7/01/2021-6/30/2029
Kevin C. Black	5/01/2019-4/30/2027
William W. Eldridge IV	5/01/2020-4/30/2028
Alexander R. Iden	7/01/2015-6/30/2023
Brian M. Madden	9/01/2019-8/31/2027
Clark Andrew Ritchie*	12/01/2014-11/30/2022
William W. Sharp	7/01/2019-6/30/2027
Thomas J. Wilson, IV	5/01/2016-4/30/2024

Table 6. Circuit Court Judges (continued)

Twenty-seventh Judicial Circuit

Bradley W. Finch*		
Kenneth M. Fleenor, Jr.		
Brett L. Geisler		
H. Lee Harrell		
Josiah T. Showalter, Jr.		
Robert M. D. Turk		

12/01/2014-11/30/2022 7/01/2020-6/30/2028 4/01/2019-3/31/2027 7/01/2015-6/30/2023 4/01/2014-3/31/2022 7/01/2016-6/30/2024

Twenty-eighth Judicial Circuit

Sage B. Johnson C. Randall Lowe Frederick A. Rowlett Deanis L. Simmons* 7/01/2020-6/30/2028 2/01/2017-1/31/2025 7/01/2019-6/30/2027 7/01/2013-6/30/2021

Twenty-ninth Judicial Circuit

Jack S. Hurley, Jr. Patrick R. Johnson Michael Lee Moore Richard C. Patterson Brian K. Patton* 2/01/2013-1/31/2021 5/01/2016-4/30/2024 4/01/2018-3/31/2026 12/01/2014-11/30/2022 7/01/2018-6/30/2026

Thirtieth Judicial Circuit

Ronald Kelley Elkins	8/03/2020-8/02/2028
Jeffrey Hamilton	12/01/2014-11/30/2022
John C. Kilgore*	7/01/2019-6/30/2027
Tammy S. McElyea	4/01/2013-3/31/2021

Thirty-first Judicial Circuit

Angela Lemmon Horan	7/01/2019-6/30/2027
Tracy Calvin Hudson	7/01/2015-6/30/2023
Kimberly A. Irving*	7/01/2015-6/30/2023
Petula C. Metzler	5/1/2021-4/30/2029
Carroll A. Weimer, Jr.	7/01/2013-6/30/2021
James A. Willett	4/01/2018-3/31/2026

Authorized Judges: 170 Judges: 167

Note: "Authorized Judges" refers to the maximum number of judges stated in Virginia Code § 17.1-507 as of July 1, 2021.

Table 6. Circuit Court Judges (continued)

Circuit Court Judges Leaving the Bench in 2021

	Circuit	
Honorable Glenn Randall Croshaw	2	Died May 15, 2021
Honorable Joseph A. Migliozzi Jr.	4	Retired November 30, 2021
Honorable Charles Peter Tench	7	Retired January 31, 2021
Honorable Michael E. McGinty	9	Retired June 30, 2021
Honorable Frederick G. Rockwell III	12	Retired December 31, 2021
Honorable Beverly W. Snukals	13	Retired July 31, 2021
Honorable Joi Jeter Taylor	13	Retired January 31, 2021
Honorable James Stephen Yoffy	14	Retired January 31, 2021
Honorable Bruce D. White	19	Retired June 30, 2021
Honorable Clyde H Perdue Jr.	22	Resigned January 8, 2021
Honorable Steven S. Smith	31	Retired April 30, 2021

Circuit Court Judges Taking the Bench in 2021

	Circuit	
Honorable Robert G. MacDonald	1	Effective March 16, 2021
Honorable Brenda C. Spry	3	Effective February 16, 2021
Honorable Tyneka L. D. Flythe	7	Effective April 1, 2021
Honorable Claire G. Cardwell	13	Effective October 1, 2021
Honorable Jacqueline S. McClenney	13	Effective April 1, 2021
Honorable Rondelle D. Herman	14	Effective March 16, 2021
Honorable Kathleen M. Uston	18	Effective April 1, 2021
Honorable Tania M. L. Saylor	19	Effective July 1, 2021
Honorable Timothy W. Allen	22	Effective April 1, 2021
Honorable Petula C. Metzler	31	Effective May 1, 2021

Table 7. District Court Judges: General District

First Judicial District

 Linda L. Bryant
 3/16/2021-3/15/2027

 Erin L. Evans*
 4/01/2019-3/31/2025

 Michael R. Katchmark
 7/01/2018-6/30/2024

 Tanya L. Lomax
 4/1/2021-3/31/2027

Second Judicial District

Afshin Farashahi Elizabeth S. Foster Vivian F. Henderson Salvatore R. Iaquinto Daniel Roger Lahne* Sandra S. Menago Paul David Merullo 4/01/2020-3/31/2026 2/01/2020-1/31/2026 2/01/2021-1/31/2027 2/01/2020-1/31/2026 7/01/2018-6/30/2024 5/01/2020-4/30/2025 12/01/2020-11/30/2026

Second-A Judicial District

Third Judicial District

Roxie O. Holder*		
Douglas B. Ottinger		

Fourth Judicial District

Joan E. Mahoney Robert B. Rigney* Michael Charles Rosenblum Tameeka M. Williams 2/01/2020-1/31/2026 7/01/2019-6/30/2025 12/01/2020-11/30/2026 4/1/2021-3/31/2027

7/01/2017-6/30/2023

7/01/2019-6/30/2025

4/1/2021-3/31/2027

10/01/2018-9/30/2024

2/01/2016-1/31/2022

Fifth Judicial District

Alfred W. Bates, III* Nicole A. Belote Helivi L. Holland

Sixth Judicial District

C. Ridley Bain Bruce A. Clark, Jr.* Elbert D. Mumphery Lyndia P. Ramsey H. Lee Townsend, III 2/01/2019-1/31/2025 7/01/2018-6/30/2024 7/01/2019-6/30/2025 4/01/2020-3/31/2026 12/01/2020-11/30/2026

Seventh Judicial District

Matthew Woodrow Hoffman* Charisse M. Mullen Robert G. Saunders Michael S. Stein 2/01/2017-1/31/2023 4/1/2021-3/31/2027 7/01/2019-6/30/2025 7/01/2021-6/30/2027

Eighth Judicial District

Selena Stellute Glenn* Tonya Henderson-Stith Corry N. Smith 7/01/2018-6/30/2024 5/01/2021-4/30/2027 7/01/2017-6/30/2023

Ninth Judicial District

Joshua P. DeFord	11/1/2021-10/31/2027
Stephen Ashton Hudgins*	2/01/2019-1/31/2025
Stephanie M. Revere	12/1/2020-11/30/2026

Tenth Judicial District

 Jody H. Fariss
 6/01/2019-5/31/2025

 Darrel W. Puckett
 6/01/2019-5/31/2025

 Calvin S. Spencer, Jr.*
 4/16/2019-4/15/2025

Eleventh Judicial District

Kenneth A. Blalock	12/01/2020-11/30/2026
Ray P. Lupold, III*	2/01/2020-1/31/2026
Thomas Stark, IV	5/01/2019-4/30/2025

Twelfth Judicial District

 Curtis M. Hairston, Jr.
 10/1/2021-9/30/2027

 Keith Nelson Hurley
 7/01/2019-6/30/2025

 Matthew Donald Nelson*
 12/01/2020-11/30/2026

 James J. O'Connell, III
 7/01/2017-6/30/2023

 Thomas L. Vaughn
 7/01/2018-6/30/2024

Thirteenth Judicial District

 Lawrence B. Cann, III
 7/01/2019-6/30/2025

 Devika E. Davis
 6/1/2021-5/31/2027

 David M. Hicks*
 7/01/2021-6/30/2027

 Mansi J. Shah
 11/18/2021-2/11/2027

 Tracy W. J. Thorne-Begland
 2/01/2019-1/31/2025

Fourteenth Judicial District

 Thomas O. Bondurant, Jr.
 2/01/2017-1/31/2023

 Lauren A. Caudil
 6/01/2019-5/31/2025

 George Barton Chucker
 7/01/2019-6/30/2025

 B. Craig Dunkum
 7/01/2021-6/30/2027

 John K. Honey, Jr.*
 11/01/2021-10/31/2027

Fifteenth Judicial District

 David B. Caddell, Jr.
 7/01/2016-6/30/2022

 Hugh S. Campbell
 7/01/2019-6/30/2025

 John S. Martin*
 7/01/2016-6/30/2022

 Richard T. McGrath
 7/01/2016-6/30/2022

 Angela M. O'Connor
 7/01/2019-6/30/2025

 Robert Eric Reibach
 12/01/2020-11/30/2026

 Jane M. Reynolds
 4/16/2021-4/15/2027

Sixteenth Judicial District

 Theresa W. Carter
 7/01/2018-6/30/2024

 Matthew J. Quatrara
 6/01/2019-5/31/2025

 Kenneth Andrew Sneathern
 5/01/2020-4/30/2026

 Claiborne H. Stokes, Jr.*
 7/01/2016-6/30/2022

Table 7. District Court Judges: General District (continued)

Seventeenth Judicial District

Daniel Tomas Lopez	7/01/2019-6/30/2025
R. Frances O'Brien	7/01/2019-6/30/2025
Jason S. Rucker*	3/16/2019-3/15/2025

Eighteenth Judicial District

 Donald M. Haddock, Jr.*
 5/01/2020-4/30/2026

 Sonya L. Sacks
 4/01/2020-3/31/2026

Nineteenth Judicial District

Harry Michael Cantrell
Manuel A. Capsalis
Michael Joseph Cassidy
Susan Friedlander Earman
Michael Joshua Lindner
Lisa A. Mayne*
William J. Minor, Jr.
Gary H. Moliken
Mitchell I. Mutnick
Mark C. Simmons
Tina L. Snee
Susan J. Stoney

7/01/2016-6/30/2022 7/01/2015-6/30/2021 2/01/2017-1/31/2023 7/01/2019-6/30/2025 7/01/2015-6/30/2021 10/01/2018-9/30/2024 4/01/2015-3/31/2021 5/1/2021-4/30/2022 4/01/2018-3/31/2024 7/01/2015-6/30/2021 2/01/2017-1/31/2023

Twentieth Judicial District

Jessica H. Foster Matthew Parke Snow Lorrie Ann Sinclair Taylor Deborah C. Welsh* 7/1/2021-6/30/2027 5/01/2020-4/30/2026 4/01/2020-3/31/2026 7/01/2019-6/30/2024

Twenty-first Judicial District

James R. McGarry* 5/01/2019-4/30/2025 Joan Ziglar 7/01/2019-6/30/2025

Twenty-second Judicial District

Robert L Adams, Jr. George A. Jones, Jr.*

Twenty-third Judicial District

Francis W. Burkart, III Scott R. Geddes Thomas W. Roe, Jr. Jacqueline F. Ward Talevi* 11/01/2020-10/31/2026 2/01/2017-1/31/2023 7/01/2016-6/30/2022 2/01/2015-1/31/2021

1/01/2015-12/31/2021

4/01/2018-3/31/2024

Twenty-fourth Judicial District

Sam D. Eggleston, III* Randy C. Krantz Stephanie S. Maddox 7/01/2018-6/30/2024 7/01/2016-6/30/2022 7/01/2021-6/30/2027

Twenty-fifth Judicial District

Christopher M. Billias	4/01/2019-3/31/2025
William Harrison Cleaveland*	2/01/2019-1/31/2025
Robin J. Mayer	5/01/2020-4/30/2026
Rupen R. Shah	2/01/2017-1/31/2023

Twenty-sixth Judicial District

Mary Louise Costello Daniel John Stanley Hart, Jr.* W. Dale Houff Amy B. Tisinger 6/01/2020-5/31/2026 12/01/2020-11/30/2026 4/16/2018-4/15/2024 7/01/2021-6/30/2027

Twenty-seventh Judicial District

J. D. Bolt	7/01/2018-6/30/2024
Erin J. DeHart	7/01/2021-6/30/2027
Randal J. Duncan	5/01/2016-4/30/2022
Gerald E. Mabe II	7/01/2018-6/30/2024
Gino W. Williams*	4/01/2021-3/31/2027

Twenty-eighth Judicial District

 Robert L. Hobbs
 9/16/2021-9/15/2027

 Travis B. Lee
 7/01/2019-6/30/2025

 Eric R. Thiessen*
 7/01/2019-6/30/2025

Twenty-ninth Judicial District

Henry A. Barringer	7/01/2019-6/30/2025
George Robert Brittain, II*	12/01/2020-11/30/2026

Thirtieth Judicial District

Shawn L Hines*	1/01/2015-12/31/2021
Andrew L. Johnson	8/03/2020-8/02/2026

Thirty-first Judicial District

Robert P. Coleman*	7/01/2021-6/30/2027
Wallace Semeon Covington, III	12/01/2020-1/30/2026
William E. Jarvis	11/01/2018-10/31/2024
Che Christopher Rogers	5/1/2021-4/30/2027
Turkessa B. Rollins	7/01/2019-6/30/2025

Authorized Judges: 131 Judges: 125

Note: "Authorized Judges" refers to the maximum number of judges stated in Virginia Code § 16.1-69.6:1 as of July 1, 2021.

Table 7. District Court Judges: Juvenile and Domestic Relations District Court

First Judicial District

 Lori Beth Galbraith
 7/01/2019-6/30/2025

 Andrew D. Kubovcik
 7/01/2019-6/30/2025

 David J. Whitted*
 7/01/2018-6/30/2024

 Larry D. Willis, Sr.
 5/01/2017-4/30/2023

Second Judicial District

Adrianne L. Bennett Deborah V. Bryan Tanya Bullock Cheshire l'Anson Eveleigh Philip C Hollowell* Timothy J. Quick 4/16/2020-4/15/2026 5/01/2016-4/30/2022 7/01/2018-6/30/2024 7/01/2019-6/30/2025 12/01/2020-11/30/2026 4/01/2019-3/31/2025

Second-A Judicial District

Cela J. Burge*

4/16/2020-4/15/2026

Third Judicial District

Diane P. Griffin*	7/01/2018-6/30/2024
Bryan K. Meals	7/01/2017-6/30/2023
Alotha C. Willis	2/16/2019-2/15/2025

Fourth Judicial District

M. Randolph Carlson, II Lauri D. Hogge Devon R. Paige* Lyn M. Simmons Robert McLanahan Smith III 1/01/2017-12/31/2023 4/01/2019-3/31/2025 7/01/2019-6/30/2025 7/01/2015-6/30/2021 7/01/2018-6/30/2024

7/01/2017-6/30/2023

7/01/2016-6/30/2022

7/01/2019-6/30/2025

7/01/2019-6/30/2025

6/01/2015-5/31/2021

Fifth Judicial District

Stan D. Clark James E. Wiser*

Sixth Judicial District

Christopher B. Ackerman Wallace W. Brittle, Jr. Jacqueline R. Waymack*

Seventh Judicial District

Kimberly Anne Kurkjian Shawn W. Overby Rebecca M. Robinson Jeffrey C. Rountree* 8/1/2021-7/31/2027/2027 4/16/2021-4/15/2027 4/16/2019-4/15/2025 7/01/2019-6/30/2025

Eighth Judicial District

Gregory C. Bane Jay Edward Dugger* Robert B. Wilson, V 7/01/2019-6/30/2025 7/01/2019-6/30/2025 4/01/2019-3/31/2025

Ninth Judicial District

7/01/2018-6/30/2024
7/01/2018-6/30/2024
7/1/2021-6/30/2027
4/1/2021-3/31/2027

Tenth Judicial District

Marvin H. Dunkum, Jr.*	4/01/2016-3/31/2022
Nora J. Miller	7/01/2016-6/30/2022
Robert H. Morrison	2/01/2019-1/31/2025

Eleventh Judicial District

Phillip T. DiStanislao*	2/01/2019-1/31/2025
Theresa J. Royall	7/01/2019-6/30/2025
Cheryl J. Wilson	7/01/2020-6/30/2026

Twelfth Judicial District

D. Gregory Carr	2/01/2016-1/31/2022
Vanessa L Jones*	1/01/2021-12/31/2027
Scott David Landry	12/01/2020-11/30/2026
M. Duncan Minton, Jr.	3/01/2017-2/28/2023
J. David Rigler	7/01/2018-6/30/2024
Travis R. Williams	10/1/2021-9/30/27

Thirteenth Judicial District

025
026
025
022
024

Fourteenth Judicial District

Linda Lambert Anderson	5/01/2020-4/30/2026
Margaret W. Deglau*	7/01/2018-6/30/2024
Sharon Gregory Jacobs	7/01/2019-6/30/2025
Stacy E. Lee	5/1/2021-4/30/2027
Stuart L. Williams, Jr.	5/01/2016-4/30/2022

Fifteenth Judicial District

John E. Franklin	7/01/2015-6/30/2021
Shannon O. Hoehl	7/01/2017-6/30/2023
Julian W. Johnson	4/01/2017-3/31/2023
Marcel D. Jones	5/16/2020-5/15/2026
William L. Lewis	7/01/2016-6/30/2022
Andrea M. Stewart	7/01/2015-6/30/2021
Georgia K. Sutton*	2/01/2020-1/31/2026
Frank G Uvanni	7/01/2015-6/30/2021
Joseph A. Vance, IV	7/01/2019-6/30/2025

Table 7. District Court Judges: Juvenile and Domestic Relations District Court (continued)

Sixteenth Judicial District

David M Barredo	12/01/2020-11/30/2026
Gilbert H. Berger	7/01/2019-6/30/2025
Barbara G. Lowe	7/01/2019-6/30/2025
Ronald L. Morris	2/01/2018-1/31/2024
Frank W. Somerville	7/01/2018-6/30/2024
Deborah S. Tinsley*	12/01/2020-11/30/2026

Seventeenth Judicial District

Robin L. Robb*	7/01/2016-6/30/2022
George D. Varoutsos	3/16/2016-3/15/2022

Eighteenth Judicial District

Thomas Kevin Cullen	4/01/2020-3/31/2026
Constance H. Frogale*	4/01/2017-3/31/2023

Nineteenth Judicial District

Maha-Rebekah Ramos Abejuela	7/01/2019-6/30/2025
Melissa S. Cardoce	4/1/2021-3/31/2027
Gayl Branum Carr	8/01/2018-8/31/2024
Glenn L. Clayton, ll	10/01/2018-9/30/2024
Kimberly J. Daniel	7/01/2019-6/30/2025
Jonathan D. Frieden	7/01/2019-6/30/2025
Todd G. Petit	7/01/2016-6/30/2022
Thomas P. Sotelo*	2/01/2021-1/31/2027
Melinda L. VanLowe	4/01/2021-3/31/2027

Twentieth Judicial District

 Pamela L. Brooks*
 7/01/2017-6/30/2023

 Melissa N. Cupp
 7/01/2017-6/30/2023

 Avelina S. Jacob
 2/10/2019-2/09/2025

Twenty-first Judicial District

 Kimberly R. Belongia
 7/01/2019-6/30/2025

 Susan N. Deatherage*
 5/01/2019-4/30/2025

Twenty-second Judicial District

Deanna Perdue Stone Brian H. Turpin Dale M. Wiley 4/1/2021-3/31/2027 7/01/2018-6/30/2024 7/01/2016-6/30/2022

Twenty-third Judicial District

 Leisa K. Ciaffone
 7/01/2019-6/30/2025

 Heather P. Ferguson
 4/01/2021-3/31/2027

 Melissa W. Friedman
 2/01/2021-1/31/2027

 Hilary D. Griffith*
 7/01/2021-6/30/2027

 Frank W. Rogers, III
 1/01/2021-1/31/2026

Twenty-fourth Judicial District

Jeffrey P. Bennett Brooke Willse Gaddy* Robert Louis Harrison, Jr. Stephanie Mutter-Ayers H. Cary Payne Jennifer E. Stille 7/01/2021-6/30/2027 7/01/2018-6/30/2024 2/01/2016-1/31/2022 7/01/2019-6/30/2025 7/01/2018-6/30/2024 7/01/2019-6/30/2025

Twenty-fifth Judicial District

Robert C. Hagan, Jr.	6/1/2021-5/30/2026
Linda Schorsch Jones	12/01/2020-11/30/2026
Susan B. Read	7/01/2019-6/30/2025
Correy R. Smith*	7/01/2016-6/30/2022
Paul A. Tucker	7/01/2017-6/30/2023

Twenty-sixth Judicial District

Kimberly Marion Athey	12/01/2020-11/30/2026
Anthony Wayne Bailey	12/01/2020-11/30/2026
Elizabeth Kellas Burton	5/01/2016-4/30/2022
Rachel E. Figura	5/01/2019-4/30/2025
Daryl L. Funk	7/01/2019-6/30/2025
Chad A. Logan	7/01/2019-6/30/2025
Hugh David O'Donnell*	4/01/2021-3/31/2027

Twenty-seventh Judicial District

H. Lee Chitwood*2/01/2018-1/31/2024Monica D. Cox7/01/2018-6/30/2024Bradley G Dalton12/01/2020-11/30/2026Stephanie Murray Shortt12/01/2020-11/30/2026Robert C. Viar, Jr.5/01/2021-4/30/2027

Twenty-eighth Judicial District

Richard S. Buddington, Jr.	7/01/2018-6/30/2024
Joseph B. Lyle*	7/01/2021-6/30/2027
Florence A. Powell	2/01/2020-1/31/2026

Twenty-ninth Judicial District

Michael J. Bush	4/01/2021-3/31/2027
Martha P. Ketron	2/01/2021-1/31/2027
Laura F. O'Quinn*	7/01/2016-6/30/2022

Thirtieth Judicial District

Kimberly M. Jenkins	7/01/2019-6/30/2025
Marcus F. McClung*	7/01/2018-6/30/2024
Elizabeth S. Wills	2/01/2019-1/31/2025

Thirty-first Judicial District

D. Scott Bailey*	
Lisa Michelle Baird	
Carlos Javier Flores Laboy	
Jacqueline W. Lucas	
H. Jan Roltsch-Anoll	

2/01/2016-1/31/2022 7/01/2019-6/30/2025 6/01/2020-5/31/2026 7/01/2020-6/30/2026 12/01/2020-11/30/2026

Authorized Judges: 135 Judges: 134

Note: "Authorized Judges" refers to the maximum number of judges stated in Virginia Code § 16.1-69.6:1 as of July 1, 2021.

Table 7. District Court Judges

District Judges Leaving the Bench in 2021

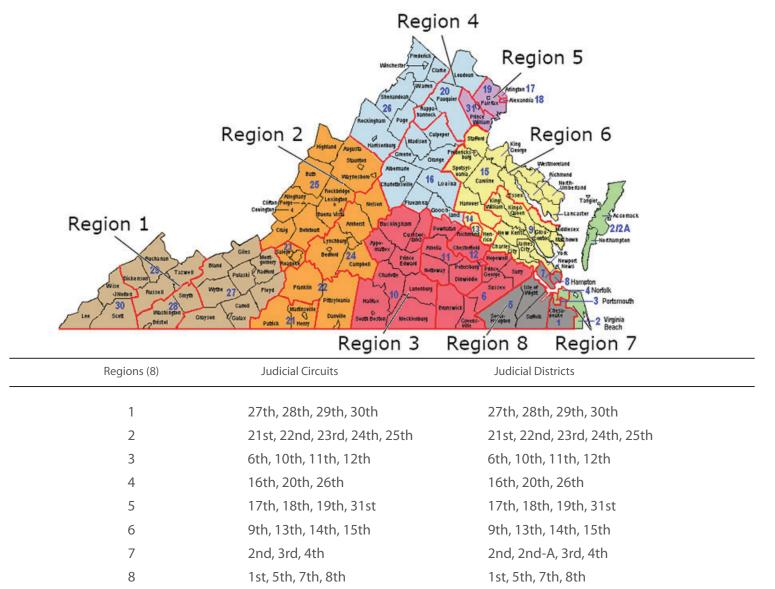
	District	
Honorable Phil J. Infantino	1	Retired March 31, 2021
Honorable Robert G. MacDonald	1	Elected to Circuit Court March 16, 2021
Honorable Joseph C. Lindsey	4	Voluntary Separation February 12, 2021
Honorable Joseph C. Lindsey	4	End Pro Tem Appointment September 1, 2021
Honorable Bruce A. Wilcox	4	Retired March 31, 2021
Honorable Warren Parker Councill	5	Retired January 31, 2021
Honorable Thomas W. Carpenter	7	Retired July 31, 2021
Honorable Tyneka L. D. Flythe	7	Elected to Circuit Court April 1, 2021
Honorable Judith Anne Kline	7	Retired March 31, 2021
Honorable George C. Fairbanks IV	9	Retired January 31, 2021
Honorable Colleen K. Killilea	9	Retired October 31, 2021
Honorable Pamela O'Berry	12	Not Re-Elected March 31, 2021
Honorable Claire G. Cardwell	13	Elected to Circuit Court October 1, 2021
Honorable Jacqueline S. McClenney	13	Elected to Circuit Court April 1, 2021
Honorable Rondelle D. Herman	14	Elected to Circuit Court March 16, 2021
Honorable George D. Varoutsos	17	Retired December 31, 2021
Honorable Michael Joseph Cassidy	19	Retired December 31, 2021
Honorable Janine M. Saxe	19	Retired January 31, 2021
Honorable Timothy W. Allen	22	Elected to Circuit Court April 1, 2021
Honorable John Weber III	23	Voluntary Separation February 4, 2021
Honorable Laura L. Dascher	25	Retired February 28, 2021
Honorable Christopher E. Collins	26	Voluntary Separation February 12, 2021
Honorable Christopher E. Collins	26	End Pro Tem Appointment September 1, 2021
Honorable Victor Blake McKinney	28	Retired July 31, 2021
Honorable Petula C. Metzler	31	Elected to Circuit Court May 1, 2021
Honorable Patrick A. Robbins	32	End Pro Tem Appointment September 1, 2021

Table 7. District Court Judges

District Judges Taking the Bench in 2021

	District	
Honorable Linda L. Bryant	1	Effective March 16, 2021
Honorable Tanya L. Lomax	1	Effective April 1, 2021
Honorable Christopher E. Collins	4	Effective March 2, 2021
Honorable Joseph C. Lindsey	4	Effective March 2, 2021
Honorable Tameeka M. Williams	4	Effective April 1, 2021
Honorable Helivi L. Holland	5	Effective April 1, 2021
Honorable Kimberly Anne Kurkjian	7	Effective August 1, 2021
Honorable Charisse M. Mullen	7	Effective April 1, 2021
Honorable Shawn W. Overbey	7	Effective April 16, 2021
Honorable Joshua P. DeFord	9	Effective November 1, 2021
Honorable Mara M. Matthews	9	Effective July 1, 2021
Honorable Brian J. Smalls	9	Effective April 1, 2021
Honorable Curtis M. Hairston Jr.	12	Effective October 1, 2021
Honorable Travis R. Williams	12	Effective October 1, 2021
Honorable Devika E. Davis	13	Effective June 1, 2021
Honorable Stacy E. Lee	14	Effective May 1, 2021
Honorable Jane M. Reynolds	15	Effective April 16, 2021
Honorable Melissa S. Cardoce	19	Effective April 1, 2021
Honorable Gary H. Moliken	19	Effective May 1, 2021
Honorable Melinda L. VanLowe	19	Effective April 1, 2021
Honorable Jessica H. Foster	20	Effective July 1, 2021
Honorable Deanna Perdue Stone	22	Effective April 1, 2021
Honorable Heather P. Ferguson	23	Effective April 1, 2021
Honorable Robert C. Hagan Jr.	25	Effective June 1, 2021
Honorable Robert L. Hobbs	28	Effective September 16, 2021
Honorable Patrick A. Robbins	32	Effective April 15, 2021

Figure 8: Magistrate Regions



Magistrates provide an independent, unbiased review of criminal complaints brought to the office by police officers or the general public. Their duties include issuing various types of processes such as arrest warrants, summonses, emergency protective orders, search warrants, subpoenas, mental health orders, and emergency medical orders. Magistrates conduct bond hearings to determine bail in instances in which an individual is arrested and accept prepayments for traffic infractions and minor misdemeanors. Magistrates also serve as hearing officers for tax setoff hearings.

Table 8: Magistrates

REGION ONE

Twenty-seventh Judicial Circuit/District

Tessa Marie Bush Elizabeth Logan Chitwood **Crystal Dawn Cultice Charles Warren Davis** Karen Sue Garnand Ashlev Aust Johnson Tiffany Overfelt Keffer **Robert Harrison Keller** Susan Flaine Kinser Jeffrey Lamar Kyle Dane E. M. Little Jill M. Long* Christopher Steven McCraw Jack D. Meredith Steven D. Mullins Thomas Neil Osborne Everett G. Puckett Mary Lou Stewart Freddie Lee Sweet, Jr. Michele L. Thompson Jeremy F. West Christina Kendrick Whitlock

Twenty-eighth Judicial Circuit/District

Jackson Leroy Case Sandra Mae Case Amanda L. Davis Joshua W. Fuller Tamala Hess Gillespie Mary Johanna Hanzlik* Thomas A. Hess David Matthew Morangello Christa Hope Roach Eddie H. Stiltner

Twenty-ninth Judicial Circuit/District

Alan Dale Cash Albert Wayne Hagy Jean Renee Heatley Kevin T. McGlothlin Carolyn Sue Mullins Elizabeth Lynn Snead-Combs

Thirtieth Judicial Circuit/District

Sandy L. Bailey Evan Mackenzie Baker Tiffany Jean Castle Andrew Curtis Gardner Andrew Timothy Goodfellow John Thadieu Harris, III Anel Mullins McGraw Hurd Murphy Andrew Mullins Jonathan Wayne Robbins* Christie D. Robinson Travis Shane Russell Jarrad Tyler Smith Samantha Bowen Smith Janice Susan Sturgill

REGION TWO Twenty-first Judicial Circuit/District

Bonnie R. Bowman Cynthia Lynn Corns Shannon Cauley D'Albero Deborah L. Hall Ann M. S. Hylton* Courtney Denise Reid Larry Joe Robinett, II

Twenty-second Judicial Circuit/District

Joseph Allan Blair Joyce Williamson Crews^{*} Frances Marie Dasko Justin Heath Hatcher Caroline E. Jones Janice Miller Nascimento Sherri L. Oliver Lea Pilson Jennifer Beth Ross Cynthia Mae Stevens Joshua Behner Twiggs

Twenty-third Judicial Circuit/District

Harry Allan Bither Jamie Kiser Capaldo Jacquelyn Christine Carlotta Lee Carter Edwards-Davis Rasheedah Denise Hamidullah Aimee Roebke Lucas

Table 8: Magistrates (continued)

REGION TWO (continued) Twenty-third Judicial Circuit/District (continued)

Stephen Daniel Poff* Allen W. Secrist Mathew R. Spangler Jason Robert Walsh Robert L. Warren Carolyn A. Watson Cynthia Lee Woods

Twenty-fourth Judicial Circuit/District

Daniel R. Baker Jacob W. Clark Jack William Creasy Brittany Abbott Davis Jonathan L. Davison Sharon K. Fimer Maliki JaQuan Fleshman **Robert Thomas Flynn** Kang Hwan Lee Savannah Paige Mann Andrew John Michael* Bethanie A. Mickles Melissa Lowry Nelson James Lawrence Oyster Patricia Washington Parrish Elbert Dewayne Sprinkle

Twenty-fifth Judicial Circuit/District

Joy A. Dudley Denise Schock Friski Dennis Lee Kier Kathleen Marie Lee Jaime M. Long Allison Kelly McCray Judith Owens Kimberly Fleshman Raether Charles Glisson Smith Eric Douglas Stephenson Carl J.M. Tate Lance Alvah Vest Robyn Renee Wilhelm*

REGION THREE Sixth Judicial Circuit/District

Thomas William Anderson* Janet A. Blankenship David Lewis Blount Amelia Owens Covington Nicole Leigh Elsesser David K. Hoque Bradley Taylor Mead Thweatte G. Ozlin Michael Lionel Stith Deborah H. Wilson Robert Cochran Wrenn, Jr.

Tenth Judicial Circuit/District

Lydia G. Amos Jonathan Clyde Davis John Anthony Ellis David Brian Hawks, Jr. Qiana Chenae Jones-Payne Robert Christopher Mason John Kenneth Pitts Christopher Alexander Salerno* Anna Dishman Sargent Katie Jane Wallace Michael Allen Wilson

Eleventh Judicial Circuit/District

Jennifer Elizabeth Chapman* Chyrel Cutler Paul Akers Gregory, Jr. Kei'Andra Nicole Harris Stephen Robert Ledger Christopher Robert May Stella M. Seaborne Richard Wallace Stevenson

Twelfth Judicial Circuit/District

Claire Frances Bonilla Herell W. Carneal, Jr. Daniel John Holser* Daniel Lawrence Holt Bryan J. Hrbacek Vicki Denise Jackson-Wade Haywood Emerson James, Jr. Claudia Antoinette Lawson Janai Victoria Lewis William Thomas Murray, II Jewell Houchens Sayles Andrew Martin Towery Michael Scott Znotens

Table 8: Magistrates (continued)

REGION FOUR

Sixteenth Judicial Circuit/District

Nathan William Beisel Ashley Nicole Burruss Avnel Alair Coates* Mary Jane Connelly Alma Dorothy Fulton Kaitlin Marie Keat Heidi Elizabeth Laraway Patricia Robertson Last **Richard Allen Lillard** Louis P. Mascola David A. Pennington George Stephen Pisano Jessica Lynne Pomerleau Michelle Jovan Scott LaShonda Yvette Tatum Nick A. Williford

Twentieth Judicial Circuit/District

Ruben Atadero Lawrence Conneen Victoria Catherine Dronsick Robert Alex Franchok, Jr. Seth Ian Howard* Louis E. Kroiz Rhonda Marie Mathis Charles Kenneth Moss Thomas Anthony Quinn William Joseph Waller, Jr.

Twenty-sixth Judicial Circuit/District

Dena Louise Anderson Anita Beth Baldock Stephanie Elizabeth Cool-Danner Nicholas Taylor Hager Carrie Coffelt Hodges James Alan Koblish Leah Louise Lorenz Monica Lynne Martin* Alexander James Neff Christopher W. Peer Michael Joseph Plecnik Sean Douglas Rankin Nettie Arthur Rogers Phyllis Armentrout Wong

REGION FIVE

Seventeenth Judicial Circuit/District

Bruce Charles Adam* Allison Arnold Vern F. Best Jason Matthew Brayton-Lewis Duha Mongy El-Quesny Paul Wilkes Koshetar John David Kuntz Benjamin Allen Plummer George L. Yaksick, Jr.

Eighteenth Judicial Circuit/District

Sarah Catherine Blair-Whitfield Kristi Malei Caturano Jon Scott Graft Steven Alexander Long Stephanie Yvette Lopez Caitlin Ventry-Marie Peterson-Woolard Daniel Howard Sachs Adam Dominic Willard*

Nineteenth Judicial Circuit/District

Karen Olowin Ampeh Dennis E. Brown Christopher D. Burns Bradley G. Doane Alyssa D. Emery* Katherine Finn Felgenhauer Victor Louis Fichman Dina Centifanti Gledhill Thomas William Gow Sylvia Youngsil Hong Marla G. McCormick Taylor Anne Meek **Richard Michael Miller** Jesse Michael Mitchell Kimberly A. Reavey Camden Rae Roberts William Adser Schwennesen Robert Eric Sherfv Andrea Brooke Sirianni Justin Michael Wieneke Kevin L. Wiggs Taylor Elizabeth Wise

Table 8: Magistrates (continued)

Thirty-first Judicial Circuit/District

Patrick Neal Bradner Lance Casev Jennifer Ashlev Christie Clinton C. Cohen Tara L. Crum Katie Lauren Deal David James Fox Jonathan Kirk Heath Kaaren Kay Jurack Devan Lee Kirk* Sarah Victoria Millson James Avery Ortte Scott Lawrence Scher Sandra Rae Sylvester Brian Gilbert Troxler Candra Ann Walker

REGION SIX Ninth Judicial Circuit/District

Zachary R. Allentuck James Alan Beall Jessica Eva Marjorie Bolton Shannon Tiesha Bond Heather Dawn Farr Nicholas Brett Finch Simon James Gemerek James Bradley Gochenour Jack Douglas Howell Dominick Rocco Littman Deborah Anne Lott Rana Nicole Clegg Navarrete* Suzette M. Sapp

Thirteenth Judicial Circuit/District

Susan Ashley Austin Pierpoint Stewart Christopher Ball Martesha M. Bishop Dru Steven Letourneau Teresa Kannan McRoberts Jennifer Lee Meyer Susannah Lee Myers Tony Sylvester Tate Gary Michael Wooldridge*

Fourteenth Judicial Circuit/District

Marsalis Devin Banks Micah Shawn Blankenship* Tekia Shantelle Cooper April Michelle Dixon Cliff Montgomery Goodwin Robert Glenn Hearns Christopher Isaac Lee Colleen Hazard Maxwell Sara E. Munoz Kaylee Nicole Schroeder Charles Franklin Seal, III Frank Henry Wilson, Jr. Jeffrey Brian Znotens

Fifteenth Judicial Circuit/District

James Jeffrey Benisek Hansi Stevenson Chowdhry Thomas R. Dew Savannah Rose Dove Tara Louise Estwick Jay G. Fenske Jonathan Glenn Goodpasture Jeremy J. Hawkins Frederick D. Howell Dwayne Arthur Jackson Bronwyn A. Jamison Lydia Lovelace King Mary-Lynn Krusz Jennifer Erin Miller Mark Anthony Pachucki Mary Margaret Parsons Floyd Scott Risley Clifford Yarborough Rose* Suzanne Elizabeth Sheehan Andrew Charles Sommer **Dustin Nathaniel Starbuck** Valerie Louise Stepp Jane Elizabeth Tomiko Blair L. White

REGION SEVEN Second Judicial Circuit/District

Paul C. Alston Michael Martin Arlinsky Kellee Ruth Bland Patrick D. Blankenship Sheryl-Lynn Caroff Daniel Richard Danielson Jenny Ann Hileman Alicia Ann Matthews **Brittany Nichole Maxie** Keesha U. McCray Zachary Owens Morrison Evelyn Gudrun Ortolani Michael Christopher Poulson* Karen Rhone **Kynnecy Acharmin Stubbs** Herbert Townsend, Jr. Andrew Ross Truitt Carl Glen Twiford Heidi D. Watkins Sonjia M. Wheaton Tamyra L Whitehead

*Chief Magistrate

2021

Table 8: Magistrates (continued)

Second-A Judicial Circuit/District

Jill Harriet Ezersky Brittany Alice Russell-Taylor

Third Judicial Circuit/District

Alexander H. Ballin Monica L. Franklin Tiffany Nathalia Garrard Ethan Clay Griffith Mandy Leigh Owens* Fanita Y. Pendleton Angela Lynn Sehee Sterling David Ray Whitfield

Fourth Judicial Circuit/District

Veronica Y. Arzadon Melissa Ann Dascoli

REGION SEVEN (continued) Fourth Judicial Circuit/District (continued)

Andrew Louis Gabriel Kimberly Lynette Hutson Ryan Michael Jones Felicia Felton Jordan Suellen Anne Keever Susan Bieber Kennedy Christopher Bradley Lawrence Hannah Lidington Ryan Johnston McLaughlin* Christopher Ian Midgett Tiffany Ann Peters Richard J. Salvadore Robert Sweitzer

REGION EIGHT First Judicial Circuit/District

George Michael Afentakis Sue Bailey Breasette Sarita D. Chandler Veronica Durrant Chad Lee Edwards Hee Joon Kim Holt Marguerite Forker Laraia* Natalie Martin Miller Larry Arthur Ray Christie C. Turner

Fifth Judicial Circuit/District

Megan Kathleen Boothe Michelle Ann Merrill Samuel Steven Perfetti Alanna Jennings Rawls Jessica Rhaven Reep Elizabeth Casby Stahlman* John M. Weeks Rachel Lynn Zollweg

Seventh Judicial Circuit/District

Kara S. Akins* Domonique Monet Black Lisa Odessa Boone Sherri Lynn Dudley Heather Marie Harrington Shane A. Lacasse Barbara C. Mahady Michelle Sanderson Brandon Earl Washington Anna B. Wogan

Eighth Judicial Circuit/District

Dinah Balthis Thomas P. Chisman Gregory James Kaliris Lauren Cara Murphy Chana Monique Powell Sara Elizabeth Rowley Philip Warren Spratley, III Rachel Elizabeth Welch

Policy Making Bodies

The Judicial Council of Virginia is charged with the responsibility for making a continuous study of the organization, rules and methods of procedure and practice of the judicial system of the Commonwealth. It is also responsible for examining the work accomplished and results produced by the system and its individual offices and courts. A report of the proceedings and recommendations of the Council is made to the General Assembly and to the Supreme Court on an annual basis.

The Chief Justice of the Supreme Court is presiding officer for the Council whose membership includes one Court of Appeals judge, six circuit court judges, one general district court judge, one juvenile and domestic relations district court judge, two attorneys qualified to practice in the Supreme Court and the Chairmen of the Committees for Courts of Justice in the Virginia Senate and House of Delegates. Council members are appointed by the Chief Justice and serve for four years or at the pleasure of the Chief Justice.

Judicial Council of Virginia

The Honorable S. Bernard Goodwyn, Chief Justice, Chair The Honorable Marla Graff Decker, Chief Judge, Court of Appeals of Virginia The Honorable Jerrauld C, Jones, Judge The Honorable Douglas L. Fleming, Jr., Judge The Honorable Cheryl V. Higgins, Judge The Honorable Deanis Simmons, Judge The Honorable Jacqueline S. McClenney, Judge The Honorable Stacey W. Moreau, Judge The Honorable George Barton Chucker, Judge The Honorable Jay E. Dugger, Judge John S. Edwards, Member, Senate of Virginia R. Creigh Deeds, Member, Senate of Virginia Robert B. Bell, Member, Virginia House of Delegates Monica Taylor Monday, Esquire Michael N. Herring, Esquire Karl R. Hade, Executive Secretary (Ex-officio)

Committees

Executive Committee

The Honorable S. Bernard Goodwyn, Chief Justice The Honorable Marla Graff Decker, Chief Judge The Honorable Jerrauld C. Jones, Judge **Judicial Administration Committee** The Honorable Cheryl V. Higgins, Chair The Honorable Jerrauld C. Jones The Honorable Jerrauld C. Jones The Honorable Douglas L. Fleming, Jr. Monica Monday

Revised January 2022

Policy Making Bodies

Judicial Conference of Virginia

The Judicial Conference of Virginia was organized to discuss and to consider means and methods of improving the administration of justice in the Commonwealth. Active members include the Chief Justice and Justices of the Supreme Court, all judges of the Court of Appeals and the circuit courts and all retired Justices and judges of these courts. The Chief Justice serves as President of the Conference. Six circuit court judges, one Court of Appeals judge and one retired judge are elected to serve on the Conference's Executive Committee. The Conference conducts its business through three standing committees. The Executive Committee: serves two year terms with a two-term limit. All other committees serve three-year terms with a two term limit

Executive Committee

The Honorable S. Bernard Goodwyn, Chief Justice, Chair The Honorable Marla Graff Decker, Chief Judge The Honorable Cleo E. Powell* The Honorable Michael L. Moore The Honorable Robert J. Smith The Honorable Richard S. Wallerstein, Jr. The Honorable David W. Lannetti The Honorable J. William Watson The Honorable Cheryl V. Higgins The Honorable Margaret P. Spencer (Retired) **Judicial Administration** The Honorable Penney Azcarate, Chair The Honorable Mary B. Malveaux The Honorable Louise DiMatteo The Honorable Richard E. Moore The Honorable Patricia Kelly The Honorable Rufus A. Banks, Jr. The Honorable H. Lee Harrell The Honorable William W. Sharp **Judicial Education** The Honorable Tammy S. McElyea, Chair The Honorable Ricardo Rigual The Honorable David E. Johnson The Honorable Daniel S. Fiore, II The Honorable Stacev W. Moreau The Honorable Michelle Atkins The Honorable Kimberly A. Irving

*By Invitation of the Chief Justice

Revised January 2022

Committee on District Courts

The Committee on District Courts (CDC) was created to assist the Chief Justice in the administrative supervision of Virginia's unified court system. Among the statutorily mandated responsibilities of the CDC are recommending new judgeships and certifying the need to fill district court vacancies, authorizing the number of clerks, magistrates and personnel in each district, establishing guidelines and policies for court system personnel and fixing salary classification schedules for district court personnel and magistrates.

Membership of the Committee includes the Chairmen of the Committees for Courts of Justice in the Senate and House of Delegates, two members of each of the Courts of Justice Committees appointed by the respective Chairmen, the Speaker of the House of Delegates, the Majority Leader of the Senate of Virginia, one circuit court judge, two general district court judges and two juvenile and domestic relations district court judges. These judicial members are appointed by the Chief Justice and serve at his pleasure which is typically four years.

Chair

The Honorable S. Bernard Goodwyn, Chief Justice, Supreme Court of Virginia, Chair **Judicial Members**

The Honorable Lisa B. Kemler, Judge, Eighteenth Judicial Circuit (1st term expires 8/31/23) The Honorable Susan J. Stoney, Judge, Nineteenth Judicial District (1st term expires 6/30/25) The Honorable Shawn L. Hines, Judge, Thirtieth Judicial District (1st term expires 6/30/25) The Honorable D. Gregory Carr, Judge, Twelfth Judicial District (1st term expires 8/31/23) The Honorable Lyn M. Simmons, Judge, Fourth Judicial District (1st term expires 6/30/26) **Legislative Members** The Honorable Richard L. Saslaw, Member, Senate of Virginia (Majority Leader) The Honorable C. Todd Gilbert, Speaker of the House The Honorable John S. Edwards, Member, Senate of Virginia (Co-Chair, Senate Judiciary) The Honorable Creigh Deeds, Member, Senate of Virginia (Co-Chair, Senate Judiciary) The Honorable Jennifer McClellan, Member, Senate of Virginia (Senate Judiciary) The Honorable Jason Ballard, Member, House of Delegates* The Honorable Les Adams, Member, House of Delegates (House Courts) The Honorable Tim Anderson, Member, House of Delegates (House Courts) Senate Judiciary Committee Appointee from Edwards/Deeds Executive Committee The Honorable S. Bernard Goodwyn, Chief Justice, Supreme Court of Virginia, Chair The Honorable D. Gregory Carr, Judge, Twelfth Judicial District The Honorable Lisa B. Kemler, Judge, Eighteenth Judicial Circuit The Honorable Richard L. Saslaw, Member, Senate of Virginia (Majority Leader) The Honorable C. Todd Gilbert, Speaker of the House **Clerk's Advisory Committee** Ms. Terry Southworth, Clerk, Caroline General District Court 1/1/21–12/31/22 (2nd term) Ms. Jennifer Wrenn, Clerk, Hampton J&DR District Court 1/1/21-12/31/22 (2nd term) Ms. Sherrie Lester, Clerk, Pittsylvania J&DR District Court 1/1/21–12/31/22 (2nd term) Ms. Linda McCallum-Moore, Clerk, Chesterfield General District Court 1/1/21–12/31/22 (1st term) Magistrate's Advisory Committee Ms. Mandy L. Owens, Chief Magistrate, Third Judicial District

Ms. Jill M. Long, Chief Magistrate, Twenty-Seventh Judicial District

6/30/21 – 6/30/23 (2nd term) 10/1/21 – 9/30/23 (1st term)

Revised January 2022

* Designee of The Honorable Robert B. Bell, House of Delegates (Chair, House Courts)

Advisory Committee on Rules of Court

<u>Position</u> CAV Judge, Chair Academic	<u>Current Member</u> Stuart Raphael Hamilton Bryson	<u>Location</u> n/a n/a	<u>Term Length</u> Unlimited Unlimited	<u>Terr</u>	n <u>Exp. Date</u>
CAV Judge	Mary Malveaux	n/a	3 years	1	12/31/25
CAV Judge	Wesley Russell, Jr.	n/a	4 years	1	6/30/25
Circuit Judge	Michael Devine	Fairfax	4 years	1	12/31/24
Circuit Judges	Kimberley S. White	Cumberland	4 years	2	12/31/25
	David W. Lannetti	Norfolk	4 years	1	6/30/23
	Sage Johnson	Bristol	4 years	1	12/31/25
GDC Judge	Linda Bryant	Chesapeake	4 years	1	12/31/25
JDR Judge	Lori Beth Galbraith	Chesapeake	4 years	1	12/31/25
CC Clerk	Wendy Hughes	Chesterfield	4 years	1	12/31/22
CA	Megan L. Clark	Prince Edward	4 years	1	12/31/22
Criminal Defense	Rhonda Quagliana	Charlottesville	4 years	2	12/31/25
Civil Private Practice	Bryan Grimes Creasy	Roanoke	4 years	3	12/31/23
Civil Private Practice	Rachel D.G. Horvath	Charlottesville	4 years	2	12/31/23
Civil Private Practice	Michael W. Robinson	Vienna	4 years	1	12/31/23

Revised March 2022

Committees of the Judicial Conference of Virginia for District Courts

Executive Committee

The Honorable S. Bernard Goodwyn, Chief Justice, Supreme Court of Virginia, Chair **General District** The Honorable Manual A. Capsalis, Judge The Honorable Tonya Henderson-Stith, Judge The Honorable Eric Thiessen, Judge **Juvenile & Domestic Relations** The Honorable Richard B. Campbell, Judge The Honorable Elizabeth Kellas, Judge The Honorable Tanya Bullock, Judge The Honorable Stephanie Murray Shortt, Judge **Retired Judge** The Honorable Robert S. Brewbaker, Jr, Retired Judge **Judicial Education General District** The Honorable Alfred W. Bates, III, Judge The Honorable Joan Ziglar, Judge The Honorable Deborah C. Welsh, Judge The Honorable Matthew W. Hoffman, Judge **Juvenile & Domestic Relations** The Honorable Vanessa L. Jones, Judge, Chair The Honorable Paul A. Tucker, Judge The Honorable Philip C. Hollowell, Judge The Honorable Leisa K. Ciaffone, Judge

Committees of the Judicial Conference of Virginia for District Courts (continued)

Law Revision

General District The Honorable Matthew Quatrara, Judge The Honorable L.B. Cann, III, Judge The Honorable Mark C. Simmons, Judge The Honorable Afshin Farashahi, Judge Juvenile & Domestic Relations The Honorable Kimberly Marion Athey, Judge, Chair The Honorable Bradley G. Dalton, Judge The Honorable Rebecca M. Robinson, Judge The Honorable Georgia K. Sutton, Judge Nominations, Resolutions & Memorials General District The Honorable Shawn L. Hines, Judge

The Honorable Joan Ziglar, Judge The Honorable Erin J. DeHart, Judge

The Honorable Manuel A. Capsalis

Juvenile & Domestic Relations

The Honorable David M. Barredo, Judge The Honorable Brice Edward Lambert, Judge The Honorable Georgia K. Sutton, Judge The Honorable Alotha Willis, Judge

Revised June 2022

Access to Justice Commission

The Honorable S. Bernard Goodwyn, Chief Justice, Supreme Court of Virginia, Co-Chair John Whitfield, Executive Director/General Counsel Blue Ridge Legal Services, Inc. Co-Chair Members Andrea L. Bridgeman, Associate General Counsel Freddie Mac Karl A. Doss, Deputy Director, Legal Services Corporation of Virginia The Honorable Paul F. Ferguson, Clerk, Arlington County Circuit Court The Honorable Tyneka Flythe, Judge, Newport News Circuit Court Crista Gantz, Director, Access to Legal Services, Virginia State Bar The Honorable Marilynn C. Goss, Presiding Judge, Chief Judge, Richmond J&DR District Court The Honorable Tonya Henderson-Stith, Judge, Hampton General District Court Pamela Kestner, Deputy Director of Housing, Virginia Department of Housing and Community Development David Neumeyer, Executive Director, Virginia Legal Aid Society Lonnie D. Nunley, III, Hunton Andrews Kurth LLP Scott C. Oostdyk, McGuire Woods The Honorable Daniel E. Ortiz, Judge, Fairfax Circuit Court Stephen Otero, Senior Vice President & Chief Counsel, Litigation & Employment, Capital One Alexandra Silva, Assistant Professor of Legal Practice and Director of Externships

University of Richmond School of Law

Bryan Slaughter, MichieHamlett

Gail Warren, State Law Librarian, Supreme Court of Virginia

Raymond White, Executive Director, Virginia Law Foundation

Advisory Committee on Domestic Violence Issues in Virginia's Courts

The Honorable Claude V. Worrell, Chair, Judge, Charlottesville Circuit Court The Honorable H. Lee Chitwood, Judge, Pulaski Juvenile & Domestic Relations District Court The Honorable Cressondra B. Conyers, Judge, Gloucester County Juvenile & Domestic Relations District Court The Honorable Constance H. Frogale, Judge, Alexandria Juvenile & Domestic Relations District Court The Honorable Roxie O. Holder, Chief Judge, Portsmouth General District Court The Honorable Richard E. Moore, Judge, Charlottesville Circuit Court The Honorable R. Frances O'Brien, Judge, Arlington General District Court Heather A. Page, Magistrate Advisor, Department of Judicial Services, OES Margo Laraia, Chief Magistrate, 1st Judicial District, Chesapeake Bonnie Coffey, Clerk of Court, Chesapeake Juvenile & Domestic Relations District Court Wendy S. Hughes, Clerk of Court, Chesterfield Circuit Court Linda J. McCollum-Moore, Clerk of Court, Chesterfield General District Karl R. Hade, Executive Secretary, Supreme Court of Virginia

Office of the Executive Secretary Staff:

Madelynn Herman, Sr. Domestic Violence Program Analyst, Department of Judicial Planning Cyril W. Miller, Jr., Director, Department of Judicial Planning Jaime Clemmer, Hope Card/Mentor Court Coordinator, Department of Judicial Planning Sandy Karison, Director, Court Improvement Caroline Kirkpatrick, Director, Department of Judicial Education Eileen Longenecker, Staff Attorney, Department of Legal Research

Drug Treatment Court Advisory Committee

The Honorable S. Bernard Goodwyn, Chair, Chief Justice, Supreme Court of Virginia The Honorable Jack S. Hurley, Vice-Chair, Judge*, Tazewell Circuit Court Karl Hade, Executive Secretary, Office of the Executive Secretary Suzanna "Anna" Burton, Substance Use Program Manager, Virginia Department of Corrections The Honorable Colette McEachin, Commonwealth's Attorney, City of Richmond Commonwealth's **Attorneys Association** Angela Coleman, Executive Director, Commission on Virginia Alcohol Safety Action Program The Honorable Louise DiMatteo, Judge, Arlington Circuit Court Maria Jankowski, Deputy Director, Virginia Indigent Defense Commission The Honorable Robert Turk, Judge Pulaski Circuit Court Major William H. Anspach, Colonial Heights Police Department The Honorable Karl Leonard, Sheriff, Chesterfield County, Virginia Sheriff's Association Natale Ward Christian, Director, Hampton/Newport News CSB The Honorable Joseph A. Vance, Judge, Louisa Juvenile and Domestic Relations District Court, Juvenile Drug Treatment Court Representative The Honorable Deborah S. Tinsley, Judge, Louisa Juvenile and Domestic Relations District Court, Family Drug Treatment Court Representative Megan Roane, Director, Blue Ridge Court Services, Virginia Community Criminal Justice Association Julie Truitt, Behavioral Health Consultant Dept. of Behavioral Health & Developmental Services/Office of Substance Abuse Services Thomas Fitzpatrick, Division Director, Programs and Services, Virginia Department of Criminal Justice The Honorable Llezelle Dugger, Clerk, Charlottesville Circuit Court, Virginia Court Clerks Association The Honorable Charles S. Sharp, Judge (Retired), Stafford Circuit Court

State Drug Treatment Court Advisory Committee (continued)

Cheryl Robinette, Coordinator, Tazewell Adult Drug Court The Honorable David Carson, Judge, Roanoke City Circuit Court The Honorable Eric Olsen, Commonwealth's Attorney, Stafford County

Office of the Executive Secretary Staff:

Paul DeLosh, Director, Department of Judicial Services Anna T. Powers, State Drug Court Coordinator, Department of Judicial Services Elisa Fulton, Specialty Dockets Training Coordinator, Department of Judicial Services Brandon Felton, Specialty Dockets Administrative Assistant, Department of Judicial Services Auriel Diggs, Specialty Dockets Grants Analyst, Department of Judicial Services Marc Leslie, Specialty Dockets Database Analyst, Department of Judicial Services

* Indicates Executive Committee member

District Court Staffing Model Workgroup

Amy Burnham, Clerk, Virginia Beach J&DR District Court Heidi Campbell, Clerk, Smyth General District Court Ellen Chiasson, Clerk, Hopewell Combined District Court Bonnie Coffey, Clerk, Chesapeake J&DR District Court Laura Hatch, Clerk, Fredericksburg General District Court Susan Heafner, Supervising Deputy, Virginia Beach General District Court Rick Kahl, Clerk, Roanoke City General District Court Linda Moore, Clerk, Chesterfield General District Court Terri Rea, Clerk, Rockingham J&DR District Court Barbara Shaw, Clerk, Chesapeake General District Court Ginger Webb, Clerk, Buena Vista Combined District Court

Office of the Executive Secretary Staff:

Jett Dougherty, Department of Human Resources Rhonda Gardener, Department of Judicial Services Jody Hess, Department of Judicial Services Amanda G. Johnson, Department of Judicial Planning Cyril W. Miller, Ph.D., Department of Judicial Planning Susan Newman, Department of Judicial Planning Maggie Nopova, Department of Judicial Planning Chris Wade, Department of Judicial Planning The following tables show caseload statistics for both appellate and trial courts. More detailed caseload information is available in the Appendix and online on the judiciary's Courts Statistical Information page: http://www.courts.state.va.us/courtadmin/aoc/judpln/csi/home.html.

Table 9. Supreme Court of Virginia: 2021 Statistics

	2021
APPEAL PETITIONS	
Granted	
Appeals of Right	3
Civil Granted	58
Criminal Granted	13
Habeas Appeals Granted	4
Cases Certified from CAV	C
Certified Questions of Law Accepted	1
Remanded from U.S. Supreme Court	C
Total	79
Refused	
Civil	250
Criminal	651
Habeas Appeals	30
Certified Questions of Law Rejected	30
Total	933
1000	,,,,
Total Granted/Refused	1,012
Procedural Dismissal	209
ORIGINAL JURISDICTION PETITIONS	
Docketed	0
Awarded	
Writ of Habeas Corpus	1
Writ of Mandamus	1
Writ of Prohibition	0
Writ of Actual Innocence	C
Total	2
Refused	
Writ of Habeas Corpus	114
Writ of Mandamus	89
Writ of Prohibition	3
Writ of Actual Innocence	2
Total	208
Total	200
Procedural Dismissal/Dismissed as Moot/Dismissed Other	83
	Ť.
Total Docketed, Awarded, and Refused	293
Total Docketed, Awarded, and herused	293
SUMMARY	
Grand Total of Cases Decided	1,514
Total Datitions Filed Annually	1 220
Total Petitions Filed Annually SCV Case Types Filed	1,239
<i>,</i> ,	2021
SCV Case Types Actual Innocence	2021
Actual Innocence Certified Questions of Law	
Certified Questions of Law	427

SCV Case Types	2021
Actual Innocence	3
Certified Questions of Law	3
Civil	427
Commonwealth Appeals	5
Criminal	472
Death Penalty	0
Disciplinary Board	1
Disciplinary Court	0
Habeas Corpus Appeal	48
Injunction Appeal	18
Interlocutory Appeal	2
Other	14
State Corporation Commission	4
Workers' Compensation	9
Writ of Habeas Corpus	140
Writ of Mandamus	87
Writ of Prohibition	6
Totals	1,239

Table 10. Court of Appeals: 2021 Statistics

	2021
Cases Filed	
Criminal Petitions*	930
Domestic Relations	22
Workers' Compensation Commission	6
Administrative Agency	1.
Original Jurisdiction	
No Jurisdiction **	11
Other ***	5
Total	1,397
Final Dispositions	
Non-Criminal	44
Criminal	90
Total	1,35
Disposition of Appeals	
Published Opinions	6
Unpublished Opinions	23
Orders	29
Total	59
Cases Appealed to the Supreme Court of Virginia	55
Criminal Petitions	
Filed	93
Granted	24
Refused/Dismissed/Other	77-
Percent Granted	17.
Pre-Trial Petitions Filed by Commonwealth	17.
Filed	1
Granted	
Refused/Dismissed/Other	
Original Jurisdiction	
Filed	
Habeas Corpus	
Mandamus/Prohibition	
Actual Innocence	3
Total	4
100	
Disposed	
Habeas Corpus	
Mandamus/Prohibition	
Actual Innocence	2
Total	3
Appeals of Right	
Filed	
Domestic Relations	22
Workers' Compensation Commission	6
Administrative Agency	1
No Jurisdiction**	11
Other ****	1
Total	42
Total Cases Filed	1,39
Total Petitions Refused and Cases Disposed	1,35

*Does not include contempt.

** These are cases over which the Court of Appeals does not have jurisdiction and which are candidates for transfer to the Supreme Court of Virginia, pursuant to Code § 8.01-677.1. Prior to 1995, these cases were counted under the "Administrative Agency" category. ***Includes concealed weapons applications, appeals by the Commonwealth before the end of trials and contempt. ****Includes civil contempt, grievance, and judicial authorization of treatment.

Statistics in Brief

Table 11. Circuit Courts: 2021 Filings and Dispositions

Circuit	Filings	Dispositions
1	18,199	18,097
2	25,518	17,331
3	8,610	9,692
4	24,022	22,232
5	10,258	10,921
6	6,742	7,186
7	10,137	8,999
8	7,661	6,818
9	15,045	15,588
10	10,414	10,597
11	7,987	8,082
12	19,981	21,019
13	12,345	12,712
14	14,520	13,993
15	32,086	33,177
16	17,094	18,509
17	9,746	9,186
18	3,668	2,442
19	25,640	23,915
20	13,602	13,665
21	8,456	9,150
22	11,831	11,959
23	12,183	12,801
24	17,030	18,211
25	18,323	18,322
26	24,819	25,790
27	21,345	20,655
28	10,291	11,015
29	12,501	11,894
30	9,639	10,257
31	17,195	16,266
State	456,888	450,481
Urban	209,425	151,815
Rural	247,463	298,666

Statistics in Brief

Table 12. General District Courts: 2021 Filings and Dispositions 2021

District	Filings	Dispositions
1	48,104	51,611
2	96,696	101,473
2A	38,074	38,105
3	23,414	24,536
4	72,954	77,285
5	44,840	49,106
6	87,342	94,199
7	42,343	46,849
8	33,926	35,481
9	59,881	59,712
10	39,953	39,950
11	37,780	39,405
12	83,856	88,202
13	71,724	76,232
14	83,862	91,959
15	113,377	114,375
16	61,094	59,931
17	37,736	42,747
18	19,951	21,605
19	149,319	154,767
20	70,374	70,406
21	17,189	18,500
22	34,733	35,336
23	56,193	57,045
24	46,602	49,522
25	67,401	68,977
26	74,053	86,448
27	84,455	88,055
28	46,398	49,923
29	26,113	27,612
30	22,405	24,813
31	80,272	83,766
State	1,872,414	1,967,933
Urban	949,684	991,639
Rural	922,730	976,294

Table 13. Juvenile & Domestic Relations District Courts: 2021 Filings and Dispositions

District	Filings	Dispositions
1	13,771	14,253
2	24,536	25,132
2A	2,342	2,392
3	8,952	9,208
4	15,609	16,932
5	9,540	9,915
6	6,723	6,763
7	12,173	13,672
8	10,780	11,261
9	12,809	13,081
10	9,103	9,177
11	7,799	8,146
12	19,500	19,882
13	14,063	14,664
14	14,353	14,977
15	29,238	30,547
16	17,085	17,329
17	3,369	3,326
18	4,127	4,280
19	16,701	18,480
20	9,201	9,563
21	6,888	7,028
22	12,153	12,656
23	15,216	15,781
24	17,328	17,451
25	14,238	14,692
26	21,527	22,035
27	15,727	16,091
28	7,621	7,807
29	7,828	8,086
30	6,747	6,503
31	15,990	16,381
State	403,037	417,491
Urban	189,140	198,229
Rural	213,897	219,262

Statistics in Brief

Table 14. Magistrates System: Statistics, 2021

Type of Process	Count
Bail Processes	
Commitment (DC-352)	159,617
Recognizance (DC-330)	151,114
Release (DC-353)	103,083
Arrest Processes	
Felony (DC-312)	85,829
Misdemeanor (State) (DC-314)	143,172
Misdemeanor (Local) (DC-315)	11,122
Summons (DC-319)	46,656
Summons-Corporation or Legal Entity (DC-321)	460
Extradition (DC-374)	2,556
Capias (DC-361 or DC361X)	518
Dangerous Dog (DC-396)	453
Summons for Dangerous Dog (DC-398)	60
Protective Orders	
Emergency Protective Order (DC-382)	18,984
Emergency Protective Order – Family Abuse (DC-626)	37,686
Emergency Substantial Risk Order (DC-4061)	134
Mental and Medical Health Processes	
Temporary Detention Order (DC894A)	21,955
Temporary Detention Order (Juvenile) (DC-895)	2,149
Emergency Custody Order (DC-492)	12,092
Emergency Custody Order (Juvenile) (DC-592)	988
Medical – Temporary Detention Order (DC-490)	432
Medical – Emergency Custody Order (DC-488)	30
Search Warrants	
Search Warrant (DC-339)	31,198
Search Warrant (Tracking) (DC-341)	226
Search Warrant (Real Time Location Data) (DC-309)	1,585

Appendix

Circuit Court Data by Locality

2 Accomack 930 690 317 1 Northampton 297 1,051 56 1 Virginia Beach 12,109 5,987 4,081 22 3 Portsmouth 4,385 1,745 2,480 8 4 Norfolk 7,203 5,319 11,500 24 5 Isle of Wight Southampton/Franklin City 1,079 539 309 1 5 Isle of Wight 1,079 539 309 1	tal Civil 8,199 7,424 1,937 980 1,404 286 2,177 3,733 5,518 4,999 8,610 4,925 4,022 7,715 1,927 1,620 1,830 877 6,501 2,937 0,258 5,434 1,133 480	826 948 6,491 8,265 2,013 5,229 371 691 1,947	Misc. 4,256 220 56 3,791 4,067 2,754 9,288 277 293 357	Total 18,097 2,026 1,290 14,015 17,331 9,692 22,232 2,268 1,861	2020 249,422 33,413 12,282 459,470 505,165 97,915 238,005 38,606 26,176	2021 250,256 33,322 12,222 458,028 503,572 97,883 238,102 38,944	Percent Change 0.3% -0.3% -0.5% -0.3% -0.3% 0.0% 0.0%
2 Accomack 930 690 317 1 Northampton 297 1,051 56 1 Virginia Beach 12,109 5,987 4,081 22 3 Portsmouth 4,385 1,745 2,480 8 4 Norfolk 7,203 5,319 11,500 24 5 Isle of Wight 1,079 539 309 1 Southampton/Franklin City 678 831 321 1	1,937 980 1,404 286 2,177 3,733 5,518 4,999 8,610 4,925 4,022 7,715 1,927 1,620 1,830 877 6,501 2,937 0,258 5,434	826 948 6,491 8,265 2,013 5,229 371 691 1,947	220 56 3,791 4,067 2,754 9,288 277 293 357	2,026 1,290 14,015 17,331 9,692 22,232 2,268 1,861	33,413 12,282 459,470 505,165 97,915 238,005 38,606	33,322 12,222 458,028 503,572 97,883 238,102	-0.3% -0.5% -0.3% -0.3% 0.0%
Northampton Virginia Beach Total 297 12,109 1,051 5,987 56 4,081 122 25 3 Portsmouth 4,385 1,745 2,480 88 4 Norfolk 7,203 5,319 11,500 24 5 Isle of Wight Southampton/Franklin City Suffolk 1,079 539 309 1 678 831 321 1 1 1 1 1	1,404 286 2,177 3,733 5,518 4,999 8,610 4,925 4,022 7,715 1,927 1,620 1,830 877 6,501 2,937 0,258 5,434	948 6,491 8,265 2,013 5,229 371 691 1,947	56 3,791 4,067 2,754 9,288 277 293 357	1,290 14,015 17,331 9,692 22,232 2,268 1,861	12,282 459,470 505,165 97,915 238,005 38,606	12,222 458,028 503,572 97,883 238,102	-0.5% -0.3% -0.3% 0.0%
Virginia Beach Total 12,109 5,987 4,081 22 3 Portsmouth 4,385 1,745 2,480 8 4 Norfolk 7,203 5,319 11,500 24 5 Isle of Wight Southampton/Franklin City Suffolk 678 831 321 1	2,177 3,733 5,518 4,999 8,610 4,925 4,022 7,715 1,927 1,620 1,830 877 6,501 2,937 0,258 5,434	6,491 8,265 2,013 5,229 371 691 1,947	3,791 4,067 2,754 9,288 277 293 357	14,015 17,331 9,692 22,232 2,268 1,861	459,470 505,165 97,915 238,005 38,606	458,028 503,572 97,883 238,102	-0.3% -0.3% 0.0% 0.0%
Total 13,336 7,728 4,454 25 3 Portsmouth 4,385 1,745 2,480 8 4 Norfolk 7,203 5,319 11,500 24 5 Isle of Wight Southampton/Franklin City Suffolk 1,079 539 309 1 2,684 2,859 958 66	5,518 4,999 8,610 4,925 4,022 7,715 1,927 1,620 1,830 877 6,501 2,937 0,258 5,434	8,265 2,013 5,229 371 691 1,947	4,067 2,754 9,288 277 293 357	17,331 9,692 22,232 2,268 1,861	505,165 97,915 238,005 38,606	503,572 97,883 238,102	-0.3% 0.0% 0.0%
3 Portsmouth 4,385 1,745 2,480 8 4 Norfolk 7,203 5,319 11,500 24 5 Isle of Wight Southampton/Franklin City Suffolk 1,079 539 309 1 678 831 321 1 1 56 958 66	8,610 4,925 4,022 7,715 1,927 1,620 1,830 877 6,501 2,937 0,258 5,434	2,013 5,229 371 691 1,947	2,754 9,288 277 293 357	9,692 22,232 2,268 1,861	97,915 238,005 38,606	97,883 238,102	0.0% 0.0%
4 Norfolk 7,203 5,319 11,500 24 5 Isle of Wight 1,079 539 309 1 Southampton/Franklin City 678 831 321 1 Suffolk 2,684 2,859 958 66	4,022 7,715 1,927 1,620 1,830 877 6,501 2,937 0,258 5,434	5,229 371 691 1,947	9,288 277 293 357	22,232 2,268 1,861	238,005 38,606	238,102	0.0%
5 Isle of Wight 1,079 539 309 1 Southampton/Franklin City 678 831 321 1 Suffolk 2,684 2,859 958 6	1,927 1,620 1,830 877 6,501 2,937 0,258 5,434	371 691 1,947	277 293 357	2,268 1,861	38,606		
Southampton/Franklin City 678 831 321 1 Suffolk 2,684 2,859 958 6	1,830 877 6,501 2,937 0,258 5,434	691 1,947	293 357	1,861		38,944	0.00/
Suffolk 2,684 2,859 958 6	6,501 2,937 0,258 5,434	1,947	357		26 176		0.9%
	0,258 5,434				20,170	25,944	-0.9%
Total 4,441 4,229 1,588 10		3,009	027	5,241	94,324	96,130	1.9%
	1,133 480		927	9,370	159,106	161,018	1.2%
		610	123	1,213	15,849	15,813	-0.2%
	1,163 426		122	1,008	17,157	16,708	-2.6%
	1,372 684		139	1,564	23,033	22,976	-0.2%
5	2,003 1,538		150	2,663	43,010	43,209	0.5%
Surry 191 91 43	325 281		21	344	6,561	6,569	0.1%
Sussex 246 431 69	746 353		47	696	10,829	10,409	-3.9%
Total 2,649 3,347 746 6	6,742 3,762	3,124	602	7,488	116,439	115,684	-0.6%
7 Newport News 4,340 4,167 1,630 10	0,137 4,387	3,123	887	8,397	186,247	185,082	-0.6%
8 Hampton 3,389 3,017 1,255 7	7,661 3,170	2,928	480	6,578	137,148	136,581	-0.4%
9 Charles City 185 57 90	332 265		53	413	6,773	6,696	-1.1%
	2,436 1,734		413	2,869	38,711	38,731	0.1%
King & Queen 188 160 39	387 338		39	505	6,608	6,606	0.0%
King William 521 278 163 Mathews 276 130 60	962 930		105	1,275	17,810 8,533	18,026 8,495	1.2%
Mathews 276 130 60 Middlesex 409 259 96	466 398 764 495		38 45	599 808	8,533 10,625	8,495	-0.4% -0.4%
	1,741 1,298		366	1,973	22,945	23,564	2.7%
	4,193 2,792		885	4,778	94,271	94,582	0.3%
	3,764 2,563		530	4,023	82,505	82,833	0.4%
	5,045 10,813		2,474	17,243	288,781	290,119	0.5%
10 Appomattox 547 437 85 1	1,069 621	435	70	1,126	16,119	16,206	0.5%
Buckingham 464 374 104	942 569	324	117	1,010	16,824	16,711	-0.7%
Charlotte 313 302 138	753 340	242	122	704	11,529	11,526	0.0%
Cumberland 269 120 84	473 293	156	75	524	9,675	9,713	0.4%
	2,406 1,108	1,021	271	2,400	34,022	33,704	-0.9%
Lunenburg 290 176 111	577 315		81	556	11,936	11,848	-0.7%
	2,752 1,317		360	2,954	30,319	30,087	-0.8%
	1,442 485 0,414 5,048		230 1,326	1,323 10,597	22,417 152,841	22,033 151,828	-1.7% -0.7%
11 Amelia 479 266 120 1	1,286 595	331	116	1,042	13,265	13,300	0.3%
	2,350 1,020		110	1,042	27,947	27,989	0.3%
	1,108 471		147	1,046	15,642	15,604	-0.2%
	2,528 945		339	2,591	33,458	32,912	-1.6%
	2,267 1,198		179	1,665	30,333	30,445	0.4%
	7,987 4,229	2,915	938	8,082	120,645	120,250	-0.3%
	8,310 10,082		4,209	19,242	364,548	369,943	1.5%
	1,671 524		322	1,777	18,170	18,071	-0.5%
Total 8,940 6,137 4,904 19	9,981 10,606	5,882	4,531	21,019	382,718	388,014	1.4%
13 Richmond City 3,864 3,791 4,690 12	2,345 4,621	3,847	4,244	12,712	226,610	226,623	0.0%

			Filings				Dispositions				Population		
Circuit	Court	Civil	<u>Criminal</u>	Misc.	Total	Civil	<u>Criminal</u>	Misc.	Total	2020	<u>2021</u>	Percent Change	
14	Henrico	5,776	5,433	3,311	14,520	6,371	4,875	2,747	13,993	334,389	336,226	0.5%	
15	Caroline	835	574	217	1,626	867	590	190	1,647	30,887	31,552	2.2%	
15	Essex	320	154	41	515	337	260	38	635	10,599	10,641	0.4%	
	Fredericksburg	791	1,792	573	3,156	833	1,855	528	3,216	27,982	27,596	-1.4%	
	Hanover	3,663	2,877	896	7,436	3,952	3,004	838	7,794	109,979	110,903	0.8%	
	King George	781	554	131	1,466	797	628	122	1,547	26,723	27,021	1.1%	
	Lancaster	298	257	93	648	323	231	96	650	10,919	10,945	0.2%	
	Northumberland	343	269	185	797	384	199	47	630	11,839	11,634	-1.7%	
	Richmond County	219	214	45	478	224	206	29	459	8,923	8,947	0.3%	
	Spotsylvania	3,648	2,710	897	7,255	4,121	2,838	866	7,825	140,032	141,652		
	Stafford	3,604	3,123	930	7,657	3,547	3,523	662	7,732	156,927	159,247	1.5%	
	Westmoreland	483	487	82	1,052	530	432	80	1,042	18,477	18,538	0.3%	
	Total	14,985	13,011	4,090	32,086	15,915	13,766	3,496	33,177	553,287	558,676	1.0%	
16	Albemarle	1,672	631	902	3,205	2,057	709	990	3,756	112,395	114,424	1.8%	
	Charlottesville	431	612	274	1,317	456	664	436	1,556	51,050	51,079	0.1%	
	Culpeper	1,521	1,223	292	3,036	1,776	1,055	278	3,109	52,552	53,097	1.0%	
	Fluvanna	668	344	224	1,236	800	481	223	1,504	27,249	27,556	1.1%	
	Goochland	736	272	135	1,143	815	327	128	1,270	24,727	25,139	1.7%	
	Greene	704	436	246	1,386	727	447	140	1,314	20,552	21,030	2.3%	
	Louisa Madison	1,313 460	849 223	487 225	2,649 908	1,572 556	904 182	451 230	2,927 968	37,596 13,837	38,364 13,871	2.0% 0.2%	
	Orange	1,051	976	187	2,214	1,210	793	102	2,105	36,254	36,341	0.2%	
	Total	8,556	5,566	2,972	17,094	9,969	5,562	2,978	18,509	376,212	380,901	1.2%	
	- otal	0,000	5,500	2,272		5,505	5,502	2,57.0	. 0,0 0 0	0,0,212	500,501		
17	Arlington/Falls Church	3,951	1,964	3,831	9,746	4,193	1,980	3,013	9,186	253,301	251,721	-0.6%	
18	Alexandria	2,540	682	446	3,668	1,852	590	0	2,442	159,467	158,675	-0.5%	
19	Fairfax County/City	18,044	3,284	4,312	25,640	17,323	2,755	3,837	23,915	1,174,455	1,169,440	-0.4%	
20	Fauquier	1,838	785	534	3,157	2,287	651	440	3,378	72,972	73,291	0.4%	
	Loudoun	5,427	1,425	3,171	10,023	6,107	1,456	2,243	9,806	420,959	425,204	1.0%	
	Rappahannock	196	107	119	422	258	102	121	481	7,348	7,406	0.8%	
	Total	7,461	2,317	3,824	13,602	8,652	2,209	2,804	13,665	501,279	505,901	0.9%	
21	Henry	1,758	2,043	827	4,628	2,006	2,195	814	5,015	50,948	50,000	-1.9%	
	Martinsville	315	1,398	410	2,123	322	1,422	407	2,151	13,485	13,436	-0.4%	
	Patrick	674	936	95	1,705	774	1,105	105	1,984	17,608	17,554	-0.3%	
	Total	2,747	4,377	1,332	8,456	3,102	4,722	1,326	9,150	82,041	80,990	-1.3%	
22	Danville	1,102	2,030	325	3,457	1,063	2,043	218	3,324	42,590	42,597	0.0%	
	Franklin County	1,836	1,913	534	4,283	2,099	2,045	290	4,427	54,477	54,188	-0.5%	
	Pittsylvania	2,104	1,065	922	4,091	2,441	944	823	4,208	60,501	60,142	-0.6%	
	Total	5,042	5,008	1,781	11,831	5,603	5,025	1,331	11,959	157,568	156,927	-0.4%	
23	Roanoke City	2,417	1,664	1,528	5,609	2,925	1,963	727	5,615	96,929	96,546	-0.4%	
	Roanoke County	2,581	1,786	642	5,009	3,163	1,894	389	5,446	100,011	99,883	-0.1%	
	Salem	662	775	128	1,565	798	799	143	1,740	25,346	25,060	-1.1%	
	Total	5,660	4,225	2,298	12,183	6,886	4,656	1,259	12,801	222,286	221,489	-0.4%	
24	Amherst	924	808	584	2,316	1,001	871	541	2,413	31,307	31,491	0.6%	
	Bedford County/City	3,115	1,115	545	4,775	3,667	1,269	527	5,463	79,462	79,865	0.5%	
	Campbell	1,995	1,185	433	3,613	2,271	1,115	432	3,818	55,696	55,682	0.0%	
	Lynchburg	1,999	2,065	1,133	5,197	2,121	2,167	1,058	5,346	80,395	80,054	-0.4%	
	Nelson	430	586	113	1,129	471	606	94	1,171	14,775	14,820	0.3%	
	Total	8,463	5,759	2,808	17,030	9,531	6,028	2,652	18,211	261,635	261,912	0.1%	
25	Alleghany/Covington	636	999	139	1,774	702	1,019	120	1,841	20,960	20,880	-0.4%	
	Augusta	2,592	2,176	907	5,675	2,878	1,899	875	5,652	77,487	77,598	0.1%	
	Bath	186	165	23	374	190	202	24	416	4,209	4,276	1.6%	
	Botetourt	1,353	961	298	2,612	1,555	914	334	2,803	33,596	33,642	0.1%	
	Buena Vista	157	382	35	574	207	349	38	594	6,641	6,628	-0.2%	
	Craig	211	110	30	351	240	118	23	381	4,892	4,885	-0.1%	
	Highland	80	46	16	142	77	42	13	132	2,232	2,226	-0.3%	
		804	1,427	193	2,424	877	1,311	163	2,351	30,129	29,993	-0.5%	
	Lexington/Rockbridge		1 450	FFA	2 5 7 6	501	1 201	101	7 7 1 1	25 750	25.074	0 504	
	Staunton	573	1,450	551 483	2,574 1 823	591 505	1,296 866	424 470	2,311	25,750	25,874	0.5%	
			1,450 877 8,593	551 483 2,675	2,574 1,823 18,323	591 505 7,822	1,296 866 8,016	424 470 2,484	2,311 1,841 18,322	25,750 22,196 228,092	25,874 22,349 228,351	0.5% 0.7% 0.1%	

			Filin	as		Dispositions				Population			
		L		95					Perc				
Circuit	Court	Civil	Criminal	Misc.	Total	Civil	Criminal	Misc.	Total	<u>2020</u>	<u>2021</u>	Change	
26	Clarke	373	150	114	637	371	180	97	648	14,783	14,888	0.7%	
	Frederick	2,243	2,265	671	5,179	2,462	2,029	609	5,100	91,419	92,981	1.7%	
	Page	712	1,574	145	2,431	974	1,574	120	2,668	23,709	23,629	-0.3%	
	Rockingham/Harrisonburg	2,712	2,711	2,058	7,481	3,517	2,696	1,962	8,175	138,567	138,931	0.3%	
	Shenandoah	1,193	1,521	669	3,383	1,511	1,413	577	3,501	44,186	44,396	0.5%	
	Warren	1,205	1,431	976	3,612	1,294	1,331	939	3,564	40,727	41,057	0.8%	
	Winchester	591	1,116	389	2,096	615	1,181	338	2,134	28,120	28,021	-0.4%	
	Total	9,029	10,768	5,022	24,819	10,744	10,404	4,642	25,790	381,511	383,903	0.6%	
27	Bland	283	82	36	401	280	89	30	399	6,270	6,210	-1.0%	
	Carroll/Galax	1,313	1,566	495	3,374	1,461	1,388	469	3,318	35,875	35,566	-0.9%	
	Floyd	578	379	96	1,053	645	308	97	1,050	15,476	15,347	-0.8%	
	Giles	679	757	83	1,519	723	775	71	1,569	16,787	16,648	-0.8%	
	Grayson	785	717	300	1,802	790	709	273	1,772	15,333	15,240	-0.6%	
	Montgomery	1,688	2,652	1,012	5,352	2,052	2,673	499	5,224	101,323	101,938	0.6%	
	Pulaski	1,272	2,016	162	3,450	1,348	1,871	143	3,362	33,800	33,660	-0.4%	
	Radford	281	928	95	1,304	296	532	70	898	17,604	16,930	-3.8%	
	Wythe	1,184	1,687	219	3,090	1,259	1,667	137	3,063	28,290	28,015	-1.0%	
	Total	8,063	10,784	2,498	21,345	8,854	10,012	1,789	20,655	270,758	269,554	-0.4%	
28	Bristol	489	1,580	788	2,857	548	1,688	664	2,900	17,219	17,231	0.1%	
	Smyth	1,062	1,053	667	2,782	1,099	1,289	618	3,006	29,800	29,523	-0.9%	
	Washington Total	1,957	2,013	682	4,652	2,255 3,902	2,179	675 1,957	5,109	53,935 100,954	54,079 100,833	0.3%	
	Total	3,508	4,646	2,137	10,291	3,902	5,156	1,957	11,015	100,954	100,833	-0.1%	
29	Buchanan	801	1,517	138	2,456	792	1,466	114	2,372	20,355	19,982	-1.8%	
	Dickenson	599	521	133	1,253	564	525	126	1,215	14,124	13,902	-1.6%	
	Russell	1,226	1,380	445	3,051	1,161	1,141	126	2,428	25,781	25,639	-0.6%	
	Tazewell	1,813	3,364	564	5,741	1,992	3,492	395	5,879	40,429	39,763	-1.6%	
	Total	4,439	6,782	1,280	12,501	4,509	6,624	761	11,894	100,689	99,286	-1.4%	
30	Lee	745	1,479	219	2,443	799	1,333	178	2,310	22,173	22,116	-0.3%	
	Scott	756	2,401	198	3,355	795	2,380	170	3,345	21,576	21,534	-0.2%	
	Wise/Norton	1,320	2,217	304	3,841	1,582	2,706	314	4,602	39,817	39,515	-0.8%	
	Total	2,821	6,097	721	9,639	3,176	6,419	662	10,257	83,566	83,165	-0.5%	
	Prince William/Manassas/												
31	Manassas Park	8,755	3,729	4,711	17,195	8,791	3,837	3,638	16,266	542,195	542,646	0.1%	
5.													
State		202,538	161,077	93,273	456,888	214,328	157,567	78,150	450,045	8,644,727	8,655,608	0.1%	

General District Data by Locality

Diethed 1 Change Same (1998) Table (1998) Diethe (1998) Diethe (1998) Diethe (1998) Diethe (1998) Mace (1998) Mace (19		rict Data by Locality			Filings			Dispositions					
2A Accomatic Northington Northington 1,200 2,559 3,116 32 2,007 1,227 2,130 3,44 46 1,201 3 Portsmouth 4,325 7,225 1,217 1,217 1,217 1,217 4,229 1,208 2,240 3,208 2,241 4,466 8,392 1,0,141 883 2,423 4 Norfolk 8,328 2,325 7,225 1,017 2,441 4,466 8,392 1,0,141 893 2,423 5 rinding 3,226 1,227 1,217 2,743 3,040 813 4,441 8,392 1,0,141 897 4,233 4,233 4,233 4,233 4,233 4,233 1,217 1,217 1,217 1,217 1,217 1,217 1,217 1,217 1,217 1,218 1,218 1,218 1,218 1,218 1,218 1,218 1,218 1,218 1,218 1,218 1,218 1,218 1,218 1,218 1,218 <t< th=""><th></th><th></th><th></th><th></th><th></th><th></th><th></th><th></th><th></th><th></th><th></th><th>Total 51,611</th></t<>												Total 51,611	
Narthwepton Total 840 24,421 710 825 24,017 2409 24,437 24,937 42,99 42,93 24,937 42,99 42,93 24,93 34 34,93	2	Virginia Beach	12,115	36,918	44,450	3,213	96,696	13,036	40,816	44,407	3,214	101,473	
Total 2,040 32,001 32,002 32,002 32,002 32,002 42,009 31,002 42,009 110 88,005 3 Portsmouth 43,323 7,825 10,374 890 23,414 4,666 8,933 10,414 883 24,323 4 Nerfolk 8,528 20,056 33,237 33 3,932 12,014 27,458 12,014 27,458 12,014 27,458 12,014 27,383 1,033 1,033 1,133 1,135	2A	Accomack	1,200	7,559	3,216	82	12,057	1,237	7,350	3,344	86	12,017	
3 Portsmouth 4,325 7,025 10,374 890 33,44 6,466 6,591 10,414 883 24,536 4 Nurfolk 6,528 26,356 37,259 811 72,954 12,014 27,463 37,000 688 77,285 5 Ifferd Wight 32,21 10,041 897 67 12,464 901 11,325 23.35 16,363 34 11,463 6 Brunwick 23.11 0,441 897 67 12,464 901 10,335 73.35 16,364 37 12,456 031 12,436 034 12,445 6 Brunwick 2475 8,383 13,381 444 12,086 365 13,148 13,381 14,418 10,987 23.17 788 13,383 7 Neport News 13,381 14,418 13,383 14,418 13,383 14,418 13,383 14,418 14,418 14,418 14,418 14,418 14,418		-										26,088	
4 Norfolk 8528 26356 37,229 511 7,234 12,014 27,463 37,000 809 77,228 5 Isorhein Cip Isorhein Cip Suffolk 72 2006 333 51 32,321 133 930 93 32,721 5 Isorhein Cip Suffolk 22,81 0.206 133 0.75 67 12,345 10,345 73,345 0.93 93 12,345 13,345 13,345 73,345 0.93 72,345 0.93 73,345 0.93 73,345 0.93 93 94,74 0.93 93 0.94 930 0.94 930 94,75 930 94,75 930 94,75 930 94,75 94,75 930 94,75 930 94,75 94,75 930 930 94,74 94,73 930 94,74 94,74 94,74 94,74 94,730 930 94,74 94,74 94,74 94,74 94,74 94,74 94,744 94,74 94,74 <t< td=""><td></td><td>Total</td><td>2,040</td><td>32,001</td><td>3,926</td><td>107</td><td>38,074</td><td>2,079</td><td>31,707</td><td>4,209</td><td>110</td><td>38,105</td></t<>		Total	2,040	32,001	3,926	107	38,074	2,079	31,707	4,209	110	38,105	
5 Franklin City biel of Wight Southampton Surfax 732 (200) 200 (200) 835 (200) 61 (200) 300 (200) 501 (200) 1,272 (200) 920 (200) 61 (200) 300 (200) 501 (200) 1,272 (200) 920 (200) 61 (200) 300 (200)	3	Portsmouth	4,325	7,825	10,374	890	23,414	4,646	8,593	10,414	883	24,536	
Iste of Wight 942 6.360 1.357 3.3 8.72 1.407 8.475 1.653 3.44 11.402 Sutfink 2.211 9.464 7.039 649 19.298 3.100 10.305 7.248 639 2.106 Sutfork 2.211 9.464 7.039 810 4.4240 5.637 3.100 10.305 7.248 639 2.1065 7.94 4.010 Sutfork 4.75 2.428 638 3.8 2.543 5.44 5.647 3.101 10.305 7.248 1.399 1.229 6.13 1.298	4	Norfolk	8,528	26,356	37,259	811	72,954	12,014	27,463	37,000	808	77,285	
Surfum 521 10.041 907 67 12.28 3.170 10.20 947 7.345 6.39 12.645 Total 20.665 28.675 10.349 310 44.60 5.573 10.140 94.64 5.573 10.140 94.64 5.573 10.140 7.345 6.33 7.794 49.10 6 Burnwork 27.73 6.832 313 10.047 5.543 13.10 10.0265 6.33 32 11.66 Greenville 13.20 6.413 2.425 82.80 10.046 1.445 1.208 1.361 1.361 1.451 1.221 1.203 1.361 33.10 1.022 9.133 1.233 1.221 1.221 1.221 1.221 9.133 1.223 1.221 9.133 1.223 1.221 9.1363 1.221 1.221 9.1363 1.221 9.1363 1.223 1.223 1.223 1.233 1.233 1.233 1.233 1.223 1.233 1.233	5	Franklin City	732	2,006	835	61	3,634	561	1,728	920	63	3,272	
Suffolk Suffolk <t< td=""><td></td><td>Isle of Wight</td><td>942</td><td>6,260</td><td>1,557</td><td>33</td><td>8,792</td><td>1,407</td><td>8,375</td><td>1,653</td><td>34</td><td>11,469</td></t<>		Isle of Wight	942	6,260	1,557	33	8,792	1,407	8,375	1,653	34	11,469	
Total 5,006 28,675 10,349 810 44,840 5.637 31,810 10,865 794 49,105 6 Brunswick 475 24,282 638 38 25,833 54,91 20,944 6,24 37 28,165 Figner 1338 11,18 7,44 63 13,203 44.64 1,286 805 63 14,181 Pince George 1,195 0,214 2,257 808 10,204 1,443 6,447 2,157 10 11,320 States 1,385 1,243 10,21 1,245 80 10,244 64 17,421 13,423 States 1,383 12,233 84 10,64 7,699 9,408 679 101 10,29 19,424 Newport News 1123 14,48 2,128 33,326 4,897 1,848 1,029 9,49,08 State 1,483 14,491 2,124 85 1,483 1,49,19 1,223 <td></td> <td>Southampton</td> <td>521</td> <td>10,941</td> <td>907</td> <td>67</td> <td>12,436</td> <td>499</td> <td>11,402</td> <td>947</td> <td>58</td> <td>12,906</td>		Southampton	521	10,941	907	67	12,436	499	11,402	947	58	12,906	
6 Brunswick Emporia Greenwille 475 475 475 475 475 475 475 475 475 475			2,811		7,050	649	19,978	3,170	10,305	7,345	639	21,459	
Emporia Greensville 475 6,583 1,289 31 10,487 519 9,748 1,369 52 1,064 Greensville 1,270 6,313 2,425 808 10,846 1,443 6,497 2,517 780 11,23 Prince George 1,190 0,233 2,225 83 12,831 1,446 9,946 2,412 13 1,418 1,041 224 7 1,423 Surse 338 12,235 16,160 1,041 1,301 1,45 1,204 13 1,041 2,23 13,343 569 2,131,161 305 12,204 13,243 1,20 13,343 Total 4,222 73,746 4,100 1,041 13,323 1,727 15,285 409 17,713 Newport New-Ciminal Newport New-Ciminal 1,479 13,425 416 1,323 1,324 11,221 11,526 1,029 19,444 Secord New-Ciminal 1,479 13,425 1,041 2,338		Total	5,006	28,675	10,349	810	44,840	5,637	31,810	10,865	794	49,106	
Greensville 338 12,138 7.44 6.3 13,233 4.45 12,286 805 6.3 14,131 Hopewell 1,190 9,283 2,275 83 12,831 1,406 9,786 2,412 83 13,263 Sursex 338 12,233 969 21 13,161 395 12,204 511 20 13,381 Auge Nort News-Coin News-Coin News-Coin News-Coin 1 7,229 3,464 1,054 87,394 4,979 10,299 19,244 Newport News-Coin News-Coin 2,029 3,464 10 1,399 9,469 9,469 10,29 19,466 8 Hampton 4,697 12,683 1,041 4,243 11,221 15,264 16,635 1,029 46,869 8 Hampton 4,697 12,683 1,4418 2,128 33,96 4,958 13,335 14,448 2,140 35,461 9 Charles City 198 756 2,72 6 1,222 13,83 <td>6</td> <td></td> <td>28,169</td>	6											28,169	
Hopewell 1,270 6,313 2,455 808 10,846 1,443 6,497 2,517 780 11,220 Prince George 136 914 2,41 10 1,301 145 1,046 9,786 2,411 2,313 335 12,333 12,133,161 395 12,204 511 2,314 1,314 2,227 3,343 2,223 9,419 2,113,151 345 1,204 511 2,314 1,314 2,22 9,4195 Total 4,222 73,746 8,320 1,054 87,322 4,897 7,9808 8,772 10,102 10,108 Newport News-Chrinial 7,229 364 106 7,699 9,408 6,79 101 10,108 10,141 14,333 11,221 15,564 16,464 2,140 35,461 Gold 4,697 12,643 1,441 2,123 33,25 14,473 5,421 5,143 14,413 5,143 14,413 5,1433 1,414 1,133													
Prince George 1,190 9,283 2,275 83 12,831 1,406 9,786 2,412 88 13,825 Sursex 338 12,233 569 21 13,161 3395 12,204 511 20 13,82 Newport News 1123 18,160 1,054 87,342 4,897 79,808 8,472 10,22 93,448 Newport News/Chinial 72,29 364 106 7,699 9,408 6,79 101 10,188 Newport News/Chinial 7,229 364 106 7,699 9,408 6,79 101 10,188 Newport News/Chinial 7,479 18,425 14,16 7,320 1,727 15,285 409 7,746 8 Hampton 4,697 12,683 14,418 2,128 33,926 4,958 13,535 14,488 2,14 13,18 14,319 3,335 14,488 2,212 4,476 9 Charles City 198 7,265 1,225 </td <td></td>													
Surry 136 914 241 10 1,301 145 1,041 234 7 1,323 Sursex Total 4,222 73,746 8,320 1,054 87,342 4,897 7,9898 8,472 1,022 93,495 7 Newport News 123 18,160 7,699 9,048 67 10,22 10,22 10,22 10,22 10,22 10,22 10,22 10,22 10,22 10,22 10,22 10,22 10,22 10,22 10,22 10,22 10,22 10,23 <		•											
Sussex Total 338 12233 599 21 13,161 395 12,904 511 20 13,261 Newport News Newport News-Chuid 123 18,160 1.041 19,324 86 679 101 1028 19,294 Newport News-Chuid 123 364 15,160 1.041 19,324 86 679 101 10,188 Newport News-Chuid 12,729 13,425 416 15,320 11,277 15,285 409 77,246 8 fiampton 4.697 12,683 14,418 2,128 33,926 4,958 13,535 14,448 2,140 35,841 9 Charles City 198 756 272 6 1,232 183 816 283 6 1,288 6 13,63 5,574 134 4,123 1,343 5,222 1,466 1,383 222 1,476 Mathews 137 1,467 233 101 36,431 2,476		5											
Total 4.222 73,746 8.320 1.054 87,342 4.897 7.9808 8,472 1.022 94,195 7 Neoport News Ciminal Neoport News Ciminal Neoport News-Taffic 123 18,160 1.041 7.9908 6.79 101 1018 10.920 8 Hampton 4.697 12.683 10.641 4.2343 11.221 15.864 10.921 46.949 8 Hampton 4.697 12.663 1.4418 2.128 33.926 4.958 13.535 14.846 2.140 55.841 9 Charles City 198 7.76 2.72 6 12.32 1.343 5.222 1.3508 15.99 13.826 6 Charles City 198 7.76 2.72 6 12.32 1.343 5.222 1.343 5.222 1.343 5.222 1.343 5.222 1.343 3.919 3.222 1.447 3.939 4.222 1.441 1.738 7.650 3.33 2.670 1.344													
Newport News-Civil 123 18,160 1,041 19,242 86 18,125 1,029 19,240 Newport News-Tinffic 1,479 13,425 416 15,320 1,727 15,285 409 17,421 Total 8,831 13,789 18,682 1,041 42,343 11,221 15,964 18,635 1,029 46,646 8 Hampton 4,697 12,683 14,418 2,128 33,920 4,958 13,535 14,848 2,140 35,841 9 Charles City 198 756 272 6 1,232 1183 816 2,83 3,834 391 282 21 4,66 3,938 3,834 391 142 2,661 719 10 3,632 1,448 3,214 3,33 21 4,533 3,222 14 1,733 3,222 14 1,734 3,243 3,323 2,476 1,41 3,33 2,41 1,333 2,41 1,353 1,141												94,199	
Newport News-Criminal Total 7,29 1,479 364 1,479 106 1,479 7,727 15,285 1,227 6,295 1,221 101 1,243 10,29 4,6865 8 Hampton 4,697 12,683 14,418 2,128 33,926 4,958 13,535 14,848 2,140 35,345 9 Charles City King Queen 198 756 277 6 1,323 183 816 283 6 1,288 9 Charles City King William 198 756 277 6 1,323 183 816 283 6 1,288 6 Queen Mathews 1,363 5052 1574 14 4,713 1343 5522 159 10 3535 14,848 221 1,809 103 353 1282 133 344 3919 282 13 343 51,222 133 244 1,864 Middlesex 2,100 6,018 3,174 2,700 14,115 13,23 36,03 2,001 13,174	7	Newport News											
Newport News-Traffic Total 1,479 13,425 416 15,233 1,227 15,285 409 7,424 8 Hampton 4,697 12,683 14,418 2,128 33,926 4,598 1,353 14,848 2,140 35,8481 9 Charles City Gloucester 1,363 5,052 1,574 134 8,123 1,343 5,222 1,580 61 3283 Midglesx 481 3,984 227 21 4,777 544 3,919 222 21 4,667 Mathews 187 1,487 223 14 1,111 187 1,338 222 14 1,036 Middlesx 187 1,487 223 14 1,911 187 1,338 222 14 1,936 Middlesx 1,056 9,255 8,53 5 1,138 1,015 9,828 832 5 1,136 William 1,266 9,172 2,000 6,081 3,174		Newport News-Civil	123		18,160	1,041	19,324	86		18,125	1,029	19,240	
Totai 8,831 13,789 18,682 1,041 42,243 11,221 15,964 18,635 1,029 46,645 8 Hampton 4,697 12,683 14,418 2,128 33,926 4,958 13,535 14,848 2,140 35,837 9 Charles City King & Oucenster 13,33 30,562 1,272 16 13,535 14,848 2,140 35,837 Methews Middlesex 277 256 277 16 13,535 14,848 2,22 150 139 8,262 Methews 13,555 1,077 2,296 710 10 3,535 14,848 2,22 14 1,835 1,029 4,664 Methews 10,55 9,925 833 5 11,835 10,105 9,828 832 3 11,837 10,353 2,227 14,115 2,245 6,037 3,233 2,070 14,515 9,277 15,353 2,223 11,233 2,102 12,124 <th< td=""><td></td><td>Newport News-Criminal</td><td>7,229</td><td>364</td><td>106</td><td></td><td>7,699</td><td>9,408</td><td>679</td><td>101</td><td></td><td>10,188</td></th<>		Newport News-Criminal	7,229	364	106		7,699	9,408	679	101		10,188	
8 Hampton 4.697 12,683 14,418 2,128 33,926 4,958 13,535 14,848 2,140 55,817 9 Charles City Gloucestar King & Queen 13,63 5,052 1,574 134 8,123 13,43 5,222 1,580 139 8,283 Midblesex 1367 5,256 710 10 3,663 442 2,661 711 10 3,653 Midblesex 187 1,487 223 14 1,911 137 1,328 2222 14 1,363 Midblesex 1056 9,925 833 5 11,39 1,015 9,828 832 5 11,487 VerkPequeson 1,056 9,925 833 5 11,39 1,015 9,828 832 5 11,484 VerkPequeson 1,564 8,103 2,634 4 2,991 59,712 Otal Appomattox 319 1,927 601 2,44 2,928 38,7		•			416				15,285	409		17,421	
9 Charles City Gloucester 1363 5,052 1,574 134 8,123 1,343 5,222 1,580 139 8,284 King & Queen 481 3,994 287 21 4,773 544 3,919 282 21 4,766 Mathews 187 1,487 223 14 1,911 137 1,343 5,222 1,18 4,766 Middlesex 187 1,487 223 14 1,911 137 1,358 222 14 1,781 Midlesex 1056 9,925 853 5 11,839 1,015 9,828 832 2,570 14,155 York/Poquoson 1,664 8,103 2,644 98 12,499 1,758 7,652 2,230 102 12,044 Appomattox 319 1,927 691 34 2,866 577 1,530 524 45 2,676 Charlotte 274 1,908 377 30 2,576 <td></td> <td>Total</td> <td>8,831</td> <td>13,789</td> <td>18,682</td> <td>1,041</td> <td>42,343</td> <td>11,221</td> <td>15,964</td> <td>18,635</td> <td>1,029</td> <td>46,849</td>		Total	8,831	13,789	18,682	1,041	42,343	11,221	15,964	18,635	1,029	46,849	
Gloucester 1363 5052 1.574 134 5.222 1.580 139 6.284 King & Queen 43 3,984 287 21 4,773 5.44 3,919 282 21 4,763 Ming William 3,77 2,596 710 0 3,693 442 2,681 719 10 3,632 Middlesex 187 1,487 223 14 1,911 1187 1,338 222 14 1,864 New Kent 1,056 9,925 853 5 1,839 1,015 9,828 832 5 1,564 York/Poquoson 1,664 8,103 2,634 98 12,499 1,758 7,652 2,530 1,02 104 Appomattox 319 1,927 691 34 2,969 577 1,530 524 4 526 2,84 2,919 5,971 10 Appomattox 319 1,927 691 34 2,965<	8	Hampton	4,697	12,683	14,418	2,128	33,926	4,958	13,535	14,848	2,140	35,481	
King & Queen 481 3.984 287 21 4.773 544 3.919 282 21 4.766 King William 377 2.956 710 10 3.693 442 2.681 719 10 3.863 Middlesex 265 1.107 300 24 1.969 295 1.232 313 24 1.864 New Kent 1.056 9.925 833 5 1.88 7.052 2.530 10.02 1.604 Villiamsburg/James City 2.100 6.681 3.174 2.760 14.115 2.245 6.037 3.203 2.670 14.155 York/Poquoson 1.664 8.103 2.034 9.072 59.881 8.012 38.745 9.964 2.991 59.712 10 Appomatrox 319 1.927 691 34 2.971 362 1.862 658 34 2.976 Buckingham 524 1.761 543 41 2.660 377 1.530 524 45 2.676 Charlotte 274	9											1,288	
King William 377 2.596 710 10 3.693 442 2.681 719 10 3.837 Mitclesx 187 1.487 2.33 14 1.911 187 1.353 2.22 14 1.781 Mitclesx 2.65 1.107 300 24 1.666 2.95 1.222 313 24 1.864 New Kent 1.056 9.925 8.83 5 11.839 1.015 9.828 8.32 2.670 14.155 York/Poqueson 1.664 8.103 2.634 9.8 12.499 1.758 7.652 2.530 100 12.044 Total 7.691 39.091 10.027 3.072 59.881 8.012 38.745 9.964 2.991 59.71 10 Appornattox 319 1.927 691 3.4 2.971 362 1.862 658 3.4 2.991 10 Appornattox 319 1.927 6.031 1.020													
Marhews 187 1.487 2.23 14 1.911 187 1.358 2.22 14 1.784 Middlesex 265 1.107 300 24 1.666 295 1.232 313 24 1.866 New Kent 1.065 9.925 833 5 11.333 1.015 9.828 832 5 11.660 Williamsburg/James City 2.100 6.081 3.174 2.760 14.115 2.245 6.037 3.203 2.670 14.157 Total 7,691 39.091 10.027 398 12.927 59.81 8.012 38.745 9.964 2.991 59.712 10 Appomattox 319 1.927 691 34 2.971 362 1.862 658 34 2.916 Buckingham 234 1.935 377 30 2.576 273 1.766 366 28 2.439 Halifax 1.237 3.836 1.585 79 </td <td></td> <td>5</td> <td></td>		5											
Middlesx New Kent 265 1,107 300 24 1,666 295 1,232 313 24 1,666 New Kent 1,056 9,925 853 5 11,839 1,015 9,828 832 5 11,860 Williamsburg/James City 2,100 6,081 3,174 2,760 14,115 2,245 6,037 3,203 2,670 14,155 York/Poquoson 1,664 8,103 2,634 98 12,499 1,758 7,652 2,530 102 12,042 Total 319 1,927 691 34 2,971 362 1,862 658 34 2,991 59,712 10 Appomattox 319 1,927 691 34 2,662 337 1,950 492 25 2,800 Cumberland 224 1,733 347 30 2,576 2,73 1,756 36.6 2,823 2,433 4,174 Haiffax 1,234 9,127		5											
New Kent 1,056 9,925 853 5 11,839 1,015 9,828 832 5 11,680 Williamsburg/James City York/Poquoson Total 2,100 6,081 3,174 2,760 14,115 2,245 6,037 3,203 2,670 14,155 Total 7,691 39,091 10,027 3,072 59,881 8,012 38,745 9,964 2,991 59,712 10 Appomattox 319 1,927 691 34 2,971 362 1,862 658 34 2,991 59,712 10 Appomattox 319 1,927 691 34 2,971 362 1,862 658 34 2,991 59,712 10 Appomattox 319 1,927 691 34 2,971 362 1,862 658 34 2,991 59,712 10 Appomattox 319 1,923 377 30 2,576 2,73 1,766 366 2,824 34<													
Williamsburg/James City York/Poquoson Total 2,100 6,081 3,174 2,760 14,115 2,245 6,037 3,203 2,670 14,155 York/Poquoson Total 1,664 8,103 2,634 98 12,499 1,758 7,652 2,530 102 12,042 10 Appomattox Buckingham 319 1,927 6,017 3,023 2,670 14,155 2,74 1,862 6,83 34 2,991 362 1,862 658 3.4 2,991 10 Appomattox Buckingham 524 1,761 543 41 2,869 577 1,530 524 45 2,670 Cumberland 234 1,935 377 30 2,576 7,766 366 2.8 2,490 Lurenburg 1,237 3,836 1,585 79 6,737 1,352 3,898 1,528 80 6,858 Lurenburg 2,41 1,110 323 36 1,710 2,483 1,250 <td></td>													
York/Poquoson Total 1,664 8,103 2,634 98 12,499 1,758 7,652 2,530 102 12,042 10 Appomattox 319 1,927 691 34 2,971 362 1,862 658 34 2,991 59,712 10 Appomattox 319 1,927 691 34 2,971 362 1,862 658 34 2,991 59,712 10 Appomattox 319 1,927 691 34 2,971 362 1,862 658 34 2,991 59,712 Atriotte 2,24 1,761 543 1,1<20													
Total 7,691 39,091 10,027 3,072 59,881 8,012 38,745 9,964 2,991 59,712 10 Appomattox 319 1,927 691 34 2,971 362 1,862 658 34 2,976 Buckingham 524 1,761 543 41 2,869 577 1,530 524 45 2,676 Charlotte 2,74 1,808 496 24 2,602 337 1,950 492 25 2,804 Cumberland 1,237 3,836 1,585 79 6,737 1,352 3,898 1,528 80 6,858 Lunenburg 2,41 1,110 323 36 1,710 284 1,107 317 36 1,744 McKlenburg 1,234 9,127 2,002 90 12,453 1,250 9,126 1,989 6,067 129 8,067 Total Ap33 2,755 7,017 448													
Bickingham 524 1,761 543 41 2,869 577 1,530 524 45 2,676 Charlotte 274 1,808 496 24 2,602 337 1,950 492 25 2,803 Cumberland 234 1,935 3,77 30 2,576 273 1,766 366 25 2,833 Halifax 1,237 3,836 1,585 79 6,737 1,352 3,898 1,528 80 6,858 Lunenburg 241 1,110 323 36 1,710 284 1,107 317 36 1,744 Mecklenburg 1,234 9,127 2,002 90 12,453 1,250 9,126 1,966 90 12,453 Total 4,933 27,555 7,017 448 39,953 5,330 27,215 6,938 467 39,950 11 Amelia 259 1,420 534 25 2,237 5,916<		•										59,712	
Charlotte 274 1,808 496 24 2,602 337 1,950 492 25 2,804 Cumberland 234 1,935 3,77 30 2,576 273 1,766 366 28 2,433 Halifax 1,237 3,836 1,585 79 6,737 1,352 3,898 1,528 80 6,858 Lunenburg 241 1,110 323 36 1,710 284 1,107 317 36 1,744 Mecklenburg 1,234 9,127 2,002 90 12,453 1,250 9,126 1,986 90 12,452 Prince Edward 6,051 0,605 7,017 448 39,953 5,330 27,215 6,938 467 39,950 11 Amelia 259 1,420 534 2,5 2,238 314 1,426 514 2,5 2,279 Dinwiddie 658 8,339 1,572 1,030 11,599 704 8,662 1,603 1,020 11,988 Nottoway 452 </td <td>10</td> <td>Appomattox</td> <td>319</td> <td></td> <td>691</td> <td>34</td> <td>2,971</td> <td>362</td> <td></td> <td>658</td> <td>34</td> <td>2,916</td>	10	Appomattox	319		691	34	2,971	362		658	34	2,916	
Cumberland Halifax 234 1,935 377 30 2,576 273 1,766 366 28 2,433 Halifax 1,237 3,836 1,585 79 6,737 1,352 3,898 1,528 80 6,858 Lunenburg 241 1,110 323 36 1,710 284 1,107 317 36 1,744 Mecklenburg 1,234 9,127 2,002 90 12,453 1,250 9,126 1,986 90 12,453 Prince Edward 870 6,051 1,000 114 8,035 895 5,976 1,067 129 8,067 Total 259 1,420 534 25 2,238 314 1,426 514 25 2,279 Dinwiddle 658 8,339 1,572 1,030 11,599 704 8,662 1,603 1,020 11,988 Nottoway 452 2,625 8,61 1,912 16,010 2,890 6,060 6,101 1,898 1,694 Powhatan 503		5										2,676	
Halifax 1,237 3,836 1,585 79 6,737 1,352 3,898 1,528 80 6,858 Lunenburg 241 1,110 323 36 1,710 284 1,107 317 36 1,745 Prince Edward 1,234 9,127 2,002 90 12,453 1,250 9,126 1,986 90 12,453 Total 870 6,051 1,000 114 8,035 895 5,776 1,067 129 8,067 Jinwiddle 4,933 27,555 7,017 448 39,953 5,330 27,215 6,938 467 39,950 11 Amelia 259 1,420 534 25 2,238 314 1,426 514 25 2,279 Dinwiddle 658 8,339 1,572 1,030 11,599 704 8,662 1,603 1,020 11,988 Nottoway 452 2,625 867 504 4,448 541 2,615 854 504 4,514 Petersburg 2,297		Charlotte	274		496	24	2,602	337	1,950	492	25	2,804	
Lunenburg Mecklenburg 241 1,110 323 36 1,710 284 1,107 317 36 1,744 Mecklenburg Prince Edward 1,234 9,127 2,002 90 12,453 1,250 9,126 1,986 90 12,452 Prince Edward 870 6,051 1,000 114 8,035 895 5,930 27,215 6,938 467 39,957 Total 4,933 27,555 7,017 448 39,953 5,330 27,215 6,938 467 39,957 Dinwiddie 658 8,339 1,572 1,030 11,999 704 8,662 1,603 1,002 11,988 Nottoway 452 2,625 867 504 4,448 541 2,615 854 504 4,488 Petersburg 2,297 5,991 5,810 1,912 16,010 2,890 6,060 6,101 1,898 16,945 Total 2,033 2,177 782 <td></td> <td>2,433</td>												2,433	
Mecklenburg 1,234 9,127 2,002 90 12,453 1,250 9,126 1,986 90 12,452 Prince Edward 870 6,051 1,000 114 8,035 895 5,976 1,067 129 8,067 Total 4,933 27,555 7,017 448 39,953 5,330 27,215 6,938 467 39,950 11 Amelia 259 1,420 534 25 2,238 314 1,426 514 25 2,275 Dinwiddie 658 8,339 1,572 1,030 11,599 704 8,662 1,603 1,020 11,989 Nottoway 452 2,625 867 504 4,448 541 2,615 854 504 4,514 Petersburg 2,297 5,991 5,810 1,912 16,010 2,899 6,331 731 23 3,674 Total 10,375 39,679 24,669 377 75,100 11,426 41,714 25,060 371 78,571 Colonial H												6,858	
Prince Edward Total 870 6,051 1,000 114 8,035 895 5,976 1,067 129 8,067 39,953 11 Amelia Dinwiddie Nottoway 259 1,420 534 25 2,238 314 1,426 514 25 2,277 6,938 467 39,953 39,953 11 Amelia Dinwiddie Nottoway 259 1,420 534 25 2,238 314 1,426 514 25 2,279 Nottoway 452 2,625 867 504 4,448 541 2,615 854 504 4,514 Petersburg Powhatan 2,297 5,991 5,810 1,912 16,010 2,890 6,060 6,101 1,898 16,949 37,780 5,038 21,04 9,803 3,470 39,457 12 Chesterfield Colonial Heights Total 10,375 39,679 24,669 377 75,100 11,426 41,714 25,060 371 78,571 12,303													
Total 4,933 27,555 7,017 448 39,953 5,330 27,215 6,938 467 39,950 11 Amelia Dinwiddie Nottoway Nottoway Petersburg Powhatan Total 259 1,420 534 25 2,238 314 1,426 514 25 2,275 Nottoway Powhatan Total 452 2,625 867 504 4,448 541 2,615 854 504 4,514 12 Chesterfield Colonial Heights Total 10,375 39,679 24,669 377 75,100 11,426 41,714 25,060 371 78,571 12 Chesterfield Colonial Heights Total 10,375 39,679 24,669 377 75,100 11,426 41,714 25,060 371 78,571 12 Chesterfield Colonial Heights Total 10,375 39,679 24,669 377 75,100 11,426 41,714 25,060 371 78,571 12,303 44,444 26,668 441 83,856 13,457 47,245 <		5											
Dinwiddie 658 8,339 1,572 1,030 11,599 704 8,662 1,603 1,020 11,989 Nottoway 452 2,625 867 504 4,448 541 2,615 854 504 4,514 Petersburg 2,297 5,991 5,810 1,912 16,010 2,890 6,060 6,101 1,898 16,949 Powhatan 503 2,177 782 23 3,485 589 2,331 731 23 3,674 Total 4,169 20,552 9,565 3,494 37,780 5,038 21,094 9,803 3,470 39,405 12 Chesterfield Colonial Heights Total 10,375 39,679 24,669 377 75,100 11,426 41,714 25,060 371 78,571 12,303 44,444 26,668 441 83,856 13,457 47,245 27,065 435 88,202 13 Richmond City Richmond-John Marshall 4,327												8,067 39,950	
Dinwiddie 658 8,339 1,572 1,030 11,599 704 8,662 1,603 1,020 11,989 Nottoway 452 2,625 867 504 4,448 541 2,615 854 504 4,514 Petersburg 2,297 5,991 5,810 1,912 16,010 2,890 6,060 6,101 1,898 16,949 Powhatan 503 2,177 782 23 3,485 589 2,331 731 23 3,674 Total 4,169 20,552 9,565 3,494 37,780 5,038 21,094 9,803 3,470 39,405 12 Chesterfield Colonial Heights Total 10,375 39,679 24,669 377 75,100 11,426 41,714 25,060 371 78,571 12,203 44,444 26,668 441 83,856 2,031 5,531 2,005 64 9,631 12,303 44,444 26,668 3,011 3	11	Amelia	259	1.420	534	25	2.238	314	1.426	514	25	2.279	
Nottoway Petersburg Powhatan Total 452 2,625 867 504 4,448 541 2,615 854 504 4,514 Petersburg Powhatan Total 2,297 5,991 5,810 1,912 16,010 2,890 6,060 6,101 1,898 16,949 10,375 39,679 24,669 377 775,100 11,426 41,714 25,060 371 78,571 12 Chesterfield Colonial Heights Total 10,375 39,679 24,669 377 75,100 11,426 41,714 25,060 371 78,571 12. Chesterfield Colonial Heights Total 10,375 39,679 24,669 377 75,100 11,426 41,714 25,060 371 78,571 12.303 44,444 26,668 441 83,856 2,031 5,531 2,005 64 9,631 12.303 44,444 26,668 3,011 32,479 29,134 3,046 32,180 13. Richmond-Cityi Richmond-John Marshall													
Petersburg Powhatan Total 2,297 5,991 5,810 1,912 16,010 2,890 6,060 6,101 1,898 16,949 Powhatan Total 503 2,177 782 23 3,485 589 2,331 731 23 3,674 10 4,169 20,552 9,565 3,494 37,780 5,038 21,094 9,803 3,470 39,405 12 Chesterfield Colonial Heights Total 10,375 39,679 24,669 377 75,100 11,426 41,714 25,060 371 78,571 12,203 44,444 26,668 441 83,856 2,031 5,531 2,005 64 9,631 12,303 44,444 26,668 441 83,856 13,457 47,245 27,065 435 88,202 13 Richmond City Richmond-John Marshall Richmond-John Marshall 4,327 20,964 883 26,174 5,565 20,035 916 3,046 29,562 14,490 3,853												4,514	
Powhatan Total 503 2,177 782 23 3,485 589 2,331 731 23 3,674 Total 4,169 20,552 9,565 3,494 37,780 5,038 21,094 9,803 3,470 39,405 12 Chesterfield Colonial Heights Total 10,375 39,679 24,669 377 75,100 11,426 41,714 25,060 371 78,571 Colonial Heights Total 1,928 4,765 1,999 64 8,756 2,031 5,531 2,005 64 9,631 12,303 44,444 26,668 441 83,856 13,457 47,245 27,065 435 88,202 13 Richmond City Richmond-John Marshall Richmond-John Marshall 4,327 20,964 883 26,174 5,565 20,035 916 3,046 29,562 14,490 3,853 8,391 827 13,071 4,536 9,144 810 14,490												16,949	
12 Chesterfield Colonial Heights Total 10,375 39,679 24,669 377 75,100 11,426 41,714 25,060 371 78,571 12 Chesterfield Colonial Heights Total 1,928 4,765 1,999 64 8,756 2,031 5,531 2,005 64 9,631 13 Richmond City Richmond-John Marshall Richmond-Marsh 29,468 3,011 32,479 29,134 3,046 32,180 13 Richmond-Marsh 4,327 20,964 883 26,174 5,565 20,035 916 3,046 29,562 14,490 13,071 4,536 9,144 810 14,490				2,177			3,485					3,674	
Colonial Heights 1,928 4,765 1,999 64 8,756 2,031 5,531 2,005 64 9,631 Total 12,303 44,444 26,668 441 83,856 13,457 47,245 27,065 435 88,202 13 Richmond City E Richmond-Civil 29,468 3,011 32,479 29,134 3,046 32,180 Richmond-John Marshall 4,327 20,964 883 26,174 5,565 20,035 916 3,046 29,562 Richmond-Marsh 3,853 8,391 827 13,071 4,536 9,144 810 14,490		Total	4,169	20,552	9,565	3,494	37,780	5,038	21,094	9,803	3,470	39,405	
Total 12,303 44,444 26,668 441 83,856 13,457 47,245 27,065 435 88,202 13 Richmond City Exchange Exchange </td <td>12</td> <td></td> <td>78,571</td>	12											78,571	
13 Richmond City 29,468 3,011 32,479 29,134 3,046 32,180 Richmond-Civil 4,327 20,964 883 26,174 5,565 20,035 916 3,046 29,562 Richmond-Marshall 3,853 8,391 827 13,071 4,536 9,144 810 14,490		-										9,631 88,202	
Richmond-Civil29,4683,01132,47929,1343,04632,180Richmond-John Marshall4,32720,96488326,1745,56520,0359163,04629,562Richmond-Marsh3,8538,39182713,0714,5369,14481014,490	12												
Richmond-Marsh 3,853 8,391 827 13,071 4,536 9,144 810 14,490	.5	Richmond-Civil				3,011						32,180	
											3,046		
		Richmond-Marsh Total	3,853 8,180	8,391 29,355	827 31,178	3,011	13,071 71,724	4,536 10,101	9,144 29,179	810 30,860	6,092	14,490 76,232	

licial				Filings					ispositions		
trict 14	<u>Court</u> Henrico	<u>Criminal</u> 12,620	<u>Traffic</u> 43,937	<u>Civil</u> 25,927	<u>Misc.</u> 1,378	<u>Total</u> 83,862	<u>Criminal</u> 15,606	<u>Traffic</u> 49,800	<u>Civil</u> 25,178	<u>Misc.</u> 1,375	<u>Total</u> 91,9
15	Caroline	848	4,832	1,562	80	7,322	924	4,541	1,459	80	7,0
	Essex	393	4,757	796	32	5,978	456	4,741	819	31	6,0
	Frederickburg	2,341	5,153	4,994	1,224	13,712	2,375	5,059	4,886	1,224	13,5
	Hanover	3,320	12,161	4,969	129	20,579	3,666	12,536	5,041	132	21,3
	King George	779	8,423	768	47	10,017	632	7,181	779	46	8,6
	Lancaster	488	2,039	455	84	3,066	458	2,243	418	85	3,2
	Northumberland	468	1,043	371	20	1,902	523	1,186	389	13	2,1
	Richmond County	298	3,176	1,056	5	4,535	249	3,188	1,063	5	4,5
	Spotsylvania	3,382	5,743	6,905	515	16,545	3,629	5,900	6,926	514	16,9
	Stafford	4,795	12,240	5,716	277	23,028	5,604	12,631	5,716	259	24,
	Westmoreland Total	576 17,688	5,293 64,860	768 28,360	56 2,469	6,693 113,377	715 19,231	5,288 64,494	708 28,204	57 2,446	6, 114,
6	Albemarle	2,369	7,584	4,304	326	14,583	2,391	6,629	4,282	322 922	13,
	Charlottesville Culpeper	1,487 1,400	2,167 5,999	1,778 2,107	918 118	6,350 9,624	1,499 1,655	2,000	1,755 2,221	922 114	6, 10
	Fluvanna	608	2,459	2,107	48	9,624 3,897	571	6,201 2,601	760	47	10, 3,
	Goochland	407	3,935	607	40	4,958	428	3,699	582	47	3, 4,
	Greene	430	2,292	709	50	3,481	428	2,267	681	49	3,
	Louisa	1,060	3,554	1,641	79	6,334	1,112	3,208	1,723	79	5, 6,
	Madison	202	3,095	409	9	3,715	226	2,776	370	9	3,
	Orange	947	5,641	1,511	53	8,152	1,001	5,688	1,532	52	8,
	Total	8,910	36,726	13,848	1,610	61,094	9,355	35,069	13,906	1,601	59
,	Arlington	4,559	26,514	5,035	738	36,846	4,797	31,288	5,090	707	41,
	Falls Church	150	539	201		890	211	436	218		
	Total	4,709	27,053	5,236	738	37,736	5,008	31,724	5,308	707	42
3	Alexandria	2,620	11,539	5,013	779	19,951	2,928	12,470	5,452	755	21
•	Fairfax County	15,542	100,400	26,575	3,913	146,430	17,880	103,245	26,917	3,934	151
	Fairfax City Total	216 15,758	2,634 103,034	39 26,614	3,913	2,889 149,319	254 18,134	2,495 105,740	42 26,959	3,934	2 154
D	Fauquier	2,056	12,822	1,766	36	16,680	2,134	12,374	1,579	45	16
	Loudoun	4,905	28,444	16,210	869	50,428	5,721	28,851	15,684	867	51
	Rappahannock	263	2,752	247	4	3,266	313	2,588	244	6	3
	Total	7,224	44,018	18,223	909	70,374	8,168	43,813	17,507	918	70
1	Henry	1,488	5,488	2,446	375	9,797	1,595	5,831	2,460	357	10
	Martinsville	985	2,377	1,029	469	4,860	1,167	2,915	1,067	461	5,
	Patrick Total	437 2,910	1,548 9,413	477 3,952	70 914	2,532 17,189	423 3,185	1,661 10,407	494 4,021	69 887	2 18
2	Danville	3,432	5,047	4,722	1,210	14,411	3,438	5,032	4,657	1,236	14
2	Franklin County	1,655	5,680	2,309	1,210	9,793	2,105	5,533	2,394	1,230	14
	Pittsylvania	969	6,820	2,551	189	10,529	1,010	7,062	2,527	193	10
	Total	6,056	17,547	9,582	1,548	34,733	6,553	17,627	9,578	1,578	35
3	Roanoke County	4,425	7,637	10,346	1,249	23,657	5,613	8,313	10,743	1,242	25
-	Roanoke City	2,670	17,522	3,507	1,082	24,781	3,109	15,790	3,590	1,080	23
	Salem	1,386	3,896	1,427	1,046	7,755	1,408	3,746	1,366	1,045	
	Total	8,481	29,055	15,280	3,377	56,193	10,130	27,849	15,699	3,367	57
ŀ	Amherst	1,129	3,942	1,575	131	6,777	1,172	4,419	1,534	125	7
	Bedford County/City	1,988	5,231	2,797	220	10,236	2,262	5,391	2,901	220	10
	Campbell	1,453	4,253	3,239	114	9,059	1,689	4,296	3,396	116	ç
	Lynchburg	4,847	5,105	5,767	1,250	16,969	5,634	5,510	5,793	1,257	18
	Nelson	685	2,272	562	42	3,561	854	2,316	577	60	3
	Total	10,102	20,803	13,940	1,757	46,602	11,611	21,932	14,201	1,778	49
;	Alleghany/Covington	1,008	4,748	1,026	363	7,145	1,013	4,449	999	369	e
	Augusta	2,234	11,274	2,191	795	16,494	2,857	12,389	2,298	1,083	18
	Bath	194	2,455	101	18	2,768	213	2,488	97	17	2
	Botetourt	1,228	10,446	1,083	51	12,808	1,281	9,825	1,028	46	12
	Buena Vista	283	929	254	20	1,486	356	756	273	20	1
	Craig	269	782	167	7	1,225	305	808	146	7	1
	Highland	123	759	35	4	921	126	707	35	4	10
	Lexington/Rockbridge	1,557	7,419	1,125	107	10,208	1,630	7,399	1,132	108	10
	Staunton	1,532	4,647	1,539	2,032	9,750	2,114	4,217	1,549	1,992	9
	Waynesboro Total	1,013 9,441	731 44,190	2,585 10,106	267 3,664	4,596 67,401	1,126 11,021	852 43,890	2,596 10,153	267 3,913	4 68
5	Clarke	561 3 190	3,113	349	10 120	4,033	443	2,422	414	19 143	3
	Frederick	3,190	7,515	2,687	129	13,521	3,496	7,474	2,682	143	13
	Page Rockingham/Harrisonhurg	971 5 689	1,850	1,372	66 745	4,259	1,201	3,651	1,406	79 755	6
	Rockingham/Harrisonburg Shenandoah	5,689 1,878	12,892 4,926	8,541 1,608	745 76	27,867 8,488	5,574 1,653	19,230 6,535	9,695 1,728	755 102	35 10
		1,070									
		2 576	4167	1 /ux	ui					108	
	Warren Winchester	2,576 1,772	4,167 2,380	1,798 2,662	91 439	8,632 7,253	2,525 2,081	5,785 2,606	1,897 2,283	108 461	10 7

]	Filings						D	ispositions		
Judicial	L			j _							
District	Court	Criminal	Traffic	Civil	Misc.	Total	<u>Criminal</u>	Traffic	Civil	Misc.	Total
27	Bland	231	3,190	161	19	3,601	250	4,729	184	9	5,172
	Carroll	1,428	15,024	865	124	17,441	1,247	15,066	868	118	17,299
	Floyd	176	887	365	46	1,474	224	1,354	362	26	1,966
	Galax	916	1,233	463	315	2,927	806	1,277	483	315	2,881
	Giles	613	5,371	819	68	6,871	629	5,842	780	85	7,336
	Grayson	444	806	562	80	1,892	448	838	506	77	1,869
	Montgomery	2,719	9,833	3,619	678	16,849	3,118	9,906	3,545	676	17,245
	Pulaski	2,316	9,438	1,528	593	13,875	2,400	11,497	1,712	504	16,113
	Radford	787	1,300	590	87	2,764	985	905	720	84	2,694
	Wythe	1,831	13,355	1,401	174	16,761	1,744	12,116	1,427	193	15,480
	Total	11,461	60,437	10,373	2,184	84,455	11,851	63,530	10,587	2,087	88,055
28	Bristol	1,591	7,064	1,101	469	10,225	2,064	7,719	1,112	468	11,363
	Smyth	1,533	11,791	1,404	1,404	16,132	1,527	13,670	1,351	1,397	17,945
	Washington	2,402	15,398	1,915	326	20,041	3,213	15,334	1,932	136	20,615
	Total	5,526	34,253	4,420	2,199	46,398	6,804	36,723	4,395	2,001	49,923
29	Buchanan	1,314	2,739	1,643	30	5,726	1,617	2,982	1,709	30	6,338
	Dickenson	856	2,004	599	222	3,681	914	2,336	608	221	4,079
	Russell	1,210	4,068	1,206	505	6,989	1,358	3,954	1,219	507	7,038
	Tazewell	2,209	5,231	2,164	113	9,717	2,473	5,352	2,215	117	10,157
	Total	5,589	14,042	5,612	870	26,113	6,362	14,624	5,751	875	27,612
30	Lee	1,339	2,783	821	63	5,006	1,450	2,971	799	63	5,283
	Scott	1,393	4,997	571	33	6,994	1,841	5,647	599	34	8,121
	Wise/Norton	2,549	5,517	2,170	169	10,405	3,234	5,995	2,011	169	11,409
	Total	5,281	13,297	3,562	265	22,405	6,525	14,613	3,409	266	24,813
	Prince William/Manassas/ Manassas										
31	Park	13,213	44,708	21,110	1,241	80,272	14,248	45,781	22,468	1,269	83,766
C			4 0 6 7 4 0 7	404 757		4 070 46 5	204.000		400.075		1 0 6 7 0 7 7
State		257,108	1,067,493	494,757	53,056	1,872,414	291,082	1,121,822	498,973	56,056	1,967,933

J&DR District Data by Locality

	Filings Dispositions					Population				
Judicial										Percent
<u>District</u> 1	Court Chesapeake	Juvenile 6,697	Adult_ 7,074	<u>Total</u> 13,771	Juvenile 6,759	<u>Adult</u> 7,494	<u>Total</u> 14,253	2020 249,422	2021 250,256	<u>Change</u> 0.3%
2	Virginia Beach	12,142	12,394	24,536	12,193	12,939	25,132	459,470	458,028	-0.3%
2A	Accomack	829	801	1,630	826	856	1,682	33,413	33,322	-0.3%
	Northampton	379	333	712	358	352	710	12,282	12,222	-0.5%
	Total	1,208	1,134	2,342	1,184	1,208	2,392	45,695	45,544	-0.3%
3	Portsmouth	3,132	5,820	8,952	3,175	6,033	9,208	97,915	97,883	0.0%
4	Norfolk	6,558	9,051	15,609	6,698	10,234	16,932	238,005	238,102	0.0%
5	Franklin City	394	508	902	344	556	900	8,180	8,064	-1.4%
	Isle of Wight	874	838	1,712	858	845	1,703	38,606	38,944	0.9%
	Southampton	441	491	932	410	523	933	17,996	17,880	-0.6%
	Suffolk	2,776	3,218	5,994	2,836	3,543	6,379	94,324	96,130	1.9%
	Total	4,485	5,055	9,540	4,448	5,467	9,915	159,106	161,018	1.2%
6	Brunswick	412	393	805	414	411	825	15,849	15,813	-0.2%
	Emporia	255	422	677	224	477	701	5,766	5,628	-2.4%
	Greensville	337	344	681	346	345	691	11,391	11,080	-2.7%
	Hopewell	1,048	1,129	2,177	1,019	1,089	2,108	23,033	22,976	-0.2%
	Prince George	752	830	1,582	745	867	1,612	43,010	43,209	0.5%
	Surry	120	159	279	136	124	260	6,561	6,569	0.1%
	Sussex	287	235	522	303	263	566	10,829	10,409	-3.9%
	Total	3,211	3,512	6,723	3,187	3,576	6,763	116,439	115,684	-0.6%
7	Newport News Newport News-Civil	4,248	7,925	12,173	4,590	9,082	13,672	186,247	185,082	-0.6%
	Newport News-Criminal									
	Newport News-Traffic	4.2.40	7.005	10 170	4 500	0.000	12 (72	106.047	105 000	0.604
	Total	4,248	7,925	12,173	4,590	9,082	13,672	186,247	185,082	-0.6%
8	Hampton	4,859	5,921	10,780	4,919	6,342	11,261	137,148	136,581	-0.4%
9	Charles City	200	123	323	186	120	306	6,773	6,696	-1.1%
	Gloucester	1,076	1,073	2,149	1,133	1,117	2,250	38,711	38,731	0.1%
	King & Queen	175	164	339	152	138	290	6,608	6,606	0.0%
	King William	451	568	1,019	458	566	1,024	17,810	18,026	1.2%
	Mathews	221	151	372	192	172	364	8,533	8,495	-0.4%
	Middlesex	243	280	523	219	287	506	10,625	10,586	-0.4%
	New Kent	579	528	1,107	591	506	1,097	22,945	23,564	2.7%
	Williamsburg/James City	1,936	2,139	4,075	1,935	2,206	4,141	94,271	94,582	0.3%
	York/Poquoson	1,332	1,570	2,902	1,488	1,615	3,103	82,505	82,833	0.4%
	Total	6,213	6,596	12,809	6,354	6,727	13,081	288,781	290,119	0.5%
10	Appomattox	558	533	1,091	590	542	1,132	16,119	16,206	0.5%
	Buckingham	499	455	954	475	446	921	16,824	16,711	-0.7%
	Charlotte	314	294	608	277	306	583	11,529	11,526	0.0%
	Cumberland	267	326	593	296	307	603	9,675	9,713	0.4%
	Halifax	755	1,294	2,049	810	1,320	2,130	34,022	33,704	-0.9%
	Lunenburg	332	421	753	356	426	782	11,936	11,848	-0.7%
	Mecklenburg	944	1,053	1,997	913	1,066	1,979	30,319	30,087	-0.8%
	Prince Edward Total	444 4,113	614 4,990	1,058 9,103	465 4,182	582 4,995	1,047 9,177	22,417 152,841	22,033 151,828	-1.7% -0.7%
11	Amelia	288	378	666	313	362	675	13,265	13,300	0.3%
	Dinwiddie	840	1,004	1,844	872	1,091	1,963	27,947	27,989	0.2%
	Nottoway	455	524	979	407	528	935	15,642	15,604	-0.2%
	Petersburg	1,310	1,927	3,237	1,289	2,176	3,465	33,458	32,912	-1.6%
	Powhatan	587	486	1,073	594	514	1,108	30,333	30,445	0.4%
	Total	3,480	4,319	7,799	3,475	4,671	8,146	120,645	120,250	-0.3%
12	Chesterfield	8,743	9,207	17,950	9,024	9,196	18,220	364,548	369,943	1.5%
	Colonial Heights	657	893	1,550	687	975	1,662	18,170	18,071	-0.5%
	Total	9,400	10,100	19,500	9,711	10,171	19,882	382,718	388,014	1.4%

			Filings			ispositions		P	opulation	
Judicial District	Court	Juvenile	Adult	<u>Total</u>	Juvenile	Adult	<u>Total</u>	<u>2020</u>	<u>2021</u>	Percent Change
13	Richmond City Richmond-Civil Richmond-John Marshall Richmond-Marsh	5,600	8,463	14,063	5,621	9,043	14,664	226,610	226,623	0.0%
	Total	5,600	8,463	14,063	5,621	9,043	14,664	226,610	226,623	0.0%
14	Henrico	6,534	7,819	14,353	6,920	8,057	14,977	334,389	336,226	0.5%
15	Caroline	1,039	1,108	2,147	1,020	1,176	2,196	30,887	31,552	2.2%
	Essex	380	372	752	381	424	805	10,599	10,641	0.4%
	Frederickburg	1,246	1,050	2,296	1,166	1,065	2,231	27,982	27,596	-1.4%
	Hanover	2,309	2,403	4,712	2,463	2,447	4,910	109,979	110,903	0.8%
	King George	762	564	1,326	742	599	1,341	26,723	27,021	1.1%
	Lancaster	297	264	561	263	285	548	10,919	10,945	0.2%
	Northumberland	257	317	574	225	331	556	11,839	11,634	-1.7%
	Richmond County	181	175	356	133	155	288	8,923	8,947	0.3%
	Spotsylvania	3,571	3,964	7,535	3,738	4,068	7,806	140,032	141,652	1.2%
	Stafford	3,640	4,000	7,640	3,927	4,566	8,493	156,927	159,247	1.5%
	Westmoreland	670	669	1,339	681	692	1,373	18,477	18,538	0.3%
	Total	14,352	14,886	29,238	14,739	15,808	30,547	553,287	558,676	1.0%
16	Albemarle	1,564	1,821	3,385	1,561	1,816	3,377	112,395	114,424	1.8%
	Charlottesville	730	1,294	2,024	789	1,296	2,085	51,050	51,079	0.1%
	Culpeper	1,477	1,800	3,277	1,401	1,803	3,204	52,552	53,097	1.0%
	Fluvanna	641	558	1,199	630	584	1,214	27,249	27,556	1.1%
	Goochland	425	350	775	475	375	850	24,727	25,139	1.7%
	Greene	556	461	1,017	515	439	954	20,552	21,030	2.3%
	Louisa	1,183	1,357	2,540	1,213	1,430	2,643	37,596	38,364	2.0%
	Madison	370	312	682	377	323	700	13,837	13,871	0.2%
	Orange	926	1,260	2,186	1,018	1,284	2,302	36,254	36,341	0.2%
	Total	7,872	9,213	17,085	7,979	9,350	17,329	376,212	380,901	1.2%
17	Arlington	1,592	1,663	3,255	1,572	1,641	3,213	238,643	237,107	-0.6%
	Falls Church	67	47	114	69	44	113	14,658	14,614	-0.3%
	Total	1,659	1,710	3,369	1,641	1,685	3,326	253,301	251,721	-0.6%
18	Alexandria	1,932	2,195	4,127	1,956	2,324	4,280	159,467	158,675	-0.5%
19	Fairfax County Fairfax City	7,508	9,193	16,701	9,034	9,446	18,480	1,150,309 24,146	1,145,333	-0.4%
	Total	7,508	9,193	16,701	9,034	9,446	18,480	1,174,455	24,107 1,169,440	-0.2% -0.4%
20	Fouquior	1,379	1,252	2,631	1,388	1,283	2,671	72,972	73,291	0.4%
20	Fauquier Loudoun	2,706	3,552	6,258	2,710	3,836	6,546	420,959	425,204	1.0%
	Rappahannock	183	129	312	189	157	346	7,348	423,204 7,406	0.8%
	Total	4,268	4,933	9,201	4,287	5,276	9,563	501,279	505,901	0.8%
21	Henry	1,799	2,338	4,137	1,791	2,413	4,204	50,948	50,000	-1.9%
	Martinsville	628	916	1,544	667	989	1,656	13,485	13,436	-0.4%
	Patrick	637	570	1,207	601	567	1,168	17,608	17,554	-0.3%
	Total	3,064	3,824	6,888	3,059	3,969	7,028	82,041	80,990	-1.3%
22	Danville	1,245	3,084	4,329	1,204	3,156	4,360	42,590	42,597	0.0%
	Franklin County	2,234	1,943	4,177	2,429	2,194	4,623	54,477	54,188	-0.5%
	Pittsylvania	1,888	1,759	3,647	1,791	1,882	3,673	60,501	60,142	-0.6%
	Total	5,367	6,786	12,153	5,424	7,232	12,656	157,568	156,927	-0.4%
23	Roanoke County	3,735	4,949	8,684	3,854	5,105	8,959	96,929	96,546	-0.4%
-	Roanoke City	2,612	2,283	4,895	2,696	2,400	5,096	100,011	99,883	-0.1%
	Salem	847	790	1,637	889	837	1,726	25,346	25,060	-1.1%
	Total	7,194	8,022	15,216	7,439	8,342	15,781	222,286	221,489	-0.4%
24	Amherst	1,009	1,187	2,196	930	1,223	2,153	31,307	31,491	0.6%
	Bedford County/City	2,674	2,078	4,752	2,857	2,124	4,981	79,462	79,865	0.5%
	Campbell	1,517	1,805	3,322	1,487	1,794	3,281	55,696	55,682	0.0%
	Lynchburg	3,180	2,904	6,084	3,112	3,034	6,146	80,395	80,054	-0.4%
	Nelson	426	548	974	455	435	890	14,775	14,820	0.3%
	Total	8,806	8,522	17,328	8,841	8,610	17,451	261,635	261,912	0.1%
Si	apreme Court of Virginia	2021 State	e of the Ju	diciary R	leport				54	

			Filings			ispositions		P	opulation	
<u>Judicial</u> District	Court	Juvenile	Adult	Total	luvonilo	Adult	Total	2020	<u>2021</u>	Percent Change
25	<u>Court</u> Alleghany/Covington	<u>Juvenile</u> 807	<u>Adult</u> 974	<u>10tai</u> 1,781	<u>Juvenile</u> 782	<u>Adult</u> 1,016	<u>10tai</u> 1,798	2020 20,960	<u>2021</u> 20,880	<u>Change</u> -0.4%
25	Augusta	1,644	1,957	3,601	1,738	2,121	3,859	77,487	77,598	0.1%
	Bath	143	110	253	140	102	242	4,209	4,276	1.6%
	Botetourt	863	670	1,533	859	699	1,558	33,596	33,642	0.1%
	Buena Vista	218	171	389	231	193	424	6,641	6,628	-0.2%
	Craig	192	124	316	181	133	314	4,892	4,885	-0.1%
	Highland	35	35	70	38	36	74	2,232	2,226	-0.3%
	Lexington/Rockbridge	769	1,267	2,036	781	1,048	1,829	30,129	29,993	-0.5%
	Staunton	1,008	1,180	2,188	1,046	1,252	2,298	25,750	25,874	0.5%
	Waynesboro	797	1,274	2,071	861	1,435	2,296	22,196	22,349	0.7%
	Total	6,476	7,762	14,238	6,657	8,035	14,692	228,092		0.1%
	Total	0,470	7,702	14,230	0,057	0,055	14,092	228,092	228,351	0.1%
26	Clarke	311	209	520	314	227	541	14,783	14,888	0.7%
	Frederick	2,224	2,063	4,287	2,263	2,090	4,353	91,419	92,981	1.7%
	Page	920	867	1,787	917	901	1,818	23,709	23,629	-0.3%
	Rockingham/Harrisonburg	3,210	3,144	6,354	3,111	3,493	6,604	138,567	138,931	0.3%
	Shenandoah	1,414	1,620	3,034	1,443	1,669	3,112	44,186	44,396	0.5%
	Warren	1,326	1,686	3,012	1,401	1,707	3,108	40,727	41,057	0.8%
	Winchester	1,313	1,220	2,533	1,259	1,240	2,499	28,120	28,021	-0.4%
	Total	10,718	10,809	21,527	10,708	11,327	22,035	381,511	383,903	0.6%
27	Bland	161	112	273	167	112	279	6,270	6,210	-1.0%
	Carroll	925	938	1,863	1,052	1,050	2,102	29,155	28,819	-1.2%
	Floyd	467	368	835	417	354	771	15,476	15,347	-0.8%
	Galax	475	419	894	525	413	938	6,720	6,747	0.4%
	Giles	844	606	1,450	786	606	1,392	16,787	16,648	-0.8%
	Grayson	338	492	830	387	433	820	15,333	15,240	-0.6%
	Montgomery	1,472	1,844	3,316	1,512	1,952	3,464	101,323	101,938	0.6%
	Pulaski	1,342	1,555	2,897	1,347	1,691	3,038	33,800	33,660	-0.4%
	Radford	524	469	993	540	473	1,013	17,604	16,930	-3.8%
	Wythe	1,221	1,155	2,376	1,129	1,145	2,274	28,290	28,015	-1.0%
	Total	7,769	7,958	15,727	7,862	8,229	16,091	270,758	269,554	-0.4%
28	Bristol	929	899	1,828	964	979	1,943	17,219	17,231	0.1%
	Smyth	1,510	1,311	2,821	1,480	1,334	2,814	29,800	29,523	-0.9%
	Washington	1,491	1,481	2,972	1,508	1,542	3,050	53,935	54,079	0.3%
	Total	3,930	3,691	7,621	3,952	3,855	7,807	100,954	100,833	-0.1%
29	Buchanan	942	650	1,592	942	684	1,626	20,355	19,982	-1.8%
	Dickenson	576	495	1,071	600	541	1,141	14,124	13,902	-1.6%
	Russell	923	1,143	2,066	931	1,269	2,200	25,781	25,639	-0.6%
	Tazewell	1,628	1,471	3,099	1,680	1,439	3,119	40,429	39,763	-1.6%
	Total	4,069	3,759	7,828	4,153	3,933	8,086	100,689	99,286	-1.4%
30	Lee	648	903	1,551	626	870	1,496	22,173	22,116	-0.3%
50	Scott	751	578	1,329	708	600	1,308	21,576	21,534	-0.2%
	Wise/Norton	2,093	1,774	3,867	1,977	1,722	3,699	39,817	39,515	-0.8%
	Total	3,492	3,255	6,747	3,311	3,192	6,503	83,566	83,165	-0.5%
31	Prince William/Manassas/ Manassas Park	7,002	8,988	15,990	7,048	9,333	16,381	542,195	542,646	0.1%
21		7,002	0,000	13,220	7,070	د د د ر	10,501	542,155	5 12,040	0.170
State		187,358	215,679	403,037	191,506	225,985	417,491	8,644,727	8,655,608	0.1%

	General District				J&D	R		Combi	ned		Dist	rict Totals	3	
Dist	RR Days	Sub Days	Total \$	RR Days	Sub Days	Total \$	RR Days	Sub Days	Total \$	Total Days	Total \$	Util FTE	Cur FTE	Days/ Judge
01	13.0	86.5	20,550	20.0	42.0	13,400	0.0	0.0	0	161.5	33,950	.646	8	20.19
02	21.0	35.5	12,350	192.0	141.5	76,300	0.0	0.0	0	390.0	88,650	1.56	13	30.00
03	9.0	102.0	22,650	19.0	62.0	17,150	0.0	0.0	0	192.0	39,800	.768	5	38.40
04	63.0	239.0	63,550	89.0	82.5	38,500	0.0	0.0	0	473.5	102,050	1.894	11	43.05
05	48.0	8.0	13,600	23.0	19.0	9,550	61.0	3.5	15,950	162.5	39,100	.65	5	32.50
06	0.0	0.0	0	0.0	0.0	0	146.0	53.0	47,100	199.0	47,100	.796	8	24.88
07	146.0	16.5	39,800	75.0	57.5	30,300	0.0	0.0	0	295.0	70,100	1.18	8	36.88
08	89.0	24.0	27,050	11.0	58.0	14,350	0.0	0.0	0	182.0	41,400	.728	б	30.33
09	63.0	84.0	32,300	140.0	48.5	44,700	7.0	4.0	2,550	346.5	79,550	1.386	7	49.50
10	31.0	3.0	8,350	16.0	19.0	7,800	17.0	3.0	4,850	89.0	21,000	.356	б	14.83
11	7.0	16.5	5,050	12.0	4.0	3,800	18.0	22.0	8,900	79.5	17,750	.318	б	13.25
12	210.0	129.0	78,300	42.0	97.5	30,000	0.0	0.0	0	478.5	108,300	1.914	11	43.50
13	115.0	180.0	64,750	98.0	59.0	36,050	0.0	0.0	0	452.0	100,800	1.808	11	41.09
14	98.0	86.5	41,800	141.0	60.5	47,350	0.0	0.0	0	386.0	89,150	1.544	10	38.60
15	299.0	90.5	92,850	82.0	153.0	51,100	13.0	27.0	8,650	664.5	152,600	2.658	17	39.09
16	75.0	4.5	19,650	33.0	4.0	9,050	40.0	0.0	10,000	156.5	38,700	.626	10	15.65
17	59.0	9.0	16,550	8.0	38.0	9,475	1.0	0.5	225	115.5	26,250	.462	5	23.10
18	53.0	14.0	16,050	10.0	38.5	10,200	0.0	0.0	0	115.5	26,250	.462	4	28.88
19	255.0	101.0	83,950	76.0	150.5	49,100	0.0	0.0	0	582.5	133,050	2.33	20	29.13
20	172.0	25.5	48,100	52.0	58.5	24,700	23.0	1.5	6,050	332.5	78,850	1.33	7	47.50
21	31.0	7.0	9,150	72.0	1.0	18,200	0.0	0.0	0	111.0	27,350	.444	4	27.75
22	18.0	37.0	11,900	73.0	28.5	23,950	0.0	0.0	0	156.5	35,850	.626	6	26.08
23	43.0	56.5	22,050	99.0	23.0	29,350	6.0	16.0	4,700	243.5	56,100	.974	9	27.06
24	82.0	19.0	24,300	60.0	28.0	20,600	0.0	0.0	0	189.0	44,900	.756	9	21.00
25	69.0	61.0	29,450	38.0	51.5	19,800	29.0	10.5	9,350	259.0	58,600	1.036	9	28.78
26	123.0	40.5	38,850	53.0	96.0	32,450	0.0	0.0	0	312.5	71,300	1.25	12	26.04
27	74.0	37.0	25,900	13.0	73.5	17,950	11.0	49.0	12,550	257.5	56,400	1.03	10	25.75
28	46.0	81.0	27,700	6.0	7.5	3,000	0.0	0.0	0	140.5	30,700	.562	6	23.42
29	0.0	11.0	2,200	0.0	4.0	800	0.0	41.0	8,200	56.0	11,200	.224	5	11.20
30	0.0	8.0	1,600	8.0	19.0	5,800	3.0	3.0	1,350	41.0	8,750	.164	5	8.20
31	109.0	38.0	34,850	50.0	163.0	45,100	0.0	0.0	0	360.0	79,950	1.44	10	36.00
32	41.0	65.0	23,250	16.0	3.0	4,600	0.0	0.0	0	125.0	27,850	.5	3	41.67
Total	2,462.0	1,716.0	\$958,450.00	1627.0	1,691.5	\$744,475	375.0	234.0	\$140,425	8,105.5	\$1,843,350	32.422	266	29.48

Utilization of Substitute and Retired Recalled Judges January 1, 2021 to December 31, 2021

Utilization of Retired Recalled Circuit Judges January 1, 2021 to December 31, 2021

District	RR Days	Total \$	FTE	Util FTE
01	144	\$36,000	5	0.58
02	185	\$46,250	8	0.74
03	123	\$30,750	4	0.49
04	53	\$13,250	8	0.21
05	115	\$28,750	4	0.46
06	31	\$7,750	3	0.12
07	111	\$27,750	5	0.44
08	139	\$34,750	3	0.56
09	202	\$50,500	4	0.81
10	76	\$19,000	4	0.30
11	22	\$5,500	3	0.09
12	109	\$27,250	б	0.44
13	224	\$56,000	7	0.90
14	12	\$3,000	5	0.05
15	281	\$70,250	11	1.12
16	198	\$49,500	б	0.79
17	8	\$2,000	4	0.03
18	32	\$8,000	3	0.13
19	35	\$8,750	15	0.14
20	173	\$43,250	5	0.69
21	28	\$7,000	3	0.11
22	33	\$8,250	4	0.13
23	37	\$9,250	5	0.15
24	50	\$12,500	б	0.20
25	31	\$7,750	б	0.12
26	55	\$13,750	8	0.22
27	47	\$11,750	6	0.19
28	24	\$6,000	4	0.10
29	12	\$3,000	5	0.05
30	13	\$3,250	4	0.05
31	206	\$51,500	6	0.82
32	32	\$8,000	0	0.13
Total:	2841.0	\$710,250	170	

* The Number of Days is a count of how many days worked.

Circuit Courts Commonwealth Expenditures Summary 1 July 2020 - 30 June 2021

Circuit	Employee Compensation	Wages/ Sub-Judges	Fringe Benefits	Travel	Supplies	Criminal Fund	Misc.	Total Expenditures
01	838,503	53,750	437,779	2,763	23,485	880,088	6,771	2,243,139
02	1,391,955	61,250	712,479	8,473	19,060	941,425	9,042	3,143,684
03	681,991	31,750	340,555	1,182	20,685	409,098	7,000	1,492,261
04	1,406,607	19,500	710,580	1,117	0	1,532,693	9,283	3,679,782
05	703,307	33,538	355,000	13,198	14,988	561,756	1,353	1,683,140
06	351,652	6,500	167,676	12,992	9,219	870,325	0	1,418,365
07	852,573	45,000	427,716	5,132	8,115	898,266	2,329	2,239,130
08	703,304	50,500	339,128	2,781	8,930	733,789	3,986	1,842,418
09	703,304	92,250	357,546	10,664	29,626	1,502,027	-1,552	2,693,864
10	703,304	22,250	350,592	20,118	17,389	1,350,628	2,763	2,467,043
11	527,478	7,000	267,578	12,478	11,659	914,675	3,000	1,743,867
12	1,054,956	50,500	529,248	5,673	21,612	2,151,113	5,845	3,818,946
13	1,360,104	54,500	682,299	8,000	20,610	1,645,302	1,023	3,771,838
14	852,878	11,250	442,456	1,134	5,721	2,109,637	3,106	3,426,181
15	1,934,085	85,000	954,367	15,375	46,646	3,754,122	12,915	6,802,510
16	1,054,956	67,000	573,840	24,882	20,682	2,033,128	3,604	3,778,092
17	703,304	2,750	352,351	213	4,892	417,597	1,533	1,482,640
18	395,220	6,000	183,604	1,078	0	228,964	3,000	817,866
19	2,637,389	11,500	1,277,200	1,311	0	1,127,907	17,156	5,072,463
20	879,130	32,500	447,539	9,488	2,498	623,814	7,642	2,002,610
21	351,652	10,000	188,604	4,128	10,659	1,202,836	4,189	1,772,067
22	666,368	13,250	351,669	9,548	17,504	1,455,226	6,037	2,519,602
23	879,130	15,000	445,326	1,407	23,392	1,117,252	4,646	2,486,152
24	1,054,956	16,500	557,183	8,358	34,580	2,262,385	2,916	3,936,877
25	1,044,965	14,250	497,048	6,008	18,358	1,721,866	5,572	3,308,067
26	1,406,607	16,250	700,509	17,394	33,518	2,412,772	4,096	4,591,147
27	1,054,956	11,250	545,303	27,971	19,179	2,957,218	5,300	4,621,176
28	703,304	5,500	341,162	13,864	17,511	1,424,487	1,910	2,507,738
29	879,130	1,500	463,803	1,658	19,684	1,663,322	2,940	3,032,037
30	553,119	3,731	291,147	15,578	16,608	1,935,990	6,658	2,822,832
31	1,058,252	40,500	511,064	3,690	13,756	1,396,951	5,971	3,030,185
32	0	9,500	727	5,015	3,914	557,129	1,872	578,157
	29,388,436	901,519	14,803,079	272,673	514,476	44,793,786	151,907	90,825,875

	-			
Circuit/ District	Circuit Court Criminal Fund	District Court Criminal Fund	Total Criminal Fund	District Court Involuntary Commitments
01	880,088	1,277,075	2,157,162	89,986
02	941,425	2,102,839	3,044,264	377,345
03	409,098	707,501	1,116,600	63,456
04	1,532,693	1,890,655	3,423,349	146,368
05	561,756	641,735	1,203,491	38,509
06	870,325	1,219,103	2,089,428	96,870
07	898,266	1,370,127	2,268,392	85,803
08	733,789	804,902	1,538,691	261,924
09	1,502,027	2,483,525	3,985,552	701,286
10	1,350,628	1,193,482	2,544,110	375
11	914,675	936,022	1,850,696	619,099
12				43
13	2,151,113	3,407,078 1,913,851	5,558,191 3,559,153	435,196
	1,645,302			
14	2,109,637	3,427,499	5,537,136	124,174
15	3,754,122	3,832,588	7,586,710	242,741
16	2,033,128	2,489,897	4,523,024	84,199
17	417,597	876,248	1,293,845	118,133
18	228,964	713,684	942,648	107,584
19	1,127,907	2,946,226	4,074,133	786,089
20	623,814	1,055,214	1,679,028	78,711
21	1,202,836	473,963	1,676,799	45,446
22	1,455,226	1,275,386	2,730,612	200,148
23	1,117,252	1,943,476	3,060,727	433,379
24	2,262,385	2,832,895	5,095,280	158,012
25	1,721,866	1,376,564	3,098,430	637,462
26	2,412,772	3,106,960	5,519,732	94,564
27	2,957,218	2,782,705	5,739,923	189,747
28	1,424,487	1,324,978	2,749,465	410,751
29	1,663,322	1,698,355	3,361,677	150,768
30	1,935,990	1,732,509	3,668,499	2,548
31	1,396,951	3,084,863	4,481,814	143,391
32	557,129	569,097	1,126,226	106
Other	594	0	594	0
Total:	44,794,379	57,491,004	102,285,383	6,924,211

Circuit and District Courts Criminal Fund and Involuntary Mental Commitment Expenditures 1 July 2020 - 30 June 2021

Circuit	Employee Compensation	Wages/ Sub-Judges	Fringe Benefits	Travel	Supplies	Postage	Criminal Fund	Involuntary Commitment	Misc.	Total Expenditures
01	3,323,787	76,721	1,776,938	3,485	64,461	24,755	1,277,075	89,986	11,676	6,648,884
02	6,306,742	73,142	3,351,948	11,628	144,371	62,099	2,102,839	377,345	16,221	12,446,337
03	2,390,058	46,150	1,228,219	1,909	34,429	20,955	707,501	63,456	1,004	4,493,682
04	5,398,770	83,900	2,819,558	5,924	75,639	40,444	1,890,655	146,368	3,377	10,464,634
05	2,107,534	50,380	1,108,813	12,833	51,348	33,400	641,735	38,509	10,002	4,054,552
06	3,434,720	52,090	1,837,998	58,348	59,319	38,750	1,219,103	96,870	8,963	6,806,162
07	3,416,521	65,600	1,737,553	9,445	68,219	33,511	1,370,127	85,803	6,357	6,793,136
08	2,646,104	62,093	1,318,893	2,907	44,266	34,743	804,902	261,924	7,299	5,183,131
09	3,456,437	177,002	1,912,348	62,903	92,130	28,242	2,483,525	701,286	2,745	8,916,618
10	2,942,490	77,768	1,605,293	60,328	54,391	20,907	1,193,482	375	10,874	5,965,907
11	2,468,885	29,047	1,399,484	36,268	33,564	17,815	936,022	619,099	4,293	5,544,476
12	4,566,109	175,007	2,469,855	8,871	75,634	35,667	3,407,078	43	4,482	10,742,745
13	5,494,414	92,250	2,937,279	7,860	80,251	35,000	1,913,851	435,196	7,470	11,003,572
14	4,187,398	126,301	2,215,167	7,645	78,319	50,518	3,427,499	124,174	13,273	10,230,294
15	7,331,068	239,922	3,912,736	120,040	150,580	52,019	3,832,588	242,741	9,607	15,891,301
16	4,601,292	56,441	2,489,766	53,208	53,477	51,315	2,489,897	84,199	8,593	9,888,187
17	2,641,258	17,850	1,255,556	461	27,611	3,325	876,248	118,133	1,478	4,941,918
18	1,897,904	11,600	940,122	77	23,103	14,000	713,684	107,584	1,709	3,709,782
19	9,275,010	115,709	4,687,389	3,928	99,472	78,902	2,946,226	786,089	10,267	18,002,991
20	3,098,559	80,378	1,548,517	15,086	43,211	32,950	1,055,214	78,711	4,679	5,957,306
21	1,747,363	42,251	929,564	11,570	28,436	13,500	473,963	45,446	1,891	3,293,982
22	2,618,065	76,415	1,402,677	20,400	39,036	25,735	1,275,386	200,148	1,641	5,659,503
23	4,123,238	94,553	2,194,498	4,053	69,045	43,165	1,943,476	433,379	3,743	8,909,149
24	4,116,261	126,163	2,362,770	31,579	85,843	23,297	2,832,895	158,012	18,954	9,755,773
25	3,663,192	75,065	2,003,626	45,329	75,910	35,117	1,376,564	637,462	10,278	7,922,543
26	5,118,782	140,532	2,710,749	67,886	130,281	64,752	3,106,960	94,564	9,884	11,444,390
27	4,887,187	135,687	2,763,382	64,977	94,948	56,122	2,782,705	189,747	7,918	10,982,672
28	2,442,474	46,136	1,260,200	39,283	46,526	20,220	1,324,978	410,751	4,240	5,594,807
29	1,931,631	51,115	981,317	26,720	27,719	17,680	1,698,355	150,768	2,332	4,887,637
30	2,038,536	52,935	1,039,461	27,967	30,029	10,810	1,732,509	2,548	1,624	4,936,419
31	5,000,502	111,711	2,403,441	3,022	84,154	39,485	3,084,863	143,391	5,884	10,876,453
32	972,699	24,452	510,898	13,390	23,415	12,152	569,097	106	4,721	2,130,930
	119,644,989	2,686,363	63,116,016	839,329	2,089,136	1,071,349	57,491,004	6,924,211	217,477	254,079,875

District Courts and Magistrates Commonwealth Expenditures Summary 1 July 2020 - 30 June 2021

Criminal Fund Expenditures by Activity 1 July 2020 - 30 June 2021

Description	Circuit Courts	Gen. Dist. Courts	J&DR Courts	Combined Courts	Total
ADMINISTRATIVE IMPOUNDMENT OF MOTOR VEHICLES	0	4,455	0	0	4,455
AGREEMENT ON DETAINERS - OUT-OF-STATE	10,836	0	0	0	10,836
ATTORNEY IN CRIMINAL COMMITMENT	6,888	150	0	0	7,038
BLOOD TESTS FOR PATERNITY - HLA	0	0	79,100	15,120	94,220
BLOOD WITHDRAWAL/ANALYSIS - ALCOHOL	155	24,730	170	1,540	26,595
BLOOD WITHDRAWAL/ANALYSIS - DRUGS	0	600	0	0	600
COMMIT OF CONVICTED PERSON FOR TREAT FOR DRUG/ALCO	10,400	0	1,800	0	12,200
COMPENSATION OF EXPERTS	454,294	798,803	286,163	101,386	1,640,644
COMPENSATION OF EXPERTS J&DR	800	0	67,008	4,000	71,808
COSTS OF SPECIAL GRAND JURY	89,086	0	0	0	89,086
COUNSEL FOR SPECIAL GRAND JURORS	18,871	0	0	0	18,871
COURT APPOINTED ATTORNEY	28,665,568	16,527,639	8,882,517	3,604,820	57,680,544
COURT APPOINTED ATTORNEY - J&DR COURT	0	0	19,266,120		21,378,960
COURT APPOINTED ATTORNEY J&DR CT CAPITAL MURDER	0	0	120	0	120
COURT APPOINTED ATTORNEY-DNA SCIENTIFIC ANALYSIS	810	0	0	0	810
COURT APPOINTED ATTY - INDIGENT CONVICT	306,675	0	0	0	306,675
COURT REPORTERS - FELONY ONLY	6,758,180	322,091	119,876	65,398	7,265,545
EXPERT WITNESS	259,007	10,149	40,144	600	309,899
EXTRADITION ALLOWANCE	1,161,462	0	0	0	1,161,462
GUARDIAN AD LITEM - PROTECTIVE SERVICES	1,559		0	0	1,559
GUARDIANS AND CONSERVATORS	787,961		0	0	787,961
HABEAS CORPUS	31,586		0	0	31,586
HABITUAL OFFENDER ADJUDICATION	69,310		3,787	1,483	76,871
INDIGENT APPEALS ATTORNEY	1,023,685		0	, 0	1,023,685
INSTALLATION OF PEN REGISTER	52,307		0	0	52,307
INTERPRETERS FOR DEAF - CRIMINAL	20,744		33,339	5,304	108,993
INTERPRETERS FOR DEAF IN CIVIL CASES	6,034		30,603	3,020	56,123
INTERPRETERS FOR NON-ENGLISH SPEAKERS		1,364,520	608,405	137,314	2,532,653
INTERPRETERS NON ENGLISH CIVIL 8.01-384.1:1	139,188		601,739	19,511	1,107,741
JURORS	416,818		0	0	416,818
MEDIATION	345		1,098,940	57,000	1,156,285
MEDICAL COSTS FOR GATHERING EVIDENCE	1,867,955		0	0	1,867,955
MEDICAL COSTS FOR GATHERING EVIDENCE - JUVENILE	0		568,525	68,872	637,397
MISCELLANEOUS-NOT OTHERWISE COMPENSABLE	114,859		0	1,080	116,379
OUT-OF-STATE WITNESS	5,089		6,458	1,009	19,778
OUT-OF-STATE WITNESS (CRIMINAL)	47,740		10,446	1,778	76,210
PSYCHIATRIC EXAM - SEXUAL ABNORMALITY	123,513		4,900	0	128,413
REPRESENTATION OF RESPONDENT	486		199	120	2,134
REVOCATION OF PAROLE	1,170		0	0	1,170
SALE OF FORFEITED PROPERTY	648		0	0	648
SEXUALLY VIOLENT PREDATORS	1,610,387		0	0	1,610,387
SHERIFF & CRIERS	3,375		0	0	3,375
SPECIAL PROSECUTOR	10,260		0	0	10,260
TESTING OF CERTAIN PERSONS FOR HIV	10,200	18	0	0	10,200
TRANSITION ASSISTANCE GRANT	0	01	0	0	0
UNATTENDED OR IMMOBILE VEHICLES	221,700		0	0	257,096
WITNESS FOR COMMONWEALTH	74,923		18,557	1,738	123,920
Total:	44,797,087	19,558,155	31,728,916	6,203,933	102,288,091

Indigent Defense Costs 1 July 2020 - 30 June 2021

Circuit/ District	Court Appointed Counsel Fees and Expenses
01	1,602,339
02	2,138,916
03	745,079
04	2,361,222
05	818,329
06	1,823,268
07	1,538,900
08	955,071
09	3,330,427
10	2,030,046
11	1,358,195
12	4,487,278
13	2,503,614
14	4,636,868
15	5,663,647
16	3,784,321
17	763,404
18	699,895
19	2,301,811
20	940,081
21	1,446,797
22	2,237,623
23	2,733,661
24	4,007,643
25	2,617,323
26	4,529,733
27	4,996,459
28	2,498,267
29	3,123,541
30	3,373,912
31	3,401,533
32	940,187
Other	594
Total *	80,389,984

* Includes GAL expenditures in the amount of 21,476,037

Page 1 of 1

INTEGRATED DECISION SUPPORT SYSTEM CRIMINAL FUND - COMMONWEALTH TOTALS SUPREME COURT OF VIRGINIA

05-MAY-22

Fiscal Month 12 Fiscal Year 21

June 21

Statute	Ele. TOC	Description	Individuals MTD YTD		Charges MTD YTD		Amount MTD YTD	
14.1-111	03	SHERIFF & CRIERS	0	1	0	0	0.00	3,375.00
16.1-267		COURT APPOINTED ATTORNEY - J&DR COURT FELONY - CLASS 2	13	294	19	366	9,536.60	100,728.13
16.1-267		COURT APPOINTED ATTORNEY - J&DR COURT FELONY - CLASS 3-6	115	1,914	174	2,714	28,112.23	487,306.72
16.1-267		COURT APPOINTED ATTORNEY - J&DR COURT GUARDIAN AD LITEM	2,836	35,374	2,962	37,575	1,651,919.24	19,580,114.17
16.1-267		COURT APPOINTED ATTORNEY - J&DR COURT JUVENILE CASE	148	1,549	153	1,667	20,647.05	220,428.91
16.1-267		COURT APPOINTED ATTORNEY - J&DR COURT MISDEMEANOR IN J&DR	329	5,158	430	7,078	60,828.30	990,381.79
16.1-276	11	OUT-OF-STATE WITNESS	0	1	0	0	0.00	6,242.21
16.1-361		COMPENSATION OF EXPERTS J&DR JUVENILE CASE WITNESS FOR COMMONWEALTH	8	181	0	0	2,900.00	71,808.18
17.1-611	05	EXPERT WITNESS	0	17	0	0	8,664.82	123,920.01
17.1-612	06 07	JURORS	18 0	109	0 0	0	27,807.57	309,899.27 416,817.86
17.1-618 18.2-254	83	COMMIT OF CONVICTED PERSON FOR TREAT FOR DRUG/ALCO	2	0 31	0	0	65,991.73 600.00	12,200.00
18.2-254	09	BLOOD WITHDRAWAL/ANALYSIS - DRUGS	24	24	0	0	600.00	600.00
18.2-268.8	12	BLOOD WITHDRAWAL/ANALYSIS - ALCOHOL	113	1,107	0	0	2,705.00	26,595.00
18.2-62	52	TESTING OF CERTAIN PERSONS FOR HIV	0	1	0	0	0.00	18.14
19.2-112	43	EXTRADITION ALLOWANCE	178	1,761	0	0		1,161,462.14
19.2-152.12	78	REPRESENTATION OF RESPONDENT	1	13	0	0	120.00	2,134.07
19.2-163		COURT APPOINTED ATTORNEY FELONY – CLASS 1	1	19	1	19	92,730.28	988,715.75
19.2-163		COURT APPOINTED ATTORNEY FELONY - CLASS 2	490	5,685	634	7,333		8,467,443.76
19.2-163		COURT APPOINTED ATTORNEY FELONY - CLASS 3-6	3,471	42,951	4,501	55,543	2,124,629.55	
19.2-163		COURT APPOINTED ATTORNEY CHILD DEPENDENCY	1,261	16,332	1,229	16,034		2,722,238.09
19.2-163		COURT APPOINTED ATTORNEY FELONY IN DIST COURT	1,121	15,493	1,486	21,424	181,825.03	2,603,664.62
19.2-163		COURT APPOINTED ATTORNEY GUARDIAN AD LITEM	509	6,680	524	7,061		1,895,922.34
19.2-163		COURT APPOINTED ATTORNEY FELONY IN J&DR COURT COURT APPOINTED ATTORNEY MISDEMEANOR IN J&DR	109	1,817	153	2,506	18,366.48	309,972.03
19.2-163		COURT APPOINTED ATTORNEY MISDEMEANOR IN J&DR	1,597	21,078	2,073	27,372		3,614,738.52
19.2-163		COURT APPOINTED ATTORNEY JUVENILE APPEAL	4,104 207	53,278 2,550	5,611 247	72,824	128,422.60	9,805,003.40 1,527,193.67
19.2-163 19.2-163		COURT APPOINTED ATTORNEY J&DR CT CAPITAL MURDER	207	2,550	247	3,267 0	0.00	1,527,193.67
19.2-163	15	INTERPRETERS FOR NON-ENGLISH SPEAKERS	2,125	34,340	0	0		2,532,671.90
19.2-164.1	16	INTERPRETERS FOR DEAF - CRIMINAL	34	431	0	0	7,350.00	108,993.13
19.2-165.1		MEDICAL COSTS FOR GATHERING EVIDENCE - JUVENILE JUVENILE CASE	38	355	0	0	106,701.00	637,397.11
19.2-165.1	17	MEDICAL COSTS FOR GATHERING EVIDENCE	114	835	0	0		1,867,955.15
19.2-166	18	COURT REPORTERS - FELONY ONLY	10,615	150,527	0	0	578,243.90	7,265,544.81
19.2-175	20	COMPENSATION OF EXPERTS	294	3,252	0	0	151,100.00	1,640,644.40
19.2-182	21	ATTORNEY IN CRIMINAL COMMITMENT	6	49	0	0	900.00	7,038.45
19.2-211	22	COUNSEL FOR SPECIAL GRAND JURORS	0	2	0	0	2,935.38	18,870.63
19.2-215	23	COSTS OF SPECIAL GRAND JURY	1	63	0	0	10,088.59	89,086.16
19.2-301	13	PSYCHIATRIC EXAM - SEXUAL ABNORMALITY	17	215	0	0	10,287.88	128,412.80
19.2-326	25	INDIGENT APPEALS ATTORNEY COURT APPOINTED ATTORNEY-DNA SCIENTIFIC ANALYSIS	79 0	1,108	75	1,080	52,946.74	1,023,685.17
19.2-327.1	92 27	OUT-OF-STATE WITNESS	0	1 3	0 0	0	0.00 0.00	810.00 12 524 05
19.2-329 19.2-330	24	OUT-OF-STATE WITNESS (CRIMINAL)	0	3 4	0	0	14,480.18	13,536.05 76,210.02
19.2-330	28	MISCELLANEOUS-NOT OTHERWISE COMPENSABLE	4	93	0	0	5,183.00	116,379.18
19.2-332	77	SPECIAL PROSECUTOR	0	1	0	0	0.00	10,260.00
19.2-386.12	55	SALE OF FORFEITED PROPERTY	0	3	0	0	0.00	647.50
19.2-70.2	47	INSTALLATION OF PEN REGISTER	2	35	0	0	1,870.00	52,307.00
20-124.4	64	MEDIATION	798	9,637	0	0	95,760.00	1,156,284.50
20-49.3	31	BLOOD TESTS FOR PATERNITY - HLA	74	1,346	0	0	5,180.00	94,220.00
37.2-906/7	49	SEXUALLY VIOLENT PREDATORS	47	649	23	305		1,610,387.41
46.2-1209	33	UNATTENDED OR IMMOBILE VEHICLES	190	1,023	0	0	42,657.25	257,095.50
46.2-301.1	58	ADMINISTRATIVE IMPOUNDMENT OF MOTOR VEHICLES	0	4	0	0	0.00	4,455.00
53.1-165	57	REVOCATION OF PAROLE AGREEMENT ON DETAINERS - OUT-OF-STATE	0	2	0	0	0.00	1,170.00
53.1-210	40	COURT APPOINTED ATTY - INDIGENT CONVICT	0 192	0 2 751	0	0	0.00	10,835.97
53.1-40	36 66	COURT APPOINTED ATTY - INDIGENT CONVICT	182 0	2,751 4	0 0	0	22,612.35	306,674.97
63.2-1203 63.2-1609	66 42	GUARDIAN AD LITEM - PROTECTIVE SERVICES	0	4	0	0	0.00 0.00	1,154.45 1,559.31
53.2-1609 54.2-2008	42 32	GUARDIANS AND CONSERVATORS	114	3 1,455	0	0	67,295.50	787,961.17
34.2-2008 3.01-195.11.0		TRANSITION ASSISTANCE GRANT	0	2	0	0	0.00	0.00
8.01-384.1	01	INTERPRETERS FOR DEAF IN CIVIL CASES	23	219	0	0	5,670.31	56,123.44
8.01-384.1:1	60	INTERPRETERS NON ENGLISH CIVIL 8.01-384.1:1	827	10,796	0	0	93,996.62	1,107,741.01
8.01-9		HABITUAL OFFENDER ADJUDICATION GUARDIAN AD LITEM	15	120	15	119	10,280.26	76,870.71
APPROP ACT	99	HABEAS CORPUS	1	6	0	0	4,096.20	31,585.81
		OTHER CF EXPENDITURES	0	1	0	0	0.00	100.00
GRAND TOTAL:		32,255	432,753	20,310	264,287	8,583,864.01	102,288,209.9	