
Virginia

January 2025 thru April 2025 Dispositions (Compared to January 2024 thru April 2024)



Dispositions by Division & Code

Absolute Change	% Change	Change	Cimamani	Code	Case Type Description	Division
+1,063	+1.8%	Change ▲	Summary 59,982	М	Misdemeanor	
+68	+0.2%	<u> </u>	27,664	F	Felony	riminal
+1,603	+17.0%		11,043	CA	Capias	
+219	+4.7%	_	4,921	SC	Show Cause	
-239	-9.1%	▼	2,397	CV	Civil Violation	
+8	+22.9%	•	43	RL	Restricted Operators License	
-16	-29.6%	▼	38	MO	Motion	
+2,706	2.6%	A	106,088	•	Total	
+2,782	+0.8%	A	350,646	I	Infraction	raffic
+1,072	+1.3%	A	86,345	M	Misdemeanor	Tarric
+384	+10.6%	A	3,993	CA	Capias	
-288	-10.8%	▼	2,388	SC	Show Cause	
+11	+0.7%	A	1,592	CV	Civil Violation	
+97	+7.3%	A	1,431	F	Felony	
-87	-6.5%	▼	1,256	0	Other	
-38	-24.4%	▼	118	MO	Motion	
-139	-70.6%	▼	58	RL	Restricted Operators License	
+3,794	0.9%	A	447,827		Total	
+23,346	+30.5%	A	100,002	WD	Warrant in Debt	Civil
+6,514	+11.5%	A	62,916	GA	Garnishment	CIVII
-15,224	-31.5%	▼	33,051	UD	Unlawful Detainer	
-160	-2.6%	▼	6,091	ОТ	Other	
+58	+1.5%	A	3,925	PP	Preliminary Protective Order	
-338	-8.2%	▼	3,774	AL	Admin License	
+63	+2.1%	A	3,077	PO	Protective Order	
+307	+13.5%	A	2,573	SC	Show Cause	
-73	-3.2%	▼	2,209	MJ	Motion for Judgment	
+141	+7.3%	•	2,071	IN	Interrogatory	
-468	-18.8%	_	2,025	DT	Detinue	
+3	+0.2%	À	1,937	AJ	Abstract	
-135	-10.2%	_	1,183	IM	Impoundment	
-158	-12.2%	. ·	1,140	BF	Bond Forfeiture	
-55	-11.0%	<u> </u>	445	ZO	Zoning Violation	
+83	+28.6%	X	373	TA	Tenants Assertion	
-35	-14.0%	-	215	cc	Counterclaim	
+25	+13.5%	<u> </u>	210	OC	Overweight	
+13	+15.9%			CA	Capias	
+13 -9	-11.4%	-	95 70	PR	Petition-Restore Arms	
+29		•	70	MC	Motor Carrier	
	+82.9%		64			
-11	-27.5%	•	29	IC	Interrogatory-Not	
+4	+23.5%	_	21	TH	Third Party Claim	
-4	-25.0%	V	12	RL	Restricted Operators License	
+2	+100.0%	_	4	ML	Mechanic's Lien	
-8	-88.9%		1	CR	Crossclaim	
-3	-75.0%	▼	1	DZ	Detinue Seizure	
-		\Leftrightarrow	1	DS	Distress Seizure	
-	22 -2:	↔	1	SR	Emergency Substantial Risk Order	
-2	-66.7%		1	ВТ	Petition to Require Blood Test	
-1	-100.0% 6.5%	•	0 227,517	AT	Attachment	
+13,904		A	007 547		Total	

 $[\]ensuremath{^{*}}$ Compared to same time period as previous year

^{**} Case Type Categories are defined in the 2017 Virginia Judicial Workload Assessment

The data reported reflect the case management system. The case types reported may not necessitate judicial involvement.

Virginia

January 2025 thru April 2025 Dispositions (Compared to January 2024 thru April 2024)

l				Summary	Change	% Change	Absolute Change
	Civil	Temporary Detention Order	TD	5,397	▼	-1.6%	-90
	Commitments	Emergency Custody Order	EC	2,434	▼	-4.7%	-121
	Commitments	Other	OT	1,440	A	+1.1%	+15
		Medical Emergency Temporary Detention Order	MT	155	A	+17.4%	+23
		Petition	PT	111	A	+11.0%	+11
		Medical Emergency Custody Order	ME	6	A	+100.0%	+3
		Total		16,865	•	-0.3%	-54
		GRAND TOTAL		798,297	A	2.6%	+20,350

Category	Summary	Change	% Change	Absolute Change
Felony	29,095	A	+0.6%	+165
Garnishment	64,987	A	+11.4%	+6,655
General Civil	105,251	A	+27.5%	+22,678
Infraction/Civil Violation	356,165	A	+0.7%	+2,521
Involuntary Civil Commitments	1,551	A	+1.7%	+26
Landlord /Tenant	33,424	▼	-31.2%	-15,141
Misdemeanor	146,885	▼	+1.3%	+1,945
New to Workload Study	1	\leftrightarrow		0
Other	53,936	▼	+2.6%	+1,380
Protective Orders	7,002	A	+1.8%	+121
GRAND TOTAL	798,297	A	2.6%	+20,350

Chesapeake

January 2025 thru April 2025 Dispositions (Compared to January 2024 thru April 2024)

District: 1 FIPS: 550

Caseload



Dispositions by Division & Code

Division	Case Type Description	Code	Summary	Change	% Change	Absolute Change
Criminal	Misdemeanor	M	1,024	▼	-14.3%	-171
Criminal	Felony	F	699	▼	-12.2%	-97
	Capias	CA	289	A	+30.8%	+68
	Show Cause	SC	59	\leftrightarrow		-
	Civil Violation	CV	29	A	+107.1%	+15
	Total		2,100	<u> </u>	-8.1%	-185
Troffic	Infraction	I	5,136	A	+51.3%	+1,741
Traffic	Misdemeanor	M	1,562	▼	-0.3%	-5
	Capias	CA	198	Å	+47.8%	+64
	Civil Violation	CV	146	<u></u>	-65.1%	-272
	Felony	F	44	. ·	-37.1%	-26
	Show Cause	SC	34	¥	-24.4%	-11
	Other	0	15	¥	-72.7%	-40
	Total		7,135	<u> </u>	25.5%	+1,451
	Warrant in Debt	WD	3,714		+2.3%	+83
Civil	Garnishment	GA	3,714	A	+16.3%	+453
	Unlawful Detainer	UD	3,229 904	•	+ 16.3% -37.1%	+453 -534
	Show Cause	SC	904 166		-37.1% +64.4%	-534 +65
	Zoning Violation	ZO			+64.4%	+65
	9	OT	155 135	▼		
	Other Proliminary Protective Order		135		-17.7%	-29
	Preliminary Protective Order	PP	132		-3.6%	-5 -9
	Protective Order	PO	112	<u>*</u>	-7.4%	
	Admin License	AL	80	V	-29.2%	-33
	Abstract	AJ	64	A	+10.3%	+6
	Interrogatory	IN	47	<u> </u>	+20.5%	+8
	Detinue	DT	46		-25.8%	-16
	Motion for Judgment	MJ	36		-25.0%	-12
	Bond Forfeiture	BF	29	▼	-34.1%	-15
	Impoundment	IM	22		+29.4%	+5
	Tenants Assertion	TA	18	A	+80.0%	+8
	Overweight	OC	10	A	+233.3%	+7
	Counterclaim	CC	6	A	+50.0%	+2
	Capias	CA	4	A	+100.0%	+2
	Petition-Restore Arms	PR	3	A	+50.0%	+1
	Third Party Claim	TH	1	\leftrightarrow		
	Total		8,913	▼	-0.2%	-18
Civil	Temporary Detention Order	TD	139	A	+16.8%	+20
	Emargana, Custady Ordan	EC	136	A	+25.9%	+28
Commitments	Mental Commitment	MC	106	A	+34.2%	+27
	Other	ОТ	5	<u> </u>	+150.0%	+3
	Medical Emergency Temporary Detention Order	MT	1	<u></u>	-66.7%	-2
	Petition	PT	Ö	V	-100.0%	-1
	Total		387	A	24.0%	+75
	GRAND TOTAL		18,535		7.7%	+1,323
			.0,000			.,

The data reported reflect the case management system. The case types reported may not necessitate judicial involvement.

^{*} Compared to same time period as previous year

^{**} Case Type Categories are defined in the 2017 Virginia Judicial Workload Assessment

January 2025 thru April 2025 Dispositions (Compared to January 2024 thru April 2024)

ChesapeakeDistrict: 1 FIPS: 550

Dispositions by Major Case Category**				
Category	Summary	Change	% Change	Absolute Change
Felony	743	▼	-14.2%	-123
Garnishment	3,276	A	+16.4%	+461
General Civil	3,815	A	+1.7%	+63
Infraction/Civil Violation	5,336	A	+37.3%	+1,451
Involuntary Civil Commitments	5	A	+66.7%	+2
Landlord /Tenant	922	A	-36.3%	-526
Misdemeanor	2,741	▼	-6.2%	-181
Other	1,453	A	+15.0%	+190
Protective Orders	244	▼	-5.4%	-14
GRAND TOTAL	18,535	A	7.7%	+1,323

^{*} Compared to same time period as previous year

^{**} Case Type Categories are defined in the 2017 Virginia Judicial Workload Assessment

January 2025 thru April 2025 Dispositions (Compared to January 2024 thru April 2024)

Virginia Beach
District: 2 FIPS: 810



Dispositions by Division & Code

Criminal Misdemeanor M 2,691 ▼ −10.6% -320							
Felony	Division	Case Type Description	Code	Summary	Change	% Change	Absolute Change
Felony	Criminal	Misdemeanor	M	2,691	▼	-10.6%	-320
Civil Violation	Criminal	Felony	F		▼		
Show Cause					A		
Traffic Infraction		Civil Violation			▼		-107
Traffic Infraction			SC	88			+6
Misdemeanor		Total		4,578	▼	-9.5%	-478
Misdemeanor	Traffic	Infraction	I	13,153	A	+1.5%	+198
Capias SC 156	Hailic	Misdemeanor	M		▼		-80
Other Civil Violation O 82 (vil Violation) C25.5% -28 (vil Violation) -28 (vil Violatio			CA	383	A		+10
Civil Violation			SC		▼		-6
Restricted Operators License RL 1 Y -66.7% -2 Total 18,454 A 0.2% +34 Civil Garnishment GA 7,790 A +7.8% +566 Warrant in Debt WD 6,534 A +22.2% +1,185 Unlawful Detainer UD 2,346 Y -36.7% -1,360 Motion for Judgment MJ 728 Y -14.9% -127 Abstract AJ 551 A +16.7% +79 Admin License AL 332 Y -20.2% -84 Other OT 273 A -4.2% -12 Show Cause SC 249 Y -10.8% -30 Preliminary Protective Order PP 232 A +10.5% +22 Protective Order PP 232 A +10.5% +22 Protective Order PP 232 A +10.5% +22 Protective Order BF 157 Y -7.1% -12 Detinue DT 140 A +8.5% +11 Impoundment IM 37 Y -19.6% +9 Tenants Assertion TA 35 A +34.6% +9 Tenants Assertion TA 35 A +34.6% +9 Overweight OC 28 A +55.6% +10 Counterclaim CC 20 A +11.1% +2 Capias CA 9 A +20.0% +6 Petition-Restore Arms PR 3 Y -25.0% -1 Restricted Operators License RL 1 O -1 Third Party Claim TH 1 Y -50.0% -1 Total 19,908 A 1.6% +320 Civil Mental Commitment MC 367 A +3.1% +11 Temporary Detention Order TD 156 Y -12.4% -22 Emergency Custody Order EC 40 A +81.8% +18 Other O			0		▼		
Total				16	▼		
Civil Garnishment Warrant in Debt WD (A) GA 7,790 (A) A +7.8% (+566) +566 Warrant in Debt Warrant in Debt Unlawful Detainer UD (A) WD (A) 6,534 (A) A +22.2% (+1,185) +1,185 Motion for Judgment Abstract AD (Motion for Judgment A) MJ (T) 728 (T) -14.9% (-12,4%) -127 Abstract AD (Motion for Judgment AD (Motion for Ju		Restricted Operators License	RL	1			-2
Warrant in Debt WD 6,534		Total		18,454	A		+34
Warrant in Debt	Civil		GA		A		
Motion for Judgment MJ 728			WD		A		
Abstract AJ 551			UD		▼		
Admin License Other Other OT 273 A -4.2% -12 Show Cause SC 249 Preliminary Protective Order PP 232 A +10.5% +22 Protective Order PO 222 A +13.8% +27 Interrogatory IN 220 A +2.2.% +40 Bond Forfeiture BF 157 V -7.1% -12 Detinue DT 140 A +8.5% +11 Impoundment IM 37 V -19.6% -9 Tenants Assertion TA 35 A +34.6% +9 Overweight Counterclaim CC 28 A +55.6% +10 Capias CA 9 A +200.0% +6 Petition-Restore Arms PR 3 V -25.0% -1 Restricted Operators License RL 1 Crossclaim CR 0 V -100.0% -1 Total Mental Commitment MC 367 A +3.1% +31 Civil Commitments Mental Commitment MC 367 A +3.1% +11 Temporary Detention Order MC 01 Cother Other Medical Emergency Temporary Detention Order MT 1 64 V -20.2% -84 A -4.2% -1.2% A -4.2% -1.2% A -4.2% -1.2% A -4.2% A +0.5% A +3.1% +11 Commitment To 156 V -12.4% -2.2 A -2.2% A +10.5% -36 A +3.1% +11 Commitment To 23 V -61.0% -36 Medical Emergency Temporary Detention Order MT 1					▼		
Other OT 273 ▲ -4.2% -12 Show Cause SC 249 ▼ -10.8% -30 Preliminary Protective Order PP 232 ▲ +10.5% +22 Protective Order PO 2222 ▲ +13.8% +27 Interrogatory IN 220 ▲ +22.2% +40 Bond Forfeiture BF 157 ▼ -7.1% -12 Detinue DT 140 ▲ +8.5% +11 Impoundment IM 37 ▼ -19.6% -9 Tenants Assertion TA 35 ▲ +34.6% +9 Overweight OC 28 ▲ +55.6% +10 Counterclaim CC 20 ▲ +11.1% +2 Capias CA 9 ▲ +200.0% +6 Petition-Restore Arms PR 3 ▼ -25.0% -1 Restricted Operator							
Show Cause					▼		
Preliminary Protective Order					A		
Protective Order					•		
Interrogatory IN 220		•					
Bond Forfeiture							
Detinue							
Impoundment							
Tenants Assertion							
Overweight OC 28 ▲ +55.6% +10 Counterclaim CC 20 ▲ +11.1% +2 Capias CA 9 ▲ +200.0% +6 Petition-Restore Arms PR 3 ▼ -25.0% -1 Restricted Operators License RL 1 ⊕ -25.0% -1 Third Party Claim TH 1 ▼ -50.0% -1 Crossclaim CR 0 ▼ -100.0% -1 Total 19,908 Δ 1.6% +320 Commitments MC 367 Δ +3.1% +11 Temporary Detention Order TD 156 ▼ -12.4% -22 Emergency Custody Order EC 40 Δ +81.8% +18 Other OT 23 ▼ -61.0% -36 Medical Emergency Temporary Detention Order MT 1 ⊕ -61.0% -36					.		
Counterclaim					A		
Capias CA 9 ▲ +200.0% +6 Petition-Restore Arms PR 3 ▼ -25.0% -1 Restricted Operators License RL 1 ⊕ Third Party Claim TH 1 ▼ -50.0% -1 Crossclaim CR 0 ▼ -100.0% -1 Total 19,908 ▲ 1.6% +320 Civil Civil Ommitment MC 367 ▲ +3.1% +11 Temporary Detention Order TD 156 ▼ -12.4% -22 Emergency Custody Order EC 40 ▲ +81.8% +18 Other Other OT 23 ▼ -61.0% -36 Medical Emergency Temporary Detention Order MT 1 ⊕		9					
Petition-Restore Arms							
Restricted Operators License RL				9			
Third Party Claim Crossclaim CR 0 ▼ -100.0% -1 Total Total Mental Commitment MC 367 A +3.1% +11 Temporary Detention Order Emergency Custody Order Other Other Medical Emergency Temporary Detention Order MT TH 1 ▼ -50.0% -1 19,908 A 1.6% ▼ -12.4% -22 40 A +81.8% +18 Other Other Other Medical Emergency Temporary Detention Order MT 1 ▼ -50.0% -1 -50.0% -							- [
Civil Commitments Mental Commitment MC 367 ▲ +3.1% +11 Temporary Detention Order TD 156 ▼ -12.4% -22 Emergency Custody Order EC 40 ▲ +81.8% +18 Other Other OT 23 ▼ -61.0% -36 Medical Emergency Temporary Detention Order MT 1 →				•			- 1
Civil Commitments Mental Commitment MC 367 ▲ +3.1% +11 Commitments Temporary Detention Order TD 156 ▼ -12.4% -22 Emergency Custody Order Other Other Other Medical Emergency Temporary Detention Order OT 23 ▼ -61.0% -36 Medical Emergency Temporary Detention Order MT 1 →				·			
Civil Commitments Mental Commitment MC 367 ▲ +3.1% +11 Temporary Detention Order TD 156 ▼ -12.4% -22 Emergency Custody Order EC 40 ▲ +81.8% +18 Other OT 23 ▼ -61.0% -36 Medical Emergency Temporary Detention Order MT 1 → -			CK				
Commitments Temporary Detention Order TD 156 ▼ -12.4% -22 Emergency Custody Order EC 40 ▲ +81.8% +18 Other OT 23 ▼ -61.0% -36 Medical Emergency Temporary Detention Order MT 1 →	- · · ·		DAC.				
Emergency Custody Order							
Other OT 23 ▼ -61.0% -36 Medical Emergency Temporary Detention Order MT 1 ↔ -61.0% -					V		
Medical Emergency Temporary Detention Order MT 1 ↔ -							
				23			-36
			IVI I				- 20
10tal 307 - 4.176 -25		Total		587	<u> </u>	-4.7%	-29
		GRAND TOTAL		43,527	▼	-0.4%	-153

 $[\]ensuremath{^{*}}$ Compared to same time period as previous year

^{**} Case Type Categories are defined in the 2017 Virginia Judicial Workload Assessment

January 2025 thru April 2025 Dispositions (Compared to January 2024 thru April 2024)

Virginia Beach
District: 2 FIPS: 810

Dispositions by Major Case Category**				
Category	Summary	Change	% Change	Absolute Change
Felony	1,256	▼	-7.9%	-108
Garnishment	8,010	A	+8.2%	+606
General Civil	7,428	A	+16.9%	+1,073
Infraction/Civil Violation	13,446	▼	+0.1%	+15
Involuntary Civil Commitments	23	▼	-61.0%	-36
Landlord /Tenant	2,381	▼	-36.2%	-1,351
Misdemeanor	7,356	▼	-5.2%	-402
Other	3,173	A	+0.0%	+1
Protective Orders	454	A	+12.1%	+49
GRAND TOTAL	43,527	▼	-0.4%	-153

Portsmouth

FIPS: 740

District: 3

January 2025 thru April 2025 Dispositions (Compared to January 2024 thru April 2024)

2025 Overall GRAND TOTAL Distribution of Caseload Change* Percentage (%) of Caseload 2024 12.8% 2025 +735 16% 15.6% Criminal +400 Criminal 1,694 30.9% ▲ 10,845 7.3% 50% 50.2% 5,443 16.0% ▲ +749 46.4% Civil Civil 3,493 32% -10.3% **T** -401 38.5% 32.2% **Civil Commitments** 2% -5.7% **▼** <u> 215</u> -13 **Civil Commitments** 2.3% 2.0% 2024 **GRAND TOTAL** 10,845 100% +735 7.3% ▲ **GRAND TOTAL** 100% 100%

Dispositions by Division & Code

Division	Case Type Description	Code	Summary	Change	% Change	Absolute Change
Criminal	Misdemeanor	M	944	A	+38.8%	+264
Criminal	Felony	F	510	A	+11.1%	+51
	Capias	CA	160	A	+48.1%	+52
	Show Cause	SC	45	A	+55.2%	+16
	Civil Violation	CV	34	A	+88.9%	+16
	Restricted Operators License	RL	1	A	-	+1
	Total		1,694	A	30.9%	+400
Traffic	Infraction	I	4,378	A	+9.5%	+381
Haine	Misdemeanor	M	867	A	+61.5%	+330
	Capias	CA	106	A	+35.9%	+28
	Show Cause	SC	46	▼	-40.3%	-31
	Civil Violation	CV	43	A	+2,050.0%	+41
	Restricted Operators License	RL	3	\leftrightarrow		-
	Total	_	5,443	A	16.0%	+749
Civil	Warrant in Debt	WD	1,736	A	+68.9%	+708
CIVII	Unlawful Detainer	UD	827	▼	-43.2%	-629
	Garnishment	GA	497	▼	-43.3%	-379
	Other	OT	115	▼	-28.1%	-45
	Preliminary Protective Order	PP	92	▼	-11.5%	-12
	Motion for Judgment	MJ	55	A	+266.7%	+40
	Protective Order	PO	53	▼	-34.6%	-28
	Abstract	AJ	29	▼	-25.6%	-10
	Show Cause	SC	27	▼	-37.2%	-16
	Detinue	DT	24	▼	-36.8%	-14
	Interrogatory	IN	17	▼	-37.0%	-10
	Admin License	AL	9	A	+80.0%	+4
	Tenants Assertion	TA	6	A	+20.0%	+1
	Bond Forfeiture	BF	3	\Leftrightarrow		-
	Overweight	OC	2	A	-	+2
	Impoundment	IM	1	A	-	+1
	Capias	CA	0	▼	-100.0%	-2
	Counterclaim	CC	0	▼	-100.0%	-10
	Petition-Restore Arms	PR	0	▼	-100.0%	-1
	Third Party Claim	TH	0	▼	-100.0%	-1
	Total		3,493	▼	-10.3%	-401
Civil	Emergency Custody Order	EC	107	▼	-21.3%	-29
Commitments	Mental Commitment	MC	98	A	+22.5%	+18
eominitinents	Other	ОТ	10	▼	-16.7%	-2
	Total		215	▼	-5.7%	-13
	GRAND TOTAL		10,845	A	7.3%	+735

Dispositions by Major Case Category**

Category	Summary	Change	% Change	Absolute Change
Felony	510	A	+11.1%	+51
Garnishment	514	▼	-43.1%	-389
General Civil	1,817	A	+67.6%	+733
Infraction/Civil Violation	4,457	A	+11.0%	+440

^{*} Compared to same time period as previous year

The data reported reflect the case management system. The case types reported may not necessitate judicial involvement.

 $^{^{\}star\star}$ Case Type Categories are defined in the 2017 Virginia Judicial Workload Assessment

CPSS - GCMS CASELOAD STATISTICS OF THE GENERAL DISTRICT COUR	CPSS -	- GCMS CASELO	AD STATISTICS	OF THE GENERAL	. DISTRICT COURTS
--	--------	---------------	---------------	----------------	-------------------

January 2025 thru April 2025 Dispositions (Compared to January 2024 thru April 2024)

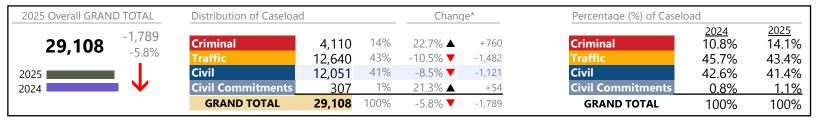
PortsmouthDistrict: 3 FIPS: 740

10,845	A	7.3%	+735
145	▼	-21.6%	-40
744	A	-3.3%	-25
1,815	A	+48.8%	+595
833	▼	-43.0%	-628
10	▼	-16.7%	-2
	833 1,815 744 145	833 ▼ 1,815 ▲ 744 ▲ 145 ▼	833 ▼ -43.0% 1,815 ▲ +48.8% 744 ▲ -3.3% 145 ▼ -21.6%

January 2025 thru April 2025 Dispositions (Compared to January 2024 thru April 2024)

District: 4 FIPS: 710

Norfolk



Dispositions by Division & Code

Division	Case Type Description	Code	Summary	Change	% Change	Absolute Change
Criminal	Misdemeanor	M	2,800	▼	+26.7%	+590
Criminai	Felony	F	1,002	A	+7.4%	+69
	Show Cause	SC	163	A	+77.2%	+71
	Capias	CA	85	A	+18.1%	+13
	Civil Violation	CV	60	A	+39.5%	+17
	Total		4,110	A	22.7%	+760
Traffic	Infraction	I	10,773	▼	-11.9%	-1,461
Hailic	Misdemeanor	M	1,611	▼	-5.8%	-100
	Show Cause	SC	118	A	+162.2%	+73
	Other	0	93	A	+50.0%	+31
	Felony	F	40	▼	-20.0%	-10
	Capias	CA	4	▼	-20.0%	-1
	Civil Violation	CV	1	A	-	+1
	Restricted Operators License	RL	0	▼	-100.0%	-15
	Total		12,640	▼	-10.5%	-1,482
Civil	Garnishment	GA	4,424	▼	-4.7%	-219
CIVII	Warrant in Debt	WD	3,471	A	+11.1%	+347
	Unlawful Detainer	UD	2,113	▼	-37.0%	-1,241
	Other	OT	627	▼	+12.4%	+69
	Preliminary Protective Order	PP	297	▼	-7.8%	-25
	Protective Order	PO	262	▼	-11.5%	-34
	Abstract	AJ	245	A	-0.8%	-2
	Show Cause	SC	178	▼	+11.9%	+19
	Bond Forfeiture	BF	120	A	+37.9%	+33
	Admin License	AL	82	_	+6.5%	+5
	Detinue	DT	62	<u> </u>	-28.7%	-25
	Interrogatory	IN	59		-33.7%	-30
	Tenants Assertion	TA	45	<u> </u>	+73.1%	+19
	Motion for Judgment	MJ	44		-41.3%	-31
	Counterclaim	CC	10	▼	-33.3%	-5
	Impoundment	IM	7	▼	-22.2%	-2
	Third Party Claim	TH	3	▼	-25.0%	-1
	Capias Petition-Restore Arms	CA	1	A	-	+1
	Total	PR	12.054	<u> </u>	-8.5%	+1 -1,121
			12,051			
Civil	Temporary Detention Order	TD	142	<u> </u>	+330.3%	+109
Commitments	Mental Commitment	MC	76		-16.5%	-15
	Emergency Custody Order	EC	46	V	-53.1%	-52
	Petition	PT	26	_	+116.7%	+14
	Other Medical Emergency Temperary Detention Order	OT	14	▼	-22.2%	-4 +3
	Medical Emergency Temporary Detention Order	MT	3	_	-100.0%	
	Medical Emergency Custody Order Total	ME	307	•	21.3%	-1 +54
	TOTAL				-	
	GRAND TOTAL		29,108	▼	-5.8%	-1,789

^{*} Compared to same time period as previous year

^{**} Case Type Categories are defined in the 2017 Virginia Judicial Workload Assessment

January 2025 thru April 2025 Dispositions (Compared to January 2024 thru April 2024)

Norfolk
District: 4 FIPS: 710

Dispositions by Major Case Category**				
Category	Summary	Change	% Change	Absolute Change
Felony	1,042	▼	+6.0%	+59
Garnishment	4,483	A	-5.3%	-249
General Civil	3,640	A	+8.1%	+273
Infraction/Civil Violation	10,927	A	-11.4%	-1,412
Involuntary Civil Commitments	40	A	+33.3%	+10
Landlord /Tenant	2,158	A	-36.2%	-1,222
Misdemeanor	4,411	▼	+12.1%	+475
Other	1,848	A	+22.2%	+336
Protective Orders	559	▼	-9.5%	-59
GRAND TOTAL	29,108	▼	-5.8%	-1,789

^{*} Compared to same time period as previous year

^{**} Case Type Categories are defined in the 2017 Virginia Judicial Workload Assessment

Franklin City
District: 5 FIPS: 620

January 2025 thru April 2025 Dispositions (Compared to January 2024 thru April 2024)

2025 Overall GRAND TOTAL Distribution of Caseload Change* Percentage (%) of Caseload 2024 18.1% 2025 -502 31% Criminal +32 Criminal 30.5% 301 11.9% ▲ 986 -33.7% 31% 307 -66.5% **T** -609 61.6% 31.1% Civil Civil 364 37% 30.5% ▲ +85 18.8% 36.9% 2025 ■ **Civil Commitments** 1% 2024 -41.7% **T** -10 **Civil Commitments** 1.6% 1.4% 14 **GRAND TOTAL** 100% 986 -33.7% **T** -502 **GRAND TOTAL** 100% 100%

Dispositions by Division & Code

Division	Case Type Description	Code	Summary	Change	% Change	Absolute Change
Criminal	Misdemeanor	M	170	A	+16.4%	+24
Criminal	Felony	F	64	A	+25.5%	+13
	Capias	CA	43	▼	-24.6%	-14
	Show Cause	SC	21	A	+61.5%	+8
	Civil Violation	CV	3	A	+50.0%	+1
	Total		301	A	11.9%	+32
Traffic	Infraction	I	203	▼	-72.1%	-525
Hailic	Misdemeanor	M	102	▼	-43.3%	-78
	Capias	CA	1	▼	-80.0%	-4
	Show Cause	SC	1	A	-	+1
	Civil Violation	CV	0	▼	-100.0%	-3
	Total		307	▼	-66.5%	-609
Civil	Garnishment	GA	190	A	+128.9%	+107
CIVII	Warrant in Debt	WD	101	A	+77.2%	+44
	Unlawful Detainer	UD	46	▼	-35.2%	-25
	Other	ОТ	17	▼	-29.2%	-7
	Protective Order	PO	3	\Leftrightarrow		-
	Interrogatory	IN	2	A	-	+2
	Show Cause	SC	2	A	+100.0%	+1
	Capias	CA	1	A	-	+1
	Preliminary Protective Order	PP	1	▼	-80.0%	-4
	Tenants Assertion	TA	1	A	-	+1
	Abstract	AJ	0	▼	-100.0%	-2
	Admin License	AL	0	▼	-100.0%	-6
	Bond Forfeiture	BF	0	▼	-100.0%	-2
	Detinue	DT	0	▼	-100.0%	-19
	Motion for Judgment	MJ	0	▼	-100.0%	-6
	Total		364	A	30.5%	+85
Civil	Emergency Custody Order	EC	9	▼	-25.0%	-3
Commitments	Temporary Detention Order	TD	5		-58.3%	-7
	Total		14	▼	-41.7%	-10
	GRAND TOTAL		986	▼	-33.7%	-502

Summary	Change	% Change	Absolute Change
64	A	+25.5%	+13
192	A	+131.3%	+109
101	▼	+23.2%	+19
206	▼	-71.9%	-527
47	A	-33.8%	-24
272	▼	-16.6%	-54
100	A	-25.4%	-34
4	▼	-50.0%	-4
986	▼	-33.7%	-502
	64 192 101 206 47 272 100 4	64	64

 $[\]ensuremath{^{*}}$ Compared to same time period as previous year

 $^{^{\}star\star}$ Case Type Categories are defined in the 2017 Virginia Judicial Workload Assessment

The data reported reflect the case management system. The case types reported may not necessitate judicial involvement.

January 2025 thru April 2025 Dispositions (Compared to January 2024 thru April 2024)

Isle of WightDistrict: 5 FIPS: 093

2025 Overall GRAND TOTAL Distribution of Caseload Change* Percentage (%) of Caseload 2025 <u>2024</u> +17510% Criminal -3.4% **▼** -12 Criminal 9.6% 345 10.4% 3,607 5.1% 68% +103 67.7% 2,441 4.4% ▲ 68.1% Civil Civil 805 22% 12.7% ▲ +91 20.8% 22.3% 2025 **Civil Commitments** 0% 2024 -30.4% **T** -7 **Civil Commitments** 0.7% 0.4% <u> 16</u> **GRAND TOTAL** 3,607 100% 5.1% ▲ +175 **GRAND TOTAL** 100% 100%

Dispositions by Division & Code

Division	Case Type Description	Code	Summary	Change	% Change	Absolute Change
Criminal	Misdemeanor	M	204	A	+1.5%	+3
Criminal	Felony	F	90	▼	-20.4%	-23
	Capias	CA	28	A	+21.7%	+5
	Show Cause	SC	15	\Leftrightarrow		-
	Civil Violation	CV	8	A	+60.0%	+3
	Total		345	▼	-3.4%	-12
Traffic	Infraction	I	1,833	A	+7.1%	+121
Trairie	Misdemeanor	M	515	▼	-4.8%	-26
	Capias	CA	54	▼	-16.9%	-11
	Show Cause	SC	30	A	+114.3%	+16
	Felony	F	8	A	+33.3%	+2
	Civil Violation	CV	1		-	+1
	Total		2,441	A	4.4%	+103
Civil	Warrant in Debt	WD	412	A	+64.8%	+162
	Garnishment	GA	211	A	+22.0%	+38
	Unlawful Detainer	UD	94	▼	-55.0%	-115
	Admin License	AL	17	▼	-10.5%	-2
	Preliminary Protective Order	PP	14	A	+55.6%	+5
	Other	OT	13	A	-7.1%	-1
	Protective Order	PO	12	A	+50.0%	+4
	Detinue	DT	8	A	+166.7%	+5
	Impoundment	IM	8	A	+33.3%	+2
	Abstract	AJ	3	▼	-40.0%	-2
	Motion for Judgment	MJ	3	▼	-25.0%	-1
	Interrogatory	IN	2	▼	-60.0%	-3
	Show Cause	SC	2	▼	-71.4%	-5
	Tenants Assertion	TA	2	A	-	+2
	Bond Forfeiture	BF	1	A	-	+1
	Capias	CA	1	\Leftrightarrow		-
	Counterclaim	CC	1	A	-	+1
	Restricted Operators License	RL	1	A	-	+1
	Interrogatory-Not	IC	0		-100.0%	-1
	Total		805	A	12.7%	+91
Civil	Temporary Detention Order	TD	15	▼	-16.7%	-3
Commitments	Emergency Custody Order	EC	1	▼	-80.0%	-4
	Total		16	▼	-30.4%	-7
	GRAND TOTAL		3,607	A	5.1%	+175

Category	Summary	Change	% Change	Absolute Change
Felony	98	A	-17.6%	-21
Garnishment	213	▼	+19.7%	+35
General Civil	427	A	+64.9%	+168
Infraction/Civil Violation	1,842	A	+7.3%	+125
Landlord /Tenant	96	A	-54.1%	-113
Misdemeanor	720	A	-3.0%	-22

^{*} Compared to same time period as previous year

 $^{^{\}star\star}$ Case Type Categories are defined in the 2017 Virginia Judicial Workload Assessment

The data reported reflect the case management system. The case types reported may not necessitate judicial involvement.

January 2025 thru April 2025 Dispositions (Compared to January 2024 thru April 2024)

Isle of WightDistrict: 5 FIPS: 093

Other	185	A	-3.1%	-6
Protective Orders	26	A	+52.9%	+9
GRAND TOTAL	3,607	A	5.1%	+175

SouthamptonDistrict: 5 FIPS: 175

January 2025 thru April 2025 Dispositions (Compared to January 2024 thru April 2024)

2025 Overall GRAND TOTAL Distribution of Caseload Change* Percentage (%) of Caseload 2024 4.1% 2025 -170 7% 7.0% Criminal +98 Criminal 258 61.3% ▲ 3,697 -4.4% 83% -8.7% **T** -295 3,082 87.3% 83.4% Civil Civil 333 9% 6.7% ▲ +21 8.1% 9.0% 2025 ■ **Civil Commitments** 1% 2024 33.3% +6 **Civil Commitments** 0.5% 0.6% 24 **GRAND TOTAL** 3,697 100% -4.4% **T** -170 **GRAND TOTAL** 100% 100%

Dispositions by Division & Code

Division	Case Type Description	Code	Summary	Change	% Change	Absolute Change
Criminal	Misdemeanor	M	176	A	+72.5%	+74
Criminal	Felony	F	54	A	+45.9%	+17
	Capias	CA	16	A	+100.0%	+8
	Show Cause	SC	8	A	+14.3%	+1
	Civil Violation	CV	4	▼	-33.3%	-2
	Total		258	A	61.3%	+98
Traffic	Infraction	I	2,676	▼	-5.6%	-158
Haine	Misdemeanor	M	340	▼	-24.1%	-108
	Capias	CA	39	▼	-52.4%	-43
	Show Cause	SC	26	A	+136.4%	+15
	Civil Violation	CV	1	A	-	+1
	Felony	F	0		-100.0%	-2
	Total		3,082	▼	-8.7%	-295
Civil	Warrant in Debt	WD	146	A	+29.2%	+33
CIVII	Garnishment	GA	108	A	+14.9%	+14
	Unlawful Detainer	UD	29	▼	-51.7%	-31
	Other	OT	16	▼	-23.8%	-5
	Protective Order	PO	12	A	+200.0%	+8
	Preliminary Protective Order	PP	8	A	+100.0%	+4
	Admin License	AL	5	\Leftrightarrow		-
	Overweight	OC	3	A	+50.0%	+1
	Show Cause	SC	3	A	+50.0%	+1
	Interrogatory	IN	2	\Leftrightarrow		-
	Abstract	AJ	1	A	-	+1
	Bond Forfeiture	BF	0	▼	-100.0%	-1
	Detinue	DT	0	▼	-100.0%	-2
	Motion for Judgment	MJ	0	▼	-100.0%	-1
	Petition-Restore Arms	PR	0	▼	-100.0%	-1
	Total		333	A	6.7%	+21
Civil	Temporary Detention Order	TD	14	A	+27.3%	+3
Commitments	Emergency Custody Order	EC	9	A	+28.6%	+2
	Other	OT	1_	A	-	+1
	Total		24	A	33.3%	+6
	GRAND TOTAL		3,697	▼	-4.4%	-170

Category	Summary	Change	% Change	Absolute Change
Felony	54	▼	+38.5%	+15
Garnishment	110	A	+14.6%	+14
General Civil	146	▼	+24.8%	+29
Infraction/Civil Violation	2,684	A	-5.6%	-158
Involuntary Civil Commitments	1	A	-	+1
Landlord /Tenant	29	▼	-51.7%	-31
Misdemeanor	516	A	-6.2%	-34
Other	137	A	-11.6%	-18
Protective Orders	20	A	+150.0%	+12

^{*} Compared to same time period as previous year

^{**} Case Type Categories are defined in the 2017 Virginia Judicial Workload Assessment

The data reported reflect the case management system. The case types reported may not necessitate judicial involvement.

CPSS - GCMS CASELOAD STATISTICS OF THE GENERAL DISTRICT COURTS January 2025 thru April 2025 Dispositions (Compared to January 2024 thru April 2024)

SouthamptonDistrict: 5 FIPS: 175

District: 5 FIDS: 175

GRAND TOTAL 3,697 ▼ -4.4% -170

The data reported reflect the case management system. The case types reported may not necessitate judicial involvement. 5/12/2025 12:55:02PM

January 2025 thru April 2025 Dispositions (Compared to January 2024 thru April 2024)

Suffolk
District: 5 FIPS: 800

2025 Overall GRAND TOTAL Distribution of Caseload Change* Percentage (%) of Caseload 2024 16.9% 2025 +1,029 16% 16.2% Criminal 10.2% 🔺 +117 Criminal 1,266 7,824 35% 2,750 18.6% ▲ +431 34.1% 35.1% Civil Civil 3,643 47% 16.3% ▲ +510 46.1% 46.6% **Civil Commitments** 2% -14.9% **▼** 2024 165 -29 **Civil Commitments** 2.9% 2.1% **GRAND TOTAL** 7,824 100% 15.1% ▲ +1,029 **GRAND TOTAL** 100% 100%

Dispositions by Division & Code

Division	Case Type Description	Code	Summary	Change	% Change	Absolute Change
Criminal	Misdemeanor	M	724	A	+1.3%	+9
Criminal	Felony	F	381	A	+19.4%	+62
	Capias	CA	81	A	+20.9%	+14
	Civil Violation	CV	40	A	+73.9%	+17
	Show Cause	SC	40		+60.0%	+15
	Total		1,266	A	10.2%	+117
Traffic	Infraction	I	1,579	A	+29.4%	+359
Hairic	Misdemeanor	M	914	A	+59.0%	+339
	Civil Violation	CV	128	▼	-69.4%	-290
	Capias	CA	78	▼	-3.7%	-3
	Show Cause	SC	48	A	+118.2%	+26
	Felony	F	3	\leftrightarrow		_
	Total		2,750	A	18.6%	+431
Civil	Warrant in Debt	WD	1,711	A	+50.0%	+570
CIVII	Garnishment	GA	999	A	+4.5%	+43
	Unlawful Detainer	UD	366	▼	-36.2%	-208
	Other	OT	175	A	+130.3%	+99
	Protective Order	PO	71	A	+102.9%	+36
	Preliminary Protective Order	PP	64	A	+25.5%	+13
	Overweight	OC	52	A	+79.3%	+23
	Show Cause	SC	38	A	+2.7%	+1
	Detinue	DT	34	▼	-24.4%	-11
	Motor Carrier	MC	33	A	+266.7%	+24
	Interrogatory	IN	27	A	+92.9%	+13
	Zoning Violation	ZO	27	▼	-42.6%	-20
	Abstract	AJ	23	▼	-54.9%	-28
	Motion for Judgment	MJ	18	▼	-14.3%	-3
	Bond Forfeiture	BF	2	A	-	+2
	Admin License	AL	1	▼	-97.7%	-42
	Counterclaim	CC	1	A	-	+1
	Tenants Assertion	TA	1	▼	-75.0%	-3
	Total		3,643	A	16.3%	+510
Civil	Temporary Detention Order	TD	88	A	+12.8%	+10
Commitment	Emergency Custody Order	EC	43	▼	-28.3%	-17
communication	Mental Commitment	MC	33	▼	-37.7%	-20
	Medical Emergency Temporary Detention Order	MT	1	▼	-66.7%	-2
	Total		165	▼	-14.9%	-29
			7.004	· · · · · · · · · · · · · · · · · · ·	45.40/	1 000

Dispositions by Major Case Category**

GRAND TOTAL

Category	Summary	Change	% Change	Absolute Change
Felony	384	A	+19.3%	+62
Garnishment	1,026	A	+5.8%	+56
General Civil	1,846	A	+52.4%	+635
Infraction/Civil Violation	1,832	A	+7.8%	+133
Landlord /Tenant	367	▼	-36.5%	-211
Misdemeanor	1,665	A	+24.5%	+328

7,824

The data reported reflect the case management system. The case types reported may not necessitate judicial involvement.

15.1%

+1,029

^{*} Compared to same time period as previous year

^{**} Case Type Categories are defined in the 2017 Virginia Judicial Workload Assessment

January 2025 thru April 2025 Dispositions (Compared to January 2024 thru April 2024)

Suffolk District: 5 FIPS: 800

Other	569	A	-3.9%	-23
Protective Orders	135		+57.0%	+49
GRAND TOTAL	7,824		15.1%	+1,029

BrunswickDistrict: 6 FIPS: 025

January 2025 thru April 2025 Dispositions (Compared to January 2024 thru April 2024)

2025 Overall GRAND TOTAL Distribution of Caseload Change* Percentage (%) of Caseload 2024 1.9% 2025 +869 2% 9.6% ▲ +17 Criminal 1.9% Criminal 195 10,031 9.5% 95% 94.9% 9,516 9.7% ▲ +845 94.6% Civil Civil 309 3% 4.0% ▲ +12 3.2% 3.1% **Civil Commitments** 0% -31.3% **▼ Civil Commitments** 0.2% 0.1% 2024 11 **GRAND TOTAL** 10,031 100% 9.5% ▲ +869 **GRAND TOTAL** 100% 100%

Dispositions by Division & Code

Division	Case Type Description	Code	Summary	Change	% Change	Absolute Change
Cuincinal	Misdemeanor	M	100	▼	-20.6%	-26
Criminal	Felony	F	50	<u> </u>	+35.1%	+13
	Capias	CA	21	A	+200.0%	+14
	Civil Violation	CV	13	A	+333.3%	+10
	Show Cause	SC	11	A	+120.0%	+6
	Total		195	A	9.6%	+17
Traffic	Infraction	I	7,610	A	+11.1%	+758
Hailic	Misdemeanor	M	1,870	A	+3.8%	+69
	Capias	CA	26	A	+550.0%	+22
	Felony	F	4	▼	-55.6%	-5
	Civil Violation	CV	3	A	+50.0%	+1
	Show Cause	SC	2	A	-	+2
	Other	0	1	A	-	+1
	Restricted Operators License	RL	0	▼	-100.0%	-3
	Total		9,516	A	9.7%	+845
Civil	Warrant in Debt	WD	146	A	+29.2%	+33
CIVII	Garnishment	GA	87	▼	-7.4%	-7
	Unlawful Detainer	UD	19	▼	-68.3%	-41
	Other	OT	16	A	+220.0%	+11
	Admin License	AL	11	A	+57.1%	+4
	Overweight	OC	7	\leftrightarrow		-
	Detinue	DT	4	A	+300.0%	+3
	Preliminary Protective Order	PP	4	A	+100.0%	+2
	Impoundment	IM	3	A	+50.0%	+1
	Show Cause	SC	3	A	+200.0%	+2
	Interrogatory	IN	2	A	-	+2
	Motion for Judgment	MJ	2	\leftrightarrow		-
	Motor Carrier	MC	2	A	-	+2
	Protective Order	PO	2	A	+100.0%	+1
	Abstract	AJ	1	A	-	+1
	Bond Forfeiture	BF	0	▼	-100.0%	-1
	Tenants Assertion	TA	0		-100.0%	-1
	Total		309	A	4.0%	+12
Civil	Temporary Detention Order	TD	10	\leftrightarrow		-
Commitments	Emergency Custody Order	EC	1	▼	-80.0%	-4
	Mental Commitment	MC	0	▼	-100.0%	-1
	Total		11	▼	-31.3%	-5
	GRAND TOTAL		10,031	A	9.5%	+869

Category	Summary	Change	% Change	Absolute Change
Felony	54	▼	+17.4%	+8
Garnishment	89	A	-5.3%	-5
General Civil	154	A	+31.6%	+37
Infraction/Civil Violation	7,636	A	+11.2%	+772
Landlord /Tenant	19	▼	-68.9%	-42
Misdemeanor	1,970	▼	+2.1%	+40

^{*} Compared to same time period as previous year

^{**} Case Type Categories are defined in the 2017 Virginia Judicial Workload Assessment

The data reported reflect the case management system. The case types reported may not necessitate judicial involvement.

CPSS - GCMS CA	ASELOAD S	STATISTICS	OF THE	GENERAL	DISTRICT	COURTS
----------------	-----------	------------	--------	---------	----------	---------------

January 2025 thru April 2025 Dispositions (Compared to January 2024 thru April 2024)

Bru	unswick
District: 6	FIPS: 025

Protective Orders GRAND TOTAL	1 0,031	<u> </u>	+100.0%	+3
Other	103	A	+119.1%	+56

January 2025 thru April 2025 Dispositions (Compared to January 2024 thru April 2024)

EmporiaDistrict: 6 FIPS: 595

2025 Overall GRAND TOTAL Distribution of Caseload Change* Percentage (%) of Caseload 2024 7.5% 2025 7.5% 8% Criminal -2.8% **▼** -6 Criminal 210 -2.6% 74% 73.9% 2,069 -4.5% **▼** -98 75.4% Civil Civil 509 18% 4.3% ▲ +21 17.0% 18.2% 2025 ■ **Civil Commitments** 0% 175.0% ▲ 2024 +7 **Civil Commitments** 0.1% 0.4% 11 **GRAND TOTAL** 2,799 100% -2.6% **T** -76 **GRAND TOTAL** 100% 100%

Dispositions by Division & Code

Division	Case Type Description	Code	Summary	Change	% Change	Absolute Change
Cairrinal	Misdemeanor	M	104	▼	-13.3%	-16
Criminal	Felony	F	64	<u> </u>	+39.1%	+18
	Capias	CA	28	<u> </u>	+12.0%	+3
	Show Cause	SC	12	▼	-40.0%	-8
	Civil Violation	CV	2	▼	-60.0%	-3
	Total		210	▼	-2.8%	-(
Traffic	Infraction	I	1,758	A	+0.8%	+14
Haine	Misdemeanor	M	301	▼	-27.3%	-113
	Capias	CA	4	▼	-42.9%	-3
	Show Cause	SC	3	A	+200.0%	+2
	Felony	F	2	A	+100.0%	+1
	Other	0	1		_	+1
	Total		2,069	▼	-4.5%	-98
Civil	Garnishment	GA	181	A	+103.4%	+92
Civii	Warrant in Debt	WD	154	A	+14.1%	+19
	Interrogatory	IN	124	▼	-14.5%	-21
	Unlawful Detainer	UD	25	A	+4.2%	+1
	Detinue	DT	16	▼	-80.0%	-64
	Preliminary Protective Order	PP	3	A	+200.0%	+2
	Bond Forfeiture	BF	2	▼	-33.3%	-1
	Admin License	AL	1	\leftrightarrow		-
	Other	OT	1	▼	-80.0%	-4
	Protective Order	PO	1	\leftrightarrow		-
	Show Cause	SC	1	▼	-50.0%	-1
	Motion for Judgment	MJ	0	▼	-100.0%	-1
	Tenants Assertion	TA	0		-100.0%	
	Total		509	A	4.3%	+21
Civil	Temporary Detention Order	TD	9	A	+350.0%	+7
ommitments	Emergency Custody Order	EC	22	\leftrightarrow		-
	Total		11	A	175.0%	+7
	GRAND TOTAL		2,799	▼	-2.6%	-76

Dispositions by Major Case Category**

Category	Summary	Change	% Change	Absolute Change
Felony	66	A	+40.4%	+19
Garnishment	305	A	+30.3%	+71
General Civil	170	▼	-22.4%	-49
Infraction/Civil Violation	1,761	A	+0.7%	+12
Landlord /Tenant	25	\blacksquare		0
Misdemeanor	405	▼	-24.2%	-129
Other	63	A	-3.1%	-2
Protective Orders	4	A	+100.0%	+2
GRAND TOTAL	2,799	•	-2.6%	-76

 $[\]ensuremath{^{*}}$ Compared to same time period as previous year

The data reported reflect the case management system. The case types reported may not necessitate judicial involvement.

^{**} Case Type Categories are defined in the 2017 Virginia Judicial Workload Assessment

117

517

18

0%

100%

-37.9% **▼**

-4.6% **T**

-11

-263

4,763

5,415

GreensvilleDistrict: 6 FIPS: 081

0.5%

100%

0.3%

100%

January 2025 thru April 2025 Dispositions (Compared to January 2024 thru April 2024)

Distribution of Caseload

Civil Commitments

GRAND TOTAL

Criminal

Civil

Change* Percentage (%) of Caseload 2024 2.0% 2025 2.2% 2% 1.7% ▲ +2 Criminal -375 88% 88.0% -7.3% **T** 90.5% Civil 10% 30.6% ▲ +121 7.0% 9.5%

Civil Commitments

GRAND TOTAL

2025	Overall	GRAND	TOTAL
	5,4	15	-263 -4.6%
2025 2024			1

Dispositions by Division & Code

Division	Case Type Description	Code	Summary	Change	% Change	Absolute Change
Criminal	Felony	F	49	▼	-3.9%	-2
Criminai	Misdemeanor	M	48	A	+14.3%	+6
	Capias	CA	10	▼	-23.1%	-3
	Show Cause	SC	7	▼	-22.2%	-2
	Civil Violation	CV	3	A	-	+3
	Total		117	A	1.7%	+2
Traffic	Infraction	I	3,061	▼	-7.3%	-241
Hailic	Misdemeanor	M	1,673	▼	-7.5%	-136
	Capias	CA	18	▼	-18.2%	-4
	Show Cause	SC	6	A	+500.0%	+5
	Felony	F	4	\leftrightarrow		-
	Civil Violation	CV	11	A	-	+1
	Total		4,763	▼	-7.3%	-375
Civil	Interrogatory	IN	229	\Leftrightarrow		_
CIVII	Garnishment	GA	132	A	+164.0%	+82
	Warrant in Debt	WD	128	A	+70.7%	+53
	Unlawful Detainer	UD	9	▼	-64.0%	-16
	Preliminary Protective Order	PP	6	A	+20.0%	+1
	Other	OT	4	A	+33.3%	+1
	Show Cause	SC	3	\leftrightarrow		-
	Admin License	AL	2	A	+100.0%	+1
	Protective Order	PO	2	\leftrightarrow		-
	Abstract	AJ	1	A	-	+1
	Motion for Judgment	MJ	1	A	-	+1
	Bond Forfeiture	BF	0	▼	-100.0%	-2
	Detinue	DT	0_		-100.0%	-1
	Total		517	A	30.6%	+121
Civil	Emergency Custody Order	EC	6	▼	-25.0%	-2
Commitments	Mental Commitment	MC	6	▼	-50.0%	-6
Commitments	Temporary Detention Order	TD	6		-33.3%	-3
	Total		18	▼	-37.9%	-11
	GRAND TOTAL		5,415	▼	-4.6%	-263

GRAND TOTAL	5,415	▼	-4.6%	-263
Protective Orders	8	A	+14.3%	+1
Other	69	A	-16.9%	-14
Misdemeanor	1,721	A	-7.0%	-130
Landlord /Tenant	9	▼	-64.0%	-16
Infraction/Civil Violation	3,065	A	-7.2%	-237
General Civil	129	A	+69.7%	+53
Garnishment	361	A	+29.4%	+82
Felony	53	▼	-3.6%	-2
Category	Summary	Change	% Change	Absolute Change

^{*} Compared to same time period as previous year

^{**} Case Type Categories are defined in the 2017 Virginia Judicial Workload Assessment

The data reported reflect the case management system. The case types reported may not necessitate judicial involvement.

January 2025 thru April 2025 Dispositions (Compared to January 2024 thru April 2024)

Hopewell District: 6 FIPS: 670

2025 Overall GRAND TOTAL Distribution of Caseload Change* Percentage (%) of Caseload 2024 7.1% 2025 -1,159 9% Criminal -9 Criminal 8.8% 388 -2.3% **T** 4,400 -20.8% 62% 61.8% 2,719 -28.0% **T** -1,058 67.9% Civil Civil -7.7% **▼** 1,091 25% -91 21.3% 24.8% 2025 ■ **Civil Commitments** 5% -0.5% **▼** 2024 202 **Civil Commitments** 3.7% 4.6% **GRAND TOTAL** 4,400 100% -20.8% **T** -1,159 **GRAND TOTAL** 100% 100%

Dispositions by Division & Code

Division	Case Type Description	Code	Summary	Change	% Change	Absolute Change
Criminal	Misdemeanor	M	201	▼	-3.4%	-7
Criminal	Felony	F	113	▼	-5.8%	-7
	Capias	CA	52	A	+6.1%	+3
	Show Cause	SC	18	▼	-10.0%	-2
	Civil Violation	CV	4	A	-	+4
	Total		388	▼	-2.3%	-9
Traffic	Infraction	I	2,084	▼	-30.5%	-916
Hailic	Misdemeanor	M	481	▼	-33.2%	-239
	Civil Violation	CV	100	A	-	+100
	Capias	CA	38	A	+2.7%	+1
	Show Cause	SC	10	▼	-28.6%	-4
	Felony	F	6	\leftrightarrow		_
	Total		2,719	▼	-28.0%	-1,058
Civil	Warrant in Debt	WD	479	A	+24.4%	+94
CIVII	Garnishment	GA	349	▼	-0.6%	-2
	Unlawful Detainer	UD	174	▼	-43.5%	-134
	Show Cause	SC	21	A	+5.0%	+1
	Preliminary Protective Order	PP	19	▼	-40.6%	-13
	Other	OT	15	A	-44.4%	-12
	Protective Order	PO	14	▼	-6.7%	-1
	Abstract	AJ	6	▼	-33.3%	-3
	Interrogatory	IN	3	A	+200.0%	+2
	Motion for Judgment	MJ	3	▼	-50.0%	-3
	Tenants Assertion	TA	2	A	+100.0%	+1
	Admin License	AL	1	▼	-75.0%	-3
	Bond Forfeiture	BF	1	A	-	+1
	Capias	CA	1	\leftrightarrow		-
	Detinue	DT	1	▼	-93.3%	-14
	Mechanic's Lien	ML	1	A	-	+1
	Petition-Restore Arms	PR	1	▼	-50.0%	-1
	Counterclaim	CC	0	▼	-100.0%	-1
	Impoundment	IM	0		-100.0%	-4
	Total		1,091	▼	-7.7%	-91
Civil	Mental Commitment	MC	105	▼	-0.9%	-1
Commitments	Emergency Custody Order	EC	46	\leftrightarrow		-
	Temporary Detention Order	TD	36	A	+20.0%	+6
	Other	ОТ	13	▼	-35.0%	-7
	Medical Emergency Custody Order	ME	1	A	-	+1
	Medical Emergency Temporary Detention Order	MT	1_	<u></u>		
	Total		202	▼	-0.5%	-1
	GRAND TOTAL		4,400	▼	-20.8%	-1,159

Dispositions by Major Case Category**

Category	Summary	Change	% Change	Absolute Change
Felony	119	▼	-5.6%	-7
Garnishment	352			0
General Civil	487	A	+19.1%	+78

^{*} Compared to same time period as previous year

The data reported reflect the case management system. The case types reported may not necessitate judicial involvement.

^{**} Case Type Categories are defined in the 2017 Virginia Judicial Workload Assessment

CPSS - GCMS CASELOAD STATISTICS OF THE GENERAL DISTRICT COUR	CPSS -	- GCMS CASELO	AD STATISTICS	OF THE GENERAL	. DISTRICT COURTS
--	--------	---------------	---------------	----------------	-------------------


January 2025 thru April 2025 Dispositions (Compared to January 2024 thru April 2024)

Hopewell District: 6 FIPS: 670

Infraction/Civil Violation	2,188	A	-27.1%	-812
Involuntary Civil Commitments	13	▼	-35.0%	-7
Landlord /Tenant	176	A	-43.0%	-133
Misdemeanor	682	▼	-26.5%	-246
Other	350	A	-4.9%	-18
Protective Orders	33	▼	-29.8%	-14
GRAND TOTAL	4,400	▼	-20.8%	-1,159

January 2025 thru April 2025 Dispositions (Compared to January 2024 thru April 2024)

Prince George
District: 6 FIPS: 149



Dispositions by Division & Code

Division	Case Type Description	Code	Summary	Change	% Change	Absolute Change
Crimainal	Misdemeanor	M	194	▼	-17.1%	-40
Criminal	Felony	F	185	A	+36.0%	+49
	Capias	CA	74	A	+60.9%	+28
	Show Cause	SC	16	A	+6.7%	+1
	Civil Violation	CV	7	▼	-63.2%	-12
	Restricted Operators License	RL	0	▼	-100.0%	-3
	Total		476	A	5.1%	+23
Traffic	Infraction	I	2,884	▼	-8.9%	-281
Hailic	Misdemeanor	M	567	▼	-10.0%	-63
	Capias	CA	39	▼	-40.0%	-26
	Felony	F	9	A	+80.0%	+4
	Show Cause	SC	4	▼	-42.9%	-3
	Civil Violation	CV	1	\leftrightarrow		-
	Restricted Operators License	RL	0	▼	-100.0%	-2
	Total		3,504	▼	-9.6%	-371
Civil	Warrant in Debt	WD	538	A	+43.9%	+164
CIVII	Garnishment	GA	413	A	+33.2%	+103
	Unlawful Detainer	UD	134	▼	-21.6%	-37
	Admin License	AL	28	A	+600.0%	+24
	Impoundment	IM	16	A	+300.0%	+12
	Preliminary Protective Order	PP	15	▼	-11.8%	-2
	Show Cause	SC	12	A	+50.0%	+4
	Protective Order	PO	11	▼	-42.1%	-8
	Overweight	OC	9	A	+350.0%	+7
	Other	OT	8	▼	-73.3%	-22
	Motion for Judgment	MJ	7	A	+40.0%	+2
	Abstract	AJ	6	A	+20.0%	+1
	Detinue	DT	3	A	+200.0%	+2
	Interrogatory	IN	1	\leftrightarrow		-
	Tenants Assertion	TA	1	▼	-50.0%	-1
	Third Party Claim	TH	1	A	-	+1
	Petition-Restore Arms	PR	0	▼	-100.0%	-1
	Total		1,203	A	26.1%	+249
Civil	Emergency Custody Order	EC	174	A	+770.0%	+154
Commitments	Mental Commitment	MC	0	▼	-100.0%	-1
	Temporary Detention Order	TD	0	▼	-100.0%	-20
	Total		174	A	324.4%	+133
	GRAND TOTAL		5,357	A	0.6%	+34

Category	Summary	Change	% Change	Absolute Change
Felony	194	A	+37.6%	+53
Garnishment	414	A	+33.1%	+103
General Civil	555	A	+43.0%	+167
Infraction/Civil Violation	2,901	A	-9.0%	-286
Landlord /Tenant	135	▼	-22.0%	-38
Misdemeanor	761	▼	-12.4%	-108

^{*} Compared to same time period as previous year

^{**} Case Type Categories are defined in the 2017 Virginia Judicial Workload Assessment

The data reported reflect the case management system. The case types reported may not necessitate judicial involvement.

January 2025 thru April 2025 Dispositions (Compared to January 2024 thru April 2024)

Prince GeorgeDistrict: 6 FIPS: 149

GRAND TOTAL	5,357	A	0.6%	+34
Protective Orders	26	▼	-27.8%	-10
Other	371	A	+70.2%	+153

January 2025 thru April 2025 Dispositions (Compared to January 2024 thru April 2024)

Surry
District: 6 FIPS: 181

2025 Overall GRAND TOTAL Distribution of Caseload			Change*		Percentage (%) of Caselo	Percentage (%) of Caseload		
F2F +76	Criminal	34	6%	0.0%	0	Criminal	2024 7.4%	2025 6.4%
535 16.6%	Traffic	396	74%	15.8% ▲	+54	Traffic	7.4%	74.0%
2025	Civil	99	19%	26.9% ▲	+21	Civil	17.0%	18.5%
2024	Civil Commitments	6	1%	20.0% 🛦	+1	Civil Commitments	1.1%	1.1%
	GRAND TOTAL	535	100%	16.6% ▲	+76	GRAND TOTAL	100%	100%

Dispositions by Division & Code

Division	Case Type Description	Code	Summary	Change	% Change	Absolute Change
Criminal	Misdemeanor	M	26	A	+44.4%	+8
Criminai	Capias	CA	2	▼	-33.3%	-1
	Civil Violation	CV	2	▼	-33.3%	-1
	Felony	F	2	▼	-33.3%	-1
	Show Cause	SC	2	▼	-71.4%	-5
	Total		34		0.0%	0
Traffic	Infraction	I	346	A	+18.1%	+53
Haine	Misdemeanor	M	47	A	+2.2%	+1
	Felony	F	2	A	+100.0%	+1
	Restricted Operators License	RL	1	A	-	+1
	Capias	CA	0	▼	-100.0%	-1
	Show Cause	SC	0	▼	-100.0%	-1
	Total		396	A	15.8%	+54
Civil	Warrant in Debt	WD	64		+39.1%	+18
CIVII	Garnishment	GA	26	A	+36.8%	+7
	Unlawful Detainer	UD	6	▼	-40.0%	-4
	Other	OT	2	A	-	+2
	Preliminary Protective Order	PP	1	\leftrightarrow		-
	Admin License	AL	0	▼	-100.0%	-1
	Detinue	DT	0		-100.0%	-1
	Total		99	A	26.9%	+21
Civil	Temporary Detention Order	TD	4	A	+33.3%	+1
Commitments	Emergency Custody Order	EC	2	\leftrightarrow		-
Commitments	Total		6	A	20.0%	+1
	GRAND TOTAL		535	A	16.6%	+76

Category	Summary	Change	% Change	Absolute Change
Felony	4	A		0
Garnishment	26	A	+36.8%	+7
General Civil	65	A	+38.3%	+18
Infraction/Civil Violation	348	▼	+17.6%	+52
Landlord /Tenant	6	▼	-40.0%	-4
Misdemeanor	74	A	+15.6%	+10
Other	11	_	-38.9%	-7
Protective Orders	1	\leftrightarrow		0
GRAND TOTAL	535	A	16.6%	+76

January 2025 thru April 2025 Dispositions (Compared to January 2024 thru April 2024)

Sussex
District: 6 FIPS: 183

2025 Overall GRAND TOTAL Distribution of Caseload Change* Percentage (%) of Caseload 2024 2.6% 2025 +288 3% Criminal 26.4% ▲ +34 Criminal 3.1% 163 5,217 5.8% 91% +148 4,733 3.2% ▲ 93.0% 90.7% Civil Civil 310 6% 49.0% ▲ +102 4.2% 5.9% 2025 **Civil Commitments** 0% 2024 <u>11</u> 57.1% ▲ +4 **Civil Commitments** 0.1% 0.2% **GRAND TOTAL** 5,217 100% 5.8% ▲ +288 **GRAND TOTAL** 100% 100%

Dispositions by Division & Code

Division	Case Type Description	Code	Summary	Change	% Change	Absolute Change
Cainainal	Misdemeanor	M	88	A	+14.3%	+11
Criminal	Felony	F	44	_	+33.3%	+11
	Capias	CA	16	_	+166.7%	+10
	Show Cause	SC	8	<u> </u>	+166.7%	+5
	Civil Violation	CV	7	▼	-30.0%	-3
	Total		163	A	26.4%	+34
Traffic	Infraction	I	3,623	▼	-1.1%	-42
Traine	Misdemeanor	M	995	A	+13.2%	+116
	Civil Violation	CV	60	A	+650.0%	+52
	Capias	CA	47	A	+95.8%	+23
	Show Cause	SC	5	▼	-37.5%	-3
	Felony	F	3		+200.0%	+2
	Total		4,733	A	3.2%	+148
Civil	Warrant in Debt	WD	139	A	+28.7%	+31
CIVII	Garnishment	GA	117	A	+74.6%	+50
	Unlawful Detainer	UD	27	A	+58.8%	+10
	Admin License	AL	9		+350.0%	+7
	Other	ОТ	7	A	+133.3%	+4
	Abstract	AJ	3	A	+200.0%	+2
	Impoundment	IM	3	\leftrightarrow		-
	Motion for Judgment	MJ	3	A	+200.0%	+2
	Preliminary Protective Order	PP	1	\Leftrightarrow		-
	Tenants Assertion	TA	1	\leftrightarrow		-
	Bond Forfeiture	BF	0	▼	-100.0%	-1
	Detinue	DT	0	▼	-100.0%	-1
	Overweight	ОС	0	▼	-100.0%	-1
	Protective Order	РО	0	▼	-100.0%	-1
	Total		310	A	49.0%	+102
Civil	Temporary Detention Order	TD	10	A	+42.9%	+3
Commitments	Emergency Custody Order	EC	1_	A		+1
	Total		11	A	57.1%	+4
	GRAND TOTAL		5,217	A	5.8%	+288

Summary	Change	% Change	Absolute Change
47	A	+38.2%	+13
117	A	+74.6%	+50
143	A	+30.0%	+33
3,690	A	+0.2%	+6
28	A	+55.6%	+10
1,083	A	+13.3%	+127
108	A	+86.2%	+50
1	▼	-50.0%	-1
5,217	A	5.8%	+288
	47 117 143 3,690 28 1,083 108	47 117	47


^{*} Compared to same time period as previous year

 $^{^{\}star\star}$ Case Type Categories are defined in the 2017 Virginia Judicial Workload Assessment

January 2025 thru April 2025 Dispositions (Compared to January 2024 thru April 2024)

Newport News-Civil

District: 7 FIPS: 703



Dispositions by Division & Code

Division	Case Type Description	Code	Summary	Change	% Change	Absolute Change
Civil	Garnishment	GA	4,490	A	+122.2%	+2,469
CIVII	Warrant in Debt	WD	2,821	A	+29.8%	+647
	Unlawful Detainer	UD	2,220	▼	-40.7%	-1,523
	Other	OT	267	A	+456.3%	+219
	Motion for Judgment	MJ	246	A	+1.7%	+4
	Show Cause	SC	189	A	+310.9%	+143
	Preliminary Protective Order	PP	147	▼	-5.2%	-8
	Protective Order	PO	124	A	+33.3%	+31
	Abstract	AJ	95	A	+82.7%	+43
	Interrogatory	IN	65	A	+3.2%	+2
	Detinue	DT	13	▼	-69.8%	-30
	Tenants Assertion	TA	10	▼	-28.6%	-4
	Counterclaim	CC	1	\leftrightarrow		-
	Emergency Substantial Risk Order	SR	1	A	-	+1
	Third Party Claim	TH	0	▼	-100.0%	-1
	Total		10,689	A	22.9%	+1,993
Civil	Temporary Detention Order	TD	238	A	+16.7%	+34
Commitments	Emergency Custody Order	EC	101	A	+11.0%	+10
	Mental Commitment	MC	0	▼	-100.0%	-1
	Total		339	A	14.5%	+43
	GRAND TOTAL		11,028	A	22.6%	+2,036

Dispositions by Major Case Category**

Category	Summary	Change	% Change	Absolute Change
Garnishment	4,555	A	+118.6%	+2,471
General Civil	3,086	▼	+25.2%	+621
Landlord /Tenant	2,230	▼	-40.6%	-1,527
New to Workload Study	1	A	-	+1
Other	885	A	+102.1%	+447
Protective Orders	271	A	+9.3%	+23
GRAND TOTAL	11,028	A	22.6%	+2,036

The data reported reflect the case management system. The case types reported may not necessitate judicial involvement.

^{*} Compared to same time period as previous year

^{**} Case Type Categories are defined in the 2017 Virginia Judicial Workload Assessment

Newport News-Criminal
District: 7 FIPS: 701

January 2025 thru April 2025 Dispositions (Compared to January 2024 thru April 2024)

2025 Overall GRAND TOTAL Distribution of Caseload Change* Percentage (%) of Caseload 2024 95.9% 2025 +47 96.2% 96% Criminal 1.5% ▲ Criminal 3,256 3,386 1.2% 4% 4.0% 130 -2.3% **T** -3 3.8% Civil Civil 0% -100.0% **T** 0.1% 0.0% 2025 0 **GRAND TOTAL GRAND TOTAL** 2024 3,386 100% 1.2% 🔺 +39 100% 100%

Dispositions by Division & Code

Division	Case Type Description	Code	Summary	Change	% Change	Absolute Change
Criminal	Misdemeanor	M	2,242	A	+6.9%	+145
Criminai	Felony	F	825	▼	-13.6%	-130
	Capias	CA	77	A	+87.8%	+36
	Show Cause	SC	69	A	+9.5%	+6
	Civil Violation	CV	43	▼	-18.9%	-10
	Total		3,256	A	1.5%	+47
Traffic	Infraction	I	78	▼	-11.4%	-10
Haine	Misdemeanor	M	43	A	+10.3%	+4
	Show Cause	SC	5	A	-	+5
	Felony	F	4	▼	-33.3%	-2
	Total		130	▼	-2.3%	-3
Civil	Bond Forfeiture	BF	0	▼	-100.0%	-5
Civii	Total		0	▼	-100.0%	-5
	GRAND TOTAL		3,386	A	1.2%	+39

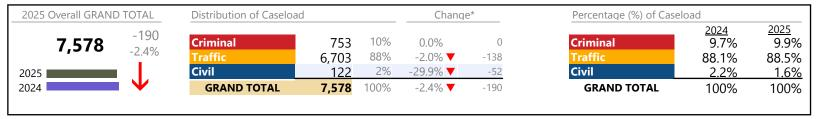
Category	Summary	Change	% Change	Absolute Change
Felony	829	▼	-13.7%	-132
Infraction/Civil Violation	121	▼	-14.2%	-20
Misdemeanor	2,285	A	+7.0%	+149
Other	151	A	+38.5%	+42
GRAND TOTAL	3,386	A	1.2%	+39

 $[\]ensuremath{^{*}}$ Compared to same time period as previous year

Newport News-Traffic

January 2025 thru April 2025 Dispositions (Compared to January 2024 thru April 2024)

District: 7 FIPS: 702



Dispositions by Division & Code

Division	Case Type Description	Code	Summary	Change	% Change	Absolute Change
Criminal	Misdemeanor	M	542	A	+2.5%	+13
Criminal	Felony	F	84	A	+47.4%	+27
	Civil Violation	CV	71	▼	-26.8%	-26
	Show Cause	SC	31	▼	-38.0%	-19
	Capias	CA	18	A	+100.0%	+9
	Restricted Operators License	RL	7	▼	-36.4%	-4
	Total		753		0.0%	0
Traffic	Infraction	I	4,679	▼	-3.5%	-168
Haine	Misdemeanor	M	1,813	A	+4.5%	+78
	Other	0	133	▼	-24.9%	-44
	Felony	F	34	▼	-12.8%	-5
	Civil Violation	CV	32	\Leftrightarrow		-
	Show Cause	SC	7	A	+75.0%	+3
	Capias	CA	4	▼	-20.0%	-1
	Restricted Operators License	RL	1	▼	-50.0%	-1
	Total		6,703	▼	-2.0%	-138
Civil	Admin License	AL	90	▼	-34.3%	-47
Civii	Impoundment	IM	17	▼	-19.0%	-4
	Bond Forfeiture	BF	9	A	+12.5%	+1
	Other	OT	5	A	-37.5%	-3
	Restricted Operators License	RL	1	A	-	+1
	Total		122	▼	-29.9%	-52
	GRAND TOTAL		7,578	▼	-2.4%	-190

Category	Summary	Change	% Change	Absolute Change
Felony	118	A	+22.9%	+22
General Civil	4	▼	-50.0%	-4
Infraction/Civil Violation	4,915	▼	-4.6%	-238
Misdemeanor	2,364	A	+3.8%	+87
Other	177	A	-24.4%	-57
GRAND TOTAL	7,578	▼	-2.4%	-190

^{*} Compared to same time period as previous year

^{**} Case Type Categories are defined in the 2017 Virginia Judicial Workload Assessment

Hampton

January 2025 thru April 2025 Dispositions (Compared to January 2024 thru April 2024)

District: 8 FIPS: 650

2025 Overall GRAND	2025 Overall GRAND TOTAL Distribution of Caseload			Chang	e*	Percentage (%) of Caselo	oad		
16,978	+360 2.2%	Criminal Traffic	2,830 4.938	17% 29%	31.2% ▲ -5.1% ▼	+673 -268	Criminal Traffic	<u>2024</u> 13.0% 31.3%	2025 16.7% 29.1%
2025	\uparrow	Civil Civil Commitments	8,348 862	49% 5%	0.2% ▲ -6.6% ▼	+16 -61	Civil Commitments	50.1% 5.6%	49.2% 5.1%
		GRAND TOTAL	16,978	100%	2.2% ▲	+360	GRAND TOTAL	100%	100%

Dispositions by Division & Code

Division	Case Type Description	Code	Summary	Change	% Change	Absolute Change
Criminal	Misdemeanor	M	1,683	A	+23.4%	+319
Criminai	Felony	F	713	A	+42.3%	+212
	Show Cause	SC	197	A	+56.3%	+71
	Capias	CA	164	A	+57.7%	+60
	Civil Violation	CV	73	A	+17.7%	+11
	Total		2,830	A	31.2%	+673
Traffic	Infraction	I	3,178	▼	-13.5%	-498
Haine	Misdemeanor	M	1,544	A	+5.9%	+86
	Civil Violation	CV	136	A	-	+136
	Felony	F	39	A	+25.8%	+8
	Capias	CA	26	A	+23.8%	+5
	Show Cause	SC	15	▼	-6.3%	-1
	Restricted Operators License	RL	0	▼	-100.0%	-4
	Total		4,938	▼	-5.1%	-268
Civil	Warrant in Debt	WD	3,435	A	+16.4%	+483
Civii	Garnishment	GA	2,366	A	+13.8%	+286
	Unlawful Detainer	UD	1,575	▼	-30.6%	-695
	Other	ОТ	216	A	+22.7%	+40
	Show Cause	SC	132	A	+9.1%	+11
	Preliminary Protective Order	PP	130	▼	-14.5%	-22
	Protective Order	PO	101	▼	-10.6%	-12
	Bond Forfeiture	BF	95	▼	-26.4%	-34
	Motion for Judgment	MJ	78	A	+16.4%	+11
	Admin License	AL	64	▼	-16.9%	-13
	Abstract	AJ	51	▼	-16.4%	-10
	Interrogatory	IN	51	A	+18.6%	+8
	Tenants Assertion	TA	22	A	+46.7%	+7
	Counterclaim	CC	12	▼	-20.0%	-3
	Detinue	DT	12	▼	-79.7%	-47
	Impoundment	IM	6	A	+500.0%	+5
	Petition-Restore Arms	PR	1	A	-	+1
	Third Party Claim	TH	1	A	-	+1
	Capias	CA	0	▼	-100.0%	-1
	Total		8,348		0.2%	+16
Civil	Mental Commitment	MC	439	A	+10.3%	+41
Commitments	Temporary Detention Order	TD	269	▼	-10.0%	-30
	Emergency Custody Order	EC	103	▼	-40.5%	-70
	Other	OT	37	\leftrightarrow		-
	Medical Emergency Temporary Detention Order	MT	14_	▼	-12.5%	-2
	Total		862	▼	-6.6%	-61
	GRAND TOTAL		16,978	A	2.2%	+360

Category	Summary	Change	% Change	Absolute Change
Felony	752	A	+41.4%	+220
Garnishment	2,417	A	+13.8%	+294
General Civil	3,586	A	+14.6%	+458

^{*} Compared to same time period as previous year

^{**} Case Type Categories are defined in the 2017 Virginia Judicial Workload Assessment

The data reported reflect the case management system. The case types reported may not necessitate judicial involvement.

	CPSS -	GCMS	CASELOAD	STATISTICS	OF THE GEN	JERAL DI	STRICT COURT
--	--------	-------------	-----------------	-------------------	------------	----------	--------------

January 2025 thru April 2025 Dispositions (Compared to January 2024 thru April 2024)

Hampton District: 8 FIPS: 650

GRAND TOTAL	16,978	A	2.2%	+360
Protective Orders	231	▼	-12.8%	-34
Other	1,744	A	+3.6%	+60
Misdemeanor	3,227	▼	+14.2%	+401
Landlord /Tenant	1,597	A	-30.1%	-688
Involuntary Civil Commitments	37	\leftrightarrow		0
Infraction/Civil Violation	3,387	_	-9.4%	-351

Charles City
District: 9 FIPS: 036

January 2025 thru April 2025 Dispositions (Compared to January 2024 thru April 2024)

2025 Overall GRAND TOTAL	Distribution of Caseload	on of Caseload		Change*		Percentage (%) of Caselo	Percentage (%) of Caseload	
455 -23 -4.8%	Criminal Traffic	77 253	17% 56%	75.0% ▲ -19.9% ▼	+33	Criminal Traffic	2024 9.2% 66.1%	2025 16.9% 55.6%
2025	Civil	122	27%	4.3% ▲	+5	Civil	24.5%	26.8%
2024	Civil Commitments	3	1%	200.0% ▲	+2	Civil Commitments	0.2%	0.7%
	GRAND TOTAL	455	100%	-4.8% ▼	-23	GRAND TOTAL	100%	100%

Dispositions by Division & Code

Division	Case Type Description	Code	Summary	Change	% Change	Absolute Change
Criminal	Misdemeanor	M	39	A	+18.2%	+6
Criminai	Felony	F	19	A	+850.0%	+17
	Civil Violation	CV	8	A	+700.0%	+7
	Show Cause	SC	8	A	+700.0%	+7
	Capias	CA	3	▼	-50.0%	-3
	Restricted Operators License	RL	0	▼	-100.0%	-1
	Total		77	A	75.0%	+33
Traffic	Infraction	I	203	▼	-26.2%	-72
Haine	Misdemeanor	M	41	A	+7.9%	+3
	Show Cause	SC	5	A	+400.0%	+4
	Capias	CA	2	A	_	+2
	Civil Violation	CV	2		_	+2
	Felony	F	0	▼	-100.0%	-1
	Restricted Operators License	RL	0	▼	-100.0%	-1
	Total		253	▼	-19.9%	-63
Civil	Warrant in Debt	WD	73	A	+43.1%	+22
CIVII	Garnishment	GA	41	▼	-2.4%	-1
	Admin License	AL	4	A	+300.0%	+3
	Unlawful Detainer	UD	2	▼	-71.4%	-5
	Other	ОТ	1	▼	-75.0%	-3
	Preliminary Protective Order	PP	1	▼	-80.0%	-4
	Abstract	AJ	0	▼	-100.0%	-1
	Counterclaim	CC	0	▼	-100.0%	-1
	Detinue	DT	0	▼	-100.0%	-1
	Protective Order	PO	0	▼	-100.0%	-4
	Total		122	A	4.3%	+5
Civil	Temporary Detention Order	TD	2	A	-	+2
Commitments	Emergency Custody Order	EC	1	\leftrightarrow		
Communicates	Total		3	A	200.0%	+2
	GRAND TOTAL	,	455	▼	-4.8%	-23

Dispositions by Major Case Category**

Category	Summary	Change	% Change	Absolute Change
Felony	19	A	+533.3%	+16
Garnishment	41	▼	-2.4%	-1
General Civil	73	▼	+40.4%	+21
Infraction/Civil Violation	213	A	-22.8%	-63
Landlord /Tenant	2	▼	-71.4%	-5
Misdemeanor	80	▼	+9.6%	+7
Other	26	A	+62.5%	+10
Protective Orders	1	▼	-88.9%	-8
GRAND TOTAL	455	▼	-4.8%	-23

The data reported reflect the case management system. The case types reported may not necessitate judicial involvement.

^{*} Compared to same time period as previous year

^{**} Case Type Categories are defined in the 2017 Virginia Judicial Workload Assessment

Gloucester

January 2025 thru April 2025 Dispositions (Compared to January 2024 thru April 2024)

District: 9 FIPS: 073 2025 <u>2024</u> 13.2% 14.8%



Dispositions by Division & Code

Division	Case Type Description	Code	Summary	Change	% Change	Absolute Change
Criminal	Misdemeanor	M	370	▼	-1.6%	-6
Criminai	Felony	F	95	▼	-24.6%	-31
	Capias	CA	57	A	+14.0%	+7
	Show Cause	SC	55	A	+96.4%	+27
	Civil Violation	CV	24	▼	-14.3%	-4
	Total		601	▼	-1.2%	-7
Traffic	Infraction	I	2,682	A	+13.2%	+312
Traffic	Misdemeanor	M	290	▼	-2.7%	-8
	Show Cause	SC	3	▼	-62.5%	-5
	Felony	F	2	▼	-66.7%	-4
	Capias	CA	1	▼	-66.7%	-2
	Civil Violation	CV	0	▼	-100.0%	-4
	Restricted Operators License	RL	0	▼	-100.0%	-1
	Total		2,978	A	10.7%	+288
Civil	Warrant in Debt	WD	487	A	+53.6%	+170
CIVII	Garnishment	GA	187	A	+23.0%	+35
	Unlawful Detainer	UD	56	▼	-45.1%	-46
	Other	OT	46	A	-4.2%	-2
	Admin License	AL	41	▼	-6.8%	-3
	Impoundment	IM	40	\leftrightarrow		-
	Preliminary Protective Order	PP	33	A	+3.1%	+1
	Protective Order	PO	19	A	+58.3%	+7
	Show Cause	SC	8	A	+300.0%	+6
	Bond Forfeiture	BF	5	▼	-37.5%	-3
	Motion for Judgment	MJ	5	A	+25.0%	+1
	Abstract	AJ	3	\leftrightarrow		-
	Detinue	DT	3	▼	-25.0%	-1
	Capias	CA	2	A	-	+2
	Interrogatory	IN	2	▼	-33.3%	-1
	Petition-Restore Arms	PR	1	\leftrightarrow		-
	Tenants Assertion	TA	1	\leftrightarrow		-
	Counterclaim	СС	0		-100.0%	-2
	Total		939	A	21.2%	+164
Civil	Temporary Detention Order	TD	19	▼	-5.0%	-1
Commitments	Emergency Custody Order	EC	11	A	+22.2%	+2
	Mental Commitment	MC	0		-100.0%	-2
	Total		30	▼	-3.2%	-1
	GRAND TOTAL		4,548	A	10.8%	+444

Category	Summary	Change	% Change	Absolute Change
Felony	97	▼	-26.5%	-35
Garnishment	189	▼	+21.9%	+34
General Civil	498	A	+52.3%	+171
Infraction/Civil Violation	2,706	▼	+12.7%	+304
Landlord /Tenant	57	▼	-44.7%	-46
Misdemeanor	660	▼	-2.2%	-15

^{*} Compared to same time period as previous year

^{**} Case Type Categories are defined in the 2017 Virginia Judicial Workload Assessment

The data reported reflect the case management system. The case types reported may not necessitate judicial involvement.

CPSS - GCMS CASELOAD STATISTICS OF THE GENERAL DISTRICT	RICT COURTS
---	-------------


January 2025 thru April 2025 Dispositions (Compared to January 2024 thru April 2024)

Gloucester District: 9 FIPS: 073

Other	289	A	+8.6%	+23
Protective Orders	52		+18.2%	+8
GRAND TOTAL	4,548	A	10.8%	+444

January 2025 thru April 2025 Dispositions (Compared to January 2024 thru April 2024)

King & Queen
District: 9 FIPS: 097



Dispositions by Division & Code

Division	Case Type Description	Code	Summary	Change	% Change	Absolute Change
Criminal	Misdemeanor	M	71	\leftrightarrow		_
Criminai	Felony	F	16	▼	-5.9%	-1
	Capias	CA	5	\leftrightarrow		-
	Show Cause	SC	3	A	+200.0%	+2
	Civil Violation	CV	2	\Leftrightarrow		-
	Restricted Operators License	RL	0	▼	-100.0%	-1
	Total		97		0.0%	0
Traffic	Infraction	I	1,043	A	+25.5%	+212
Hailic	Misdemeanor	M	199	A	+65.8%	+79
	Capias	CA	4	A	+300.0%	+3
	Show Cause	SC	4	A	+300.0%	+3
	Restricted Operators License	RL	1_	\leftrightarrow		_
	Total		1,251	A	31.1%	+297
Civil	Warrant in Debt	WD	198	A	+395.0%	+158
	Garnishment	GA	24	▼	-20.0%	-6
	Admin License	AL	6	A	+20.0%	+1
	Other	ОТ	6	▼	-25.0%	-2
	Unlawful Detainer	UD	4	▼	-33.3%	-2
	Detinue	DT	2	▼	-33.3%	-1
	Preliminary Protective Order	PP	2	▼	-50.0%	-2
	Protective Order	PO	2	▼	-60.0%	-3
	Impoundment	IM	1	A	-	+1
	Counterclaim	CC	0	▼	-100.0%	-1
	Total	-	245	A	140.2%	+143
Civil	Temporary Detention Order	TD	3	A	+200.0%	+2
Commitments	Emergency Custody Order	EC	2		-	+2
Commitments	Total		5	A	400.0%	+4
	GRAND TOTAL		1,598	A	38.5%	+444


Category	Summary	Change	% Change	Absolute Change
Felony	16	▼	-5.9%	-1
Garnishment	24	▼	-20.0%	-6
General Civil	200	A	+344.4%	+155
Infraction/Civil Violation	1,045	A	+25.5%	+212
Landlord /Tenant	4	▼	-33.3%	-2
Misdemeanor	271	▼	+40.4%	+78
Other	34	A	+61.9%	+13
Protective Orders	4	▼	-55.6%	-5
GRAND TOTAL	1,598	A	38.5%	+444

^{*} Compared to same time period as previous year

^{**} Case Type Categories are defined in the 2017 Virginia Judicial Workload Assessment

January 2025 thru April 2025 Dispositions (Compared to January 2024 thru April 2024)

King WilliamDistrict: 9 FIPS: 101



Dispositions by Division & Code

Criminal Misdemeanor Felony M 105 ▲ +11.7 Felony F 35 Å +45.8 Capias CA 22 Å +83.5 Show Cause SC 15 Å +400.0 Civil Violation CV 4 Å +300.0 Restricted Operators License RL 0 ▼ -100.0 Misdemeanor MB 142 ▼ -100.0 Misdemeanor MM 142 ▼ -100.0 Capias CA 2 Φ Civil Violation CV 0 ▼ -100.0 Capias CA 2 Φ Civil Violation CV 0 ▼ -100.0 Total WD 185 A +24.2							
Felony	Division	Case Type Description	Code	Summary	Change	% Change	Absolute Change
Felony	Criminal	Misdemeanor	M	105	A	+11.7%	+11
Capias Show Cause SC 15	Criminai	Felony	F		A	+45.8%	+11
Show Cause		•	CA		A	+83.3%	+10
Civil Violation		•	SC		A	+400.0%	+12
Total		Civil Violation	CV		A	+300.0%	+3
Traffic		Restricted Operators License	RL	0	▼	-100.0%	-1
Misdemeanor		Misdemeanor	34.1%	+46			
Nisdemeanor Nistration Ni	Traffic	Infraction	I	831	▼	-18.7%	-191
Civil Violation	Hailic	Misdemeanor	M	142	▼	-10.7%	-17
Felony F		Capias	CA		\leftrightarrow		-
Show Cause SC 0 ▼ -100.0		Civil Violation	CV	0	▼	-100.0%	-4
Total 975 V -18.1		Felony	F	0	▼	-100.0%	-1
Civil Warrant in Debt Garnishment GA 100 A +31.6		Show Cause	SC	0	▼	-100.0%	-2
Garnishment GA 100 A +31.6		Total		975	▼	-18.1%	-215
Garnishment GA 100	Civil	Warrant in Debt	WD	185	A	+24.2%	+36
Other OT 15 ▼ -46.4 Admin License AL 10 A +233.3 Protective Order PO 8 A +33.3 Preliminary Protective Order PP 6 A +100.0 Interrogatory IN 2 A Detinue DT 1 A Impoundment IM 1 → Motion for Judgment MJ 1 A Petition-Restore Arms PR 1 A Show Cause SC 1 A Abstract AJ 0 ▼ -100.0 Counterclaim CC 0 ▼ -100.0 Total 347 A 16.4	CIVII	Garnishment	GA	100	A	+31.6%	+24
Admin License AL 10 ▲ +233.3 Protective Order PO 8 ▲ +33.3 Preliminary Protective Order PP 6 ▲ +100.0 Interrogatory IN 2 ▲ Detinue DT 1 ▲ Impoundment IM 1 → Motion for Judgment MJ 1 ▲ Petition-Restore Arms PR 1 ▲ Show Cause SC 1 ▲ Abstract AJ 0 ▼ -100.0 Counterclaim CC 0 ▼ -100.0 Total 347 ▲ 16.4		Unlawful Detainer	UD	16	▼	-44.8%	-13
Protective Order PO 8 ▲ +33.3 Preliminary Protective Order PP 6 ▲ +100.0 Interrogatory IN 2 ▲ Detinue DT 1 ▲ Impoundment IM 1 → Motion for Judgment MJ 1 ▲ Petition-Restore Arms PR 1 ▲ Show Cause SC 1 ▲ Abstract AJ 0 ▼ -100.0 Counterclaim CC 0 ▼ -100.0 Total 347 ▲ 16.4		Other	ОТ	15	▼	-46.4%	-13
Preliminary Protective Order PP 6 ▲ +100.0 Interrogatory IN 2 ▲ Detinue DT 1 ▲ Impoundment IM 1 → Motion for Judgment MJ 1 ▲ Petition-Restore Arms PR 1 ▲ Show Cause SC 1 ▲ Abstract AJ 0 ▼ -100.0 Counterclaim CC 0 ▼ -100.0 Total 347 ▲ 16.4 Civil Emergency Custody Order EC 6 ▲		Admin License	AL	10	A	+233.3%	+7
Interrogatory		Protective Order	PO	8	A	+33.3%	+2
Detinue DT 1 ▲ Impoundment IM 1 → Motion for Judgment MJ 1 ▲ Petition-Restore Arms PR 1 ▲ Show Cause SC 1 ▲ Abstract AJ 0 ▼ -100.0 Counterclaim CC 0 ▼ -100.0 Total 347 ▲ 16.4 Civil Emergency Custody Order EC 6 ▲		Preliminary Protective Order	PP	6	A	+100.0%	+3
Impoundment IM 1 → Motion for Judgment MJ 1 ▲ Petition-Restore Arms PR 1 ▲ Show Cause SC 1 ▲ Abstract AJ 0 ▼ -100.0 Counterclaim CC 0 ▼ -100.0 Total 347 ▲ 16.4 Civil Emergency Custody Order EC 6 ▲		Interrogatory	IN	2	A	-	+2
Motion for Judgment MJ 1 ▲ Petition-Restore Arms PR 1 ▲ Show Cause SC 1 ▲ Abstract AJ 0 ▼ -100.0 Counterclaim CC 0 ▼ -100.0 Total 347 ▲ 16.4 Civil Emergency Custody Order EC 6 ▲			DT	1	A	-	+1
Petition-Restore Arms PR 1 ▲ Show Cause SC 1 ▲ Abstract AJ 0 ▼ -100.0 Counterclaim CC 0 ▼ -100.0 Total 347 ▲ 16.4 Civil Emergency Custody Order EC 6 ▲		Impoundment	IM	1	\leftrightarrow		-
Show Cause SC 1 ▲ Abstract AJ 0 ▼ -100.0 Counterclaim CC 0 ▼ -100.0 Total 347 ▲ 16.4 Civil Emergency Custody Order EC 6 ▲		Motion for Judgment	MJ	1	A	-	+1
Abstract Counterclaim AJ 0 ▼ -100.0 Total 347 ▲ 16.4 Civil Emergency Custody Order EC 6 ▲			PR	1	A	-	+1
Counterclaim CC 0 ▼ -100.0 Total 347 ▲ 16.4 Civil Emergency Custody Order EC 6 ▲		Show Cause	SC	1	A	-	+1
Total 347 ▲ 16.4 Civil Emergency Custody Order EC 6 ▲			AJ	0	▼	-100.0%	-2
Civil Emergency Custody Order EC 6			CC	0		-100.0%	-1
T D 1 1 0 1		Total		347	A	16.4%	+49
	Civil				A	_	+6
	Commitments		TD			+50.0%	+2
Total 12 ▲ 200.0		Total		12	A	200.0%	+8
<i>GRAND TOTAL</i> 1,515 ▼ -6.9		GRAND TOTAL		1,515	▼	-6.9%	-112

Dispositions by Major Case Category**

Category	Summary	Change	% Change	Absolute Change
Felony	35	▼	+40.0%	+10
Garnishment	102	A	+34.2%	+26
General Civil	189	A	+25.2%	+38
Infraction/Civil Violation	835	A	-18.7%	-192
Landlord /Tenant	16	▼	-44.8%	-13
Misdemeanor	247	▼	-2.8%	-7
Other	77	A	+37.5%	+21
Protective Orders	14	A	+55.6%	+5

^{*} Compared to same time period as previous year

The data reported reflect the case management system. The case types reported may not necessitate judicial involvement.

 $^{^{\}star\star}$ Case Type Categories are defined in the 2017 Virginia Judicial Workload Assessment

January 2025 thru April 2025 Dispositions (Compared to January 2024 thru April 2024)


King WilliamDistrict: 9 FIPS: 101

GRAND TOTAL 1,515 ▼ -6.9% -112

Mathews

January 2025 thru April 2025 Dispositions (Compared to January 2024 thru April 2024)

District: 9 FIPS: 115



Dispositions by Division & Code

Division	Case Type Description	Code	Summary	Change	% Change	Absolute Change
Criminal	Misdemeanor	M	53	▼	-17.2%	-11
Criminal	Felony	F	19	A	+111.1%	+10
	Capias	CA	8	A	+33.3%	+2
	Show Cause	SC	8	A	+100.0%	+4
	Civil Violation	CV	4	▼	-33.3%	-2
	Total		92	A	3.4%	+3
Traffic	Infraction	I	353	A	+18.1%	+54
Hallic	Misdemeanor	M	72	▼	-1.4%	-1
	Felony	F	2	A	-	+2
	Capias	CA	1	\Leftrightarrow		-
	Show Cause	SC	1	▼	-50.0%	-1
	Total		429	A	14.4%	+54
Civil	Warrant in Debt	WD	48	A	+23.1%	+9
CIVII	Garnishment	GA	29	A	+7.4%	+2
	Other	OT	10	▼	-9.1%	-1
	Preliminary Protective Order	PP	6	\leftrightarrow		-
	Unlawful Detainer	UD	5	▼	-58.3%	-7
	Admin License	AL	4	▼	-42.9%	-3
	Protective Order	PO	4	▼	-20.0%	-1
	Impoundment	IM	1	\leftrightarrow		-
	Abstract	AJ	0	▼	-100.0%	-1
	Detinue	DT	0		-100.0%	
	Total		107	▼	-2.7%	-3
Civil	Temporary Detention Order	TD	3	\Leftrightarrow		-
Commitments	Emergency Custody Order	EC	2		_	+2
Commitments	Total		5	A	66.7%	+2
	GRAND TOTAL		633	A	9.7%	+56

Category	Summary	Change	% Change	Absolute Change
Felony	21	A	+133.3%	+12
Garnishment	29	A	+7.4%	+2
General Civil	48	▼	+17.1%	+7
Infraction/Civil Violation	357	▼	+17.0%	+52
Landlord /Tenant	5	▼	-58.3%	-7
Misdemeanor	125	▼	-8.8%	-12
Other	38	A	+8.6%	+3
Protective Orders	10	▼	-9.1%	-1
GRAND TOTAL	633	A	9.7%	+56


^{*} Compared to same time period as previous year

^{**} Case Type Categories are defined in the 2017 Virginia Judicial Workload Assessment

Middlesex

January 2025 thru April 2025 Dispositions (Compared to January 2024 thru April 2024)

District: 9 FIPS: 119



Dispositions by Division & Code

Division	Case Type Description	Code	Summary	Change	% Change	Absolute Change
Criminal	Misdemeanor	M	53	A	+8.2%	+4
Criminal	Felony	F	7	▼	-53.3%	
	Capias	CA	4	▼	-50.0%	
	Show Cause	SC	4	A	+33.3%	+
	Civil Violation	CV	1	▼	-80.0%	-
	Total		69	▼	-13.8%	-11
Traffic	Infraction	I	256	▼	-13.5%	-4
Traffic	Misdemeanor	M	56	▼	-17.6%	-1
	Capias	CA	1	A	-	+
	Civil Violation	CV	1	\leftrightarrow		
	Felony	F	1	▼	-50.0%	-
	Show Cause	SC	1		_	+
	Total		316	▼	-13.9%	-5
Civil	Warrant in Debt	WD	77	A	+35.1%	+2
CIVII	Garnishment	GA	34	▼	-2.9%	-
	Unlawful Detainer	UD	9	▼	-18.2%	-
	Other	OT	6	▼	-40.0%	-
	Admin License	AL	3	▼	-40.0%	-
	Interrogatory	IN	2	A	-	+
	Preliminary Protective Order	PP	2	▼	-50.0%	-
	Abstract	AJ	1	▼	-50.0%	-
	Detinue	DT	1	\leftrightarrow		
	Protective Order	PO	11	▼	-66.7%	-
	Bond Forfeiture	BF	0	▼	-100.0%	-
	Impoundment	IM	0	▼	-100.0%	-
	Motion for Judgment	MJ	0		-100.0%	-
	Total		136		2.3%	+
Civil	Temporary Detention Order	TD	11	A	+120.0%	+
mmitments	Emergency Custody Order	EC	3	▼	-25.0%	-
Timilanents	Total		14	A	55.6%	+!
	GRAND TOTAL		535	▼	-9.2%	-54

Category	Summary	Change	% Change	Absolute Change
Felony	8	▼	-52.9%	-9
Garnishment	36	A	+2.9%	+1
General Civil	78	▼	+27.9%	+17
Infraction/Civil Violation	258	▼	-14.6%	-44
Landlord /Tenant	9	▼	-18.2%	-2
Misdemeanor	109	▼	-6.8%	-8
Other	34	A	-12.8%	-5
Protective Orders	3	▼	-57.1%	-4
GRAND TOTAL	535	▼	-9.2%	-54


^{*} Compared to same time period as previous year

^{**} Case Type Categories are defined in the 2017 Virginia Judicial Workload Assessment

New Kent

January 2025 thru April 2025 Dispositions (Compared to January 2024 thru April 2024)

District: 9 FIPS: 127



Dispositions by Division & Code

Division	Case Type Description	Code	Cummon	Chango	% Change	Absolute Change
	_		Summary	Change		9
Criminal	Misdemeanor Felony	M	294 73	_	+10.5% -57.3%	+28 -98
	•	CA	36	· ·	-57.3% -2.7%	-90 -1
	Capias Show Cause	SC		· ·	+61.1%	+11
	Civil Violation	CV	29 17	<u> </u>		
	Total	CV	449	<u> </u>	+88.9% - 10.4%	+8 - 52
	Infraction	I		<u> </u>	-0.6%	-10
Traffic	Misdemeanor	M	1,796 891		-9.2%	-10 -90
	Capias	CA		· ·	-12.8%	-5
	Show Cause	SC	34 22	¥	-26.7%	-8
	Civil Violation	CV		V	+70.0%	-o +7
		F	17		+70.0% -14.3%	+ / -1
	Felony	0	6	•	-14.5%	- ı +1
	Other Total	0	2,767	<u> </u>	-3.7%	-106
	Warrant in Debt	WD	· · · · · · · · · · · · · · · · · · ·			
Civil		WD	206	A	+38.3%	+57
	Garnishment	GA	103	A	+4.0%	+4
	Admin License	AL	38	<u> </u>	+8.6%	+3
	Other	ОТ	16	<u> </u>	-15.8%	-3
	Impoundment	IM	12	<u> </u>	+100.0%	+6
	Protective Order	PO	11	<u> </u>	+83.3%	+5
	Bond Forfeiture	BF	9	<u> </u>	+200.0%	+6
	Unlawful Detainer	UD	9	▼	-18.2%	-2
	Preliminary Protective Order	PP	7	•	-53.3%	-8
	Motion for Judgment	MJ	2	\leftrightarrow		-
	Show Cause	SC	2	•	-33.3%	-1
	Abstract	AJ	1	▼	-80.0%	-4
	Counterclaim	CC	1	A	-	+1
	Detinue	DT	1	▼	-50.0%	-1
	Interrogatory	IN	1		-66.7%	-2
	Total		419	A	17.0%	+61
Civil	Emergency Custody Order	EC	2	A	+100.0%	+1
Commitments	Temporary Detention Order	TD	2	▼	-33.3%	-1
	Total		4		0.0%	0
	GRAND TOTAL		3,639	▼	-2.6%	-97

Category	Summary	Change	% Change	Absolute Change
Felony	79	▼	-55.6%	-99
Garnishment	104	▼	+2.0%	+2
General Civil	219	A	+37.7%	+60
Infraction/Civil Violation	1,831	A	+0.3%	+6
Landlord /Tenant	9	▼	-18.2%	-2
Misdemeanor	1,185	A	-5.0%	-62
Other	194	A	+0.5%	+1
Protective Orders	18	A	-14.3%	-3

 $[\]ensuremath{^{*}}$ Compared to same time period as previous year

^{**} Case Type Categories are defined in the 2017 Virginia Judicial Workload Assessment

New Kent District: 9 FIPS: 127

January 2025 thru April 2025 Dispositions (Compared to January 2024 thru April 2024)

GRAND TOTAL

3,639

-2.6%

-97


* Compared to same time period as previous year

** Case Type Categories are defined in the 2017 Virginia Judicial Workload Assessment The data reported reflect the case management system. The case types reported may not necessitate judicial involvement.

5/12/2025 12:55:02PM

January 2025 thru April 2025 Dispositions (Compared to January 2024 thru April 2024)

Williamsburg
District: 9 FIPS: 830



Dispositions by Division & Code

Division	Case Type Description	Code	Summary	Change	% Change	Absolute Change
Criminal	Misdemeanor	M	414	A	+1.2%	+5
Criminal	Felony	F	200	A	+16.3%	+28
	Capias	CA	151	A	+48.0%	+49
	Show Cause	SC	85	A	+102.4%	+43
	Civil Violation	CV	20	▼	-9.1%	-2
	Motion	MO	8	▼	-46.7%	-7
	Total		878	A	15.2%	+116
Traffic	Infraction	I	2,810	A	+18.4%	+436
Hairie	Misdemeanor	M	815	A	+30.6%	+191
	Capias	CA	59	A	+168.2%	+37
	Show Cause	SC	29	A	+31.8%	+7
	Felony	F	19	A	+90.0%	+9
	Civil Violation	CV	11	▼	-42.1%	-8
	Other	0	1	A	-	+1
	Restricted Operators License	RL	0	▼	-100.0%	-1
	Total		3,744	A	21.9%	+672
Civil	Warrant in Debt	WD	758	A	+26.5%	+159
CIVII	Garnishment	GA	406	A	+23.8%	+78
	Unlawful Detainer	UD	242	▼	-42.5%	-179
	Other	OT	59	▼	-26.3%	-21
	Admin License	AL	43	A	+38.7%	+12
	Show Cause	SC	35	A	+75.0%	+15
	Preliminary Protective Order	PP	31	▼	-24.4%	-10
	Interrogatory	IN	27	\leftrightarrow		-
	Protective Order	PO	27	A	+3.8%	+1
	Abstract	AJ	19	A	+171.4%	+12
	Motion for Judgment	MJ	12	A	+100.0%	+6
	Impoundment	IM	10	▼	-41.2%	-7
	Bond Forfeiture	BF	8	▼	-20.0%	-2
	Detinue	DT	4	▼	-55.6%	-5
	Capias	CA	1	▼	-66.7%	-2
	Counterclaim	CC	1	\Leftrightarrow		-
	Overweight	OC	1	\leftrightarrow		-
	Tenants Assertion	TA	1	▼	-83.3%	-5
	Petition-Restore Arms	PR	0	▼	-100.0%	-1
	Total	-	1,685	A	3.1%	+51
Civil	Mental Commitment	МС	583	A	+30.7%	+137
Commitments	Other	OT	274	A	+33.0%	+68
zominitinents	Temporary Detention Order	TD	64	A	+3.2%	+2
	Emergency Custody Order	EC	30	A	+42.9%	+9
	Petition	PT	1	A	-	+1
	Total		952	A	29.5%	+217
	GRAND TOTAL		7,259	A	17.0%	+1,056

^{*} Compared to same time period as previous year

^{**} Case Type Categories are defined in the 2017 Virginia Judicial Workload Assessment

January 2025 thru April 2025 Dispositions (Compared to January 2024 thru April 2024)

WilliamsburgDistrict: 9 FIPS: 830

Dispositions by Major Case Category**				
Category	Summary	Change	% Change	Absolute Change
Felony	219	A	+20.3%	+37
Garnishment	433	A	+22.0%	+78
General Civil	780	▼	+24.6%	+154
Infraction/Civil Violation	2,843	A	+17.7%	+427
Involuntary Civil Commitments	275	A	+33.5%	+69
Landlord /Tenant	243	▼	-43.1%	-184
Misdemeanor	1,229	▼	+18.9%	+195
Other	1,179	A	+32.5%	+289
Protective Orders	58	▼	-13.4%	-9
GRAND TOTAL	7,259	A	17.0%	+1,056

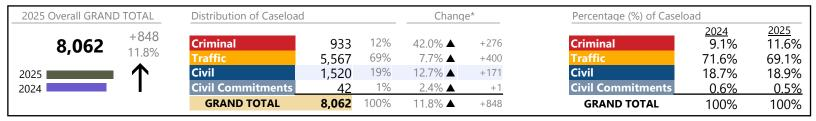
^{*} Compared to same time period as previous year

^{**} Case Type Categories are defined in the 2017 Virginia Judicial Workload Assessment

January 2025 thru April 2025 Dispositions (Compared to January 2024 thru April 2024)

York

District: 9 FIPS: 199



Dispositions by Division & Code

Division	Case Type Description	Code	Summary	Change	% Change	Absolute Change
Criminal	Misdemeanor	M	482	A	+32.8%	+119
Criminai	Felony	F	246	A	+38.2%	+68
	Capias	CA	121	A	+101.7%	+61
	Show Cause	SC	65	A	+85.7%	+30
	Civil Violation	CV	19	▼	-9.5%	-2
	Total		933	A	42.0%	+276
Traffic	Infraction	I	4,427	A	+9.0%	+367
Hame	Misdemeanor	M	1,070	▼	-0.7%	-8
	Felony	F	26	A	+333.3%	+20
	Civil Violation	CV	23	A	-	+23
	Capias	CA	13	▼	-31.6%	-6
	Show Cause	SC	8		+100.0%	+4
	Total		5,567	A	7.7%	+400
Civil	Warrant in Debt	WD	745	A	+38.0%	+205
CIVII	Garnishment	GA	363	A	+23.5%	+69
	Unlawful Detainer	UD	182	▼	-28.6%	-73
	Other	OT	55	▼	-24.7%	-18
	Admin License	AL	45	\leftrightarrow		-
	Impoundment	IM	30	▼	-18.9%	-7
	Preliminary Protective Order	PP	25	▼	-13.8%	-4
	Protective Order	PO	23	A	+53.3%	+8
	Motion for Judgment	MJ	14	A	+75.0%	+6
	Zoning Violation	ZO	13	A	+333.3%	+10
	Abstract	AJ	8	▼	-69.2%	-18
	Interrogatory	IN	8	▼	-20.0%	-2
	Detinue	DT	3	▼	-50.0%	-3
	Show Cause	SC	3	▼	-40.0%	-2
	Overweight	OC	1	A	-	+1
	Petition to Require Blood Test	ВТ	1	A	-	+1
	Tenants Assertion	TA	1	\leftrightarrow		-
	Counterclaim	CC	0	▼	-100.0%	-1
	Petition-Restore Arms	PR	0		-100.0%	-1
	Total		1,520		12.7%	+171
Civil	Temporary Detention Order	TD	32	A	+14.3%	+4
Commitments	Emergency Custody Order	EC	9	▼	-10.0%	-1
	Otner	OT	1	_	-	+1
	Medical Emergency Temporary Detention Order	MT	0	•	-100.0%	-3
	Total		42	A	2.4%	+1
	45.445.E4E		0.060		11.00/	0.40

Dispositions by Major Case Category**

GRAND TOTAL

Category	Summary	Change	% Change	Absolute Change
Felony	272	A	+47.8%	+88
Garnishment	371	A	+22.0%	+67
General Civil	766	▼	+35.8%	+202
Infraction/Civil Violation	4,470	A	+9.5%	+389
Involuntary Civil Commitments	1	A	-	+1

8,062

The data reported reflect the case management system. The case types reported may not necessitate judicial involvement.

11.8%

+848

 $[\]ensuremath{^{*}}$ Compared to same time period as previous year

^{**} Case Type Categories are defined in the 2017 Virginia Judicial Workload Assessment

CPSS - GCIVIS CASELUAD STATISTICS OF THE				York
January 2025 thru April 2025 Dispositions (Compa	red to January 2024 thru April 2024)		District: 9	FIPS: 199
Landlord /Tenant	183	•	-28.5%	-73
Misdemeanor	1,565	A	+8.4%	+121
Other	386	A	+14.5%	+49

48

8,062

+9.1%

11.8%

+848

5/12/2025 12:55:02PM

Protective Orders

GRAND TOTAL

AppomattoxDistrict: 10 FIPS: 011

January 2025 thru April 2025 Dispositions (Compared to January 2024 thru April 2024)

2025 Overall GRAND TOTAL Distribution of Caseload Change* Percentage (%) of Caseload 2024 13.9% 2025 11% 11.2% Criminal 16.6% ▲ +31 Criminal 218 1,955 45.0% 69% +515 1,356 61.2% ▲ 62.4% 69.4% Civil Civil 377 19% 20.4% +64 23.2% 19.3% 2025 ▮ **Civil Commitments** 0% -42.9% **▼** 2024 **Civil Commitments** 0.5% 0.2% 4 -3 **GRAND TOTAL** 1,955 100% 45.0% ▲ +607 **GRAND TOTAL** 100% 100%

Dispositions by Division & Code

Division	Case Type Description	Code	Summary	Change	% Change	Absolute Change
Criminal	Misdemeanor	M	115	A	+12.7%	+13
Criminai	Felony	F	67	A	+24.1%	+13
	Show Cause	SC	18	A	+38.5%	+5
	Capias	CA	10	▼	-23.1%	-3
	Civil Violation	CV	8	A	+60.0%	+3
	Total		218	A	16.6%	+31
Traffic	Infraction	I	1,126	A	+71.1%	+468
Hailic	Misdemeanor	M	210	A	+28.0%	+46
	Show Cause	SC	8	A	+14.3%	+1
	Capias	CA	6	A	+50.0%	+2
	Felony	F	6	▼	-25.0%	-2
	Total		1,356	A	61.2%	+515
Civil	Warrant in Debt	WD	163	A	+7.2%	+11
CIVII	Garnishment	GA	105	A	+61.5%	+40
	Detinue	DT	29	A	+26.1%	+6
	Other	OT	20	A	+100.0%	+10
	Unlawful Detainer	UD	14	▼	-17.6%	-3
	Admin License	AL	12	A	+200.0%	+8
	Protective Order	PO	12	▼	-7.7%	-1
	Preliminary Protective Order	PP	10	▼	-23.1%	-3
	Impoundment	IM	5	A	-	+5
	Show Cause	SC	4	▼	-33.3%	-2
	Interrogatory	IN	2	A	+100.0%	+1
	Abstract	AJ	1	\leftrightarrow		-
	Bond Forfeiture	BF	0	▼	-100.0%	-3
	Motion for Judgment	MJ	0	▼	-100.0%	-1
	Zoning Violation	ZO	0	▼	-100.0%	-4
	Total		377	<u> </u>	20.4%	+64
Civil	Temporary Detention Order	TD	3	A	+200.0%	+2
Commitments	Emergency Custody Order	EC	1_		-83.3%	-5 -3
	Total		4	▼	-42.9%	-3
	GRAND TOTAL		1,955	A	45.0%	+607

Category	Summary	Change	% Change	Absolute Change
Felony	73	•	+17.7%	+11
Garnishment	107	A	+62.1%	+41
General Civil	195	A	+10.2%	+18
Infraction/Civil Violation	1,134	A	+71.0%	+471
Landlord /Tenant	14	▼	-17.6%	-3
Misdemeanor	325	▼	+20.4%	+55
Other	85	A	+26.9%	+18
Protective Orders	22	▼	-15.4%	-4
GRAND TOTAL	1,955	A	45.0%	+607

 $[\]ensuremath{^{*}}$ Compared to same time period as previous year

^{**} Case Type Categories are defined in the 2017 Virginia Judicial Workload Assessment

The data reported reflect the case management system. The case types reported may not necessitate judicial involvement.

BuckinghamDistrict: 10 FIPS: 029

January 2025 thru April 2025 Dispositions (Compared to January 2024 thru April 2024)

2025 Overall GRAND TOTAL Distribution of Caseload Change* Percentage (%) of Caseload 2025 <u>2024</u> +216 13% 12.9% Criminal -9.8% **▼** -22 Criminal 202 16.6% 1,565 16.0% 63% 985 13.7% ▲ +119 64.2% 62.9% Civil Civil 369 24% 48.2% ▲ +120 18.5% 23.6% 2025 ■ **Civil Commitments** 1% -10.0% **▼** 2024 9 **Civil Commitments** 0.7% 0.6% **GRAND TOTAL** 1,565 100% 16.0% 🔺 +216 **GRAND TOTAL** 100% 100%

Dispositions by Division & Code

Division	Case Type Description	Code	Summary	Change	% Change	Absolute Change
Criminal	Misdemeanor	M	104	▼	-24.1%	-33
Criminal	Felony	F	51	A	+4.1%	+2
	Show Cause	SC	25	A	+47.1%	+8
	Capias	CA	20	A	+17.6%	+3
	Civil Violation	CV	2	▼	-50.0%	-2
	Total		202	▼	-9.8%	-22
Traffic	Infraction	I	776	A	+9.0%	+64
Haine	Misdemeanor	M	184	A	+23.5%	+35
	Civil Violation	CV	16	A	+700.0%	+14
	Show Cause	SC	8	A	+300.0%	+6
	Capias	CA	1	A	-	+1
	Felony	F	0		-100.0%	-1
	Total		985	A	13.7%	+119
Civil	Warrant in Debt	WD	210	A	+94.4%	+102
CIVII	Garnishment	GA	86	A	+50.9%	+29
	Other	OT	20	▼	+33.3%	+5
	Preliminary Protective Order	PP	11	▼	-15.4%	-2
	Protective Order	PO	11	A	+37.5%	+3
	Impoundment	IM	9	▼	-50.0%	-9
	Unlawful Detainer	UD	9	▼	-30.8%	-4
	Admin License	AL	6	▼	-53.8%	-7
	Detinue	DT	4	A	+100.0%	+2
	Show Cause	SC	2	A	-	+2
	Interrogatory	IN	1	A	-	+1
	Bond Forfeiture	BF	0	▼	-100.0%	-1
	Motion for Judgment	MJ	0		-100.0%	-1
	Total		369		48.2%	+120
Civil	Temporary Detention Order	TD	7	▼	-12.5%	-1
Commitments	Emergency Custody Order	EC	2	A	+100.0%	+1
	Mental Commitment	MC	00		-100.0%	-1
	Total		9	▼	-10.0%	-1
	GRAND TOTAL		1,565	A	16.0%	+216

Category	Summary	Change	% Change	Absolute Change
Felony	51	▼	+2.0%	+1
Garnishment	87	A	+52.6%	+30
General Civil	215	A	+90.3%	+102
Infraction/Civil Violation	794	A	+10.6%	+76
Landlord /Tenant	9	▼	-30.8%	-4
Misdemeanor	288	▼	+0.7%	+2
Other	99	A	+8.8%	+8
Protective Orders	22	A	+4.8%	+1
GRAND TOTAL	1,565	A	16.0%	+216

^{*} Compared to same time period as previous year

^{**} Case Type Categories are defined in the 2017 Virginia Judicial Workload Assessment

The data reported reflect the case management system. The case types reported may not necessitate judicial involvement.

Charlotte

January 2025 thru April 2025 Dispositions (Compared to January 2024 thru April 2024)

District: 10 FIPS: 037



Dispositions by Division & Code

Division	Case Type Description	Code	Summary	Change	% Change	Absolute Change
Criminal	Misdemeanor	M	55	▼	-42.7%	-41
Criminal	Felony	F	33	▼	-15.4%	-6
	Show Cause	SC	8	\leftrightarrow		-
	Capias	CA	4	A	+33.3%	+1
	Civil Violation	CV	0	▼	-100.0%	-2
	Total		100	▼	-32.4%	-48
Traffic	Infraction	I	752	▼	-9.8%	-82
Hanne	Misdemeanor	M	121	▼	-33.9%	-62
	Capias	CA	6	\leftrightarrow		-
	Show Cause	SC	5	▼	-50.0%	-5
	Felony	F	3		+50.0%	+1
	Total		887	▼	-14.3%	-148
Civil	Warrant in Debt	WD	134	A	+38.1%	+37
CIVII	Garnishment	GA	59	A	+31.1%	+14
	Other	OT	15	▼	-28.6%	-6
	Admin License	AL	9	A	+200.0%	+6
	Unlawful Detainer	UD	7	▼	-22.2%	-2
	Preliminary Protective Order	PP	4	\leftrightarrow		-
	Impoundment	IM	3	A	+50.0%	+1
	Interrogatory	IN	3	A	-	+3
	Bond Forfeiture	BF	2	▼	-33.3%	-1
	Detinue	DT	2	A	-	+2
	Protective Order	PO	2	▼	-33.3%	-1
	Abstract	AJ	1	A	-	+1
	Tenants Assertion	TA	0	▼	-100.0%	-1
	Total		241	A	28.2%	+53
Civil	Temporary Detention Order	TD	10	A	+100.0%	+5
Commitments	Emergency Custody Order	EC	3		+200.0%	+2
	Total		13	A	116.7%	+7
	GRAND TOTAL		1,241	▼	-9.9%	-136

Category	Summary	Change	% Change	Absolute Change
Felony	36	A	-12.2%	-5
Garnishment	62	A	+37.8%	+17
General Civil	136	A	+38.8%	+38
Infraction/Civil Violation	752	▼	-10.0%	-84
Landlord /Tenant	7	▼	-30.0%	-3
Misdemeanor	176	▼	-36.9%	-103
Other	66	A	+8.2%	+5
Protective Orders	6	▼	-14.3%	-1
GRAND TOTAL	1,241	▼	-9.9%	-136

^{*} Compared to same time period as previous year

^{**} Case Type Categories are defined in the 2017 Virginia Judicial Workload Assessment

CumberlandDistrict: 10 FIPS: 049

January 2025 thru April 2025 Dispositions (Compared to January 2024 thru April 2024)

2025 Overall GRAND TOTAL Distribution of Caseload Change* Percentage (%) of Caseload 2024 7.4% 2025 10% Criminal -13 Criminal 10.3% 69 -15.9% **▼** 668 -40.1% 63.0% 63% -50.8% **▼** -435 421 76.8% Civil Civil 176 26% 2.9% ▲ +5 15.3% 26.3% 2025 ■ **Civil Commitments** 0% -66.7% **T** 2024 **Civil Commitments** 0.5% 0.3% -4 **GRAND TOTAL** 668 100% -40.1% **▼** -447 **GRAND TOTAL** 100% 100%

Dispositions by Division & Code

Division	Case Type Description	Code	Summary	Change	% Change	Absolute Change
Criminal	Misdemeanor	M	43	▼	-27.1%	-16
Criminal	Show Cause	SC	13	A	+160.0%	+8
	Capias	CA	8	A	+60.0%	+3
	Felony	F	5	▼	-61.5%	-8
	Total		69	▼	-15.9%	-13
Traffic	Infraction	I	350	▼	-52.0%	-379
Hanne	Misdemeanor	M	67	▼	-45.1%	-55
	Capias	CA	2	\Leftrightarrow		-
	Show Cause	SC	2	▼	-33.3%	-1
	Total		421	▼	-50.8%	-435
Civil	Warrant in Debt	WD	86	▼	-5.5%	-5
CIVII	Garnishment	GA	42	A	+5.0%	+2
	Other	OT	21	A	+50.0%	+7
	Unlawful Detainer	UD	7	▼	-30.0%	-3
1	Preliminary Protective Order	PP	6	▼	-25.0%	-2
	Protective Order	PO	4	A	+33.3%	+1
	Bond Forfeiture	BF	3	A	-	+3
	Abstract	AJ	2	A	+100.0%	+1
	Admin License	AL	1	▼	-50.0%	-1
	Capias	CA	1	A	-	+1
	Detinue	DT	1	A	-	+1
	Interrogatory	IN	1	A	-	+1
	Motion for Judgment	MJ	1	A	-	+1
	Restricted Operators License	RL	0	▼	-100.0%	-1
	Show Cause	SC	0		-100.0%	-1
	Total		176	A	2.9%	+5
Civil	Emergency Custody Order	EC	1	▼	-50.0%	-1
Commitments	Temporary Detention Order	TD	1	▼	-75.0%	-3
Committeerits	Total		2	▼	-66.7%	-4
	GRAND TOTAL		668	▼	-40.1%	-447

Dispositions by Major Case Category**

Category	Summary	Change	% Change	Absolute Change
Felony	5	▼	-61.5%	-8
Garnishment	43	A	+7.5%	+3
General Civil	88	A	-3.3%	-3
Infraction/Civil Violation	350	▼	-52.0%	-379
Landlord /Tenant	7	▼	-30.0%	-3
Misdemeanor	110	▼	-39.6%	-72
Other	55	A	+41.0%	+16
Protective Orders	10	A	-9.1%	-1
GRAND TOTAL	668	▼	-40.1%	-447

The data reported reflect the case management system. The case types reported may not necessitate judicial involvement.

^{*} Compared to same time period as previous year

^{**} Case Type Categories are defined in the 2017 Virginia Judicial Workload Assessment

January 2025 thru April 2025 Dispositions (Compared to January 2024 thru April 2024)

Halifax
District: 10 FIPS: 083

2025 Overall GRAND TOTAL Distribution of Caseload Change* Percentage (%) of Caseload 2025 2024 16.2% 19% Criminal 16.7% ▲ +94 Criminal 19.1% 656 -1.0% 60% -179 64.7% 60.1% 2,059 -8.0% **▼** Civil Civil 678 20% 9.0% ▲ +56 18.0% 19.8% 2025 ▮ -13.2% **▼ Civil Commitments** 1% 2024 -5 **Civil Commitments** 1.1% 1.0% 33 **GRAND TOTAL** 3,426 100% -1.0% **▼** -34 **GRAND TOTAL** 100% 100%

Dispositions by Division & Code

Division	Case Type Description	Code	Summary	Change	% Change	Absolute Change
Criminal	Misdemeanor	M	349	A	+5.4%	+18
Criminai	Felony	F	128	\leftrightarrow		-
	Capias	CA	89	A	+111.9%	+47
	Show Cause	SC	64	A	+52.4%	+22
	Civil Violation	CV	15	▼	-6.3%	-1
	Restricted Operators License	RL	10	A	+233.3%	+7
	Motion	MO	1_		-	+1
	Total		656	A	16.7%	+94
Traffic	Infraction	I	1,562	▼	-12.0%	-213
Haine	Misdemeanor	M	460	A	+9.5%	+40
	Show Cause	SC	19	▼	-5.0%	-1
	Capias	CA	13	▼	-13.3%	-2
	Felony	F	3	▼	-25.0%	-1
	Civil Violation	CV	1	\leftrightarrow		-
	Restricted Operators License	RL	1_		-66.7%	-2
	Total		2,059	▼	-8.0%	-179
Civil	Warrant in Debt	WD	324	A	+23.7%	+62
CIVII	Garnishment	GA	205	A	+7.3%	+14
	Other	OT	46	▼	-6.1%	-3
	Unlawful Detainer	UD	25	▼	-16.7%	-5
	Preliminary Protective Order	PP	20	A	+42.9%	+6
	Admin License	AL	14	▼	-53.3%	-16
	Bond Forfeiture	BF	14	A	+180.0%	+9
	Detinue	DT	13	▼	-35.0%	-7
	Impoundment	IM	5	A	+25.0%	+1
	Protective Order	PO	5	▼	-28.6%	-2
	Interrogatory	IN	2	▼	-60.0%	-3
	Show Cause	SC	2	▼	-50.0%	-2
	Abstract	AJ	1	A	-	+1
	Capias	CA	1	A	-	+1
	Motion for Judgment	MJ	1	A	-	+1
	Petition-Restore Arms	PR	0		-100.0%	
	Total		678		9.0%	+56
Civil	Temporary Detention Order	TD	22	▼	-4.3%	-1
Commitments	Emergency Custody Order	EC	11	▼	-21.4%	-3
	Mental Commitment	MC	0		-100.0%	-1
	Total		33	▼	-13.2%	-5
	GRAND TOTAL		3,426	▼	-1.0%	-34

Category	Summary	Change	% Change	Absolute Change
Felony	131	▼	-0.8%	-1
Garnishment	207	▼	+5.6%	+11
General Civil	341	A	+19.2%	+55
Infraction/Civil Violation	1,578	▼	-11.9%	-214
Landlord /Tenant	25	▼	-16.7%	-5
Misdemeanor	820	A	+8.3%	+63

^{*} Compared to same time period as previous year

^{**} Case Type Categories are defined in the 2017 Virginia Judicial Workload Assessment

The data reported reflect the case management system. The case types reported may not necessitate judicial involvement.

January 2025 thru April 2025 Dispositions (Compared to January 2024 thru April 2024)

Halifax District: 10 FIPS: 083

		-1.0%	
25	A	+19.0%	+4
299	A	+21.5%	+53
	25	25	25 ▲ +19.0%

January 2025 thru April 2025 Dispositions (Compared to January 2024 thru April 2024)

LunenburgDistrict: 10 FIPS: 111

2025 Overall GRAN	D TOTAL	Distribution of Caseload	Distribution of Caseload Change*		Percentage (%) of Caselo	Percentage (%) of Caseload			
852	+131	Criminal Traffic	111 564	13% 66%	-18.4% ▼ 40.6% ▲	-25 +163	Criminal Traffic	<u>2024</u> 18.9% 55.6%	2025 13.0% 66.2%
2025	个	Civil	167	20%	-8.7% ▼	-16	Civil	25.4%	19.6%
2024	ı	Civil Commitments	10	1%	900.0% ▲	+9	Civil Commitments	0.1%	1.2%
		GRAND TOTAL	852	100%	18.2% ▲	+131	GRAND TOTAL	100%	100%

Dispositions by Division & Code

Division	Case Type Description	Code	Summary	Change	% Change	Absolute Change
Criminal	Misdemeanor	M	53	▼	-39.8%	-35
Criminal	Felony	F	30	A	+7.1%	+2
	Capias	CA	13	A	+225.0%	+9
	Show Cause	SC	12	\Leftrightarrow		-
	Civil Violation	CV	3	▼	-25.0%	-1
	Total		111	▼	-18.4%	-25
Traffic	Infraction	I	443	A	+36.3%	+118
Hairic	Misdemeanor	M	117	A	+58.1%	+43
	Felony	F	2	A	-	+2
	Show Cause	SC	2	A	+100.0%	+1
	Capias	CA	0	▼	-100.0%	-1
	Total		564	A	40.6%	+163
Civil	Warrant in Debt	WD	86	▼	-5.5%	-5
CIVII	Garnishment	GA	47	A	+27.0%	+10
	Other	OT	9	A	-57.1%	-12
	Unlawful Detainer	UD	9	▼	-50.0%	-9
	Preliminary Protective Order	PP	4	▼	-42.9%	-3
	Detinue	DT	3	A	+200.0%	+2
	Protective Order	PO	3	▼	-50.0%	-3
	Admin License	AL	2	A	-	+2
	Bond Forfeiture	BF	1	A	-	+1
	Impoundment	IM	1	A	-	+1
	Interrogatory	IN	1	\leftrightarrow		-
	Show Cause	SC	1	A	-	+1
	Motion for Judgment	MJ	0		-100.0%	-1
	Total		167		-8.7%	-16
Civil	Temporary Detention Order	TD	9	A	+800.0%	+8
Commitmen	Emergency Custody Order	EC	1		_	+1
Committee	Total		10	A	900.0%	+9
	GRAND TOTAL		852	A	18.2%	+131

Summary	Change	% Change	Absolute Change
32	A	+14.3%	+4
48	A	+26.3%	+10
91	A	-3.2%	-3
446	A	+35.6%	+117
9	▼	-50.0%	-9
170	A	+4.9%	+8
49	A	+25.6%	+10
7	▼	-46.2%	-6
852	A	18.2%	+131
	32 48 91 446 9 170 49 7	32	32

^{*} Compared to same time period as previous year

^{**} Case Type Categories are defined in the 2017 Virginia Judicial Workload Assessment

MecklenburgDistrict: 10 FIPS: 117

January 2025 thru April 2025 Dispositions (Compared to January 2024 thru April 2024)

2025 Overall GRAND TOTAL	Distribution of Caseload	1		Change*		Percentage (%) of Casel	Percentage (%) of Caseload	
4,567 -550 -10.7%	Criminal Traffic	404 3,390	9% 74%	-27.3% ▼ -11.3% ▼	-152 -432	Criminal Traffic	2024 10.9% 74.7%	2025 8.8% 74.2%
2025	Civil	741	16%	6.3% ▲	+44	Civil	13.6%	16.2%
2024	Civil Commitments	32	1%	-23.8% ▼	-10	Civil Commitments	0.8%	0.7%
	GRAND TOTAL	4,567	100%	-10.7% ▼	-550	GRAND TOTAL	100%	100%

Dispositions by Division & Code

Division	Case Type Description	Code	Summary	Change	% Change	Absolute Change
	Misdemeanor	M	208	▼	-37.2%	-123
Criminal	Felony	F	88	<u> </u>	-23.5%	-27
	Show Cause	SC	57	\leftrightarrow	25.570	
	Capias	CA	42	\Leftrightarrow		_
	Civil Violation	CV	9	V	-18.2%	-2
	Total		404	▼	-27.3%	-152
Traffic	Infraction	I	2,519	▼	-10.5%	-294
Hallic	Misdemeanor	M	837	▼	-14.3%	-140
	Show Cause	SC	15	A	+36.4%	+4
	Capias	CA	11	▼	-26.7%	-4
	Felony	F	7		+40.0%	+2
	Civil Violation	CV	1	\leftrightarrow		_
	Total		3,390	▼	-11.3%	-432
Civil	Warrant in Debt	WD	373	A	+33.7%	+94
C.V	Garnishment	GA	200	A	+19.8%	+33
	Other	OT	35	A	-10.3%	-4
	Detinue	DT	32	▼	-41.8%	-23
	Unlawful Detainer	UD	32	▼	-50.8%	-33
	Admin License	AL	16	A	+14.3%	+2
	Protective Order	PO	14	▼	-26.3%	-5
	Preliminary Protective Order	PP	13	▼	-23.5%	-4
	Bond Forfeiture	BF	11	▼	-45.0%	-9
	Impoundment	IM	7	▼	-12.5%	-1
	Interrogatory	IN	2	\leftrightarrow		-
	Motion for Judgment	MJ	2	\leftrightarrow		-
	Abstract	AJ	1	▼	-85.7%	-6
	Overweight	OC	1	A	-	+1
	Show Cause	SC	1	▼	-50.0%	-1
	Tenants Assertion	TA	1	A	-	+1
	Petition-Restore Arms	PR	0	▼	-100.0%	-1
	Total		741	<u> </u>	6.3%	+44
Civil	Temporary Detention Order	TD	14	▼	-39.1%	-9
Commitments	Emergency Custody Order	EC	13	▼	-27.8%	-5
	Mental Commitment	MC	3	A	+200.0%	+2
	Medical Emergency Temporary Detention Order	MT	2	A	-	+2
	Total		32	*	-23.8%	-10
	GRAND TOTAL		4,567	▼	-10.7%	-550

Felony 95 ▲ -20.8% -25 Garnishment 202 ▲ +19.5% +33 General Civil 410 ▼ +20.9% +71 Infraction/Civil Violation 2,530 ▲ -10.4% -295 Landlord /Tenant 33 ▲ -49.2% -32					
Garnishment 202 ▲ +19.5% +33 General Civil 410 ▼ +20.9% +71 Infraction/Civil Violation 2,530 ▲ -10.4% -295 Landlord /Tenant 33 ▲ -49.2% -32	Category	Summary	Change	% Change	Absolute Change
General Civil 410 ▼ +20.9% +71 Infraction/Civil Violation 2,530 ▲ -10.4% -295 Landlord /Tenant 33 ▲ -49.2% -32	Felony	95	A	-20.8%	-25
Infraction/Civil Violation 2,530 ▲ -10.4% -295 Landlord /Tenant 33 ▲ -49.2% -32	Garnishment	202	A	+19.5%	+33
Landlord /Tenant 33 ▲ -49.2% -32	General Civil	410	▼	+20.9%	+71
·	Infraction/Civil Violation	2,530	A	-10.4%	-295
Misdemeanor 1,045 ▼ -20.1% -263	Landlord /Tenant	33	A	-49.2%	-32
	Misdemeanor	1,045	▼	-20.1%	-263

^{*} Compared to same time period as previous year

 $^{^{\}star\star}$ Case Type Categories are defined in the 2017 Virginia Judicial Workload Assessment

The data reported reflect the case management system. The case types reported may not necessitate judicial involvement.

Mecklenburg District: 10 FIPS: 117

January 2025 thru April 2025 Dispositions (Compared to January 2024 thru April 2024)

Other	225	A	-11.8%	-30
Protective Orders	27	▼	-25.0%	-9
GRAND TOTAL	4,567	▼	-10.7%	-550

* Compared to same time period as previous year ** Case Type Categories are defined in the 2017 Virginia Judicial Workload Assessment

Prince Edward

January 2025 thru April 2025 Dispositions (Compared to January 2024 thru April 2024)

District: 10 FIPS: 147 2024 13.9% 2025 13.5%



Dispositions by Division & Code

Division	Case Type Description	Code	Summary	Change	% Change	Absolute Change
Criminal	Misdemeanor	M	209	▼	-19.3%	-50
Criminal	Show Cause	SC	43	▼	-29.5%	-18
	Felony	F	39	▼	-31.6%	-18
	Civil Violation	CV	33	A	+175.0%	+21
	Capias	CA	25	▼	-19.4%	-6
	Total		349	▼	-16.9%	-71
Traffic	Infraction	I	1,368	▼	-21.9%	-384
Haine	Misdemeanor	M	200	▼	-10.7%	-24
	Capias	CA	4	\leftrightarrow		-
	Felony	F	4	A	+300.0%	+3
	Civil Violation	CV	1	A	-	+1
	Show Cause	SC	0	▼	-100.0%	-2
	Total		1,577	▼	-20.5%	-406
Civil	Warrant in Debt	WD	279	A	+61.3%	+106
CIVII	Garnishment	GA	157	A	+6.8%	+10
	Unlawful Detainer	UD	54	▼	-51.4%	-57
	Other	OT	43	A	+34.4%	+11
	Detinue	DT	38	▼	-30.9%	-17
	Admin License	AL	22	▼	-12.0%	-3
	Preliminary Protective Order	PP	12	A	+20.0%	+2
	Protective Order	PO	4	▼	-50.0%	-4
	Motion for Judgment	MJ	3	A	-	+3
	Impoundment	IM	2	A	-	+2
	Show Cause	SC	2	▼	-75.0%	-6
	Overweight	OC	1	A	-	+1
	Abstract	AJ	0	▼	-100.0%	-2
	Interrogatory	IN	0	▼	-100.0%	-4
	Restricted Operators License	RL	0	▼	-100.0%	-1
	Tenants Assertion	TA	0	▼	-100.0%	-1
	Total		617	A	6.9%	+40
Civil	Temporary Detention Order	TD	19	▼	-5.0%	-1
Commitments	Emergency Custody Order	EC	13	\leftrightarrow		-
	Medical Emergency Temporary Detention Order	MT	1	\leftrightarrow		-
	Mental Commitment	MC	1	A	_	+1
	Total		34		0.0%	0
	GRAND TOTAL		2,577	▼	-14.5%	-437

Category	Summary	Change	% Change	Absolute Change
Felony	43	A	-25.9%	-15
Garnishment	157	▼	+4.0%	+6
General Civil	321	A	+40.8%	+93
Infraction/Civil Violation	1,403	A	-20.5%	-361
Landlord /Tenant	54	▼	-51.8%	-58
Misdemeanor	409	▼	-15.5%	-75
Other	174	A	-12.6%	-25

^{*} Compared to same time period as previous year

^{**} Case Type Categories are defined in the 2017 Virginia Judicial Workload Assessment

The data reported reflect the case management system. The case types reported may not necessitate judicial involvement.

January 2025 thru April 2025 Dispositions (Compared to January 2024 thru April 2024)

Prince EdwardDistrict: 10 FIPS: 147

 Protective Orders
 16
 ▼ -11.1%

 GRAND TOTAL
 2,577
 ▼ -14.5%
 -43

5/12/2025 12:55:02PM

January 2025 thru April 2025 Dispositions (Compared to January 2024 thru April 2024)

Amelia
District: 11 FIPS: 007

2025 Overall GRAND TOTAL Distribution of Caseload Percentage (%) of Caseload Change* 2025 <u>2024</u> +532 11% Criminal +59 Criminal 11.4% 186 46.5% ▲ 11.6% 1,631 48.4% 70% 70.1% 1,144 53.4% ▲ +398 67.9% Civil Civil 295 18% 31.1% ▲ +70 20.5% 18.1% 2025 ■ **Civil Commitments** 0% 500.0% ▲ 2024 +5 **Civil Commitments** 0.1% 0.4% **GRAND TOTAL** 1,631 100% 48.4% ▲ +532 **GRAND TOTAL** 100% 100%

Dispositions by Division & Code

Division	Case Type Description	Code	Summary	Change	% Change	Absolute Change
Criminal	Misdemeanor	M	95	A	+33.8%	+24
Criminal	Felony	F	38	A	+31.0%	+9
	Show Cause	SC	26	A	+136.4%	+15
	Civil Violation	CV	19	A	+375.0%	+15
	Capias	CA	8	▼	-33.3%	-4
	Total		186	A	46.5%	+59
Traffic	Infraction	I	752	A	+34.0%	+191
Hairic	Misdemeanor	M	320	A	+95.1%	+156
	Show Cause	SC	59	A	+490.0%	+49
	Capias	CA	12	A	+100.0%	+6
	Civil Violation	CV	1	A	-	+1
	Felony	F	0	▼	-100.0%	-3
	Restricted Operators License	RL	0	▼	-100.0%	-2
	Total		1,144	A	53.4%	+398
Civil	Warrant in Debt	WD	169	A	+30.0%	+39
Civii	Garnishment	GA	73	A	+19.7%	+12
	Other	ОТ	16	A	+700.0%	+14
	Admin License	AL	10	\leftrightarrow		-
	Preliminary Protective Order	PP	10	A	-	+10
	Protective Order	PO	8	A	+100.0%	+4
	Unlawful Detainer	UD	3	▼	-66.7%	-6
	Interrogatory	IN	2	A	-	+2
	Show Cause	SC	2		-	+2
	Abstract	AJ	1	<u> </u>	-66.7%	-2
	Impoundment	IM	1	<u> </u>	-50.0%	-1
	Detinue	DT	0		-100.0%	-3 -1
	Petition-Restore Arms	PR	0	<u> </u>	-100.0%	
	Total		295		31.1%	+70
Civil	Temporary Detention Order	TD	4	A	+300.0%	+3
Commitments	Emergency Custody Order	EC	2		_	+2
	Total		6	A .	500.0%	+5
	GRAND TOTAL		1,631	A	48.4%	+532

Category	Summary	Change	% Change	Absolute Change
Felony	38	▼	+18.8%	+6
Garnishment	75	A	+23.0%	+14
General Civil	170	A	+26.9%	+36
Infraction/Civil Violation	772	A	+36.6%	+207
Landlord /Tenant	3	▼	-66.7%	-6
Misdemeanor	415	A	+75.1%	+178
Other	140	A	+145.6%	+83
Protective Orders	18	A	+350.0%	+14
GRAND TOTAL	1,631	A	48.4%	+532

^{*} Compared to same time period as previous year

^{**} Case Type Categories are defined in the 2017 Virginia Judicial Workload Assessment

Dinwiddie

January 2025 thru April 2025 Dispositions (Compared to January 2024 thru April 2024)

District: 11 FIPS: 053

2025 Overall GRAN	D TOTAL	Distribution of Caseload	d		Change*		Percentage (%) of Caselo	Percentage (%) of Caseload	
4,781	+150	Criminal Traffic	323 3,435	7% 72%	-11.0% ▼ 1.5% ▲	-40 +50	Criminal Traffic	<u>2024</u> 7.8% 73.1%	2025 6.8% 71.8%
2025	1	Civil Commitments	745 278	16% 6%	20.7% ▲ 4.5% ▲	+128	Civil Civil Commitments	13.3% 5.7%	15.6% 5.8%
		GRAND TOTAL	4,781	100%	3.2% ▲	+150	GRAND TOTAL	100%	100%

Dispositions by Division & Code

Division	Case Type Description	Code	Summary	Change	% Change	Absolute Change
Criminal	Misdemeanor	M	199	▼	-11.2%	-25
Criminal	Felony	F	67	▼	-20.2%	-17
	Capias	CA	39	A	+14.7%	+5
	Show Cause	SC	14	A	+75.0%	+6
	Civil Violation	CV	4	▼	-69.2%	-9
	Total		323	▼	-11.0%	-40
Traffic	Infraction	I	2,633	A	+7.9%	+193
Haine	Misdemeanor	M	751	▼	-17.2%	-156
	Capias	CA	45	A	+18.4%	+7
	Show Cause	SC	4	A	-	+4
	Felony	F	2		_	+2
	Total		3,435	A	1.5%	+50
Civil	Warrant in Debt	WD	335	A	+40.8%	+97
CIVII	Garnishment	GA	289	A	+28.4%	+64
	Unlawful Detainer	UD	53	▼	-33.8%	-27
	Other	ОТ	19	▼	-34.5%	-10
	Preliminary Protective Order	PP	10	A	+42.9%	+3
	Admin License	AL	9	A	+50.0%	+3
	Abstract	AJ	7	A	+133.3%	+4
	Detinue	DT	7	A	+133.3%	+4
	Show Cause	SC	5	A	+25.0%	+1
	Motion for Judgment	MJ	4	\leftrightarrow		_
	Protective Order	РО	4	<u>▼</u>	-63.6%	-7
	Interrogatory-Not	IC	1	▼	-66.7%	-2
	Petition-Restore Arms	PR	1	V	-50.0%	-1
	Tenants Assertion	TA	1		400.00/	+1
	Impoundment	IM	0	•	-100.0%	-2
	Total		745	<u> </u>	20.7%	+128
Civil	Other	ОТ	144	A	+0.7%	+1
Commitments	Mental Commitment	MC	105	<u> </u>	+7.1%	+7
	Temporary Detention Order	TD	18		+38.5%	+5
	Emergency Custody Order	EC	11	V	-8.3%	-1
	Total		278	A	4.5%	+12
	GRAND TOTAL		4,781	A	3.2%	+150

Category	Summary	Change	% Change	Absolute Change
Felony	69	A	-17.9%	-15
Garnishment	289	A	+28.4%	+64
General Civil	347	A	+40.5%	+100
Infraction/Civil Violation	2,637	▼	+7.5%	+184
Involuntary Civil Commitments	144	A	+0.7%	+1
Landlord /Tenant	54	A	-32.5%	-26
Misdemeanor	950	▼	-16.0%	-181
Other	277	A	+10.8%	+27
Protective Orders	14	▼	-22.2%	-4

^{*} Compared to same time period as previous year

^{**} Case Type Categories are defined in the 2017 Virginia Judicial Workload Assessment

The data reported reflect the case management system. The case types reported may not necessitate judicial involvement.

CPSS - GCMS CASELOAD STATISTICS OF THE GENERAL DISTRICT COURTS January 2025 thru April 2025 Dispositions (Compared to January 2024 thru April 2024)

Dinwiddie

District: 11 FIPS: 053

GRAND TOTAL

4,781

3.2%

+150

NottowayDistrict: 11 FIPS: 135

January 2025 thru April 2025 Dispositions (Compared to January 2024 thru April 2024)

2025 Overall GRAND 1	TOTAL	Distribution of Caseload		Change*		Percentage (%) of Caselo	Percentage (%) of Caseload		
1,897	+149	Criminal Traffic	297 1,082	16% 57%	53.1% ▲ 2.5% ▲	+103	Criminal Traffic	<u>2024</u> 11.1% 60.4%	2025 15.7% 57.0%
2025	lack	Civil	350	18%	12.5% ▲	+39	Civil	17.8%	18.5%
2024		Civil Commitments	168	9%	-10.2% V	-19	Civil Commitments	10.7%	8.9%
		GRAND TOTAL	1,897	100%	8.5% ▲	+149	GRAND TOTAL	100%	100%

Dispositions by Division & Code

Division	Case Type Description	Code	Summary	Change	% Change	Absolute Change
Cuincinal	Misdemeanor	M	176	A	+37.5%	+48
Criminal	Felony	F	76	_	+162.1%	+47
	Show Cause	SC	23	A	+21.1%	+4
	Capias	CA	17	A	+88.9%	+8
	Civil Violation	CV	5	▼	-44.4%	-4
	Total		297	A	53.1%	+103
Traffic	Infraction	I	863	A	+4.1%	+34
Hailic	Misdemeanor	M	196	▼	-4.9%	-10
	Show Cause	SC	12	A	+9.1%	+1
	Capias	CA	8	▼	-11.1%	-1
	Felony	F	2	A	+100.0%	+1
	Civil Violation	CV	1		_	+1
	Total		1,082	A	2.5%	+26
Civil	Warrant in Debt	WD	179	A	+38.8%	+50
Civii	Garnishment	GA	73	\leftrightarrow		-
	Unlawful Detainer	UD	31	▼	-6.1%	-2
	Detinue	DT	22	▼	-37.1%	-13
	Other	OT	15	A	+7.1%	+1
	Preliminary Protective Order	PP	10	A	+25.0%	+2
	Protective Order	PO	10	A	+42.9%	+3
	Admin License	AL	8	A	+300.0%	+6
	Motion for Judgment	MJ	1	▼	-50.0%	-1
	Show Cause	SC	1	▼	-50.0%	-1
	Abstract	AJ	0	▼	-100.0%	-3
	Counterclaim	CC	0	▼	-100.0%	-2
	Interrogatory	IN	0		-100.0%	-1
	Total		350	A	12.5%	+39
Civil	Mental Commitment	MC	126	▼	-7.4%	-10
Commitments	Other	OT	31	▼	-3.1%	-1
	Temporary Detention Order	TD	7	▼	-46.2%	-6
	Emergency Custody Order	EC	4		-33.3%	-2
	Total		168	▼	-10.2%	-19
	GRAND TOTAL		1,897	A	8.5%	+149

Category	Summary	Change	% Change	Absolute Change
Felony	78	A	+160.0%	+48
Garnishment	73	▼	-1.4%	-1
General Civil	203	A	+22.3%	+37
Infraction/Civil Violation	869	A	+3.7%	+31
Involuntary Civil Commitments	31	▼	-3.1%	-1
Landlord /Tenant	31	▼	-6.1%	-2
Misdemeanor	372	A	+11.4%	+38
Other	220	A	-2.7%	-6
Protective Orders	20	A	+33.3%	+5

 $[\]ensuremath{^{*}}$ Compared to same time period as previous year

^{**} Case Type Categories are defined in the 2017 Virginia Judicial Workload Assessment

The data reported reflect the case management system. The case types reported may not necessitate judicial involvement.

NottowayDistrict: 11 FIPS: 135

January 2025 thru April 2025 Dispositions (Compared to January 2024 thru April 2024)

GRAND TOTAL 1,897 ▲ 8.5% +149

The data reported reflect the case management system. The case types reported may not necessitate judicial involvement.

5/12/2025 12:55:02PM Source: SCV-SQL-Information

PetersburgDistrict: 11 FIPS: 730

January 2025 thru April 2025 Dispositions (Compared to January 2024 thru April 2024)

2025 Overall GRAND TOTAL Distribution of Caseload Percentage (%) of Caseload Change* 2024 13.7% 2025 +457 11% 11.1% Criminal -14.3% **▼** -163 Criminal 979 8,817 5.5% 41% +518 40.8% 3,598 16.8% ▲ 36.8% Civil Civil 2,934 33% 2.8% ▲ +81 34.1% 33.3% 2025 ■ **Civil Commitments** 15% 2024 1,306 1.6% ▲ +21 **Civil Commitments** 15.4% 14.8% **GRAND TOTAL** 100% 8,817 5.5% ▲ +457 **GRAND TOTAL** 100% 100%

Dispositions by Division & Code

Division	Case Type Description	Code	Summary	Change	% Change	Absolute Change
Criminal	Misdemeanor	M	491	▼	-18.3%	-110
Criminal	Felony	F	306	▼	-3.2%	-10
	Capias	CA	109	▼	-13.5%	-17
	Show Cause	SC	58	▼	-37.0%	-34
	Civil Violation	CV	15	A	+114.3%	+8
	Total		979	▼	-14.3%	-163
Traffic	Infraction	I	2,779	A	+38.2%	+768
Haine	Misdemeanor	M	706	▼	-28.5%	-282
	Civil Violation	CV	43	A	+4,200.0%	+42
	Capias	CA	38	A	+40.7%	+11
	Other	0	14	A	+180.0%	+9
	Felony	F	9	▼	-60.9%	-14
	Show Cause	SC	8	▼	-27.3%	-3
	Restricted Operators License	RL	11	▼	-92.9%	-13
	Total		3,598	A	16.8%	+518
Civil	Garnishment	GA	1,008	A	+13.6%	+121
Civii	Warrant in Debt	WD	978	A	+59.0%	+363
	Unlawful Detainer	UD	697	▼	-33.4%	-349
	Bond Forfeiture	BF	49	A	+2.1%	+1
	Show Cause	SC	42	A	+35.5%	+11
	Preliminary Protective Order	PP	33	▼	-25.0%	-11
	Other	OT	32	▼	-58.4%	-45
	Protective Order	PO	24	▼	-36.8%	-14
	Abstract	AJ	21	A	+23.5%	+4
	Motion for Judgment	MJ	16	A	+33.3%	+4
	Detinue	DT	11	▼	-26.7%	-4
	Tenants Assertion	TA	8	A	+60.0%	+3
	Interrogatory	IN	7	▼	-22.2%	-2
	Admin License	AL	3	▼	-57.1%	-4
	Petition-Restore Arms	PR	2	\leftrightarrow		-
	Capias	CA	1	A	-	+1
	Counterclaim	CC	1	A	-	+1
	Impoundment	IM	11	A	-	+1
	Total		2,934		2.8%	+81
Civil	Mental Commitment	MC	885	A	+3.0%	+26
Commitments	Other	ОТ	308	▼	-6.9%	-23
	Temporary Detention Order	TD	82		+36.7%	+22
	Emergency Custody Order	EC	29	▼	-12.1%	-4
	Medical Emergency Temporary Detention Order	MT	2	\leftrightarrow		_
	Total		1,306	A	1.6%	+21
	GRAND TOTAL		8,817	A	5.5%	+457

Dispositions by Major Case Category**

Category	Summary	Change	% Change	Absolute Change
Felony	315	▼	-7.1%	-24
Garnishment	1,015	▼	+13.3%	+119
General Civil	1,008	▼	+54.1%	+354

^{*} Compared to same time period as previous year

The data reported reflect the case management system. The case types reported may not necessitate judicial involvement.

^{**} Case Type Categories are defined in the 2017 Virginia Judicial Workload Assessment

CPSS - GCMS CASELOAD STATISTICS OF THE GENERAL DISTRICT	CT COURTS
---	-----------

January 2025 thru April 2025 Dispositions (Compared to January 2024 thru April 2024)

GRAND TOTAL

PetersburgDistrict: 11 FIPS: 730

+457

5.5%

Infraction/Civil Violation 2,851 +40.9% +827 **Involuntary Civil Commitments** 308 -6.9% -23 705 Landlord /Tenant -32.9% -346 Misdemeanor 1,198 -405 -25.3% Other 1,360 -20 -1.4% **Protective Orders** 57 -30.5% -25

8,817

Powhatan

January 2025 thru April 2025 Dispositions (Compared to January 2024 thru April 2024)

District: 11 FIPS: 145

2025 Overall GRAND TOTAL	Distribution of Caseload	Distribution of Caseload		Change*		Percentage (%) of Caselo	Percentage (%) of Caseload	
1,745 +5	Traffic	254 1,178	15% 68%	23.3% ▲ -2.6% ▼	+48	Criminal Traffic	2024 11.8% 69.5%	2025 14.6% 67.5%
2025	Civil Commitments	303 10	17% 1%	-5.6% ▼ 150.0% ▲	-18 +6	Civil Civil Commitments	18.4% 0.2%	17.4% 0.6%
	GRAND TOTAL	1,745	100%	0.3% ▲	+5	GRAND TOTAL	100%	100%

Dispositions by Division & Code

Division	Case Type Description	Code	Summary	Change	% Change	Absolute Change
Criminal	Misdemeanor	M	125	A	+28.9%	+28
Criminai	Felony	F	90	A	+30.4%	+21
	Capias	CA	18	A	+63.6%	+7
	Civil Violation	CV	12	\Leftrightarrow		-
	Show Cause	SC	9	▼	-47.1%	-8
	Total		254	A	23.3%	+48
Traffic	Infraction	I	970	▼	-1.3%	-13
Hairic	Misdemeanor	M	190	▼	-4.0%	-8
	Show Cause	SC	11	▼	-15.4%	-2
	Capias	CA	4	▼	-66.7%	-8
	Felony	F	3	\leftrightarrow		_
	Total		1,178	▼	-2.6%	-31
Civil	Warrant in Debt	WD	163	▼	-12.8%	-24
CIVII	Garnishment	GA	87	A	+45.0%	+27
	Admin License	AL	14	\leftrightarrow		-
	Unlawful Detainer	UD	13	▼	-27.8%	-5
	Other	OT	7	▼	-12.5%	-1
	Impoundment	IM	5	▼	-54.5%	-6
	Preliminary Protective Order	PP	4	▼	-50.0%	-4
	Protective Order	PO	4	▼	-60.0%	-6
	Abstract	AJ	2	A	+100.0%	+1
	Detinue	DT	1	▼	-50.0%	-1
	Interrogatory	IN	1	A	-	+1
	Show Cause	SC	1	A	-	+1
	Zoning Violation	ZO	1	A	-	+1
	Motion for Judgment	MJ	0	▼	-100.0%	-1
	Tenants Assertion	TA	0	▼	-100.0%	-1
	Total		303	▼	-5.6%	-18
Civil	Temporary Detention Order	TD	6	A	+100.0%	+3
Commitments	Other	ОТ	2	A	-	+2
Committee	Emergency Custody Order	EC	1	\leftrightarrow		-
	Mental Commitment	MC	1	A	-	+1
	Total		10	A	150.0%	+6
	GRAND TOTAL		1,745	A	0.3%	+5

Category	Summary	Change	% Change	Absolute Change
Felony	93	A	+29.2%	+21
Garnishment	88	A	+46.7%	+28
General Civil	165	▼	-13.6%	-26
Infraction/Civil Violation	982	▼	-1.3%	-13
Involuntary Civil Commitments	2	A	-	+2
Landlord /Tenant	13	▼	-31.6%	-6
Misdemeanor	316	A	+7.1%	+21
Other	78	A	-13.3%	-12
Protective Orders	8	▼	-55.6%	-10

 $[\]ensuremath{^{\star}}$ Compared to same time period as previous year

^{**} Case Type Categories are defined in the 2017 Virginia Judicial Workload Assessment

The data reported reflect the case management system. The case types reported may not necessitate judicial involvement.

CPSS - GCMS CASELOAD STATISTICS OF THE GENERAL DISTRICT COURTS January 2025 thru April 2025 Dispositions (Compared to January 2024 thru April 2024)

Powhatan

+5

District: 11 FIPS: 145

0.3%

1,745 **GRAND TOTAL**

* Compared to same time period as previous year The data reported reflect the case management system. The case types reported may not necessitate judicial involvement.


** Case Type Categories are defined in the 2017 Virginia Judicial Workload Assessment

5/12/2025 12:55:02PM

Chesterfield

January 2025 thru April 2025 Dispositions (Compared to January 2024 thru April 2024)

District: 12 FIPS: 041



Dispositions by Division & Code

Division	Case Type Description	Code	Summary	Change	% Change	Absolute Change
Criminal	Misdemeanor	M	1,929	\leftrightarrow		-
Criminai	Felony	F	1,177	A	+4.6%	+52
	Capias	CA	540	A	+18.7%	+85
	Show Cause	SC	177	A	+5.4%	+9
	Civil Violation	CV	22	▼	-31.3%	-10
	Motion	MO	5	▼	-16.7%	-1
	Restricted Operators License	RL	2	A	+100.0%	+1
	Total		3,852	A	3.7%	+136
Traffic	Infraction	I	7,410	A	+23.8%	+1,425
Harric	Misdemeanor	M	4,449	A	+13.5%	+528
	Capias	CA	330	▼	-4.3%	-15
	Show Cause	SC	217	▼	-4.4%	-10
	Felony	F	108	▼	-10.7%	-13
	Motion	MO	52	▼	-17.5%	-11
	Civil Violation	CV	48	▼	-15.8%	-9
	Restricted Operators License	RL	7	▼	-75.0%	-21
	Other	0	1	A	_	+1
	Total	-	12,622	A	17.4%	+1,875
Civil	Warrant in Debt	WD	6,241	A	+24.8%	+1,240
CIVII	Garnishment	GA	3,656	A	+16.0%	+505
	Unlawful Detainer	UD	1,817	▼	-31.6%	-841
	Other	ОТ	317	A	-1.6%	-5
	Protective Order	PO	203	A	+23.0%	+38
	Admin License	AL	187	A	+11.3%	+19
	Preliminary Protective Order	PP	181	A	+4.6%	+8
	Show Cause	SC	156	_	+6.8%	+10
	Abstract	AJ	85		+7.6%	+6
	Motion for Judgment	MJ	79	_	-3.7%	-3
	Detinue	DT	63	<u>.</u>	+103.2%	+32
	Interrogatory	IN	51	<u> </u>	-26.1%	-18
	Impoundment	IM	31	. ·	-13.9%	-5
	Bond Forfeiture	BF	23	. ·	-30.3%	-10
	Interrogatory-Not	IC	13	▼	-23.5%	-4
	Counterclaim	CC	12	À	+33.3%	+3
	Tenants Assertion	TA	9	<u></u>	+80.0%	+4
	Third Party Claim	TH	7	<u> </u>	+600.0%	+6
	Petition-Restore Arms	PR	6		+50.0%	+2
	Capias	CA	3	-	-25.0%	-1
	Crossclaim		_	· ·		-1
	Petition to Require Blood Test	CR BT	0	Ť	-100.0% -100.0%	-1
	Total	DI	13,140	<u> </u>	8.1%	+984
6: 11		TD			-9.5%	-11
Civil	Temporary Detention Order Emergency Custody Order	EC	105 37	↔	-3.5%	-11
Commitment	Medical Emergency Temporary Detention Order	MT	3 <i>1</i>	A	+600.0%	+6
	Mental Commitment	MC	0			
	Total	IVIC		▼	-100.0% - 4.5 %	-2 - 7
	GRAND TOTAL		29,763	A	11.2%	+2,988

The data reported reflect the case management system. The case types reported may not necessitate judicial involvement.

^{*} Compared to same time period as previous year

^{**} Case Type Categories are defined in the 2017 Virginia Judicial Workload Assessment

January 2025 thru April 2025 Dispositions (Compared to January 2024 thru April 2024)

ChesterfieldDistrict: 12 FIPS: 041

Dispositions by Major Case Category**				
Category	Summary	Change	% Change	Absolute Change
Felony	1,285	▼	+3.1%	+39
Garnishment	3,707	▼	+15.1%	+487
General Civil	6,503	A	+24.9%	+1,296
Infraction/Civil Violation	7,481	A	+23.2%	+1,407
Landlord /Tenant	1,826	A	-31.4%	-837
Misdemeanor	6,387	A	+8.6%	+508
Other	2,190	A	+2.0%	+42
Protective Orders	384	A	+13.6%	+46
GRAND TOTAL	29,763	A	11.2%	+2,988


^{*} Compared to same time period as previous year

^{**} Case Type Categories are defined in the 2017 Virginia Judicial Workload Assessment

January 2025 thru April 2025 Dispositions (Compared to January 2024 thru April 2024)

Colonial Heights

District: 12 FIPS: 570



Dispositions by Division & Code

Division	Case Type Description	Code	Summary	Change	% Change	Absolute Change
Criminal	Misdemeanor	M	415	A	+13.7%	+50
Criminal	Felony	F	182	▼	-13.7%	-29
	Capias	CA	113	\leftrightarrow		-
	Show Cause	SC	54	A	+28.6%	+12
	Civil Violation	CV	11	▼	-26.7%	-4
	Total		775	A	3.9%	+29
Traffic	Infraction	I	1,159	A	+41.7%	+341
Haine	Misdemeanor	M	414	A	+25.8%	+85
	Capias	CA	16	▼	-44.8%	-13
	Felony	F	11	A	+37.5%	+3
	Show Cause	SC	7	▼	-36.4%	-4
	Civil Violation	CV	2	A	-	+2
	Other	0	0	▼	-100.0%	-1
	Total		1,609	A	34.5%	+413
Civil	Warrant in Debt	WD	436	A	+43.0%	+131
CIVII	Garnishment	GA	290	A	+30.6%	+68
	Unlawful Detainer	UD	97	▼	-47.6%	-88
	Detinue	DT	39	A	+1,200.0%	+36
	Protective Order	PO	21	A	+200.0%	+14
	Other	OT	20	▼	-4.8%	-1
	Preliminary Protective Order	PP	17	A	+88.9%	+8
	Motion for Judgment	MJ	11	\leftrightarrow		-
	Admin License	AL	10	▼	-44.4%	-8
	Impoundment	IM	6	A	+100.0%	+3
	Abstract	AJ	4	▼	-33.3%	-2
	Show Cause	SC	4	A	+33.3%	+1
	Petition-Restore Arms	PR	2	A	+100.0%	+1
	Bond Forfeiture	BF	1	▼	-83.3%	-5
	Tenants Assertion	TA	1	\leftrightarrow		-
	Interrogatory	IN	0	▼	-100.0%	-3
	Interrogatory-Not	IC	0	▼	-100.0%	-1
	Total		959	A	19.1%	+154
Civil	Temporary Detention Order	TD	15	A	+7.1%	+1
Commitments	Emergency Custody Order	EC	7	▼	-22.2%	-2
Commitments	Total		22	▼	-4.3%	-1
	GRAND TOTAL		3,365	A	21.5%	+595

Category	Summary	Change	% Change	Absolute Change
Felony	193	A	-11.9%	-26
Garnishment	290	▼	+28.9%	+65
General Civil	489	A	+52.3%	+168
Infraction/Civil Violation	1,172	A	+40.5%	+338
Landlord /Tenant	98	▼	-47.3%	-88
Misdemeanor	829	A	+19.5%	+135
Other	256	V	-6.9%	-19

^{*} Compared to same time period as previous year

^{**} Case Type Categories are defined in the 2017 Virginia Judicial Workload Assessment

The data reported reflect the case management system. The case types reported may not necessitate judicial involvement.

January 2025 thru April 2025 Dispositions (Compared to January 2024 thru April 2024)

Colonial Heights
District: 12 FIPS: 570

 Protective Orders
 38
 ▲
 +137.5%
 +2


 GRAND TOTAL
 3,365
 ▲
 21.5%
 +59

The data reported reflect the case management system. The case types reported may not necessitate judicial involvement.

Richmond

January 2025 thru April 2025 Dispositions (Compared to January 2024 thru April 2024)

District: 13 FIPS: 760



Dispositions by Division & Code

Division	Case Type Description	Code	Summary	Change	% Change	Absolute Change
Criminal	Misdemeanor	M	1,703	A	+0.8%	+13
	Felony	F	911	A	+11.0%	+90
	Capias	CA	379	A	+11.5%	+39
	Show Cause	SC	150	A	+97.4%	+74
	Civil Violation	CV	46	A	+21.1%	+8
	Restricted Operators License	RL	0	▼	-100.0%	-1
	Total		3,189	A	7.5%	+223
Traffic	Infraction	I	10,606	A	+23.1%	+1,993
Hanne	Misdemeanor	M	2,404	A	-0.2%	-4
	Capias	CA	115	A	+57.5%	+42
	Other	0	103	▼	-34.0%	-53
	Show Cause	SC	103	A	+102.0%	+52
	Felony	F	53	A	-3.6%	-2
	Civil Violation	CV	6	A	-	+6
	Restricted Operators License	RL	3	▼	-86.4%	-19
	Total		13,393	A	17.7%	+2,015
Civil	Warrant in Debt	WD	6,506	▼	+31.9%	+1,575
CIVII	Garnishment	GA	3,879	A	-6.6%	-272
	Unlawful Detainer	UD	3,176	▼	-30.0%	-1,361
	Other	OT	372	▼	-17.7%	-80
	Preliminary Protective Order	PP	202	A	+25.5%	+41
	Motion for Judgment	MJ	182	▼	-10.8%	-22
	Show Cause	SC	74	▼	-57.7%	-101
	Protective Order	PO	53	A	+1.9%	+1
	Interrogatory	IN	42	▼	-37.3%	-25
	Abstract	AJ	40	▼	-18.4%	-9
	Detinue	DT	39	▼	-65.2%	-73
	Tenants Assertion	TA	32	A	+10.3%	+3
	Admin License	AL	17	\Leftrightarrow		-
	Counterclaim	CC	12	▼	-36.8%	-7
	Capias	CA	2	▼	-75.0%	-6
	Petition-Restore Arms	PR	1	▼	-83.3%	-5
	Crossclaim	CR	0	▼	-100.0%	-1
Impound Interroga	Impoundment	IM	0	▼	-100.0%	-3
	Interrogatory-Not	IC	0	▼	-100.0%	-8
	Mechanic's Lien	ML	0	▼	-100.0%	-1
	Third Party Claim	TH	0	▼	-100.0%	-1
	Total	-	14,629	▼	-2.4%	-355
Civil	Mental Commitment	MC	479	▼	-15.2%	-86
Commitments	Temporary Detention Order	TD	405	▼	-5.8%	-25
	Emergency Custody Order	EC	39	▼	-39.1%	-25
	Total		923	▼	-12.8%	-136
	GRAND TOTAL		32,134	A	5.7%	+1,747

The data reported reflect the case management system. The case types reported may not necessitate judicial involvement.

^{*} Compared to same time period as previous year

^{**} Case Type Categories are defined in the 2017 Virginia Judicial Workload Assessment

Richmond

January 2025 thru April 2025 Dispositions (Compared to January 2024 thru April 2024)

District: 13 FIPS: 760

Dispositions by Major Case Category**				
Category	Summary	Change	% Change	Absolute Change
Felony	964	A	+10.0%	+88
Garnishment	3,921	▼	-7.0%	-297
General Civil	6,861	▼	+25.6%	+1,398
Infraction/Civil Violation	10,761	A	+22.2%	+1,954
Landlord /Tenant	3,208	▼	-29.7%	-1,358
Misdemeanor	4,110	A	-0.3%	-11
Other	2,054	A	-3.3%	-69
Protective Orders	255	A	+19.7%	+42
GRAND TOTAL	32,134	A	5.7%	+1,747

^{*} Compared to same time period as previous year

January 2025 thru April 2025 Dispositions (Compared to January 2024 thru April 2024)

Henrico
District: 14 FIPS: 087

2025 Overall GRAND TOTAL Distribution of Caseload Percentage (%) of Caseload Change* 2024 11.7% 2025 -1,318 14% 13.5% 10.9% 🔺 +470 Criminal Criminal 4,785 35,420 -3.6% 50% 49.8% 17,626 -6.0% **▼** -1,123 51.0% Civil Civil 12,631 36% -5.1% **▼** -676 36.2% 35.7% 2025 **Civil Commitments** 1% 3.0% ▲ 2024 378 +11 **Civil Commitments** 1.0% 1.1% **GRAND TOTAL** 35,420 100% -1,318 -3.6% **▼ GRAND TOTAL** 100% 100%

Dispositions by Division & Code

Division	Case Type Description	Code	Summary	Change	% Change	Absolute Change
Criminal	Misdemeanor	M	2,401	A	+3.5%	+82
Criminal	Felony	F	1,389	A	+19.4%	+226
	Capias	CA	804	A	+39.1%	+226
	Show Cause	SC	147	▼	-24.6%	-48
	Civil Violation	CV	44	▼	-26.7%	-16
	Total		4,785	A	10.9%	+470
Traffic	Infraction	I	13,457	▼	-5.8%	-821
Harric	Misdemeanor	M	3,889	▼	-7.4%	-312
	Capias	CA	178	A	+27.1%	+38
	Felony	F	54	A	+3.8%	+2
	Show Cause	SC	42	▼	-19.2%	-10
	Restricted Operators License	RL	4	▼	-84.6%	-22
	Civil Violation	CV	2	A	-	+2
	Total		17,626	▼	-6.0%	-1,123
Civil	Warrant in Debt	WD	5,463	A	+9.9%	+493
Civii	Garnishment	GA	3,852	A	+11.1%	+386
	Unlawful Detainer	UD	2,354	▼	-38.6%	-1,482
	Preliminary Protective Order	PP	149	A	+2.1%	+3
	Admin License	AL	139	▼	-16.8%	-28
	Protective Order	PO	123	A	+3.4%	+4
	Abstract	AJ	105	▼	-2.8%	-3
	Other	OT	99	▼	-13.2%	-15
	Detinue	DT	81	▼	-9.0%	-8
	Motion for Judgment	MJ	68	▼	-32.0%	-32
	Show Cause	SC	60	A	+30.4%	+14
	Interrogatory	IN	28	▼	-28.2%	-11
	Bond Forfeiture	BF	24	A	+41.2%	+7
	Tenants Assertion	TA	22	A	+29.4%	+5
	Impoundment	IM	21	▼	-32.3%	-10
	Interrogatory-Not	IC	14	A	+40.0%	+4
	Counterclaim	CC	11	A	+10.0%	+1
	Capias	CA	6	A	+200.0%	+4
	Petition-Restore Arms	PR	5	\leftrightarrow		-
	Overweight	OC	4	▼	-63.6%	-7
	Mechanic's Lien	ML	2	A	-	+2
	Crossclaim	CR	1	\leftrightarrow		-
	Emergency Substantial Risk Order	SR	0	▼	-100.0%	-1
	Restricted Operators License	RL	0	▼	-100.0%	-2
	Total		12,631	▼	-5.1%	-676
Civil	Temporary Detention Order	TD	209	A	+0.5%	+1
Commitments	Mental Commitment	MC	128	▼	-3.8%	-5
Communents	Emergency Custody Order	EC	28	A	+47.4%	+9
	Other	OT	8	A	+60.0%	+3
	Medical Emergency Temporary Detention Order	MT	3	A	+50.0%	+1
	Medical Emergency Custody Order	ME	2	A	-	+2
	Total		378	A	3.0%	+11
	GRAND TOTAL		35,420	▼	-3.6%	-1,318

^{*} Compared to same time period as previous year

The data reported reflect the case management system. The case types reported may not necessitate judicial involvement.

^{**} Case Type Categories are defined in the 2017 Virginia Judicial Workload Assessment

January 2025 thru April 2025 Dispositions (Compared to January 2024 thru April 2024)

Henrico District: 14 FIPS: 087

Dispositions by Major Case Category**				
Category	Summary	Change	% Change	Absolute Change
Felony	1,443	A	+18.8%	+228
Garnishment	3,880	▼	+10.7%	+375
General Civil	5,632	A	+8.7%	+449
Infraction/Civil Violation	13,507	A	-5.9%	-842
Involuntary Civil Commitments	8	A	+60.0%	+3
Landlord /Tenant	2,376	▼	-38.3%	-1,477
Misdemeanor	6,294	▼	-3.9%	-254
New to Workload Study	0	▼	-100.0%	-1
Other	2,008	A	+10.7%	+194
Protective Orders	272	A	+2.6%	+7
GRAND TOTAL	35,420	▼	-3.6%	-1,318

Caroline

January 2025 thru April 2025 Dispositions (Compared to January 2024 thru April 2024)

District: 15 FIPS: 033

2025 Overall GRAND TOTAL	Distribution of Caseload			Chanc	qe*	Percentage (%) of Caseload		
4,980 +1,485	Criminal	414	8%	-26.3% ▼	-148	Criminal	<u>2024</u> 16.1%	2025 8.3%
4,980 42.5%	Traffic	3,785	76%	64.4% ▲	+1,482	Traffic	65.9%	76.0%
2025	Civil	761	15%	26.0% ▲	+157	Civil	17.3%	15.3%
2024	Civil Commitments	20	0%	-23.1% V	-6	Civil Commitments	0.7%	0.4%
	GRAND TOTAL	4,980	100%	42.5% ▲	+1,485	GRAND TOTAL	100%	100%

Dispositions by Division & Code

Case Type Description	Code	Summary	Change	0/ 61	
		Sammary	Change	% Change	Absolute Change
Misdemeanor	M	258	▼	-23.7%	-80
Felony	F	102	▼	-6.4%	-7
Capias	CA	37	▼	-58.4%	-52
Civil Violation	CV	15	A	+15.4%	+2
Show Cause	SC	2	▼	-84.6%	-11
Total		414	▼	-26.3%	-148
Infraction	I	3,145	A	+78.0%	+1,378
Misdemeanor	M	581	A	+28.3%	+128
Capias	CA	41	▼		-27
Felony	F	12	A	+33.3%	+3
Show Cause	SC	6	\leftrightarrow		
Total		3,785	A	64.4%	+1,482
Warrant in Debt	WD	437	A	+35.3%	+114
Garnishment	GA	178	A	+22.8%	+33
Unlawful Detainer	UD	37	▼	-22.9%	-11
Other	OT	35	A	+34.6%	+9
Admin License	AL	19	A	+72.7%	+8
Preliminary Protective Order	PP	14	A	+27.3%	+3
Show Cause	SC	14	A	+100.0%	+7
	IN	8	A	+14.3%	+1
Protective Order	PO	7	▼		-5
Abstract	AJ	6	▼	-25.0%	-2
		5	A	-	+5
		1	\leftrightarrow		-
		0	▼		-4
Petition-Restore Arms	PR	0		-100.0%	-1
Total		761	<u> </u>	26.0%	+157
Temporary Detention Order	TD	18	▼	-14.3%	-3
Emergency Custody Order	EC	2	▼	-60.0%	-3
Total		20	▼	-23.1%	-6
GRAND TOTAL		4,980	A	42.5%	+1,485
	Capias Civil Violation Show Cause Total Infraction Misdemeanor Capias Felony Show Cause Total Warrant in Debt Garnishment Unlawful Detainer Other Admin License Preliminary Protective Order Show Cause Interrogatory Protective Order Abstract Impoundment Capias Detinue Petition-Restore Arms Total Temporary Detention Order Emergency Custody Order Total	Capias CA Civil Violation CV Show Cause SC Total Infraction I Misdemeanor M Capias CA Felony F Show Cause SC Total Warrant in Debt WD Garnishment GA Unlawful Detainer OT Admin License AL Preliminary Protective Order Show Cause Interrogatory IN Protective Order PP Show Cause SC Interrogatory IN Protective Order PO Abstract AJ Impoundment IM Capias CA Detinue DT Petition-Restore Arms PR Total Temporary Detention Order TD Emergency Custody Order EC Total	Capias CA 37 Civil Violation CV 15 Show Cause SC 2 Total 414 Infraction I 3,145 Misdemeanor M 581 Capias CA 41 Felony F 12 Show Cause SC 6 Total 3,785 Warrant in Debt WD 437 Garnishment GA 178 Unlawful Detainer UD 37 Other OT 35 Admin License AL 19 Preliminary Protective Order PP 14 Show Cause SC 14 Interrogatory IN 8 Protective Order PO 7 Abstract AJ 6 Impoundment IM 5 Capias CA 1 Detinue DT 0 Petition-Restore Arms <t< td=""><td>Capias CA 37 ▼ Civil Violation CV 15 ▲ Show Cause SC 2 ▼ Total 414 ▼ Infraction I 3,145 ▲ Misdemeanor M 581 ▲ Capias CA 41 ▼ Felony F 12 ▲ Show Cause SC 6 ⊕ Show Cause SC 6 ⊕ Warrant in Debt WD 437 ▲ Warrant in Debt WD 437 ▲ Warrant in Debt WD 437 ▲ Unlawful Detainer UD 37 ▼ Other OT 35 ▲ Admin License AL 19 ▲ Preliminary Protective Order PP 14 ▲ Show Cause SC 14 ▲ Interrogatory IN 8 ▲ <</td><td>Capias CA 37 ▼ -58.4% Civil Violation CV 15 ▲ +15.4% Show Cause SC 2 ▼ -84.6% Total 414 ▼ -26.3% Infraction I 3,145 ▲ +78.0% Misdemeanor M 581 ▲ +28.3% Capias CA 41 ▼ -39.7% Felony F 12 ▲ +33.3% Show Cause SC 6 ₩ Show Cause SC 6 ₩ Warrant in Debt WD 437 ▲ +35.3% Garnishment GA 178 ▲ +22.8% Unlawful Detainer UD 37 ▼ -22.9% Other OT 35 ▲ +34.6% Admin License AL 19 ▲ +72.7% Preliminary Protective Order PP 14 ▲ +22.8% Show Cause SC 14 ▲ +10.00% Interrogatory IN 8 ▲ +110.00% <t< td=""></t<></td></t<>	Capias CA 37 ▼ Civil Violation CV 15 ▲ Show Cause SC 2 ▼ Total 414 ▼ Infraction I 3,145 ▲ Misdemeanor M 581 ▲ Capias CA 41 ▼ Felony F 12 ▲ Show Cause SC 6 ⊕ Show Cause SC 6 ⊕ Warrant in Debt WD 437 ▲ Warrant in Debt WD 437 ▲ Warrant in Debt WD 437 ▲ Unlawful Detainer UD 37 ▼ Other OT 35 ▲ Admin License AL 19 ▲ Preliminary Protective Order PP 14 ▲ Show Cause SC 14 ▲ Interrogatory IN 8 ▲ <	Capias CA 37 ▼ -58.4% Civil Violation CV 15 ▲ +15.4% Show Cause SC 2 ▼ -84.6% Total 414 ▼ -26.3% Infraction I 3,145 ▲ +78.0% Misdemeanor M 581 ▲ +28.3% Capias CA 41 ▼ -39.7% Felony F 12 ▲ +33.3% Show Cause SC 6 ₩ Show Cause SC 6 ₩ Warrant in Debt WD 437 ▲ +35.3% Garnishment GA 178 ▲ +22.8% Unlawful Detainer UD 37 ▼ -22.9% Other OT 35 ▲ +34.6% Admin License AL 19 ▲ +72.7% Preliminary Protective Order PP 14 ▲ +22.8% Show Cause SC 14 ▲ +10.00% Interrogatory IN 8 ▲ +110.00% <t< td=""></t<>

Summary	Change	% Change	Absolute Change
114	A	-3.4%	-4
186	A	+22.4%	+34
438	▼	+33.1%	+109
3,160	A	+77.5%	+1,380
37	▼	-22.9%	-11
839	A	+6.1%	+48
185	A	-27.2%	-69
21	▼	-8.7%	-2
4,980		42.5%	+1,485
	114 186 438 3,160 37 839 185 21	114 186	114

 $[\]ensuremath{^{*}}$ Compared to same time period as previous year

^{**} Case Type Categories are defined in the 2017 Virginia Judicial Workload Assessment

The data reported reflect the case management system. The case types reported may not necessitate judicial involvement.

January 2025 thru April 2025 Dispositions (Compared to January 2024 thru April 2024)

District: 15 FIPS: 057

Essex

2025 Overall GRAND TOTAL Distribution of Caseload Change* Percentage (%) of Caseload 2025 <u>2024</u> 11% Criminal 24.7% ▲ +38 Criminal 10.8% 192 6.6% 72% -31.1% **T** -572 71.5% 1,269 79.2% Civil Civil 304 17% **-**5.3% **▼** -17 13.8% 17.1% 2025 ▮ **Civil Commitments** 1% 0.0% 2024 9 0 **Civil Commitments** 0.4% 0.5% **GRAND TOTAL** 100% 1,774 -23.7% **T** -551 **GRAND TOTAL** 100% 100%

Dispositions by Division & Code

Division	Case Type Description	Code	Summary	Change	% Change	Absolute Change
Criminal	Misdemeanor	M	139	A	+13.0%	+16
Criminal	Felony	F	23	A	+64.3%	+9
	Capias	CA	20	A	+300.0%	+15
	Show Cause	SC	7	A	+16.7%	+1
	Civil Violation	CV	3	▼	-50.0%	-3
	Total		192	A	24.7%	+38
Traffic	Infraction	I	1,064	▼	-33.0%	-524
Hallic	Misdemeanor	M	192	▼	-21.3%	-52
	Capias	CA	7	A	+250.0%	+5
	Show Cause	SC	6	A	+50.0%	+2
	Civil Violation	CV	0	▼	-100.0%	-1
	Felony	F	0	▼	-100.0%	-2
	Total		1,269	▼	-31.1%	-572
Civil	Warrant in Debt	WD	151	A	+46.6%	+48
Civii	Garnishment	GA	90	A	+8.4%	+7
	Detinue	DT	33	▼	-45.9%	-28
	Admin License	AL	9	A	+28.6%	+2
	Unlawful Detainer	UD	6	▼	-82.9%	-29
	Impoundment	IM	3	▼	-57.1%	-4
	Protective Order	PO	3	\leftrightarrow		-
	Abstract	AJ	2	▼	-33.3%	-1
	Interrogatory	IN	2	A	-	+2
	Other	OT	2	▼	-88.2%	-15
	Counterclaim	CC	1	A	-	+1
	Preliminary Protective Order	PP	1	A	-	+1
	Show Cause	SC	1_		-50.0%	-1
	Total		304	▼	-5.3%	-17
Civil	Emergency Custody Order	EC	3	▼	-25.0%	-1
Commitment	Temporary Detention Order	TD	3	▼	-40.0%	-2
	Medical Emergency Temporary Detention Order	MT	2	A	-	+2
	Mental Commitment	MC	1_		-	+1
	Total		9		0.0%	0

Category	Summary	Change	% Change	Absolute Change
Felony	23	▼	+43.8%	+7
Garnishment	92	A	+10.8%	+9
General Civil	185	▼	+10.8%	+18
Infraction/Civil Violation	1,067	▼	-33.1%	-528
Landlord /Tenant	6	▼	-82.9%	-29
Misdemeanor	331	▼	-9.8%	-36
Other	66	A	+11.9%	+7
Protective Orders	4	A	+33.3%	+1
GRAND TOTAL	1,774	▼	-23.7%	-551

 $[\]ensuremath{^{*}}$ Compared to same time period as previous year

^{**} Case Type Categories are defined in the 2017 Virginia Judicial Workload Assessment

The data reported reflect the case management system. The case types reported may not necessitate judicial involvement.

Essex District: 15 FIPS: 057

January 2025 thru April 2025 Dispositions (Compared to January 2024 thru April 2024)

Fredericksburg
District: 15 FIPS: 630

100%

100%

January 2025 thru April 2025 Dispositions (Compared to January 2024 thru April 2024)

GRAND TOTAL

5,099

100%

-16.8% **T**

Distribution of Caseload Change* Percentage (%) of Caseload 2024 16.2% 2025 -1,030 18% 17.8% Criminal -87 Criminal 907 -8.8% **T** -16.8% 1,904 37% -562 40.2% -22.8% **T** 37.3% Civil Civil -15.6% **▼** 1,919 38% -354 37.1% 37.6% **Civil Commitments** 7% -6.8% **▼** -27 **Civil Commitments** 6.5% 7.2% <u> 369</u>

-1,030

GRAND TOTAL

Dispositions by Division & Code

2025 Overall GRAND TOTAL

2025 ■

2024

Division	Case Type Description	Code	Summary	Change	% Change	Absolute Change
Criminal	Misdemeanor	M	533	▼	-18.0%	-117
Criminai	Felony	F	266	A	+23.7%	+51
	Capias	CA	69	▼	-4.2%	-3
	Show Cause	SC	21	▼	-40.0%	-14
	Civil Violation	CV	18	▼	-18.2%	-4
	Total		907	▼	-8.8%	-87
Traffic	Infraction	I	1,449	▼	-24.6%	-472
Hairic	Misdemeanor	M	392	▼	-21.1%	-105
	Civil Violation	CV	29	A	-	+29
	Capias	CA	21	▼	-25.0%	-7
	Felony	F	10	▼	-9.1%	-1
	Show Cause	SC	3	▼	-40.0%	-2
	Restricted Operators License	RL	0	▼	-100.0%	-4
	Total		1,904	▼	-22.8%	-562
Civil	Warrant in Debt	WD	889	▼	-22.7%	-261
Civii	Garnishment	GA	478	▼	-0.6%	-3
	Unlawful Detainer	UD	314	▼	-7.6%	-26
	Other	OT	38	▼	-15.6%	-7
	Bond Forfeiture	BF	34	▼	-32.0%	-16
	Admin License	AL	33	▼	-45.0%	-27
	Show Cause	SC	32	▼	-8.6%	-3
	Abstract	AJ	31	A	+47.6%	+10
	Preliminary Protective Order	PP	28	A	+40.0%	+8
	Impoundment	IM	20	▼	-41.2%	-14
	Interrogatory	IN	9	A	+50.0%	+3
	Protective Order	PO	9	▼	-25.0%	-3
	Detinue	DT	2	▼	-87.5%	-14
	Counterclaim	CC	1	\Leftrightarrow		-
	Motion for Judgment	MJ	1	A	-	+1
	Capias	CA	00	▼	-100.0%	-2
	Total		1,919	▼	-15.6%	-354
Civil	Mental Commitment	MC	205	▼	-12.0%	-28
Commitments	Other	OT	60	▼	-10.4%	-7
	Temporary Detention Order	TD	59	A	+15.7%	+8
	Emergency Custody Order	EC	45	A	+2.3%	+1
	Medical Emergency Temporary Detention Order	MT	0		-100.0%	-1
	Total		369	▼	-6.8%	-27
	GRAND TOTAL		5,099	▼	-16.8%	-1,030

Category	Summary	Change	% Change	Absolute Change
Felony	276	A	+22.1%	+50
Garnishment	487			0
General Civil	903	A	-23.5%	-278
Infraction/Civil Violation	1,496	A	-23.0%	-447
Involuntary Civil Commitments	60	▼	-10.4%	-7
Landlord /Tenant	314	▼	-7.6%	-26

^{*} Compared to same time period as previous year

^{**} Case Type Categories are defined in the 2017 Virginia Judicial Workload Assessment

The data reported reflect the case management system. The case types reported may not necessitate judicial involvement.

CPSS -	GCMS	CASELOAD	STATISTICS	OF THE	GENERAL	DISTRICT	COURTS

FredericksburgDistrict: 15 FIPS: 630


January 2025 thru April 2025 Dispositions (Compared to January 2024 thru April 2024)

GRAND TOTAL	5 099		-16.8%	-1 030
Protective Orders	37	A	+15.6%	+5
Other	601	▼	-14.4%	-101
Misdemeanor	925	▼	-19.6%	-226

Hanover

January 2025 thru April 2025 Dispositions (Compared to January 2024 thru April 2024)

District: 15 FIPS: 085



Dispositions by Division & Code

Division	Case Type Description	Code	Summary	Change	% Change	Absolute Change
Criminal	Misdemeanor	M	538	▼	-22.7%	-158
Criminal	Felony	F	314	▼	-7.1%	-24
	Capias	CA	126	A	+27.3%	+27
	Show Cause	SC	57	A	+35.7%	+15
	Civil Violation	CV	12	▼	-57.1%	-16
	Total		1,047	▼	-13.0%	-156
Traffic	Infraction	I	3,093	▼	-1.3%	-41
Hallic	Misdemeanor	M	1,603	▼	-8.6%	-150
	Capias	CA	82	A	+34.4%	+21
	Felony	F	13	▼	-31.6%	-6
	Show Cause	SC	13	A	+30.0%	+3
	Restricted Operators License	RL	6	\leftrightarrow		-
	Civil Violation	CV	3	A	-	+3
	Total		4,813	▼	-3.4%	-170
Civil	Warrant in Debt	WD	931	▼	-0.4%	-4
Civii	Garnishment	GA	636	A	+9.8%	+57
	Unlawful Detainer	UD	126	▼	-31.9%	-59
	Other	ОТ	49	_	-5.8%	-3
	Admin License	AL	42	▼	-14.3%	-7
	Preliminary Protective Order	PP	42	▼	-4.5%	-2
	Show Cause	SC	38	▼	-19.1%	-9
	Protective Order	PO	33	A	+17.9%	+5
	Bond Forfeiture	BF	27	▼	-38.6%	-17
	Impoundment	IM	27	A	+17.4%	+4
	Motion for Judgment	MJ	9	▼	-35.7%	-5
	Abstract	AJ	8	▼	-55.6%	-10
	Interrogatory	IN	8	▼	-27.3%	-3
	Detinue	DT	7	▼	-36.4%	-4
	Tenants Assertion	TA	3	A	+50.0%	+1
	Capias	CA	2	A	-	+2
	Counterclaim	CC	1	A .	-	+1
	Petition-Restore Arms	PR	1	A	-	+1
	Third Party Claim	TH	1	A	-	+1
	Total		1,991	▼	-2.5%	-51
Civil	Temporary Detention Order	TD	26	A	+4.0%	+1
Commitments	Emergency Custody Order	EC	7	A .	+16.7%	+1
	Mental Commitment	MC	6	A	+100.0%	+3
	Petition	PT	1		-	+1
	Total		40	A	17.6%	+6
	GRAND TOTAL		7,891	▼	-4.5%	-371

Dispositions by Major Case Category**

Category	Summary	Change	% Change	Absolute Change
Felony	327	▼	-8.4%	-30
Garnishment	644	▼	+9.2%	+54
General Civil	958	A	-1.0%	-10
Infraction/Civil Violation	3,108	A	-1.7%	-54

^{*} Compared to same time period as previous year

The data reported reflect the case management system. The case types reported may not necessitate judicial involvement.

^{**} Case Type Categories are defined in the 2017 Virginia Judicial Workload Assessment

CPSS - GCMS CASELOAD STATISTICS OF THE GENERAL DISTRICT COUR	CPSS -	- GCMS CASELO	AD STATISTICS	OF THE GENERAL	. DISTRICT COURTS
--	--------	---------------	---------------	----------------	-------------------

January 2025 thru April 2025 Dispositions (Compared to January 2024 thru April 2024)

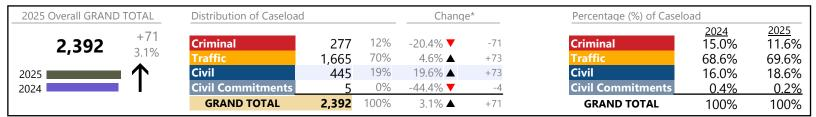
Hanover District: 15 FIPS: 085

Involuntary Civil Commitments	1	A	-	+1
Landlord /Tenant	129	_	-31.0%	-58
Misdemeanor	2,147	▼	-12.5%	-308
Other	502	A	+6.6%	+31
Protective Orders	75	A	+4.2%	+3
GRAND TOTAL	7,891	▼	-4.5%	-371

^{*} Compared to same time period as previous year The data reported reflect the case management system. The case types reported may not necessitate judicial involvement.

January 2025 thru April 2025 Dispositions (Compared to January 2024 thru April 2024)

King GeorgeDistrict: 15 FIPS: 099



Dispositions by Division & Code

Division	Case Type Description	Code	Summary	Change	% Change	Absolute Change
Criminal	Misdemeanor	M	168	▼	-15.6%	-31
Criminai	Felony	F	51	▼	-23.9%	-16
	Capias	CA	28	A	+7.7%	+2
	Show Cause	SC	16	▼	-27.3%	-6
	Civil Violation	CV	14	▼	-58.8%	-20
	Total		277	▼	-20.4%	-71
Traffic	Infraction	I	1,372	A	+7.7%	+98
Hairie	Misdemeanor	M	270	▼	-6.9%	-20
	Capias	CA	13	A	+8.3%	+1
	Felony	F	8	▼	-33.3%	-4
	Show Cause	SC	2	▼	-33.3%	-1
	Restricted Operators License	RL	0		-100.0%	-1
	Total		1,665		4.6%	+73
Civil	Warrant in Debt	WD	251	A	+81.9%	+113
C.V	Garnishment	GA	89	A	+9.9%	3+
	Unlawful Detainer	UD	48	▼	-17.2%	-10
	Admin License	AL	21	▼	-36.4%	-12
	Other	OT	10	A	-9.1%	-1
	Preliminary Protective Order	PP	7	A	+16.7%	+1
	Protective Order	PO	5	\leftrightarrow		-
	Impoundment	IM	4	▼	-33.3%	-2
	Detinue	DT	3			-
	Abstract	AJ	2	<u> </u>	-60.0%	-3
	Interrogatory	IN	2		-33.3%	-1
	Overweight	ОС	2		-80.0%	-8
	Show Cause	SC CA	Ī	*	-83.3%	-5 -1
	Capias		0		-100.0%	
	Motion for Judgment	MJ	0	<u> </u>	-100.0%	-4 -1
	Petition-Restore Arms Tenants Assertion	PR TA	0	*	-100.0% -100.0%	- I -1
	Total	IA.		*	19.6%	+73
		TD	445			
Civil	Temporary Detention Order	TD	5	<u> </u>	-16.7%	-1
Commitment	S Emergency Custody Order Total	EC	0 5	— •	-100.0% - 44.4%	-3 -4
			-			
	GRAND TOTAL		2,392	A	3.1%	+71

Category	Summary	Change	% Change	Absolute Change
Felony	59	▼	-25.3%	-20
Garnishment	91	▼	+8.3%	+7
General Civil	257	A	+74.8%	+110
Infraction/Civil Violation	1,388	▼	+5.3%	+70
Landlord /Tenant	48	▼	-18.6%	-11
Misdemeanor	438	▼	-10.6%	-52
Other	99	▼	-25.6%	-34
Protective Orders	12	A	+9.1%	+1

^{*} Compared to same time period as previous year

^{**} Case Type Categories are defined in the 2017 Virginia Judicial Workload Assessment

The data reported reflect the case management system. The case types reported may not necessitate judicial involvement.

January 2025 thru April 2025 Dispositions (Compared to January 2024 thru April 2024)

King GeorgeDistrict: 15 FIPS: 099

GRAND TOTAL 2,392 ▲ 3.1% +71

Lancaster

FIPS: 103

1.4%

100%

District: 15

2.2%

100%

January 2025 thru April 2025 Dispositions (Compared to January 2024 thru April 2024)

Civil Commitments

GRAND TOTAL

Criminal

Civil

Distribution of Caseload Change* Percentage (%) of Caseload 2024 20.7% 2025 17% 16.5% +3 Criminal 187 1.6% ▲ +225 63% 63.0% 713 46.1% ▲ 54.8% Civil 216 19% 9.1% ▲ +18 22.2% 19.1%

-4

+242

Civil Commitments

GRAND TOTAL

Dispositions by Division & Code

2025 Overall GRAND TOTAL

1,132

2025 ▮

2024

+242

27.2%

Case Type Description	Code	Summary	Change	% Change	Absolute Change
Misdemeanor	M	105	▼	-22.8%	-31
Felony	F	45	A	+73.1%	+19
Capias	CA	19	A	+35.7%	+5
Show Cause	SC	13	A	+225.0%	+9
Civil Violation	CV	5	A	+25.0%	+1
Total		187	A	1.6%	+3
Infraction	I	557	A	+39.9%	+159
Misdemeanor	M	141	A	+88.0%	+66
Felony	F	6	A	+100.0%	+3
Show Cause	SC	6	A	+50.0%	+2
Capias	CA	3	▼	-57.1%	-4
Restricted Operators License	RL	0	▼	-100.0%	-1
Total		713	A	46.1%	+225
Warrant in Debt	WD	103	A	+18.4%	+16
Garnishment	GA	49	A	+8.9%	+4
Detinue	DT	18	A	+63.6%	+7
Admin License	AL	14	A	+7.7%	+1
Unlawful Detainer	UD	12	▼	-47.8%	-11
Other	OT	10	A	+66.7%	+4
Preliminary Protective Order	PP	5	▼	-28.6%	-2
Impoundment	IM	3	A	+200.0%	+2
Abstract	AJ	2	A	+100.0%	+1
Capias	CA	0	▼	-100.0%	-1
	IN	0	▼		-2
	TA	0		-100.0%	-1
Total		216	A	9.1%	+18
Mental Commitment	MC	7	▼	-30.0%	-3
Temporary Detention Order	TD	6	▼	-14.3%	-1
Emergency Custody Order	EC	2	A	+100.0%	+1
Other	OT	1	▼	-50.0%	-1
Total		16	▼	-20.0%	-4
GRAND TOTAL		1,132	A	27.2%	+242
	Misdemeanor Felony Capias Show Cause Civil Violation Total Infraction Misdemeanor Felony Show Cause Capias Restricted Operators License Total Warrant in Debt Garnishment Detinue Admin License Unlawful Detainer Other Preliminary Protective Order Impoundment Abstract Capias Interrogatory Tenants Assertion Total Mental Commitment Temporary Detention Order Emergency Custody Order Other Total	Misdemeanor Felony Felony Capias CA Show Cause Civil Violation Total Infraction I Misdemeanor Felony Felony Fohow Cause Capias CA Restricted Operators License Total Warrant in Debt WD Garnishment GA Detinue Admin License Unlawful Detainer Other Preliminary Protective Order Impoundment IM Abstract Capias CA Interrogatory Interrogatory Tenants Assertion Total Mental Commitment Temporary Detention Order Emergency Custody Order Other Other Total Mental Commitment Temporary Detention Order Emergency Custody Order Other	Misdemeanor M 105 Felony F 45 Capias CA 19 Show Cause SC 13 Civil Violation CV 5 Total 187 Infraction I 557 Misdemeanor M 141 Felony F 6 Show Cause SC 6 Capias CA 3 Restricted Operators License RL 0 Total T13 T13 Warrant in Debt WD 103 Garnishment GA 49 Detinue DT 18 Admin License AL 14 Unlawful Detainer UD 12 Other OT 10 Preliminary Protective Order PP 5 Impoundment IM 3 Abstract AJ 2 Capias CA 0 Interrogatory <td>Misdemeanor M 105 Y Felony F 45 A Capias CA 19 A Show Cause SC 13 A Civil Violation CV 5 A Infraction I 187 A Infraction I 557 A Misdemeanor M 141 A Felony F 6 A Show Cause SC 6 A Show Cause SC 6 A Capias CA 3 Y Restricted Operators License RL 0 Y Total T03 A A Warrant in Debt WD 103 A Garnishment GA 49 A Detinue DT 18 A Admin License AL 14 A Unlawful Detainer UD 12 Y <td< td=""><td>Misdemeanor M 105 ▼ -22.8% Felony F 45 Å +73.1% Capias CA 19 Å +35.7% Show Cause SC 13 Å +225.0% Civil Violation CV 5 Å +225.0% Total 187 Å 1.6% Infraction I 557 Å +39.9% Misdemeanor M 141 Å +88.0% Felony F 6 Å +100.0% Show Cause SC 6 Å +50.0% Capias CA 3 ▼ -57.1% Restricted Operators License RL 0 ▼ -100.0% Total VD 103 Å +18.4% Warrant in Debt WD 103 Å +18.4% Garnishment GA 49 Å +8.9% Detinue DT 18 Å</td></td<></td>	Misdemeanor M 105 Y Felony F 45 A Capias CA 19 A Show Cause SC 13 A Civil Violation CV 5 A Infraction I 187 A Infraction I 557 A Misdemeanor M 141 A Felony F 6 A Show Cause SC 6 A Show Cause SC 6 A Capias CA 3 Y Restricted Operators License RL 0 Y Total T03 A A Warrant in Debt WD 103 A Garnishment GA 49 A Detinue DT 18 A Admin License AL 14 A Unlawful Detainer UD 12 Y <td< td=""><td>Misdemeanor M 105 ▼ -22.8% Felony F 45 Å +73.1% Capias CA 19 Å +35.7% Show Cause SC 13 Å +225.0% Civil Violation CV 5 Å +225.0% Total 187 Å 1.6% Infraction I 557 Å +39.9% Misdemeanor M 141 Å +88.0% Felony F 6 Å +100.0% Show Cause SC 6 Å +50.0% Capias CA 3 ▼ -57.1% Restricted Operators License RL 0 ▼ -100.0% Total VD 103 Å +18.4% Warrant in Debt WD 103 Å +18.4% Garnishment GA 49 Å +8.9% Detinue DT 18 Å</td></td<>	Misdemeanor M 105 ▼ -22.8% Felony F 45 Å +73.1% Capias CA 19 Å +35.7% Show Cause SC 13 Å +225.0% Civil Violation CV 5 Å +225.0% Total 187 Å 1.6% Infraction I 557 Å +39.9% Misdemeanor M 141 Å +88.0% Felony F 6 Å +100.0% Show Cause SC 6 Å +50.0% Capias CA 3 ▼ -57.1% Restricted Operators License RL 0 ▼ -100.0% Total VD 103 Å +18.4% Warrant in Debt WD 103 Å +18.4% Garnishment GA 49 Å +8.9% Detinue DT 18 Å

1%

100%

<u> 16</u>

1,132

-20.0% **▼**

27.2% ▲

Category	Summary	Change	% Change	Absolute Change
Felony	51	A	+75.9%	+22
Garnishment	49	▼	+4.3%	+2
General Civil	122	A	+23.2%	+23
Infraction/Civil Violation	562	A	+39.8%	+160
Involuntary Civil Commitments	1	▼	-50.0%	-1
Landlord /Tenant	12	▼	-50.0%	-12
Misdemeanor	246	▼	+16.0%	+34
Other	84	A	+23.5%	+16
Protective Orders	5	▼	-28.6%	-2
GRAND TOTAL	1,132	A	27.2%	+242

^{*} Compared to same time period as previous year

^{**} Case Type Categories are defined in the 2017 Virginia Judicial Workload Assessment

The data reported reflect the case management system. The case types reported may not necessitate judicial involvement.

Lancaster
District: 15 FIPS: 103

January 2025 thru April 2025 Dispositions (Compared to January 2024 thru April 2024)

Northumberland

District: 15 FIPS: 133

January 2025 thru April 2025 Dispositions (Compared to January 2024 thru April 2024)

2025 Overall GRAND TOTAL	Distribution of Caseload			Change	e*	Percentage (%) of Caselo	ad	
554 -23 -4.0%	Criminal Traffic	115 267	21% 48%	29.2% ▲ -19.6% ▼	+26 -65	Criminal Traffic	2024 15.4% 57.5%	2025 20.8% 48.2%
2025	Civil Commitments GRAND TOTAL	170 2 554	31% 0% 100%	11.8% ▲ -50.0% ▼ -4.0% ▼	+18 -2 -23	Civil Civil Commitments GRAND TOTAL	26.3% 0.7% 100%	30.7% <u>0.4%</u> 100%

Dispositions by Division & Code

Division	Case Type Description	Code	Summary	Change	% Change	Absolute Change
Criminal	Misdemeanor	M	69	A	+25.5%	+14
Criminal	Felony	F	30	A	+130.8%	+17
	Capias	CA	10	A	+100.0%	+5
	Civil Violation	CV	3	▼	-25.0%	-1
	Show Cause	SC	3	▼	-72.7%	-8
	Motion	MO	0	▼	-100.0%	-1
	Total		115	A	29.2%	+26
Traffic	Infraction	I	216	▼	-9.2%	-22
Hailic	Misdemeanor	M	47	▼	-48.4%	-44
	Felony	F	2	A	+100.0%	+1
	Capias	CA	1	\leftrightarrow		-
	Show Cause	SC	1	\leftrightarrow		_
	Total		267	▼	-19.6%	-65
Civil	Warrant in Debt	WD	100	A	+26.6%	+21
CIVII	Garnishment	GA	38	A	+15.2%	+5
	Unlawful Detainer	UD	12	A	+9.1%	+1
	Admin License	AL	7	A	+600.0%	+6
	Other	ОТ	7	▼	-30.0%	-3
	Preliminary Protective Order	PP	2	▼	-50.0%	-2
	Protective Order	PO	2	▼	-50.0%	-2
	Bond Forfeiture	BF	1	▼	-50.0%	-1
	Interrogatory	IN	1	▼	-50.0%	-1
	Abstract	AJ	0	▼	-100.0%	-2
	Detinue	DT	0	▼	-100.0%	-1
	Impoundment	IM	0	▼	-100.0%	-2
	Show Cause	SC	0		-100.0%	-1
	Total		170	A	11.8%	+18
Civil	Temporary Detention Order	TD	2	▼	-50.0%	-2 - 2
Commitments	Total		2	▼	-50.0%	-2
	GRAND TOTAL		554	▼	-4.0%	-23

Category	Summary	Change	% Change	Absolute Change
Felony	32	A	+128.6%	+18
Garnishment	39	▼	+11.4%	+4
General Civil	100	▼	+25.0%	+20
Infraction/Civil Violation	219	▼	-9.5%	-23
Landlord /Tenant	12	A	+9.1%	+1
Misdemeanor	116	▼	-20.5%	-30
Other	32	_	-22.0%	-9
Protective Orders	4	▼	-50.0%	-4
GRAND TOTAL	554	▼	-4.0%	-23

^{*} Compared to same time period as previous year

^{**} Case Type Categories are defined in the 2017 Virginia Judicial Workload Assessment

Richmond County
District: 15 FIPS: 159

January 2025 thru April 2025 Dispositions (Compared to January 2024 thru April 2024)

2025 Overall GRAN	D TOTAL	Distribution of Caseload			Chang	e*	Percentage (%) of Caselo	oad	
821	+133	Criminal Traffic	94 613	11% 75%	-10.5% ▼ 26.1% ▲	-11 +127	Criminal Traffic	2024 15.3% 70.6%	2025 11.4% 74.7%
2025	T	Civil Civil Commitments GRAND TOTAL	112 2 821	14% 0% 100%	19.1% ▲ -33.3% ▼ 19.3% ▲	+18 -1 +133	Civil Civil Commitments GRAND TOTAL	13.7% <u>0.4%</u> 100%	13.6% <u>0.2%</u> 100%

Dispositions by Division & Code

Division	Case Type Description	Code	Summary	Change	% Change	Absolute Change
Criminal	Misdemeanor	M	56	▼	-5.1%	-3
Criminai	Felony	F	18	▼	-43.8%	-14
	Capias	CA	9	A	+28.6%	+2
	Show Cause	SC	7	A	+16.7%	+1
	Civil Violation	CV	4	A	+300.0%	+3
	Total		94	▼	-10.5%	-11
Traffic	Infraction	I	524	A	+26.0%	+108
Hailic	Misdemeanor	M	89	A	+27.1%	+19
	Total		613	A	26.1%	+127
Civil	Warrant in Debt	WD	64	A	+106.5%	+33
CIVII	Garnishment	GA	24	▼	-11.1%	-3
	Unlawful Detainer	UD	11	▼	-42.1%	-8
	Other	OT	5	▼	-16.7%	-1
	Admin License	AL	4	A	+100.0%	+2
	Interrogatory	IN	2	\leftrightarrow		-
	Detinue Seizure	DZ	1	A	-	+1
	Motion for Judgment	MJ	1	\Leftrightarrow		-
	Detinue	DT	0	▼	-100.0%	-3
	Impoundment	IM	0	▼	-100.0%	-1
	Preliminary Protective Order	PP	0		-100.0%	-2
	Total		112	A	19.1%	+18
Civil	Temporary Detention Order	TD	2	▼	-33.3%	-1
Commitments	Total		2	▼	-33.3%	-1
	GRAND TOTAL		821	A	19.3%	+133

Category	Summary	Change	% Change	Absolute Change
Felony	18	▼	-43.8%	-14
Garnishment	26	▼	-10.3%	-3
General Civil	66	A	+88.6%	+31
Infraction/Civil Violation	528	A	+26.6%	+111
Landlord /Tenant	11	▼	-42.1%	-8
Misdemeanor	145	A	+12.4%	+16
Other	27	▼	+8.0%	+2
Protective Orders	0	▼	-100.0%	-2
GRAND TOTAL	821	A	19.3%	+133

^{*} Compared to same time period as previous year

^{**} Case Type Categories are defined in the 2017 Virginia Judicial Workload Assessment

SpotsylvaniaDistrict: 15 FIPS: 177

January 2025 thru April 2025 Dispositions (Compared to January 2024 thru April 2024)

2025 Overall GRAND TOTAL Distribution of Caseload Change* Percentage (%) of Caseload 2024 13.5% 2025 +909 13% 8.8% 🔺 +105 Criminal 13.3% Criminal 1,297 9,748 10.3% 46% 4,516 3.2% ▲ +141 49.5% 46.3% Civil Civil 3,831 39% 22.3% +699 35.4% 39.3% 2025 ▮ **Civil Commitments** 1% 2024 104 -25.7% **T** -36 **Civil Commitments** 1.6% <u>1.1%</u> **GRAND TOTAL** 9,748 100% 10.3% +909 **GRAND TOTAL** 100% 100%

Dispositions by Division & Code

Division	Case Type Description	Code	Summary	Change	% Change	Absolute Change
Cuinninal	Misdemeanor	M	809	A	+17.2%	+119
Criminal	Felony	F	357	A	+1.7%	+6
	Capias	CA	79	▼	-26.2%	-28
	Show Cause	SC	27	A	+17.4%	+4
	Civil Violation	CV	25	A	+19.0%	+4
	Total		1,297	A	8.8%	+105
Traffic	Infraction	I	3,398	▼	-0.4%	-13
Hairic	Misdemeanor	M	1,090	A	+17.5%	+162
	Capias	CA	16	▼	-27.3%	-6
	Felony	F	8	▼	-33.3%	-4
	Show Cause	SC	3	A	+50.0%	+1
	Civil Violation	CV	1_		-	+1
	Total		4,516	A	3.2%	+141
Civil	Warrant in Debt	WD	2,085	A	+41.0%	+606
Civii	Garnishment	GA	968	A	+18.8%	+153
	Unlawful Detainer	UD	334	▼	-26.6%	-121
	Other	OT	86	A	+43.3%	+26
	Show Cause	SC	68	A	+54.5%	+24
	Preliminary Protective Order	PP	61	A	+32.6%	+15
	Interrogatory	IN	53	A	+47.2%	+17
	Admin License	AL	50	A	+6.4%	+3
	Protective Order	PO	41	A	+7.9%	+3
	Impoundment	IM	23	A	+187.5%	+15
	Abstract	AJ	21	▼	-19.2%	-5
	Detinue	DT	16	▼	-61.0%	-25
	Motion for Judgment	MJ	12	▼	-50.0%	-12
	Bond Forfeiture	BF	6	A	+50.0%	+2
	Counterclaim	CC	4	A	+100.0%	+2
	Capias	CA	3	A	+50.0%	+1
	Overweight	ОС	0	▼	-100.0%	-1
	Petition-Restore Arms	PR	0	▼	-100.0%	-1
	Tenants Assertion	TA	0		-100.0%	-3
	Total		3,831		22.3%	+699
Civil	Temporary Detention Order	TD	67	▼	-18.3%	-15
Commitments	Emergency Custody Order	EC	27	▼	-18.2%	-6
	Mental Commitment	MC	10	▼	-56.5%	-13
	Other	ОТ	0		-100.0%	-2
	Total		104	▼	-25.7%	-36
	GRAND TOTAL		9,748	A	10.3%	+909

Category	Summary	Change	% Change	Absolute Change
Felony	365	▼	+0.6%	+2
Garnishment	1,021	A	+20.0%	+170
General Civil	2,129	▼	+37.2%	+577
Infraction/Civil Violation	3,424	A	-0.3%	-9
Involuntary Civil Commitments	0	▼	-100.0%	-2

^{*} Compared to same time period as previous year

^{**} Case Type Categories are defined in the 2017 Virginia Judicial Workload Assessment

The data reported reflect the case management system. The case types reported may not necessitate judicial involvement.

CPSS - GCMS CASELOAD STATISTICS OF THE GENERAL DISTRICT COUR	CPSS -	- GCMS CASELO	AD STATISTICS	OF THE GENERAL	. DISTRICT COURTS
--	--------	---------------	---------------	----------------	-------------------

Spots	ylvania
District: 15	FIPS: 177

January	2025	thru April	ZUZO DISP	ositions (Compared to	o January 2	024 thru April	1 2024)

Landlord /Tenant	334	▼	-27.1%	-124
Misdemeanor	1,899	A	+17.4%	+281
Other	474	A	-0.8%	-4
Protective Orders	102	A	+21.4%	+18
GRAND TOTAL	9,748	A	10.3%	+909

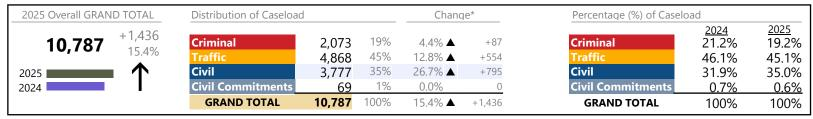
** Case Type Categories are defined in the 2017 Virginia Judicial Workload Assessment

5/12/2025 12:55:02PM

Stafford

January 2025 thru April 2025 Dispositions (Compared to January 2024 thru April 2024)

District: 15 FIPS: 179



Dispositions by Division & Code

Division	Case Type Description	Code	Summary	Change	% Change	Absolute Change
Criminal	Misdemeanor	M	1,227	A	+15.0%	+160
Criminal	Felony	F	476	▼	-19.9%	-118
	Capias	CA	261	A	+14.0%	+32
	Civil Violation	CV	57	A	+72.7%	+24
	Show Cause	SC	52	▼	-17.5%	-11
	Total	-	2,073	A	4.4%	+87
Traffic	Infraction	I	3,632	A	+12.5%	+404
Haine	Misdemeanor	M	1,140	A	+12.1%	+123
	Felony	F	40	A	+17.6%	+6
	Capias	CA	38	A	+72.7%	+16
	Civil Violation	CV	11	\leftrightarrow		-
	Show Cause	SC	6	A	+200.0%	+4
	Other	0	1	A	-	+1
	Total		4,868	A	12.8%	+554
Civil	Warrant in Debt	WD	1,838	A	+51.5%	+625
CIVII	Garnishment	GA	882	A	+18.2%	+136
	Unlawful Detainer	UD	407	▼	-14.5%	-69
	Admin License	AL	125	A	+42.0%	+37
	Other	OT	109	A	+25.3%	+22
	Show Cause	SC	100	A	+14.9%	+13
	Impoundment	IM	96	A	+17.1%	+14
	Interrogatory	IN	60	A	+100.0%	+30
	Preliminary Protective Order	PP	48	▼	-5.9%	-3
	Bond Forfeiture	BF	24	▼	-27.3%	-9
	Motion for Judgment	MJ	23	▼	-17.9%	-5
	Abstract	AJ	22	▼	-15.4%	-4
	Protective Order	PO	22	A	+37.5%	+6
	Detinue	DT	7	A	+75.0%	+3
	Tenants Assertion	TA	5	\Leftrightarrow		-
	Zoning Violation	ZO	5	A	+150.0%	+3
	Capias	CA	2	\leftrightarrow		-
	Counterclaim	CC	1	▼	-66.7%	-2
	Restricted Operators License	RL	1	\leftrightarrow		-
	Attachment	AT	0	▼	-100.0%	-1
	Overweight	OC	0		-100.0%	-1
	Total		3,777		26.7%	+795
Civil	Temporary Detention Order	TD	48	A	+29.7%	+11
Commitments	Emergency Custody Order	EC	21	▼	-34.4%	-11
	Total		69		0.0%	0
	GRAND TOTAL		10,787	A	15.4%	+1,436

Category	Summary	Change	% Change	Absolute Change
Felony	516	▼	-17.8%	-112
Garnishment	942	A	+21.4%	+166
General Civil	1,887	A	+48.7%	+618
Infraction/Civil Violation	3,701	A	+13.1%	+428

^{*} Compared to same time period as previous year

^{**} Case Type Categories are defined in the 2017 Virginia Judicial Workload Assessment

The data reported reflect the case management system. The case types reported may not necessitate judicial involvement.

CPSS - GCMS CASELOAD STATISTICS OF THE GENERAL DISTRICT COUR	CPSS -	- GCMS CASELO	AD STATISTICS	OF THE GENERAL	. DISTRICT COURTS
--	--------	---------------	---------------	----------------	-------------------

January 2025 thru April 2025 Dispositions (Compared to January 2024 thru April 2024)

Stafford
District: 15 FIPS: 179

Landlord /Tenant	412	▼	-14.3%	-69
Misdemeanor	2,373	A	+13.7%	+286
Other	886	A	+15.1%	+116
Protective Orders	70	A	+4.5%	+3
GRAND TOTAL	10,787	A	15.4%	+1,436

Westmoreland

January 2025 thru April 2025 Dispositions (Compared to January 2024 thru April 2024)

District: 15 FIPS: 193

2025 Overall GRAND	TOTAL	Distribution of Caseload	d		Change*		Percentage (%) of Caseload		
1,863	+336 22.0%	Criminal Traffic	210 1,211	11% 65%	8.2% ▲ 22.2% ▲	+16 +220	Criminal Traffic	<u>2024</u> 12.7% 64.9%	2025 11.3% 65.0%
2025	lack	Civil	423	23%	29.4% ▲	+96	Civil	21.4%	22.7%
2024		Civil Commitments	19	1%	26.7% ▲	+4	Civil Commitments	1.0%	1.0%
		GRAND TOTAL	1,863	100%	22.0% ▲	+336	GRAND TOTAL	100%	100%

Dispositions by Division & Code

Division	Case Type Description	Code	Summary	Change	% Change	Absolute Change
Criminal	Misdemeanor	M	126	A	+10.5%	+12
Criminal	Felony	F	53	▼	-14.5%	-9
	Capias	CA	19	A	+46.2%	+6
	Show Cause	SC	8	A	+166.7%	+5
	Civil Violation	CV	4	A	+100.0%	+2
	Total		210	A	8.2%	+16
Traffic	Infraction	I	975	A	+21.3%	+171
Irailic	Misdemeanor	M	201	A	+23.3%	+38
	Capias	CA	13	A	+62.5%	+5
	Show Cause	SC	10	A	+150.0%	+6
	Civil Violation	CV	7	A	+133.3%	+4
	Felony	F	5	▼	-44.4%	-4
	Total	-	1,211	A	22.2%	+220
Civil	Warrant in Debt	WD	255	A	+107.3%	+132
Civii	Garnishment	GA	81	A	+20.9%	+14
	Unlawful Detainer	UD	16	▼	-69.2%	-36
	Impoundment	IM	14	▼	-39.1%	-9
	Admin License	AL	12	▼	-29.4%	-5
	Other	OT	12	▼	-45.5%	-10
	Protective Order	PO	9	▼	-25.0%	-3
	Preliminary Protective Order	PP	8	A	+300.0%	+6
	Interrogatory	IN	5	A	+25.0%	+1
	Detinue	DT	4	A	+300.0%	+3
	Show Cause	SC	4	A	+100.0%	+2
	Abstract	AJ	2	A	+100.0%	+1
	Counterclaim	CC	1	A	-	+1
	Motion for Judgment	MJ	0	▼	-100.0%	-1
	Total		423	A	29.4%	+96
Civil	Temporary Detention Order	TD	13	▼	-7.1%	-1
Commitments	Emergency Custody Order	EC	5	A	+400.0%	+4
	Medical Emergency Temporary Detention Order	MT	1_		-	+1
	Total		19	A	26.7%	+4
	GRAND TOTAL		1,863	A	22.0%	+336

Category	Summary	Change	% Change	Absolute Change
Felony	58	▼	-18.3%	-13
Garnishment	86	A	+21.1%	+15
General Civil	263	A	+105.5%	+135
Infraction/Civil Violation	986	A	+21.9%	+177
Landlord /Tenant	16	▼	-69.2%	-36
Misdemeanor	327	A	+18.1%	+50
Other	110	A	+4.8%	+5
Protective Orders	17	A	+21.4%	+3
GRAND TOTAL	1,863	A	22.0%	+336

 $[\]ensuremath{^{*}}$ Compared to same time period as previous year

^{**} Case Type Categories are defined in the 2017 Virginia Judicial Workload Assessment

The data reported reflect the case management system. The case types reported may not necessitate judicial involvement.


Westmoreland
District: 15 FIPS: 193

January 2025 thru April 2025 Dispositions (Compared to January 2024 thru April 2024)

Albemarle

January 2025 thru April 2025 Dispositions (Compared to January 2024 thru April 2024)

District: 16 FIPS: 003



Dispositions by Division & Code

Division	Case Type Description	Code	Summary	Change	% Change	Absolute Change
Crimainal	Misdemeanor	M	469	A	+7.8%	+34
Criminal	Felony	F	180	A	+50.0%	+60
	Capias	CA	101	A	+8.6%	+8
	Show Cause	SC	72	▼	-1.4%	-1
	Civil Violation	CV	26	A	+73.3%	+11
	Total		848	A	15.2%	+112
Traffic	Infraction	I	2,419	\leftrightarrow		-
Hallic	Misdemeanor	M	703	A	+26.0%	+145
	Civil Violation	CV	37	A	+1,750.0%	+35
	Capias	CA	28	▼	-3.4%	-1
	Show Cause	SC	22	A	+4.8%	+1
	Felony	F	6	▼	-14.3%	-1
	Total		3,215	A	5.9%	+179
Civil	Warrant in Debt	WD	936	A	+20.3%	+158
Civii	Garnishment	GA	512	A	+2.8%	+14
	Unlawful Detainer	UD	255	▼	-45.5%	-213
	Detinue	DT	86	A	+79.2%	+38
	Other	OT	75	▼	-18.5%	-17
	Protective Order	PO	42	▼	-2.3%	-1
	Interrogatory	IN	37	A	+68.2%	+15
	Preliminary Protective Order	PP	34	▼	-5.6%	-2
	Abstract	AJ	16	A	+6.7%	+1
	Admin License	AL	15	▼	-46.4%	-13
	Show Cause	SC	15	▼	-11.8%	-2
	Motion for Judgment	MJ	13	A	+225.0%	+9
	Counterclaim	CC	9	A	+125.0%	+5
	Tenants Assertion	TA	3	A	+50.0%	+1
	Zoning Violation	ZO	3	▼	-25.0%	-1
	Bond Forfeiture	BF	2	A	+100.0%	+1
	Petition-Restore Arms	PR	1	\leftrightarrow		-
	Restricted Operators License	RL	1	A	-	+1
	Distress Seizure	DS	0	▼	-100.0%	-1
	Impoundment	IM	0	▼	-100.0%	-4
	Petition to Require Blood Test	BT	0		-100.0%	-1
	Total		2,055	▼	-0.6%	-12
Civil	Temporary Detention Order	TD	48	▼	-22.6%	-14
Commitments	Emergency Custody Order	EC	22	▼	-29.0%	-9
	Mental Commitment	MC	0	▼	-100.0%	-2
	Total		70	▼	-26.3%	-25
	GRAND TOTAL		6,188	A	4.3%	+254

Dispositions by Major Case Category**

Category	Summary	Change	% Change	Absolute Change
Felony	186	A	+46.5%	+59
Garnishment	549	A	+5.6%	+29
General Civil	1,055	A	+22.8%	+196
Infraction/Civil Violation	2,482	A	+1.9%	+46

^{*} Compared to same time period as previous year

^{**} Case Type Categories are defined in the 2017 Virginia Judicial Workload Assessment

The data reported reflect the case management system. The case types reported may not necessitate judicial involvement.

CPSS - GCMS CASELOAD STATISTICS OF THE GENERAL DISTRICT COURTS
--

January 2025 thru April 2025 Dispositions (Compared to January 2024 thru April 2024)

Al	bemarle
District: 16	FIPS: 003

Source: SCV-SQL-Information

Landlord /Tenant	258	A	-45.1%	-212
Misdemeanor	1,176	A	+18.0%	+179
Other	406	▼	-9.0%	-40
Protective Orders	76	▼	-3.8%	-3
GRAND TOTAL	6,188	A	4.3%	+254

5/12/2025 12:55:02PM

Charlottesville

FIPS: 540

District: 16

January 2025 thru April 2025 Dispositions (Compared to January 2024 thru April 2024)

2025 Overall GRAND TOTAL Distribution of Caseload Change* Percentage (%) of Caseload 2025 20.3% 2024 24.6% +369 20% Criminal -26 Criminal 554 -4.5% **T** 2,728 15.6% 43% 1,164 54.2% ▲ +409 32.0% 42.7% Civil Civil 705 26% -9.8% **▼** -77 33.1% 25.8% 2025 ■ **Civil Commitments** 11% 26.0% ▲ 2024 305 +63 **Civil Commitments** 10.3% 11.2% **GRAND TOTAL** 2,728 100% 15.6% ▲ +369 **GRAND TOTAL** 100% 100%

Dispositions by Division & Code

Division	Case Type Description	Code	Summary	Change	% Change	Absolute Change
Criminal	Misdemeanor	M	337	A	+3.1%	+10
Criminai	Felony	F	96	▼	-16.5%	-19
	Capias	CA	72	A	+1.4%	+1
	Show Cause	SC	40	▼	-31.0%	-18
	Civil Violation	CV	9	\leftrightarrow		-
	Total		554	▼	-4.5%	-26
Traffic	Infraction	I	918	A	+46.2%	+290
Hailic	Misdemeanor	M	225	A	+106.4%	+116
	Capias	CA	8	A	+33.3%	+2
	Show Cause	SC	8	▼	-27.3%	-3
	Felony	F	4	A	+300.0%	+3
	Civil Violation	CV	1	A	_	+1
	Total		1,164	A	54.2%	+409
Civil	Warrant in Debt	WD	310	A	+3.0%	+9
CIVII	Garnishment	GA	155	▼	-17.6%	-33
	Unlawful Detainer	UD	106	▼	-19.1%	-25
	Other	OT	60	▼	-23.1%	-18
	Protective Order	PO	23	▼	-4.2%	-1
	Preliminary Protective Order	PP	20	▼	-23.1%	-6
	Admin License	AL	9	▼	-10.0%	-1
	Impoundment	IM	6	A	+100.0%	+3
	Abstract	AJ	4	A	+100.0%	+2
	Interrogatory	IN	4	▼	-20.0%	-1
	Show Cause	SC	3	\leftrightarrow		-
	Counterclaim	CC	2	A	-	+2
	Detinue	DT	2	▼	-33.3%	-1
	Tenants Assertion	TA	1	\leftrightarrow		-
	Motion for Judgment	MJ	0	▼	-100.0%	-7
	Total		705	▼	-9.8%	-77
Civil	Mental Commitment	MC	135	A	+40.6%	+39
Commitments	Temporary Detention Order	TD	75	A	+15.4%	+10
Committeents	Emergency Custody Order	EC	49	\leftrightarrow		-
	Other	OT	45	A	+50.0%	+15
	Medical Emergency Temporary Detention Order	MT	1		-50.0%	-1
	Total		305	A	26.0%	+63
	GRAND TOTAL		2,728	A	15.6%	+369

Category	Summary	Change	% Change	Absolute Change
Felony	100	A	-13.8%	-16
Garnishment	159	▼	-17.6%	-34
General Civil	321	▼	-5.3%	-18
Infraction/Civil Violation	928	A	+45.7%	+291
Involuntary Civil Commitments	45	A	+50.0%	+15
Landlord /Tenant	107	▼	-18.9%	-25
Misdemeanor	562	A	+28.9%	+126

 $[\]ensuremath{^{*}}$ Compared to same time period as previous year

^{**} Case Type Categories are defined in the 2017 Virginia Judicial Workload Assessment

The data reported reflect the case management system. The case types reported may not necessitate judicial involvement.

CPSS - GCMS CASELOAD STATISTICS OF THE GENERAL DISTRICT COURT	CPSS - G	SCMS CA	ASELOAD	STATISTICS	OF THE GENER	RAL DISTRICT COURT
---	----------	---------	----------------	-------------------	--------------	--------------------

January 2025 thru April 2025 Dispositions (Compared to January 2024 thru April 2024)

Charlottesville District: 16 FIPS: 540

Other	463	A	+8.7%	+37
Protective Orders	43		-14.0%	-7
GRAND TOTAL	2,728	A	15.6%	+369

* Compared to same time period as previous year ** Case Type Categories are defined in the 2017 Virginia Judicial Workload Assessment

Culpeper

January 2025 thru April 2025 Dispositions (Compared to January 2024 thru April 2024)

District: 16 FIPS: 047



Dispositions by Division & Code

Division	Case Type Description	Code	Summary	Change	% Change	Absolute Change
Criminal	Misdemeanor	M	354	A	+10.6%	+34
Criminal	Felony	F	171	A	+23.9%	+33
	Capias	CA	45	▼	-8.2%	-4
	Show Cause	SC	35	▼	-44.4%	-28
	Civil Violation	CV	7	▼	-12.5%	-1
	Total		612	A	5.9%	+34
Traffic	Infraction	I	1,981	A	+30.3%	+461
Hanne	Misdemeanor	M	720	▼	-1.6%	-12
	Capias	CA	72	A	+26.3%	+15
	Show Cause	SC	56	▼	-39.1%	-36
	Civil Violation	CV	11	A	+83.3%	+5
	Felony	F	11	▼	-26.7%	-4
	Restricted Operators License	RL	2	A	-	+2
	Total		2,853	A	17.8%	+431
Civil	Warrant in Debt	WD	512	A	+11.5%	+53
	Garnishment	GA	362	A	+30.2%	+84
	Unlawful Detainer	UD	96	▼	-24.4%	-31
	Other	ОТ	34	▼	+13.3%	+4
	Admin License	AL	25	▼	-7.4%	-2
	Impoundment	IM	22	▼	-21.4%	-6
	Interrogatory	IN	16	A	+33.3%	+4
	Detinue	DT	14	\leftrightarrow		-
	Preliminary Protective Order	PP	14	A	+40.0%	+4
	Show Cause	SC	14	A	+27.3%	+3
	Protective Order	PO	13	▼	-23.5%	-4
	Abstract	AJ	11	A	+10.0%	+1
	Bond Forfeiture	BF	5	▼	-28.6%	-2
	Motion for Judgment	MJ	2	▼	-50.0%	-2
	Counterclaim	CC	1		-	+1
	Tenants Assertion	TA	1	A	-	+1
	Overweight	OC	0	▼	-100.0%	-1
	Petition-Restore Arms	PR	0	▼	-100.0%	-1
	Total		1,142	A	10.2%	+106
Civil	Temporary Detention Order	TD	16	▼	-48.4%	-15
Commitments	Emergency Custody Order	EC	9	A	+12.5%	+1
Commitments	Total		25	▼	-35.9%	-14
	GRAND TOTAL		4,632	A	13.7%	+557

Dispositions by Major Case Category**

Category	Summary	Change	% Change	Absolute Change
Felony	182	▼	+19.0%	+29
Garnishment	378	A	+30.3%	+88
General Civil	533	▼	+9.7%	+47
Infraction/Civil Violation	1,999	A	+30.2%	+464
Landlord /Tenant	97	A	-23.6%	-30
Misdemeanor	1,076	A	+2.3%	+24

 $[\]ensuremath{^{*}}$ Compared to same time period as previous year

The data reported reflect the case management system. The case types reported may not necessitate judicial involvement.

^{**} Case Type Categories are defined in the 2017 Virginia Judicial Workload Assessment

January 2025 thru April 2025 Dispositions (Compared to January 2024 thru April 2024)

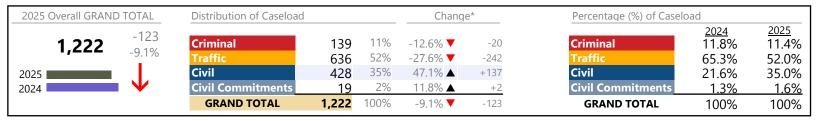
CulpeperDistrict: 16 FIPS: 047

GRAND TOTAL	4,632		13.7%	+557
Protective Orders	27	A		0
Other	340	A	-16.0%	-65
Ott	2.40		4.000/	

Fluvanna

January 2025 thru April 2025 Dispositions (Compared to January 2024 thru April 2024)

District: 16 FIPS: 065



Dispositions by Division & Code

Division	Case Type Description	Code	Summary	Change	% Change	Absolute Change
Criminal	Misdemeanor	M	70	▼	-18.6%	-16
Criminai	Felony	F	29	▼	-35.6%	-16
	Capias	CA	19	A	+137.5%	+11
	Show Cause	SC	16	▼	-5.9%	-1
	Civil Violation	CV	4	A	+33.3%	+1
	Restricted Operators License	RL	1	A	-	+1
	Total		139	▼	-12.6%	-20
Traffic	Infraction	I	455	▼	-34.0%	-234
Hallic	Misdemeanor	M	133	▼	-12.5%	-19
	Capias	CA	22	A	+175.0%	+14
	Show Cause	SC	19	▼	-29.6%	-8
	Other	0	5	A	-	+5
	Civil Violation	CV	1	A	-	+1
	Felony	F	1	▼	-50.0%	-1
	Total		636	▼	-27.6%	-242
Civil	Warrant in Debt	WD	231	A	+63.8%	+90
CIVII	Garnishment	GA	121	A	+55.1%	+43
	Impoundment	IM	17	▼	-29.2%	-7
	Other	ОТ	12	A	+20.0%	+2
	Preliminary Protective Order	PP	11	▼	-21.4%	-3
	Unlawful Detainer	UD	11	A	+83.3%	+5
	Protective Order	PO	7	A	+133.3%	+4
	Show Cause	SC	5	A	+25.0%	+1
	Admin License	AL	4	A	+33.3%	+1
	Detinue	DT	4	A	+100.0%	+2
	Interrogatory	IN	3	▼	-25.0%	-1
	Abstract	AJ	1	A	-	+1
	Petition-Restore Arms	PR	1	\Leftrightarrow		-
	Motion for Judgment	MJ	0	▼	-100.0%	-1
	Total		428	A	47.1%	+137
Civil	Temporary Detention Order	TD	15	A	+87.5%	+7
Commitments	Emergency Custody Order	EC	2	▼	-33.3%	-1
Commitments	Medical Emergency Temporary Detention Order	MT	1	A	-	+1
	Mental Commitment	MC	1	▼	-83.3%	-5
	Total		19	A	11.8%	+2
	GRAND TOTAL		1,222	▼	-9.1%	-123

Category	Summary	Change	% Change	Absolute Change
Felony	30	▼	-36.2%	-17
Garnishment	124	A	+51.2%	+42
General Civil	242	A	+65.8%	+96
Infraction/Civil Violation	465	A	-32.8%	-227
Landlord /Tenant	11	A	+83.3%	+5
Misdemeanor	204	A	-14.3%	-34
Other	128	A	+9.4%	+11

^{*} Compared to same time period as previous year

^{**} Case Type Categories are defined in the 2017 Virginia Judicial Workload Assessment

The data reported reflect the case management system. The case types reported may not necessitate judicial involvement.

CPSS - GCMS CASELOAD STATISTICS OF THE GENERAL DISTRICT COURTS January 2025 thru April 2025 Dispositions (Compared to January 2024 thru April 2024)

District: 16 FIPS: 065

Fluvanna

Protective Orders 18 +5.9% 1,222 **GRAND TOTAL** -9.1%

GoochlandDistrict: 16 FIPS: 075

January 2025 thru April 2025 Dispositions (Compared to January 2024 thru April 2024)

2025 Overall GRAND TOTAL	Distribution of Caseload Change*		e*	Percentage (%) of Caselo				
2,175 -73 -3.2%	Criminal Traffic Civil	138 1,731 298	6% 80% 14%	-10.4% ▼ -5.3% ▼ 14.6% ▲	-16 -97 +38	Criminal Traffic Civil	2024 6.9% 81.3% 11.6%	2025 6.3% 79.6% 13.7%
2025	Civil Commitments GRAND TOTAL	2,175	0%	33.3% ▲	+2	Civil Commitments GRAND TOTAL	0.3% 100%	0.4% 100%

Dispositions by Division & Code

Division	Case Type Description	Code	Summary	Change	% Change	Absolute Change
Criminal	Misdemeanor	M	80	▼	-23.8%	-25
Criminal	Felony	F	32	A	+18.5%	+5
	Show Cause	SC	12	A	+100.0%	+6
	Capias	CA	7	A	+250.0%	+5
	Civil Violation	CV	7	▼	-50.0%	-7
	Total		138	▼	-10.4%	-16
Traffic	Infraction	I	1,389	▼	-5.3%	-78
Haine	Misdemeanor	M	338	▼	-4.0%	-14
	Felony	F	4	A	+300.0%	+3
	Capias	CA	0	▼	-100.0%	-3
	Civil Violation	CV	0	▼	-100.0%	-2
	Other	0	0	▼	-100.0%	-1
	Show Cause	SC	0	▼	-100.0%	-2
	Total		1,731	▼	-5.3%	-97
Civil	Warrant in Debt	WD	168	A	+42.4%	+50
Civii	Garnishment	GA	58	A	+7.4%	+4
	Unlawful Detainer	UD	20	▼	-9.1%	-2
	Admin License	AL	17	▼	-43.3%	-13
	Other	ОТ	11	A	+22.2%	+2
	Impoundment	IM	6	▼	-33.3%	-3
	Interrogatory	IN	5	A	+400.0%	+4
	Detinue	DT	4	A	+300.0%	+3
	Preliminary Protective Order	PP	3	A	-	+3
	Motion for Judgment	MJ	2	▼	-71.4%	-5
	Protective Order	PO	2	A	-	+2
	Show Cause	SC	1	▼	-75.0%	-3
	Tenants Assertion	TA	1	<u> </u>	-	+1
	Abstract	AJ	0	▼	-100.0%	-1
	Overweight	ОС	0	•	-100.0%	-4
	Total		298	A	14.6%	+38
Civil	Mental Commitment	MC	4	A	-	+4
Commitments	Emergency Custody Order	EC	3	▼	-25.0%	-1
	Temporary Detention Order	TD	1_	▼	-50.0%	-1
	Total		8	A	33.3%	+2

Category	Summary	Change	% Change	Absolute Change
Felony	36	A	+28.6%	+8
Garnishment	63	A	+14.5%	+8
General Civil	177	A	+35.1%	+46
Infraction/Civil Violation	1,396	▼	-6.2%	-92
Landlord /Tenant	21	A	-4.5%	-1
Misdemeanor	418	▼	-8.5%	-39
Other	59	_	-11.9%	-8
Protective Orders	5	A	-	+5

^{*} Compared to same time period as previous year

^{**} Case Type Categories are defined in the 2017 Virginia Judicial Workload Assessment

The data reported reflect the case management system. The case types reported may not necessitate judicial involvement.

Goochland District: 16 FIPS: 075

January 2025 thru April 2025 Dispositions (Compared to January 2024 thru April 2024)

2,175 -3.2% -73 **GRAND TOTAL**

* Compared to same time period as previous year ** Case Type Categories are defined in the 2017 Virginia Judicial Workload Assessment

January 2025 thru April 2025 Dispositions (Compared to January 2024 thru April 2024)

GreeneDistrict: 16 FIPS: 079

2025 Overall GRAND TOTAL Distribution of Caseload Change* Percentage (%) of Caseload 2024 6.7% 2025 -948 12% 12.2% +19 Criminal Criminal 184 11.5% ▲ 1,508 -38.6% 64% -997 959 -51.0% **▼** 79.6% 63.6% Civil Civil 340 23% 5.6% ▲ +18 13.1% 22.5% 2025 **Civil Commitments** 2% 92.3% 🛦 2024 25 +12 **Civil Commitments** 0.5% 1.7% **GRAND TOTAL** 1,508 100% -38.6% **T** -948 **GRAND TOTAL** 100% 100%

Dispositions by Division & Code

Division	Case Type Description	Code	Summary	Change	% Change	Absolute Change
Criminal	Misdemeanor	M	112	A	+23.1%	+21
Criminal	Felony	F	26	▼	-36.6%	-15
	Civil Violation	CV	23	A	+155.6%	+14
	Show Cause	SC	12	A	+20.0%	+2
	Capias	CA	11	▼	-15.4%	-2
	Restricted Operators License	RL	0	▼	-100.0%	-1
	Total		184	A	11.5%	+19
Traffic	Infraction	I	794	▼	-54.0%	-933
Haine	Misdemeanor	M	157	▼	-30.2%	-68
	Felony	F	4	A	+33.3%	+1
	Capias	CA	2	A	-	+2
	Show Cause	SC	2		+100.0%	+1
	Total		959	▼	-51.0%	-997
Civil	Warrant in Debt	WD	147		+13.1%	+17
CIVII	Garnishment	GA	98	A	+10.1%	+9
	Other	ОТ	20	A	+53.8%	+7
	Admin License	AL	19	A	+11.8%	+2
	Unlawful Detainer	UD	18	▼	-37.9%	-11
	Preliminary Protective Order	PP	14	A	+75.0%	+6
	Protective Order	PO	8	▼	-27.3%	-3
	Impoundment	IM	6	▼	-25.0%	-2
	Show Cause	SC	4	▼	-55.6%	-5
	Abstract	AJ	3	▼	-25.0%	-1
	Interrogatory	IN	3	▼	-25.0%	-1
	Total		340	A	5.6%	+18
Civil	Temporary Detention Order	TD	16	A	+77.8%	+7
Commitments	Emergency Custody Order	EC	9	A	+125.0%	+5
Commitments	Total		25	A	92.3%	+12
	GRAND TOTAL		1,508	▼	-38.6%	-948

Dispositions by Major Case Category**

Category	Summary	Change	% Change	Absolute Change
Felony	30	▼	-31.8%	-14
Garnishment	101	▼	+8.6%	+8
General Civil	152	A	+13.4%	+18
Infraction/Civil Violation	817	A	-52.9%	-919
Landlord /Tenant	18	▼	-37.9%	-11
Misdemeanor	269	▼	-15.1%	-48
Other	99	A	+17.9%	+15
Protective Orders	22	A	+15.8%	+3
GRAND TOTAL	1,508	▼	-38.6%	-948

The data reported reflect the case management system. The case types reported may not necessitate judicial involvement.

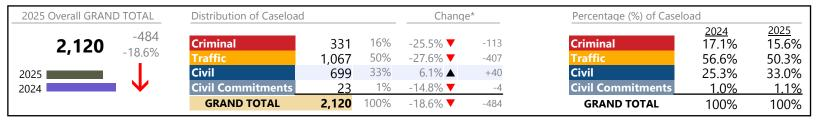
^{*} Compared to same time period as previous year

^{**} Case Type Categories are defined in the 2017 Virginia Judicial Workload Assessment

January 2025 thru April 2025 Dispositions (Compared to January 2024 thru April 2024)

Louisa

District: 16 FIPS: 109



Dispositions by Division & Code

Division	Case Type Description	Code	Summary	Change	% Change	Absolute Change
Cuincinal	Misdemeanor	M	183	▼	-29.6%	-77
Criminal	Felony	F	90	▼	-17.4%	-19
	Capias	CA	31	▼	-13.9%	-5
	Show Cause	SC	21	A	+5.0%	+1
	Civil Violation	CV	6	▼	-68.4%	-13
	Total		331	▼	-25.5%	-113
Traffic	Infraction	I	831	▼	-30.8%	-369
Hailic	Misdemeanor	M	224	▼	-15.2%	-40
	Felony	F	5	A	+66.7%	+2
	Capias	CA	4	\leftrightarrow		-
	Show Cause	SC	2	▼	-33.3%	-1
	Civil Violation	CV	1		_	+1
	Total		1,067	▼	-27.6%	-407
Civil	Warrant in Debt	WD	364	A	+22.1%	+66
CIVII	Garnishment	GA	185	A	+14.2%	+23
	Unlawful Detainer	UD	33	▼	-41.1%	-23
	Other	OT	29	▼	+7.4%	+2
	Impoundment	IM	25	▼	-59.7%	-37
	Admin License	AL	23	A	+9.5%	+2
	Preliminary Protective Order	PP	15	A	+50.0%	+5
	Show Cause	SC	6	A	+50.0%	+2
	Interrogatory	IN	5	A	+400.0%	+4
	Abstract	AJ	4	▼	-20.0%	-1
	Detinue	DT	4	A	+100.0%	+2
	Motion for Judgment	MJ	3	A	+50.0%	+1
	Protective Order	PO	3	↔	100.00/	
	Counterclaim	CC	0		-100.0%	-5
	Tenants Assertion	TA	0	▼	-100.0%	-1
	Total		699	A .	6.1%	+40
Civil	Temporary Detention Order	TD	20	▼	-16.7%	-4
Commitments	Emergency Custody Order	EC	3	\leftrightarrow		
	Total		23	▼	-14.8%	-4
	GRAND TOTAL		2,120	▼	-18.6%	-484

Category	Summary	Change	% Change	Absolute Change
Felony	95	A	-15.2%	-17
Garnishment	190	A	+16.6%	+27
General Civil	374	A	+20.6%	+64
Infraction/Civil Violation	838	A	-31.3%	-381
Landlord /Tenant	33	▼	-42.1%	-24
Misdemeanor	407	▼	-22.3%	-117
Other	165	▼	-19.9%	-41
Protective Orders	18	A	+38.5%	+5
GRAND TOTAL	2,120	▼	-18.6%	-484

 $[\]ensuremath{^{*}}$ Compared to same time period as previous year

^{**} Case Type Categories are defined in the 2017 Virginia Judicial Workload Assessment

The data reported reflect the case management system. The case types reported may not necessitate judicial involvement.

January 2025 thru April 2025 Dispositions (Compared to January 2024 thru April 2024)

Louisa
District: 16 FIPS: 109

Madison

FIPS: 113

District: 16

January 2025 thru April 2025 Dispositions (Compared to January 2024 thru April 2024)

2025 Overall GRAND TOTAL Distribution of Caseload Change* Percentage (%) of Caseload 2025 <u>2024</u> 10% 10.2% Criminal 82.1% 🔺 +55 Criminal 122 4.4% -22.1% 79% 940 -31.6% **T** -434 89.5% 78.6% Civil Civil 134 11% 44.1% 🛦 +41 6.1% 11.2% 2025 ■ **Civil Commitments** 0% -100.0% **▼** 2024 **Civil Commitments** 0.1% 0.0% 0 **GRAND TOTAL** 1,196 100% -22.1% **T** -339 **GRAND TOTAL** 100% 100%

Dispositions by Division & Code

Division	Case Type Description	Code	Summary	Change	% Change	Absolute Change
Criminal	Misdemeanor	M	62	A	+47.6%	+20
Criminal	Felony	F	31	A	+138.5%	+18
	Show Cause	SC	15	A	+275.0%	+11
	Capias	CA	10	A	+900.0%	+9
	Civil Violation	CV	4	▼	-42.9%	-3
	Total		122	A	82.1%	+55
Traffic	Infraction	I	739	▼	-35.8%	-412
Haine	Misdemeanor	M	181	▼	-9.5%	-19
	Capias	CA	13	A	+18.2%	+2
	Show Cause	SC	5	▼	-44.4%	-4
	Civil Violation	CV	1	\leftrightarrow		-
	Felony	F	1	A	-	+1
	Restricted Operators License	RL	0	▼	-100.0%	-2
	Total		940	▼	-31.6%	-434
Civil	Warrant in Debt	WD	73	A	+58.7%	+27
CIVII	Garnishment	GA	33	A	+32.0%	+8
	Unlawful Detainer	UD	6	A	+50.0%	+2
	Admin License	AL	5	A	-	+5
	Protective Order	PO	5	A	+66.7%	+2
	Other	OT	4	A	+300.0%	+3
	Preliminary Protective Order	PP	4	▼	-55.6%	-5
	Abstract	AJ	2	A	-	+2
	Impoundment	IM	1	\Leftrightarrow		-
	Interrogatory	IN	1	A	-	+1
	Counterclaim	CC	0	▼	-100.0%	-2
	Detinue	DT	0	▼	-100.0%	-1
	Overweight	OC	0	▼	-100.0%	-1
	Total		134	A	44.1%	+41
Civil	Temporary Detention Order	TD	0	▼	-100.0%	-1
ommitments	Total		0	▼	-100.0%	-1
	GRAND TOTAL		1,196	▼	-22.1%	-339

Category	Summary	Change	% Change	Absolute Change
Felony	32	A	+146.2%	+19
Garnishment	34	A	+36.0%	+9
General Civil	73	▼	+52.1%	+25
Infraction/Civil Violation	744	▼	-35.9%	-416
Landlord /Tenant	6	A	+50.0%	+2
Misdemeanor	243	▼	-0.4%	-1
Other	55	A	+89.7%	+26
Protective Orders	9	A	-25.0%	-3
GRAND TOTAL	1,196	▼	-22.1%	-339

^{*} Compared to same time period as previous year

^{**} Case Type Categories are defined in the 2017 Virginia Judicial Workload Assessment

The data reported reflect the case management system. The case types reported may not necessitate judicial involvement.

January 2025 thru April 2025 Dispositions (Compared to January 2024 thru April 2024)

Orange
District: 16 FIPS: 137

2025 Overall GRAND TOTAL Distribution of Caseload Percentage (%) of Caseload Change* 2024 11.0% 2025 7.0% 7% Criminal -68 Criminal 275 -19.8% **T** 25.7% 2,756 70% +851 70.4% 44.7% 61.2% Civil Civil 22% 849 2.0% 🛦 +17 26.7% 21.7% **Civil Commitments** 1% 2024 3.1% ▲ **Civil Commitments** 1.0% 0.8% 33 +1 **GRAND TOTAL** 3,913 100% +801 25.7% ▲ **GRAND TOTAL** 100% 100%

Dispositions by Division & Code

Division	Case Type Description	Code	Summary	Change	% Change	Absolute Change
	Misdemeanor		-	Change	-35.8%	
Criminal	Felony	M F	131 82	× ×	-35.0% -4.7%	-73 -4
	Capias	CA	24	×	+50.0%	+8
	Show Cause	SC	24	▲	+30.076	+0
	Civil Violation	CV	14	<u> </u>	+7.7%	+1
	Total	CV	275	-	-19.8%	-68
	Infraction	I	2,219	A	+57.7%	+812
Traffic	Misdemeanor	M	389	_	+7.2%	+26
	Other	0	133	_	+11.8%	+14
	Capias	CA	6	\leftrightarrow	111070	_
	Felony	F	6	A	+20.0%	+1
	Show Cause	SC	3	_	-40.0%	-2
	Total		2,756	A	44.7%	+851
Civil	Warrant in Debt	WD	489	A	+11.9%	+52
CIVII	Garnishment	GA	214	A	+25.1%	+43
	Unlawful Detainer	UD	37	▼	-51.3%	-39
	Detinue	DT	34	A	+25.9%	+7
	Other	ОТ	17	▼	-34.6%	-9
	Admin License	AL	13	▼	-31.6%	-6
	Impoundment	IM	12	▼	-36.8%	-7
	Show Cause	SC	8	A	+14.3%	+1
	Interrogatory	IN	7	▼	-36.4%	-4
	Preliminary Protective Order	PP	6	▼	-68.4%	-13
	Abstract	AJ	4	A	+100.0%	+2
	Motion for Judgment	MJ	3	▼	-25.0%	-1
	Protective Order	PO	3	▼	-72.7%	-8
	Counterclaim	CC	1	▼	-50.0%	-1
	Restricted Operators License	RL	1	A	-	+1
	Capias	CA	0		-100.0%	-1
	Total		849	A	2.0%	+17
Civil	Temporary Detention Order	TD	22	▼	-29.0%	-9
Commitments	Emergency Custody Order	EC	11	A	+1,000.0%	+10
	Total		33	A	3.1%	+1
	GRAND TOTAL		3,913	A	25.7%	+801

Dispositions by Major Case Category**

Category	Summary	Change	% Change	Absolute Change
Felony	88	A	-3.3%	-3
Garnishment	221	▼	+21.4%	+39
General Civil	526	A	+12.4%	+58
Infraction/Civil Violation	2,366	A	+53.7%	+827
Landlord /Tenant	37	▼	-51.3%	-39
Misdemeanor	521	A	-8.1%	-46
Other	145	A	-8.8%	-14
Protective Orders	9	▼	-70.0%	-21

 $[\]ensuremath{^{*}}$ Compared to same time period as previous year

The data reported reflect the case management system. The case types reported may not necessitate judicial involvement.

^{**} Case Type Categories are defined in the 2017 Virginia Judicial Workload Assessment

January 2025 thru April 2025 Dispositions (Compared to January 2024 thru April 2024)

Orange
District: 16 FIPS: 137

GRAND TOTAL 3,913 ▲ 25.7% +801

5/12/2025 12:55:02PM

ArlingtonDistrict: 17 FIPS: 013

January 2025 thru April 2025 Dispositions (Compared to January 2024 thru April 2024)

2025 Overall GRAND TOTAL Distribution of Caseload Change* Percentage (%) of Caseload 2024 20.1% 2025 +3,350 17% 17.5% 8.7% 🔺 Criminal 2,915 +233 Criminal 16,667 61% 60.9% 10,152 32.4% ▲ +2,487 57.6% Civil Civil 3,388 20% 23.5% +644 20.6% 20.3% **Civil Commitments** 1% -6.2% **▼** -14 **Civil Commitments** 1.7% 1.3% 2024 212 **GRAND TOTAL** 16,667 100% 25.2% ▲ +3,350 **GRAND TOTAL** 100% 100%

Dispositions by Division & Code

Division	Case Type Description	Code	Summary	Change	% Change	Absolute Change
Criminal	Misdemeanor	M	1,639	A	+27.1%	+349
Criminai	Felony	F	697	▼	-9.4%	-72
	Capias	CA	344	A	+19.0%	+55
	Civil Violation	CV	180	▼	-35.5%	-99
	Show Cause	SC	55	\leftrightarrow		-
	Total		2,915	A	8.7%	+233
Traffic	Infraction	I	8,306	A	+35.5%	+2,176
Hailic	Misdemeanor	M	1,351	A	+17.2%	+198
	Other	0	290	A	+36.8%	+78
	Capias	CA	80	A	+25.0%	+16
	Show Cause	SC	49	A	+28.9%	+11
	Civil Violation	CV	40	\leftrightarrow		-
	Felony	F	36	A	+28.6%	+8
	Total		10,152	A	32.4%	+2,487
Civil	Warrant in Debt	WD	1,127	A	+44.9%	+349
CIVII	Unlawful Detainer	UD	1,057	A	+7.1%	+70
	Motion for Judgment	MJ	409	A	+53.2%	+142
	Garnishment	GA	400	▼	-2.4%	-10
	Admin License	AL	141	A	+27.0%	+30
	Preliminary Protective Order	PP	94	A	+91.8%	+45
	Protective Order	PO	45	A	+12.5%	+5
	Other	OT	30	\blacksquare		-
	Interrogatory	IN	27	A	+107.7%	+14
	Show Cause	SC	22	A	+37.5%	+6
	Impoundment	IM	10	▼	-37.5%	-6
	Counterclaim	CC	8	A	+33.3%	+2
	Bond Forfeiture	BF	5	▼	-28.6%	-2
	Capias	CA	4	A	+300.0%	+3
	Tenants Assertion	TA	4	▼	-20.0%	-1
	Detinue	DT	2	▼	-33.3%	-1
	Petition-Restore Arms	PR	2	▼	-50.0%	-2
	Overweight	OC	11	A	-	+1
	Restricted Operators License	RL	0	▼	-100.0%	-1
	Total		3,388	A	23.5%	+644
Civil	Mental Commitment	MC	104	▼	-18.8%	-24
Commitments	Temporary Detention Order	TD	42	A	+20.0%	+7
Communication	Emergency Custody Order	EC	31	A	+14.8%	+4
	Other	OT	21	▼	-12.5%	-3
	Petition	PT	14	A	+27.3%	+3
	Medical Emergency Custody Order	ME	0		-100.0%	-1
	Total		212	▼	-6.2%	-14
	GRAND TOTAL		16,667	A	25.2%	+3,350

Category	Summary	Change	% Change	Absolute Change
Felony	733	A	-8.0%	-64
Garnishment	427	A	+0.9%	+4

 $[\]ensuremath{^{*}}$ Compared to same time period as previous year

^{**} Case Type Categories are defined in the 2017 Virginia Judicial Workload Assessment

The data reported reflect the case management system. The case types reported may not necessitate judicial involvement.

CPSS - GCMS CASELOAD STATISTICS OF THE GENERAL DISTRICT COUR	CPSS -	- GCMS CASELO	AD STATISTICS	OF THE GENERAL	. DISTRICT COURTS
--	--------	---------------	---------------	----------------	-------------------

January 2025 thru April 2025 Dispositions (Compared to January 2024 thru April 2024)

ArlingtonDistrict: 17 FIPS: 013


General Civil	1,543	▼	+45.4%	+482
Infraction/Civil Violation	8,817	A	+32.4%	+2,156
Involuntary Civil Commitments	35			0
Landlord /Tenant	1,061	▼	+7.0%	+69
Misdemeanor	2,990	▼	+22.3%	+546
Other	922	A	+13.1%	+107
Protective Orders	139	A	+56.2%	+50
GRAND TOTAL	16,667	A	25.2%	+3,350

^{*} Compared to same time period as previous year The data reported reflect the case management system. The case types reported may not necessitate judicial involvement.

 $^{^{\}star\star}$ Case Type Categories are defined in the 2017 Virginia Judicial Workload Assessment

Falls Church
District: 17 FIPS: 610

January 2025 thru April 2025 Dispositions (Compared to January 2024 thru April 2024)



Dispositions by Division & Code

Division	Case Type Description	Code	Summary	Change	% Change	Absolute Change
Criminal	Misdemeanor	M	43	▼	-35.8%	-24
Criminai	Capias	CA	20	A	+185.7%	+13
	Felony	F	5	▼	-44.4%	-4
	Civil Violation	CV	3	A	-	+3
	Show Cause	SC	3		-	+3
	Total		74	▼	-10.8%	-9
Traffic	Infraction	I	462	A	+4.5%	+20
Hailic	Misdemeanor	M	66	A	+10.0%	+6
	Other	0	35	A	+66.7%	+14
	Show Cause	SC	5	A	+66.7%	+2
	Capias	CA	4	A	+300.0%	+3
	Civil Violation	CV	2	\leftrightarrow		-
	Total		574	A	8.5%	+45
Civil	Warrant in Debt	WD	44	A	+46.7%	+14
CIVII	Unlawful Detainer	UD	26	▼	-46.9%	-23
	Garnishment	GA	18	A	+63.6%	+7
	Admin License	AL	3	▼	-40.0%	-2
	Interrogatory-Not	IC	1	A	-	+1
	Other	OT	1	\Leftrightarrow		-
	Preliminary Protective Order	PP	1	\Leftrightarrow		-
	Tenants Assertion	TA	1	\Leftrightarrow		-
	Counterclaim	CC	0	▼	-100.0%	-1
	Protective Order	РО	0	▼	-100.0%	-1
	Total		95	▼	-5.0%	-5
	GRAND TOTAL		743	A	4.4%	+31

Category	Summary	Change	% Change	Absolute Change
Felony	5	▼	-44.4%	-4
Garnishment	18	A	+63.6%	+7
General Civil	44	A	+46.7%	+14
Infraction/Civil Violation	502	A	+8.0%	+37
Landlord /Tenant	27	▼	-46.0%	-23
Misdemeanor	109	▼	-14.2%	-18
Other	37	A	+105.6%	+19
Protective Orders	1	▼	-50.0%	-1
GRAND TOTAL	743	A	4.4%	+31

^{*} Compared to same time period as previous year

^{**} Case Type Categories are defined in the 2017 Virginia Judicial Workload Assessment

Alexandria

FIPS: 510

District: 18

January 2025 thru April 2025 Dispositions (Compared to January 2024 thru April 2024)

2025 Overall GRAND TOTAL Distribution of Caseload Change* Percentage (%) of Caseload <u>2024</u> 19.5% 2025 +1,358 13% -296 13.3% -19.7% **T** Criminal Criminal 1,206 9,053 17.6% 46% 45.7% 4,141 42.2% ▲ +1,228 37.9% Civil Civil 3,418 38% 14.1% 🛦 +422 38.9% 37.8% 2025 ■ **Civil Commitments** 3% 2024 1.4% ▲ +4 **Civil Commitments** 3.7% 3.2% 288 **GRAND TOTAL** 9,053 100% 17.6% ▲ +1,358 **GRAND TOTAL** 100% 100%

Dispositions by Division & Code

Division	Case Type Description	Code	Summary	Change	% Change	Absolute Change
Crimainal	Misdemeanor	M	798	▼	-12.8%	-117
Criminal	Felony	F	232	▼	-43.3%	-177
	Capias	CA	114	A	+9.6%	+10
	Show Cause	SC	53	A	+3.9%	+2
	Civil Violation	CV	9	▼	-60.9%	-14
	Total		1,206	▼	-19.7%	-296
Traffic	Infraction	I	3,268	A	+58.1%	+1,201
Hairic	Misdemeanor	M	605	A	+25.3%	+122
	Other	0	191	▼	-35.9%	-107
	Show Cause	SC	28	A	+64.7%	+11
	Felony	F	20	A	+11.1%	+2
	Capias	CA	15	A	+36.4%	+4
	Civil Violation	CV	14	▼	-26.3%	-5
	Total		4,141	A	42.2%	+1,228
Civil	Unlawful Detainer	UD	1,555	▼	-1.3%	-20
CIVII	Warrant in Debt	WD	1,136	A	+43.8%	+346
	Garnishment	GA	439	A	+44.4%	+135
	Other	OT	87	▼	-10.3%	-10
	Protective Order	PO	69	\leftrightarrow		-
	Preliminary Protective Order	PP	52	▼	-20.0%	-13
	Bond Forfeiture	BF	33	A	+6.5%	+2
	Interrogatory	IN	12	▼	-42.9%	-9
	Admin License	AL	9	▼	-25.0%	-3
	Counterclaim	CC	8	A	+14.3%	+1
	Motion for Judgment	MJ	6	▼	-40.0%	-4
	Tenants Assertion	TA	5	▼	-28.6%	-2
	Abstract	AJ	3	▼	-40.0%	-2
	Detinue	DT	2	▼	-33.3%	-1
	Impoundment	IM	1	A	-	+1
	Restricted Operators License	RL	1			+1
	Total		3,418	A	14.1%	+422
Civil	Temporary Detention Order	TD	130	A	+2.4%	+3
Commitment	Mental Commitment	MC	90	▼	-6.3%	-6
	Emergency Custody Order	EC	49	A	+36.1%	+13
	Petition	PT	12	▼	-20.0%	-3
	Other	OT	7	▼	-30.0%	-3
	Total		288	A	1.4%	+4
	GRAND TOTAL		9,053	A	17.6%	+1,358

Category	Summary	Change	% Change	Absolute Change
Felony	252	▼	-41.0%	-175
Garnishment	451	A	+38.8%	+126
General Civil	1,147	▼	+42.1%	+340
Infraction/Civil Violation	3,482	▼	+44.7%	+1,075
Involuntary Civil Commitments	19	▼	-24.0%	-6
Landlord /Tenant	1,560	▼	-1.4%	-22

^{*} Compared to same time period as previous year

^{**} Case Type Categories are defined in the 2017 Virginia Judicial Workload Assessment

The data reported reflect the case management system. The case types reported may not necessitate judicial involvement.

CPSS - GCMS CASELOAD STATISTICS OF THE GENERAL DISTRICT COUR	CPSS -	- GCMS CASELO	AD STATISTICS	OF THE GENERAL	. DISTRICT COURTS
--	--------	---------------	---------------	----------------	-------------------

January 2025 thru April 2025 Dispositions (Compared to January 2024 thru April 2024)

Ale	xandria
District: 18	FIPS: 510

Other	617	A	+4.6%	+27
Protective Orders GRAND TOTAL	9,053		-9.7% 17.6%	-13 +1,358

5/12/2025 12:55:02PM

^{*} Compared to same time period as previous year The data reported reflect the case management system. The case types reported may not necessitate judicial involvement.

 $^{^{\}star\star}$ Case Type Categories are defined in the 2017 Virginia Judicial Workload Assessment

January 2025 thru April 2025 Dispositions (Compared to January 2024 thru April 2024)

Fairfax
District: 19 FIPS: 059

2025 Overall GRAND TOTAL Distribution of Caseload Percentage (%) of Caseload Change* 2024 12.3% 2025 +2,815 13.0% Criminal 13% 10.4% 🔺 +911 Criminal 9,712 74,605 3.9% 67% 69.7% 50,277 0.4% +224 67.4% Civil Civil 13,177 18% 14.3% ▲ +1,651 16.1% 17.7% Civil Commitments 2% 2024 1,439 2.1% 🔺 +29 **Civil Commitments** 2.0% 1.9% +2,815 **GRAND TOTAL** 74,605 100% 3.9% ▲ **GRAND TOTAL** 100% 100%

Dispositions by Division & Code

Forfeiture on for Judgment g Violation undment terclaim ots Assertion act ue veight s Party Claim on-Restore Arms claim Total al Commitment orary Detention Order gency Custody Order Total Total	MJ ZO IM CC TA AJ DT OC CA TH PR CR MC TD EC OT MT PT	68 65 48 40 37 24 12 7 5 2 1 0 13,177 652 576 115 58 26 12 1,439	A A A A A A A	+17.2% +18.2% +14.3% +8.1% +184.6% -29.4% -42.9% -73.1% +25.0% +100.0% -75.0% -100.0% 14.3% +5.8% +8.5% +20.8% +136.4% +200.0% 2.1%	+10 +10 +6 +3 +24 -10 -9 -19 +1 +1 +3 -41 +36 -49 +9 +10 +15 +8 +29
on for Judgment g Violation undment terclaim this Assertion act ue veight s Party Claim on-Restore Arms claim Total al Commitment orary Detention Order gency Custody Order	MJ ZO IM CC TA AJ DT OC CA TH PR CR MC TD EC OT MT	68 65 48 40 37 24 12 7 5 2 1 0 13,177 652 576 115 58 26	A A V V A A A A A A A A A A A A A A A A	+17.2% +18.2% +14.3% +8.1% +184.6% -29.4% -42.9% -73.1% +25.0% +100.0% -75.0% -100.0% 14.3% +5.8% +8.5% +20.8% +136.4%	+10 +6 +3 +24 -10 -9 -19 +1 +1 -3 -1 +1,651 +36 -49 +9 +10 +15
on for Judgment g Violation undment terclaim this Assertion eact use veight s Party Claim on-Restore Arms claim Total al Commitment orary Detention Order gency Custody Order	MJ ZO IM CC TA AJ DT OC CA TH PR CR MC TD EC	68 65 48 40 37 24 12 7 5 2 1 0 13,177 652 576 115 58	A A V V A A A V A	+17.2% +18.2% +14.3% +8.1% +184.6% -29.4% -42.9% -73.1% +25.0% +100.0% -75.0% -100.0% 14.3% +5.8% -7.8% +8.5% +20.8%	+10 +6 +3 +24 -10 -9 -19 +1 +1 -3 -1 +1,651 +36 -49 +9
on for Judgment g Violation undment terclaim this Assertion act ue veight s Party Claim on-Restore Arms claim Total al Commitment orary Detention Order gency Custody Order	MJ ZO IM CC TA AJ DT OC CA TH PR CR	68 65 48 40 37 24 12 7 5 2 1 0 13,177 652 576 115	A A V V A A A V A	+17.2% +18.2% +14.3% +8.1% +184.6% -29.4% -42.9% -73.1% +25.0% +100.0% -75.0% -100.0% 14.3% +5.8% +8.5%	+10 +6 +3 +24 -10 -9 -19 +1 +1 -3 -1 +1,651 +36 -49 +9
on for Judgment g Violation undment terclaim tes Assertion act ue veight s Party Claim on-Restore Arms claim Total al Commitment orary Detention Order	MJ ZO IM CC TA AJ DT OC CA TH PR CR	68 65 48 40 37 24 12 7 5 2 1 0 13,177 652 576	A A A V V V A A A V V V A A A V V V A A A V V V V A A A V V V V A A A V V V V V A A A V	+17.2% +18.2% +14.3% +8.1% +184.6% -29.4% -42.9% -73.1% +25.0% +100.0% -75.0% -100.0% 14.3% +5.8% -7.8%	+10 +6 +3 +24 -10 -9 -19 +1 +1 -3 -1 +1,651 +36
on for Judgment g Violation undment terclaim this Assertion tect une tering terms terms terms terclaim Total	MJ ZO IM CC TA AJ DT OC CA TH PR CR	68 65 48 40 37 24 12 7 5 2 1 0 13,177	A A A V V V A A A V V V A A A V V V A A A V V V V A A A V V V V A A A V V V V V A A A V	+17.2% +18.2% +14.3% +8.1% +184.6% -29.4% -42.9% -73.1% +25.0% +100.0% -75.0% -100.0% 14.3%	+10 +6 +3 +24 -10 -9 -19 +1 +1 -3 -1 +1,651
on for Judgment g Violation undment terclaim this Assertion act ue veight s Party Claim on-Restore Arms claim Total	MJ ZO IM CC TA AJ DT OC CA TH PR CR	68 65 48 40 37 24 12 7 5 2	A A A V V	+17.2% +18.2% +14.3% +8.1% +184.6% -29.4% -42.9% -73.1% +25.0% +100.0% -75.0% -100.0%	+10 +6 +3 +24 -10 -9 -19 +1 +1 -3 -1
on for Judgment g Violation undment terclaim tts Assertion act ue veight s Party Claim on-Restore Arms	MJ ZO IM CC TA AJ DT OC CA TH PR	68 65 48 40 37 24 12 7 5 2	A A A V	+17.2% +18.2% +14.3% +8.1% +184.6% -29.4% -42.9% -73.1% +25.0% +100.0% -75.0%	+10 +6 +3 +24 -10 -9 -19 +1 +1
on for Judgment g Violation undment terclaim tts Assertion act ue veight s Party Claim	MJ ZO IM CC TA AJ DT OC CA	68 65 48 40 37 24 12 7 5	A A A V V V A A A	+17.2% +18.2% +14.3% +8.1% +184.6% -29.4% -42.9% -73.1% +25.0% +100.0%	+10 +6 +3 +24 -10 -9 -19 +1
on for Judgment g Violation undment eerclaim ets Assertion ect ue veight	MJ ZO IM CC TA AJ DT OC CA	68 65 48 40 37 24 12 7	A A A V V V V	+17.2% +18.2% +14.3% +8.1% +184.6% -29.4% -42.9% -73.1% +25.0%	+10 +6 +3 +24 -10 -9 -19
on for Judgment g Violation undment eerclaim ets Assertion eact ue	MJ ZO IM CC TA AJ DT OC	68 65 48 40 37 24 12 7	A A A V V	+17.2% +18.2% +14.3% +8.1% +184.6% -29.4% -42.9% -73.1%	+10 +6 +3 +24 -10 -9
on for Judgment g Violation undment cerclaim ots Assertion act	MJ ZO IM CC TA AJ DT	68 65 48 40 37 24 12	A A A V V	+17.2% +18.2% +14.3% +8.1% +184.6% -29.4% -42.9%	+10 +6 +3 +24 -10
on for Judgment g Violation undment cerclaim ots Assertion act	MJ ZO IM CC TA AJ	68 65 48 40 37 24	A A A	+17.2% +18.2% +14.3% +8.1% +184.6% -29.4%	+10 +6 +3 +24
on for Judgment g Violation undment terclaim ots Assertion	MJ ZO IM CC TA	68 65 48 40 37	A A A	+17.2% +18.2% +14.3% +8.1% +184.6%	+10 +6 +3 +24
on for Judgment g Violation undment terclaim	MJ ZO IM CC	68 65 48 40	A A A	+17.2% +18.2% +14.3% +8.1%	+10 +6 +3
n for Judgment g Violation undment	MJ ZO IM	68 65 48	A	+17.2% +18.2% +14.3%	+10 +6
n for Judgment g Violation	MJ ZO	68 65	A	+17.2% +18.2%	+10
n for Judgment	MJ	68	A	+17.2%	
			•		
	RF		V	-8.0%	-7
ogatory	IN	124	A	+110.2%	+65
Cause	SC		A	+10.0%	+12
ctive Order	PO		A	+2.9%	+4
initiary Protective Order	ОТ		· ▼	-21.1%	-39
			· ·		-49
					-49
					-829 -156
					+2,648 -829
	WD				
	NL .				+224
				0E 70/	+3 -12
				-20.8%	-16
					-10
У	F	192	A	+44.4%	+59
Cause	SC	218	A	+8.5%	+17
S	CA	399	A	+3.1%	+12
	M		<u>.</u>		+211
	I		▼		-40
Total			A	10.4%	+911
n	MO				+5
					+65
			A		+89
			A		+361 +150
					+241
					Absolute Change
t y	Total tion meanor s Cause / fiolation n cted Operators License	meanor M / F S CA Cause SC fiolation CV n MO Total tion I meanor M S Cause SC / F fiolation CV n MO Total tion I meanor M S CA Cause SC / F fiolation CV n MO O cted Operators License RL Total nt in Debt ful Detainer Shment GA n License inary Protective Order Cause SC cause SC I I I I I I I I I I I I I I I I I I I	meanor M 5,003 d F 3,317 CS CA 937 Cause SC 282 fiolation CV 165 n MO 8 Total 9,712 tion M 6,017 cs CA 399 Cause SC 218 f 192 192 Giolation CV 127 n MO 61 0 a 3 61 0 3 cted Operators License RL 2 2 Total 50,277 1 1 1 nt in Debt WD 7,132 1 1 full Detainer UD 2,593 3 3 shment GA 1,934 1 1 1 tion GA 1,934 1 1 1 1 1 1 1	meanor M 5,003 ▲ A F 3,317 ▲ Cause SC 282 ▲ folation CV 165 ▲ n MO 8 ▲ Total 9,712 ▲ tion I 43,258 ▼ meanor M 6,017 ▲ S CA 399 A Cause SC 218 A / F 192 A ficilation CV 127 ▼ n MO 61 ▼ ricilation CV 127 ▼ n MO 61 ▼ ricilation CV 127 ▼ n MO 61 ▼ ricilation CV 127 ▼ n O 3 A cted Operators License RL 2 ▼ <	meanor M 5,003 ▲ +5.1% V F 3,317 ▲ +12.2% S CA 937 ▲ +19.1% Gause SC 282 ▲ +46.1% folation CV 165 ▲ +65.0% MO 8 ▲ +166.7% Total 9,712 ▲ 10.4% tion I 43,258 ▼ -0.1% meanor M 6,017 ▲ +3.6% sc CA 399 ▲ +3.1% Cause SC 218 ▲ +8.5% Galation CV 127 ▼ -7.3% foliation CV 127 ▼ -7.3% n MO 61 ▼ -20.8% n O 3 ▲ field Operators License RL 2 ▼ -85.7% Total 50,277 ▲

 $[\]ensuremath{^{*}}$ Compared to same time period as previous year

^{**} Case Type Categories are defined in the 2017 Virginia Judicial Workload Assessment

January 2025 thru April 2025 Dispositions (Compared to January 2024 thru April 2024)


District: 19 FIPS: 059

Dispositions by Major Case Category**				
Category	Summary	Change	% Change	Absolute Change
Felony	3,509	A	+13.6%	+420
Garnishment	2,058	A	-4.2%	-91
General Civil	7,225	▼	+57.5%	+2,637
Infraction/Civil Violation	43,560	A	0.0%	-1
Involuntary Civil Commitments	70	A	+34.6%	+18
Landlord /Tenant	2,630	A	-23.4%	-805
Misdemeanor	11,087	▼	+4.2%	+450
Other	4,160	A	+4.9%	+194
Protective Orders	306	▼	-2.2%	-7
GRAND TOTAL	74.605	A	3.9%	+2,815

Fairfax City

January 2025 thru April 2025 Dispositions (Compared to January 2024 thru April 2024)

District: 19 FIPS: 600



Dispositions by Division & Code

Division	Case Type Description	Code	Summary	Change	% Change	Absolute Change
Criminal	Misdemeanor	M	210	A	+11.7%	+22
Criminai	Capias	CA	37	A	+42.3%	+11
	Show Cause	SC	7	A	+133.3%	+4
	Total		254	A	17.1%	+37
Traffic	Infraction	I	1,142	▼	-3.4%	-40
Hailic	Misdemeanor	M	177	A	+2.3%	+4
	Civil Violation	CV	51	A	+142.9%	+30
	Capias	CA	12	▼	-7.7%	-1
	Show Cause	SC	6	\leftrightarrow		_
	Total		1,388	▼	-0.5%	-7
Civil	Admin License	AL	11	A	+83.3%	+5
CIVII	Protective Order	PO	0	▼	-100.0%	-1
	Zoning Violation	ZO	0	▼	-100.0%	-5
	Total		11	▼	-8.3%	-1
	GRAND TOTAL		1,653	A	1.8%	+29

Category	Summary	Change	% Change	Absolute Change
Infraction/Civil Violation	1,193	A	-0.8%	-10
Misdemeanor	387	▼	+5.7%	+21
Other	73	A	+35.2%	+19
Protective Orders	0	▼	-100.0%	-1
GRAND TOTAL	1,653	A	1.8%	+29

^{*} Compared to same time period as previous year

January 2025 thru April 2025 Dispositions (Compared to January 2024 thru April 2024)

Fauquier
District: 20 FIPS: 061

2025 Overall GRAND TOTAL Distribution of Caseload Percentage (%) of Caseload Change* 2024 8.9% 2025 -542 7.7% 8% Criminal -19.4% **T** -143 Criminal 595 7,763 -6.5% 79% -8.0% **T** -529 80.1% 78.9% 6,125 Civil Civil 1,031 13% 18.4% ▲ +160 10.5% 13.3% 2025 ■ **Civil Commitments** 0% -71.4% **▼** 2024 -30 **Civil Commitments** 0.5% 0.2% 12 **GRAND TOTAL** 7,763 100% -542 -6.5% **▼ GRAND TOTAL** 100% 100%

Dispositions by Division & Code

Division	Case Type Description	Code	Summary	Change	% Change	Absolute Change
Criminal	Misdemeanor	M	279	▼	-34.0%	-144
Criminal	Felony	F	141	▼	-17.5%	-30
	Show Cause	SC	69	A	+38.0%	+19
	Capias	CA	62	A	+37.8%	+17
	Civil Violation	CV	44	▼	-6.4%	-3
	Restricted Operators License	RL	0		-100.0%	-2
	Total		595	▼	-19.4%	-143
Traffic	Infraction	I	5,189	▼	-7.8%	-441
Hailic	Misdemeanor	M	803	▼	-18.5%	-182
	Civil Violation	CV	86	A	-	+86
	Capias	CA	23	A	+64.3%	+9
	Felony	F	14	▼	-6.7%	-1
	Show Cause	SC	10	A	+11.1%	+1
	Other	0	0	▼	-100.0%	-1
	Total		6,125	▼	-8.0%	-529
Civil	Warrant in Debt	WD	618	A	+67.5%	+249
CIVII	Garnishment	GA	224	A	+4.7%	+10
	Admin License	AL	55	A	+10.0%	+5
	Unlawful Detainer	UD	43	▼	-61.9%	-70
	Show Cause	SC	16	A	+45.5%	+5
	Interrogatory	IN	15	A	+150.0%	+9
	Preliminary Protective Order	PP	14	▼	-36.4%	-8
	Abstract	AJ	12	▼	-20.0%	-3
	Protective Order	PO	12	▼	-36.8%	-7
	Impoundment	IM	6	▼	-40.0%	-4
	Other	ОТ	5	▼	-73.7%	-14
	Capias	CA	3	A	-	+3
	Counterclaim	CC	2	\leftrightarrow		-
	Detinue	DT	2	▼	-66.7%	-4
	Motion for Judgment	MJ	2	▼	-50.0%	-2
	Overweight	OC	2	A	+100.0%	+1
	Tenants Assertion	TA	0	▼	-100.0%	-4
	Zoning Violation	ZO	0	▼	-100.0%	-6
	Total		1,031	A	18.4%	+160
Civil	Temporary Detention Order	TD	10	▼	-66.7%	-20
Commitments	Emergency Custody Order	EC	1	▼	-91.7%	-11
	Other	OT	1		-	+1
	Total		12	▼	-71.4%	-30
	GRAND TOTAL		7,763	▼	-6.5%	-542

Dispositions by Major Case Category**

Category	Summary	Change	% Change	Absolute Change
Felony	155	▼	-16.7%	-31
Garnishment	239	A	+8.6%	+19
General Civil	622	▼	+62.8%	+240
Infraction/Civil Violation	5,321	A	-6.3%	-358
Involuntary Civil Commitments	1	A	-	+1

 $[\]ensuremath{^{*}}$ Compared to same time period as previous year

^{**} Case Type Categories are defined in the 2017 Virginia Judicial Workload Assessment

CPSS - GCMS CASELOAD STATISTICS OF THE GENERAL DISTRICT COURTS
--

January 2025 thru April 2025 Dispositions (Compared to January 2024 thru April 2024)

F	auquier
District: 20	FIPS: 061

Landlord /Tenant	43	▼	-63.2%	-74
Misdemeanor	1,082	▼	-23.6%	-334
Other	274	A	+3.8%	+10
Protective Orders	26	▼	-36.6%	-15
GRAND TOTAL	7,763	▼	-6.5%	-542

5/12/2025 12:55:02PM

Loudoun

January 2025 thru April 2025 Dispositions (Compared to January 2024 thru April 2024)

District: 20 FIPS: 107

2025 Overall GRAND TOTAL	Distribution of Caseloa	d	Change*		Percentage (%) of Caselo	oad		
+1,135							<u>2024</u>	2025
10051	Criminal	2,170	11%	-2.1% ▼	-47	Criminal	12.4%	11.5%
16,951 6.4%	Traffic	12,202	64%	7.1% ▲	+806	Traffic	64.0%	64.4%
2025	Civil	4,273	23%	10.0% ▲	+390	Civil	21.8%	22.5%
2024	Civil Commitments	306	2%	-4.4% T	-14	Civil Commitments	1.8%	1.6%
	GRAND TOTAL	18,951	100%	6.4% ▲	+1,135	GRAND TOTAL	100%	100%

Dispositions by Division & Code

Division	Case Type Description	Code	Summary	Change	% Change	Absolute Change
Criminal	Misdemeanor	M	1,271	A	+3.9%	+48
Criminal	Felony	F	553	▼	-6.6%	-39
	Capias	CA	181	▼	-1.1%	-2
	Show Cause	SC	96	▼	-16.5%	-19
	Civil Violation	CV	69	▼	-33.7%	-35
	Total		2,170	▼	-2.1%	-47
Traffic	Infraction	I	10,561	A	+7.3%	+722
Hailic	Misdemeanor	M	1,562	A	+6.9%	+101
	Capias	CA	48	A	+20.0%	+8
	Felony	F	25	▼	-16.7%	-5
	Show Cause	SC	6	▼	-73.9%	-17
	Civil Violation	CV	ő	▼	-100.0%	-2
	Restricted Operators License	RL	Õ	▼	-100.0%	-1
	Total		12,202	A	7.1%	+806
Civil	Warrant in Debt	WD	2,139	A	+25.7%	+438
CIVII	Garnishment	GA	1,003	A	+0.9%	+9
	Unlawful Detainer	UD	503	▼	-17.3%	-105
	Admin License	AL	152	A	+12.6%	+17
	Preliminary Protective Order	PP	110	A	+86.4%	+51
	Interrogatory	IN	89	▼	-6.3%	-6
	Show Cause	SC	88	▼	-17.0%	-18
	Protective Order	PO	64	<u> </u>	+12.3%	+7
	Other	ОТ	41	A	-6.8%	-3
	Impoundment	IM	22		-8.3%	-2
	Capias	CA	15	À	+114.3%	+8
	Counterclaim	CC	13	_	+8.3%	+1
	Abstract	AJ	12		-14.3%	-2
	Tenants Assertion	TA	7	<u> </u>	+75.0%	+3
	Motion for Judgment	MJ	5		T/3.070	+5
	Detinue	DT	4		+100.0%	+2
	Bond Forfeiture	BF		—	-82.4%	-14
	Petition-Restore Arms	PR	3		+200.0%	
			3			+2
	Mechanic's Lien	ML	0	<u> </u>	-100.0%	-1
	Overweight Total	OC	0 4,273	▼	-100.0% 10.0%	-2 +390
· · ·		TD			-3.6%	+390 -5
Civil	Temporary Detention Order Mental Commitment	MC	133 130	▼	-2.3%	-5 -3
Commitments	Emergency Custody Order	EC		¥	-21.1%	-8
	Medical Emergency Temporary Detention Order	MT	30	X	+50.0%	-o +2
			6	₩	+50.0%	+2
	Other	OT PT	6	\leftrightarrow		-
	Petition Total	PI	306	♥	-4.4%	-14
				•		
	GRAND TOTAL		18,951	A	6.4%	+1,135

^{*} Compared to same time period as previous year

^{**} Case Type Categories are defined in the 2017 Virginia Judicial Workload Assessment

January 2025 thru April 2025 Dispositions (Compared to January 2024 thru April 2024)

Loudoun
District: 20 FIPS: 107

Dispositions by Major Case Category**				
Category	Summary	Change	% Change	Absolute Change
Felony	578	▼	-7.1%	-44
Garnishment	1,092	▼	+0.3%	+3
General Civil	2,166	A	+26.4%	+452
Infraction/Civil Violation	10,630	▼	+6.9%	+683
Involuntary Civil Commitments	7	\Leftrightarrow		0
Landlord /Tenant	510	A	-16.7%	-102
Misdemeanor	2,833	▼	+5.5%	+148
Other	961	▼	-6.2%	-63
Protective Orders	174	A	+50.0%	+58
GRAND TOTAL	18,951	A	6.4%	+1,135

^{*} Compared to same time period as previous year

January 2025 thru April 2025 Dispositions (Compared to January 2024 thru April 2024)

Rappahannock

District: 20 FIPS: 157



Dispositions by Division & Code

Division	Case Type Description	Code	Summary	Change	% Change	Absolute Change
Criminal	Misdemeanor	M	58	A	+65.7%	+23
Criminai	Felony	F	14	▼	-62.2%	-23
	Capias	CA	8	▼	-20.0%	-2
	Show Cause	SC	8	▼	-20.0%	-2
	Civil Violation	CV	4	▼	-20.0%	-1
	Restricted Operators License	RL	1	A	-	+1
	Total		93	V	-4.1%	-4
Traffic	Infraction	I	746	▼	-25.0%	-249
ITATTIC	Misdemeanor	M	151	▼	-25.6%	-52
	Felony	F	4	A	+33.3%	+1
	Capias	CA	1	▼	-75.0%	-3
	Restricted Operators License	RL	1	\leftrightarrow		-
	Show Cause	SC	1	▼	-66.7%	-2
	Total		904	▼	-25.2%	-305
Civil	Warrant in Debt	WD	38	A	+72.7%	+16
CIVII	Garnishment	GA	21	A	+75.0%	+9
	Admin License	AL	8	▼	-20.0%	-2
	Unlawful Detainer	UD	5	A	+25.0%	+1
	Impoundment	IM	4	▼	-33.3%	-2
	Detinue	DT	1	\leftrightarrow		-
	Interrogatory	IN	1	A	-	+1
	Abstract	AJ	0	▼	-100.0%	-1
	Other	ОТ	0	▼	-100.0%	-1
	Preliminary Protective Order	PP	0	▼	-100.0%	-1
	Protective Order	PO	0	▼	-100.0%	-1
	Total		78	A	32.2%	+19
Civil	Emergency Custody Order	EC	1	A		+1
Commitments	Temporary Detention Order	TD	1	▼	-50.0%	-1
.ommunents	Total		2		0.0%	0
	GRAND TOTAL		1,077	▼	-21.2%	-290

Dispositions by Major Case Category**

Summary	Change	% Change	Absolute Change
18	▼	-55.0%	-22
22	A	+83.3%	+10
39	A	+69.6%	+16
750	▼	-25.0%	-250
5	A	+25.0%	+1
211	A	-11.7%	-28
32	A	-31.9%	-15
0	▼	-100.0%	-2
1,077	▼	-21.2%	-290
	18 22 39 750 5 211 32 0	18	18

^{*} Compared to same time period as previous year

^{**} Case Type Categories are defined in the 2017 Virginia Judicial Workload Assessment

January 2025 thru April 2025 Dispositions (Compared to January 2024 thru April 2024)

GRAND TOTAL

Henry
District: 21 FIPS: 089

100%

100%

2025 Overall GRAND TOTAL Distribution of Caseload Percentage (%) of Caseload Change* 2024 13.6% 2025 +209 15% Criminal 15.3% ▲ +81 Criminal 14.9% 610 4,104 5.4% 56% 55.6% 2,282 2.4% ▲ +54 57.2% Civil Civil 1,157 28% 11.6% ▲ +120 26.6% 28.2% 2025 ■ **Civil Commitments** 1% -45.5% **▼** 2024 55 -46 **Civil Commitments** 2.6% 1.3%

5.4% ▲

+209

GRAND TOTAL

4,104

100%

Dispositions by Division & Code

Division	Case Type Description	Code	Summary	Change	% Change	Absolute Change
Criminal	Misdemeanor	M	337	A	+11.2%	+34
Criminai	Felony	F	162	A	+8.0%	+12
	Civil Violation	CV	52	A	+44.4%	+16
	Capias	CA	39	A	+85.7%	+18
	Show Cause	SC	20	A	+5.3%	+1
	Total		610	A	15.3%	+81
Traffic	Infraction	I	1,689	A	+1.8%	+30
Haine	Misdemeanor	M	550	A	+2.2%	+12
	Show Cause	SC	18	A	+20.0%	+3
	Capias	CA	16	A	+100.0%	+8
	Felony	F	5	▼	-28.6%	-2
	Civil Violation	CV	4	A ,	+300.0%	+3
	Total		2,282	A	2.4%	+54
Civil	Warrant in Debt	WD	607	A	+54.1%	+213
CIVII	Garnishment	GA	299	A	+11.2%	+30
	Unlawful Detainer	UD	87	▼	-48.5%	-82
	Other	OT	40	▼	-9.1%	-4
	Preliminary Protective Order	PP	31	▼	-6.1%	-2
	Protective Order	PO	26	▼	-10.3%	-3
	Detinue	DT	24	▼	-52.0%	-26
	Admin License	AL	19	A	+18.8%	+3
	Bond Forfeiture	BF	13	▼	-40.9%	-9
	Impoundment	IM	4	A	+300.0%	+3
	Abstract	AJ	3	▼	-25.0%	-1
	Interrogatory	IN	2	\Leftrightarrow		-
	Petition-Restore Arms	PR	1	\Leftrightarrow		-
	Tenants Assertion	TA	1	A	-	+1
	Overweight	OC	0	▼	-100.0%	-3
	Total		1,157	A	11.6%	+120
Civil	Temporary Detention Order	TD	28	▼	-45.1%	-23
Commitments	Mental Commitment	MC	17	A	+6.3%	+1
	Emergency Custody Order	EC	10	▼	-70.6%	-24
	Total		55	▼	-45.5%	-46
	GRAND TOTAL		4,104	A	5.4%	+209

Dispositions by Major Case Category**

Category	Summary	Change	% Change	Absolute Change
Felony	167	▼	+6.4%	+10
Garnishment	301	A	+11.1%	+30
General Civil	632	▼	+41.4%	+185
Infraction/Civil Violation	1,745	A	+2.7%	+46
Landlord /Tenant	88	A	-47.9%	-81
Misdemeanor	887	A	+5.5%	+46
Other	227	A	-8.8%	-22
Protective Orders	57	▼	-8.1%	-5

^{*} Compared to same time period as previous year

^{**} Case Type Categories are defined in the 2017 Virginia Judicial Workload Assessment

Henry January 2025 thru April 2025 Dispositions (Compared to January 2024 thru April 2024) FIPS: 089 District: 21

> 4,104 5.4% +209 **GRAND TOTAL**

5/12/2025 12:55:02PM

Martinsville

FIPS: 690

District: 21

January 2025 thru April 2025 Dispositions (Compared to January 2024 thru April 2024)

2025 Overall GRAND TOTAL Distribution of Caseload Change* Percentage (%) of Caseload 2024 19.3% 2025 14% Criminal -26 Criminal 14.4% 260 -9.1% **▼** 1,804 22.0% 64% +501 43.9% 63.8% 1,151 77.1% 🛦 Civil Civil 359 20% -20.0% **T** -90 30.4% 19.9% 2025 ▮ **Civil Commitments** 2% 2024 -63.8% **T** -60 **Civil Commitments** 6.4% 1.9% 34 **GRAND TOTAL** 1,804 100% +325 22.0% ▲ **GRAND TOTAL** 100% 100%

Dispositions by Division & Code

Division	Case Type Description	Code	Summary	Change	% Change	Absolute Change
Criminal	Misdemeanor	M	122	▼	-27.8%	-47
Criminai	Felony	F	91	A	+16.7%	+13
	Capias	CA	30	A	+76.5%	+13
	Show Cause	SC	13	▼	-27.8%	-5
	Civil Violation	CV	4	\leftrightarrow		-
	Total		260	▼	-9.1%	-26
Traffic	Infraction	I	782	A	+81.9%	+352
Hailic	Misdemeanor	M	298	A	+63.7%	+116
	Civil Violation	CV	52	A	+766.7%	+46
	Capias	CA	9	▼	-10.0%	-1
	Felony	F	6	\leftrightarrow		-
	Show Cause	SC	4	▼	-75.0%	-12
	Total		1,151	A	77.1%	+501
Civil	Warrant in Debt	WD	140	A	+9.4%	+12
Civii	Garnishment	GA	103	A	+1.0%	+1
	Unlawful Detainer	UD	66	▼	-60.5%	-101
	Other	OT	14	▼	-6.7%	-1
	Admin License	AL	11	\leftrightarrow		-
	Protective Order	PO	8	A	+33.3%	+2
	Preliminary Protective Order	PP	7	A	+75.0%	+3
	Bond Forfeiture	BF	6	▼	-25.0%	-2
	Abstract	AJ	2	A	+100.0%	+1
	Impoundment	IM	1	▼	-50.0%	-1
	Petition-Restore Arms	PR	1	A	-	+1
	Interrogatory	IN	0	▼	-100.0%	-3
,	Show Cause	SC	0		-100.0%	-2
	Total		359	▼	-20.0%	-90
Civil	Mental Commitment	MC	16	▼	-27.3%	-6
Commitments	Temporary Detention Order	TD	10	▼	-72.2%	-26
committee its	Emergency Custody Order	EC	8	▼	-77.8%	-28
	Total		34	▼	-63.8%	-60

Summary	Change	% Change	Absolute Change
97	A	+15.5%	+13
103	▼	-1.9%	-2
141	A	+9.3%	+12
838	A	+90.5%	+398
66	▼	-60.5%	-101
420	A	+19.7%	+69
124	▼	-35.8%	-69
15	A	+50.0%	+5
1,804	A	22.0%	+325
	97 103 141 838 66 420 124 15	97 103 ▼ 141 838 66 ▼ 420 124 15	97

 $[\]ensuremath{^{*}}$ Compared to same time period as previous year

^{**} Case Type Categories are defined in the 2017 Virginia Judicial Workload Assessment

The data reported reflect the case management system. The case types reported may not necessitate judicial involvement.

January 2025 thru April 2025 Dispositions (Compared to January 2024 thru April 2024)

Patrick
District: 21 FIRS: 1.41

District: 21 FIPS: 141

2025 Overall GRAND	TOTAL	Distribution of Caseload			Chang	e*	Percentage (%) of Caselo	ad	
1,088	+183 20.2%	Criminal Traffic	170 761	16% 70%	13.3% ▲ 23.1% ▲	+20 +143	Criminal Traffic	<u>2024</u> 16.6% 68.3%	2025 15.6% 69.9%
2025	lack	Civil	151	14%	12.7% ▲	+17	Civil	14.8%	13.9%
2024		Civil Commitments	6	1%	100.0% ▲	+3	Civil Commitments	0.3%	0.6%
		GRAND TOTAL	1,088	100%	20.2% ▲	+183	GRAND TOTAL	100%	100%

Dispositions by Division & Code

Division	Case Type Description	Code	Summary	Change	% Change	Absolute Change
Criminal	Misdemeanor	M	98	A	+27.3%	+21
Criminal	Felony	F	46	▼	-20.7%	-12
	Capias	CA	15	A	+87.5%	+7
	Show Cause	SC	9	A	+350.0%	+7
	Civil Violation	CV	2	▼	-60.0%	-3
	Total		170	A .	13.3%	+20
Traffic	Infraction	I	573	A	+18.4%	+89
Hailic	Misdemeanor	M	186	A	+45.3%	+58
	Civil Violation	CV	1	A	-	+1
	Other	0	1	A	-	+1
	Felony	F	0		-100.0%	-6
	Total		761	A	23.1%	+143
Civil	Warrant in Debt	WD	74	A	+8.8%	+6
Civii	Garnishment	GA	36	A	+12.5%	+4
	Protective Order	PO	10	A	+100.0%	+5
	Other	OT	9	A	+125.0%	+5
	Preliminary Protective Order	PP	9	A	+50.0%	+3
	Bond Forfeiture	BF	4	A	+100.0%	+2
	Unlawful Detainer	UD	4	▼	-55.6%	-5
	Admin License	AL	3	▼	-40.0%	-2
	Abstract	AJ	1	▼	-50.0%	-1
	Interrogatory	IN	1	A	-	+1
	Counterclaim	СС	0		-100.0%	-1
	Total		151		12.7%	+17
Civil	Temporary Detention Order	TD	4	A	+33.3%	+1
Commitments	Emergency Custody Order	EC	2	A	-	+2
Committee	Total		6	A	100.0%	+3
	GRAND TOTAL		1,088	A	20.2%	+183

Dispositions by Major Case Category**

Category	Summary	Change	% Change	Absolute Change
Felony	46	▼	-28.1%	-18
Garnishment	37	A	+15.6%	+5
General Civil	74	A	+8.8%	+6
Infraction/Civil Violation	577	A	+18.0%	+88
Landlord /Tenant	4	▼	-55.6%	-5
Misdemeanor	284	A	+38.5%	+79
Other	47	A	+74.1%	+20
Protective Orders	19	A	+72.7%	+8
GRAND TOTAL	1,088	A	20.2%	+183

^{*} Compared to same time period as previous year

^{**} Case Type Categories are defined in the 2017 Virginia Judicial Workload Assessment

Danville

January 2025 thru April 2025 Dispositions (Compared to January 2024 thru April 2024)

District: 22 FIPS: 590

2025 Overall GRAN	D TOTAL	Distribution of Caseload			Chang	e*	Percentage (%) of Caselo	oad	
5,723	+779 15.8%	Criminal Traffic	1,517	27% 35%	8.9% ▲ 24.4% ▲	+124	Criminal Traffic	2024 28.2%	2025 26.5%
2025	1	Civil Commitments	2,031 1,729 446	30% 8%	11.5% ▲ 21.5% ▲	+178 +79	Civil Civil Commitments	33.0% 31.4% 7.4%	35.5% 30.2%
2024	•	GRAND TOTAL	5,723	100%	15.8% ▲	+779	GRAND TOTAL	100%	7.8% 100%

Dispositions by Division & Code

Division	Case Type Description	Code	Summary	Change	% Change	Absolute Change
Criminal	Misdemeanor	M	908	A	+7.8%	+66
Criminal	Felony	F	346	▼	-2.8%	-10
	Capias	CA	189	A	+27.7%	+41
	Show Cause	SC	50	A	+100.0%	+25
	Civil Violation	CV	19	\Leftrightarrow		-
	Restricted Operators License	RL	4	A	+300.0%	+3
	Motion	MO	1	▼	-50.0%	-1
	Total		1,517	A	8.9%	+124
Traffic	Infraction	I	1,474	A	+29.0%	+331
Hallic	Misdemeanor	M	524	A	+14.7%	+67
	Capias	CA	19	▼	-13.6%	-3
	Felony	F	13	A	+30.0%	+3
	Show Cause	SC	1	A	-	+1
	Other	0	0	▼	-100.0%	-1
	Total		2,031	A	24.4%	+398
Civil	Warrant in Debt	WD	715	A .	+62.5%	+275
CIVII	Garnishment	GA	378	A	+21.2%	+66
	Unlawful Detainer	UD	255	▼	-39.1%	-164
	Detinue	DT	150	A	+2.7%	+4
	Other	OT	128	▼	+14.3%	+16
	Preliminary Protective Order	PP	39	▼	-7.1%	-3
	Protective Order	PO	27	▼	-38.6%	-17
	Bond Forfeiture	BF	15	A	+50.0%	+5
	Admin License	AL	14	▼	-6.7%	-1
	Abstract	AJ	3	A	-	+3
	Counterclaim	CC	1	A	-	+1
	Impoundment	IM	1	▼	-66.7%	-2
	Motion for Judgment	MJ	1	\leftrightarrow		-
	Petition-Restore Arms	PR	1	\leftrightarrow		-
	Tenants Assertion	TA	1	▼	-75.0%	-3
	Interrogatory	IN	0	▼	-100.0%	-2
	Total		1,729	A	11.5%	+178
Civil	Mental Commitment	MC	215	A	+14.4%	+27
Commitments	Temporary Detention Order	TD	123	A	+59.7%	+46
Commitments	Other	OT	72	▼	-2.7%	-2
	Emergency Custody Order	EC	34	A	+36.0%	+9
	Petition	PT	2	\leftrightarrow		-
	Medical Emergency Temporary Detention Order	MT	0	▼	-100.0%	-1
	Total		446	A .	21.5%	+79
	GRAND TOTAL		5,723	A	15.8%	+779

Dispositions by Major Case Category**

Category	Summary	Change	% Change	Absolute Change
Felony	359	A	-1.9%	-7
Garnishment	378	▼	+20.4%	+64
General Civil	868	A	+47.1%	+278
Infraction/Civil Violation	1,493	▼	+28.4%	+330

^{*} Compared to same time period as previous year

^{**} Case Type Categories are defined in the 2017 Virginia Judicial Workload Assessment

The data reported reflect the case management system. The case types reported may not necessitate judicial involvement.

CPSS - GCMS CASELOAD STATISTICS OF THE GENERAL DISTRICT COUR	CPSS -	- GCMS CASELO	AD STATISTICS	OF THE GENERAL	. DISTRICT COURTS
--	--------	---------------	---------------	----------------	-------------------

January 2025 thru April 2025 Dispositions (Compared to January 2024 thru April 2024)


Danville District: 22 FIPS: 590

Involuntary Civil Commitments	74	▼	-2.6%	-2
Landlord /Tenant	256	▼	-39.5%	-167
Misdemeanor	1,436	A	+10.5%	+136
Other	793	A	+26.7%	+167
Protective Orders	66	▼	-23.3%	-20
GRAND TOTAL	5,723	A	15.8%	+779

January 2025 thru April 2025 Dispositions (Compared to January 2024 thru April 2024)

Franklin County

District: 22 FIPS: 067



Dispositions by Division & Code

Division	Case Type Description	Code	Summary	Change	% Change	Absolute Change
Criminal	Misdemeanor	M	443	A	+10.5%	+42
Criminal	Felony	F	168	A	+13.5%	+20
	Capias	CA	48	▼	-26.2%	-17
	Civil Violation	CV	32	A	+60.0%	+12
	Show Cause	SC	10	▼	-58.3%	-14
	Total		701	A	6.5%	+43
Traffic	Infraction	I	2,072	▼	-2.2%	-47
Haine	Misdemeanor	M	442	A	+23.5%	+84
	Capias	CA	14	▼	-54.8%	-17
	Felony	F	9	\leftrightarrow		-
	Civil Violation	CV	3	A	+200.0%	+2
	Show Cause	SC	0		-100.0%	-1
	Total		2,540	A	0.8%	+21
Civil	Warrant in Debt	WD	445	A	+36.1%	+118
Civii	Garnishment	GA	210	▼	-4.5%	-10
	Unlawful Detainer	UD	50	▼	-43.2%	-38
	Admin License	AL	35	A	+59.1%	+13
	Other	OT	34	▼	-20.9%	-9
	Detinue	DT	32	A	+23.1%	+6
	Interrogatory	IN	24	A	+118.2%	+13
	Preliminary Protective Order	PP	19	A	+5.6%	+1
	Show Cause	SC	15	_	+87.5%	+7
	Bond Forfeiture	BF	6	▼	-57.1%	-8
	Impoundment	IM	6	▼	-53.8%	-7
	Protective Order	PO	4	▼	-20.0%	-1
	Abstract	AJ	3	▼	-50.0%	-3
	Counterclaim	CC	2	\leftrightarrow		-
	Petition-Restore Arms	PR	1	\leftrightarrow	100.00/	-
	Motion for Judgment	MJ	0		-100.0%	-1
	Tenants Assertion	TA	0	<u>▼</u> _	-100.0%	-1
	Total		886	<u> </u>	9.9%	+80
Civil	Temporary Detention Order	TD	33	▼	-15.4%	-6
Commitments	Emergency Custody Order	EC	21	▼	-25.0%	-7
	Medical Emergency Temporary Detention Order	MT	1	A	_	+1
	Mental Commitment	MC	1	<u> </u>	-66.7%	-2
	Total		56	▼	-20.0%	-14
	GRAND TOTAL		4,183	A	3.2%	+130

Category	Summary	Change	% Change	Absolute Change
Felony	177	A	+12.7%	+20
Garnishment	234	A	+1.3%	+3
General Civil	479	▼	+34.6%	+123
Infraction/Civil Violation	2,107	A	-1.5%	-33
Landlord /Tenant	50	▼	-43.8%	-39
Misdemeanor	885	A	+16.6%	+126

^{*} Compared to same time period as previous year

^{**} Case Type Categories are defined in the 2017 Virginia Judicial Workload Assessment

The data reported reflect the case management system. The case types reported may not necessitate judicial involvement.

January 2025 thru April 2025 Dispositions (Compared to January 2024 thru April 2024)

Franklin County District: 22 FIPS: 067

Other	228	A	-23.5%	-70
Protective Orders	23	▼		0
GRAND TOTAL	4,183	A	3.2%	+130

PittsylvaniaDistrict: 22 FIPS: 143

January 2025 thru April 2025 Dispositions (Compared to January 2024 thru April 2024)

2025 Overall GRAND TOTAL Distribution of Caseload Change* Percentage (%) of Caseload 2024 7.9% 2025 9% Criminal 2.6% Criminal 9.3% 313 +8 -13.2% 57% 56.6% 1,905 -23.9% **T** -598 64.5% Civil Civil 1,084 32% 8.5% 🛦 +85 25.8% 32.2% 2025 ■ **Civil Commitments** 2% 2024 -11.1% **T** -8 **Civil Commitments** 1.9% 1.9% 64 **GRAND TOTAL** 3,366 100% -13.2% **▼** -513 **GRAND TOTAL** 100% 100%

Dispositions by Division & Code

Division	Case Type Description	Code	Summary	Change	% Change	Absolute Change
Ciminal	Misdemeanor	M	164	▼	-15.0%	-29
Criminal	Felony	F	118	<u> </u>	+57.3%	+43
	Capias	CA	12	<u></u>	-52.0%	-13
	Show Cause	SC	11	A	+450.0%	+9
	Civil Violation	CV	8	▼	-20.0%	-2
	Total		313	A	2.6%	+8
Traffic	Infraction	I	1,572	▼	-25.7%	-545
Hailic	Misdemeanor	M	308	▼	-18.7%	-71
	Capias	CA	14	A	+180.0%	+9
	Show Cause	SC	7	A	-	+7
	Felony	F	4	A	+100.0%	+2
	Total		1,905	▼	-23.9%	-598
Civil	Warrant in Debt	WD	707	A	+39.2%	+199
CIVII	Garnishment	GA	225	▼	-20.5%	-58
	Unlawful Detainer	UD	53	▼	-49.0%	-51
	Other	OT	43	lacktriangledown	+7.5%	+3
	Preliminary Protective Order	PP	18	A	+80.0%	+8
į	Protective Order	PO	10	A	+66.7%	+4
	Abstract	AJ	9	▼	-40.0%	-6
	Impoundment	IM	5	▼	-28.6%	-2
	Bond Forfeiture	BF	4	A	+100.0%	+2
	Admin License	AL	2	▼	-50.0%	-2
	Detinue	DT	2	▼	-50.0%	-2
	Interrogatory	IN	2	▼	-66.7%	-4
	Tenants Assertion	TA	2	\Leftrightarrow		-
	Overweight	OC	1	A	-	+1
	Petition-Restore Arms	PR	1	A	-	+1
	Counterclaim	CC	0	▼	-100.0%	-1
	Motion for Judgment	MJ	0	▼	-100.0%	-1
	Show Cause	SC	0		-100.0%	-6
	Total		1,084	A	8.5%	+85
Civil	Temporary Detention Order	TD	45	A	+9.8%	+4
Commitments	Emergency Custody Order	EC	17	▼	-43.3%	-13
	Mental Commitment	MC	11	A	-	+1
	Other	ОТ	1	\leftrightarrow		-
	Total		64	▼	-11.1%	-8
	GRAND TOTAL		3,366	▼	-13.2%	-513

Category	Summary	Change	% Change	Absolute Change
Felony	122	A	+58.4%	+45
Garnishment	227	▼	-21.5%	-62
General Civil	710	A	+37.1%	+192
Infraction/Civil Violation	1,581	A	-25.7%	-546
Involuntary Civil Commitments	1	\Leftrightarrow		0
Landlord /Tenant	55	▼	-48.1%	-51

^{*} Compared to same time period as previous year

^{**} Case Type Categories are defined in the 2017 Virginia Judicial Workload Assessment

The data reported reflect the case management system. The case types reported may not necessitate judicial involvement.

	CPSS -	GCMS	CASELOAD	STATISTICS	OF THE GEN	JERAL DI	STRICT COURT
--	--------	-------------	-----------------	-------------------	------------	----------	--------------

January 2025 thru April 2025 Dispositions (Compared to January 2024 thru April 2024)

PittsylvaniaDistrict: 22 FIPS: 143

GRAND TOTAL	3 366		-13.2%	-513
Protective Orders	28	A	+75.0%	+12
Other	170	A	-1.7%	-3
Misdemeanor	472	▼	-17.5%	-100

Roanoke

January 2025 thru April 2025 Dispositions (Compared to January 2024 thru April 2024)

District: 23 FIPS: 770



Dispositions by Division & Code

Division	Case Type Description	Code	Summary	Change	% Change	Absolute Change
Criminal	Misdemeanor	M	1,163	A	+5.2%	+57
Criminai	Felony	F	373	\leftrightarrow		-
	Capias	CA	42	A	+13.5%	+5
	Show Cause	SC	41	A	+7.9%	+3
	Civil Violation	CV	8	A	+60.0%	+3
	Motion	MO	0	▼	-100.0%	-1
	Restricted Operators License	RL	0	▼	-100.0%	-1
	Total		1,627	A	4.2%	+66
Traffic	Infraction	I	3,257	▼	-29.0%	-1,328
Hailic	Misdemeanor	M	1,188	▼	-13.6%	-187
	Felony	F	45	A	+15.4%	+6
	Show Cause	SC	26	A	+73.3%	+11
	Civil Violation	CV	18	A	+80.0%	+8
	Capias	CA	5	▼	-37.5%	-3
	Restricted Operators License	RL	5	A	+150.0%	+3
	Motion	MO	4	▼	-50.0%	-4
	Total		4,548	▼	-24.7%	-1,494
Civil	Warrant in Debt	WD	1,595	A	+25.1%	+320
CIVII	Garnishment	GA	815	A	+0.2%	+2
	Unlawful Detainer	UD	627	▼	-36.1%	-354
	Other	OT	164	_	-3.5%	-6
	Detinue	DT	129	▼	-9.2%	-13
	Preliminary Protective Order	PP	104	▼	-2.8%	-3
	Protective Order	PO	74	▼	-23.7%	-23
	Interrogatory	IN	69	A	+15.0%	+9
	Show Cause	SC	53	A	+55.9%	+19
	Admin License	AL	29	▼	-9.4%	-3
	Bond Forfeiture	BF	27	A	+58.8%	+10
	Tenants Assertion	TA	22	A	+57.1%	+8
	Abstract	AJ	16	A	+33.3%	+4
	Capias	CA	8	A	+300.0%	+6
	Counterclaim	CC	5	▼	-64.3%	-9
	Impoundment	IM	4	▼	-33.3%	-2
	Petition-Restore Arms	PR	2	A	-	+2
	Motion for Judgment	MJ	1	\leftrightarrow		-
	Restricted Operators License	RL	1		-	+1
	Total		3,745	▼	-0.8%	-32
Civil	Temporary Detention Order	TD	234	▼	-6.4%	-16
Commitments	Mental Commitment	MC	67	▼	-31.6%	-31
	Emergency Custody Order	EC	56	A	+7.7%	+4
	Medical Emergency Temporary Detention Order	MT	46	A	+12.2%	+5
	Other	ОТ	18	A	+50.0%	+6
	Total		421	▼	-7.1%	-32
	GRAND TOTAL		10,341	▼	-12.6%	-1,492

 $[\]ensuremath{^{*}}$ Compared to same time period as previous year

^{**} Case Type Categories are defined in the 2017 Virginia Judicial Workload Assessment

The data reported reflect the case management system. The case types reported may not necessitate judicial involvement.

January 2025 thru April 2025 Dispositions (Compared to January 2024 thru April 2024)

Roanoke District: 23 FIPS: 770

Dispositions by Major Case Category**				
Category	Summary	Change	% Change	Absolute Change
Felony	418	A	+1.5%	+6
Garnishment	884	A	+1.3%	+11
General Civil	1,744	A	+22.1%	+316
Infraction/Civil Violation	3,283	A	-28.6%	-1,317
Involuntary Civil Commitments	18	A	+50.0%	+6
Landlord /Tenant	649	A	-34.8%	-346
Misdemeanor	2,357	A	-5.1%	-127
Other	810	A	-1.8%	-15
Protective Orders	178	▼	-12.7%	-26
GRAND TOTAL	10,341	▼	-12.6%	-1,492

January 2025 thru April 2025 Dispositions (Compared to January 2024 thru April 2024)

Roanoke County
District: 23 FIPS: 161

2025 Overall GRAND TOTAL Distribution of Caseload Change* Percentage (%) of Caseload 2024 10.7% 2025 12% 12.1% Criminal 4.7% ▲ +43 Criminal 964 7,985 -7.1% 63% -818 5,050 -13.9% **T** 68.3% 63.2% Civil Civil 1,625 20% 12.3% ▲ +178 16.8% 20.4% 2025 ■ -2.8% **▼ Civil Commitments** 4% 2024 -10 **Civil Commitments** 4.1% 4.3% 346 **GRAND TOTAL** 7,985 100% -607 -7.1% **▼ GRAND TOTAL** 100% 100%

Dispositions by Division & Code

Division	Case Type Description	Code	Summary	Change	% Change	Absolute Change
Criminal	Misdemeanor	M	646	A	+4.0%	+25
Criminal	Felony	F	226	▼	-0.4%	-1
	Capias	CA	47	▼	-4.1%	-2
	Show Cause	SC	38	A	+81.0%	+17
	Civil Violation	CV	7	A	+133.3%	+4
	Total		964	A	4.7%	+43
Traffic	Infraction	I	3,726	▼	-16.5%	-734
Haine	Misdemeanor	M	1,229	▼	-5.8%	-75
	Capias	CA	37	A	+2.8%	+1
	Show Cause	SC	29	▼	-23.7%	-9
	Civil Violation	CV	15	▼	-16.7%	-3
	Felony	F	13	A	+30.0%	+3
	Restricted Operators License	RL	1	▼	-50.0%	-1
	Total		5,050	▼	-13.9%	-818
Civil	Warrant in Debt	WD	842	A	+35.4%	+220
CIVII	Garnishment	GA	357	A	+5.9%	+20
	Unlawful Detainer	UD	172	▼	-36.8%	-100
	Other	OT	45	A	+12.5%	+5
	Admin License	AL	42	A	+16.7%	+6
	Protective Order	PO	38	A	+153.3%	+23
	Preliminary Protective Order	PP	36	A	+80.0%	+16
	Bond Forfeiture	BF	20	▼	-9.1%	-2
	Show Cause	SC	20	A	+42.9%	+6
	Interrogatory	IN	18	▼	-28.0%	-7
	Abstract	AJ	10	▼	-41.2%	-7
	Impoundment	IM	8	▼	-38.5%	-5
	Tenants Assertion	TA	6	A	+200.0%	+4
	Third Party Claim	TH	4	A	+300.0%	+3
	Capias	CA	2	A	-	+2
	Counterclaim	CC	1	▼	-66.7%	-2
	Detinue	DT	1	▼	-80.0%	-4
	Distress Seizure	DS	1	A	-	+1
	Overweight	OC	1	A	-	+1
	Petition-Restore Arms	PR	1	▼	-50.0%	-1
	Motion for Judgment	MJ	0	V	-100.0%	-1
	Total		1,625	A	12.3%	+178
Civil	Mental Commitment	МС	219	A	+6.3%	+13
Commitments	Temporary Detention Order	TD	69	▼	-11.5%	-9
	Other	OT	35	▼	-16.7%	-7
	Emergency Custody Order	EC	21	▼	-30.0%	-9
	Medical Emergency Custody Order	ME	2	A	-	+2
	Total		346	▼	-2.8%	-10
	GRAND TOTAL		7,985	▼	-7.1%	-607

^{*} Compared to same time period as previous year

^{**} Case Type Categories are defined in the 2017 Virginia Judicial Workload Assessment

January 2025 thru April 2025 Dispositions (Compared to January 2024 thru April 2024)

Roanoke County
District: 23 FIPS: 161

Dispositions by Major Case Category**				
Category	Summary	Change	% Change	Absolute Change
Felony	239	A	+0.8%	+2
Garnishment	375	▼	+3.6%	+13
General Civil	853	A	+33.5%	+214
Infraction/Civil Violation	3,749	_	-16.3%	-732
Involuntary Civil Commitments	35	▼	-16.7%	-7
Landlord /Tenant	178	A	-35.0%	-96
Misdemeanor	1,876	▼	-2.6%	-51
Other	606	A	+1.8%	+11
Protective Orders	74	A	+111.4%	+39
GRAND TOTAL	7,985	▼	-7.1%	-607

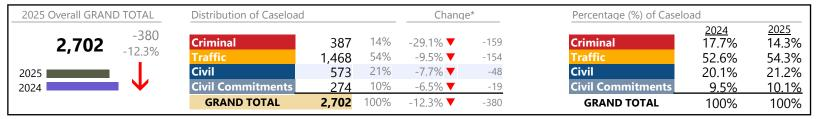
^{*} Compared to same time period as previous year

^{**} Case Type Categories are defined in the 2017 Virginia Judicial Workload Assessment

January 2025 thru April 2025 Dispositions (Compared to January 2024 thru April 2024)

Salem

District: 23 FIPS: 775



Dispositions by Division & Code

Division	Case Type Description	Code	Summary	Change	% Change	Absolute Change
Criminal	Misdemeanor	M	250	▼	-30.9%	-112
Criminal	Felony	F	80	▼	-26.6%	-29
	Capias	CA	27	▼	-18.2%	-6
	Show Cause	SC	22	▼	-26.7%	-8
	Civil Violation	CV	8	▼	-33.3%	-4
	Total		387	▼	-29.1%	-159
Traffic	Infraction	I	1,199	▼	-6.5%	-84
Hairic	Misdemeanor	M	232	▼	-27.3%	-87
	Show Cause	SC	23	A	+155.6%	+14
	Capias	CA	7	A	+133.3%	+4
	Felony	F	6	▼	-25.0%	-2
	Restricted Operators License	RL	1_		_	+1
	Total		1,468	▼	-9.5%	-154
Civil	Warrant in Debt	WD	224	A	+10.3%	+21
Civii	Garnishment	GA	119	A	+10.2%	+11
	Unlawful Detainer	UD	80	▼	-52.7%	-89
	Detinue	DT	31	A	+14.8%	+4
	Other	OT	28	▼	-9.7%	-3
	Admin License	AL	20	▼	-41.2%	-14
	Abstract	AJ	11	A	+266.7%	+8
	Interrogatory	IN	11	A	+120.0%	+6
	Show Cause	SC	11	\leftrightarrow		-
	Preliminary Protective Order	PP	10	▼	-16.7%	-2
	Protective Order	PO	8	A	+33.3%	+2
	Impoundment	IM	7	▼	-30.0%	-3
	Tenants Assertion	TA	6	A	-	+6
	Bond Forfeiture	BF	2	A	+100.0%	+1
	Counterclaim	CC	2	A	-	+2
	Capias	CA	1	A	-	+1
	Motion for Judgment	MJ	1	\leftrightarrow		-
	Petition-Restore Arms	PR	1		_	+1
	Total		573	▼	-7.7%	-48
Civil	Mental Commitment	MC	182	▼	-3.2%	-6
Commitment	Temporary Detention Order	TD	54	▼	-12.9%	-8
Communent	Medical Emergency Temporary Detention Order	MT	14	A	+55.6%	+5
	Emergency Custody Order	EC	13	▼	-31.6%	-6
	Other	ОТ	11	▼	-26.7%	-4
	Total		274	▼	-6.5%	-19
	GRAND TOTAL		2,702	▼	-12.3%	-380

Dispositions by Major Case Category**

Category	Summary	Change	% Change	Absolute Change
Felony	86	▼	-26.5%	-31
Garnishment	130	A	+15.0%	+17
General Civil	259	A	+11.2%	+26
Infraction/Civil Violation	1,207	▼	-6.8%	-88
Involuntary Civil Commitments	11	▼	-26.7%	-4

 $[\]ensuremath{^{*}}$ Compared to same time period as previous year

^{**} Case Type Categories are defined in the 2017 Virginia Judicial Workload Assessment

CPSS - GCMS CASELOAD STATISTICS OF THE GENERAL DISTRICT COURTS
January 2025 thru April 2025 Dispositions (Compared to January 2024 thru April 2024)

RTS			Salem
)		Distri	ct: 23 FIPS: 775
86	A	-49.1%	-83
483	A	-29.1%	-198
422	_	-4.3%	-19

Landland (Tanad	96		40.40/	0.3
Landlord /Tenant	86		-49.1%	-83
Misdemeanor	483	A	-29.1%	-198
Other	422	A	-4.3%	-19
Protective Orders	18	A		0
GRAND TOTAL	2,702	▼	-12.3%	-380

Amhers

January 2025 thru April 2025 Dispositions (Compared to January 2024 thru April 2024)

District: 24 FIPS: 009

2025 Overall GRAND TOTAL	Distribution of Caseload			Chanc	ge*	Percentage (%) of Caseload		
3,809 ^{+1,122} _{41.8%}	Criminal Traffic	482 2,564	13% 67%	31.7% ▲ 45.0% ▲	+116 +796	Criminal Traffic	2024 13.6% 65.8%	2025 12.7% 67.3%
2025	Civil Commitments	725 38	19% 1%	38.4% ▲ 31.0% ▲	+201	Civil Commitments	19.5% 1.1%	19.0% 1.0%
	GRAND TOTAL	3,809	100%	41.8% ▲	+1,122	GRAND TOTAL	100%	100%

Dispositions by Division & Code

Division	Case Type Description	Code	Summary	Change	% Change	Absolute Change
Criminal	Misdemeanor	M	271	A	+30.3%	+63
Criminal	Felony	F	117	A	+30.0%	+27
	Show Cause	SC	44	A	+12.8%	+5
	Capias	CA	39	A	+56.0%	+14
	Civil Violation	CV	8	A	+300.0%	+6
	Motion	MO	3	A	+50.0%	+1
	Total		482	A	31.7%	+116
Traffic	Infraction	I	2,004	A	+38.3%	+555
Hailic	Misdemeanor	M	521	A	+79.0%	+230
	Show Cause	SC	19	A	+58.3%	+7
	Capias	CA	11	A	+83.3%	+5
	Civil Violation	CV	5	A	+25.0%	+1
	Felony	F	4	A	+33.3%	+1
	Motion	MO	0	▼	-100.0%	-3
	Total		2,564	A	45.0%	+796
Civil	Warrant in Debt	WD	374	A	+90.8%	+178
CIVII	Garnishment	GA	167	A	+16.8%	+24
	Unlawful Detainer	UD	58	▼	-18.3%	-13
	Other	OT	30	▼	-6.3%	-2
	Admin License	AL	18	A	+100.0%	+9
	Detinue	DT	16	A	+14.3%	+2
	Preliminary Protective Order	PP	16	A	+33.3%	+4
	Interrogatory	IN	11	▼	-21.4%	-3
	Show Cause	SC	10	▼	-9.1%	-1
	Protective Order	PO	9	▼	-18.2%	-2
	Bond Forfeiture	BF	6	A	+50.0%	+2
	Abstract	AJ	5	A	+66.7%	+2
	Impoundment	IM	2	\leftrightarrow		-
	Motion for Judgment	MJ	2	A	-	+2
	Petition-Restore Arms	PR	1	A	-	+1
	Capias	CA	0		-100.0%	-2
	Total		725	A	38.4%	+201
Civil	Temporary Detention Order	TD	33	A	+65.0%	+13
Commitments	Emergency Custody Order	EC	5	▼	-44.4%	-4
Communication	Total		38	A	31.0%	+9
	GRAND TOTAL		3,809	A	41.8%	+1,122

Category	Summary	Change	% Change	Absolute Change
Felony	121	A	+30.1%	+28
Garnishment	178	▼	+13.4%	+21
General Civil	396	A	+83.3%	+180
Infraction/Civil Violation	2,017	A	+38.6%	+562
Landlord /Tenant	58	▼	-18.3%	-13
Misdemeanor	792	A	+58.7%	+293
Other	222	A	+28.3%	+49

 $[\]ensuremath{^{*}}$ Compared to same time period as previous year

^{**} Case Type Categories are defined in the 2017 Virginia Judicial Workload Assessment

The data reported reflect the case management system. The case types reported may not necessitate judicial involvement.

January 2025 thru April 2025 Dispositions (Compared to January 2024 thru April 2024)

Amherst
District: 24 FIPS: 009

 Protective Orders
 25
 ▲
 +8.7%
 +3.7%

 GRAND TOTAL
 3,809
 ▲
 41.8%
 +1,122

January 2025 thru April 2025 Dispositions (Compared to January 2024 thru April 2024)

BedfordDistrict: 24 FIPS: 019

2025 Overall GRAND TOTAL Distribution of Caseload Change* Percentage (%) of Caseload 2024 20.1% 2025 +750 17.3% 17% Criminal +36 Criminal 4,131 715 5.3% ▲ 22.2% 2,058 50% 49.8% 37.8% ▲ +564 44.2% Civil Civil 1,295 31% 12.7% +146 34.0% 31.3% 2025 ▮ **Civil Commitments** 2% 2024 6.8% ▲ +4 **Civil Commitments** 1.7% 1.5% 63 **GRAND TOTAL** 4,131 100% 22.2% 🔺 +750 **GRAND TOTAL** 100% 100%

Dispositions by Division & Code

Division	Case Type Description	Code	Summary	Change	% Change	Absolute Change
Cuiroinal	Misdemeanor	M	356	A	+2.0%	+7
Criminal	Felony	F	223	_ _	+12.1%	+24
	Capias	CA	82	A	+41.4%	+24
	Show Cause	SC	43	▼	-28.3%	-17
	Civil Violation	CV	9	▼	-30.8%	-4
	Restricted Operators License	RL	2	A	-	+2
	Total		715	A	5.3%	+36
Traffic	Infraction	I	1,520	A	+36.3%	+405
Haine	Misdemeanor	M	367	A	+34.9%	+95
	Show Cause	SC	82	A	+54.7%	+29
	Capias	CA	74	A	+60.9%	+28
	Felony	F	11	A	+57.1%	+4
	Civil Violation	CV	3	A	-	+3
	Other	0	1	A	-	+1
	Restricted Operators License	RL	0		-100.0%	-1
	Total		2,058	A	37.8%	+564
Civil	Warrant in Debt	WD	756	A	+34.0%	+192
CIVII	Garnishment	GA	284	A	+4.4%	+12
	Unlawful Detainer	UD	75	▼	-7.4%	-6
	Other	OT	39	▼	-23.5%	-12
	Interrogatory	IN	26	A	+30.0%	+6
	Preliminary Protective Order	PP	26	▼	-45.8%	-22
	Detinue	DT	22	A	+57.1%	+8
	Impoundment	IM	21	▼	-12.5%	-3
	Protective Order	PO	15	▼	-65.1%	-28
	Admin License	AL	11	A	+22.2%	+2
	Show Cause	SC	10	A	+150.0%	+6
	Abstract	AJ	3	▼	-70.0%	-7
	Bond Forfeiture	BF	2	A	+100.0%	+1
	Capias	CA	2	\leftrightarrow		-
	Counterclaim	CC	1	▼	-66.7%	-2
	Petition-Restore Arms	PR	1	▼	-50.0%	-1
	Tenants Assertion	TA	1	\leftrightarrow		-
	Total		1,295	A	12.7%	+146
Civil	Temporary Detention Order	TD	39	\leftrightarrow		-
Commitments	Emergency Custody Order	EC	24		+20.0%	+4
Commitments	Total		63	A	6.8%	+4
	GRAND TOTAL		4,131	A	22.2%	+750

Category	Summary	Change	% Change	Absolute Change
Felony	234	A	+13.6%	+28
Garnishment	310	A	+6.2%	+18
General Civil	784	A	+33.6%	+197
Infraction/Civil Violation	1,533	A	+35.9%	+405
Landlord /Tenant	76	▼	-7.3%	-6
Misdemeanor	725	A	+16.6%	+103

^{*} Compared to same time period as previous year

^{**} Case Type Categories are defined in the 2017 Virginia Judicial Workload Assessment

The data reported reflect the case management system. The case types reported may not necessitate judicial involvement.

January 2025 thru April 2025 Dispositions (Compared to January 2024 thru April 2024)

Bedford District: 24 FIPS: 019

GRAND TOTAL	4,131	<u> </u>	22.2%	±750
Protective Orders	41	▼	-54.9%	-50
Other	428	A	+14.7%	+55

Campbell District: 24 FIPS: 031

January 2025 thru April 2025 Dispositions (Compared to January 2024 thru April 2024)

2025 Overall GRAND	TOTAL	Distribution of Caseload		Change*			Percentage (%) of Caselo		
	-338							<u>2024</u>	<u>2025</u>
3,428		Criminal	467	14%	0.6% ▲	+3	Criminal	12.3%	13.6%
0,120	-9.0%	Traffic	1,626	47%	-16.4% T	-318	Traffic	51.6%	47.4%
2025		Civil	1,291	38%	-1.5% ▼	-20	Civil	34.8%	37.7%
2024	$oldsymbol{\Psi}$	Civil Commitments	44	1%	-6.4% ▼	-3	Civil Commitments	1.2%	1.3%
		GRAND TOTAL	3,428	100%	-9.0% ▼	-338	GRAND TOTAL	100%	100%

Dispositions by Division & Code

Division	Case Type Description	Code	Summary	Change	% Change	Absolute Change
Crimainal	Misdemeanor	M	240	▼	-9.1%	-24
Criminal	Felony	F	119	A	+7.2%	+8
	Capias	CA	50	A	+35.1%	+13
	Show Cause	SC	43	A	+7.5%	+3
	Restricted Operators License	RL	10	A	+150.0%	+6
	Civil Violation	CV	5	▼	-37.5%	-3
	Total		467	A	0.6%	+3
Traffic	Infraction	I	1,258	▼	-20.0%	-315
Hailic	Misdemeanor	M	304	▼	-1.3%	-4
	Show Cause	SC	40	A	+25.0%	+8
	Capias	CA	19	A	+5.6%	+1
	Felony	F	3	▼	-57.1%	-4
	Other	0	1	A	-	+1
	Restricted Operators License	RL	1	\leftrightarrow		-
	Civil Violation	CV	0	▼	-100.0%	-5
	Total		1,626	▼	-16.4%	-318
Civil	Warrant in Debt	WD	737	A	+1.7%	+12
Civii	Garnishment	GA	273	A	+42.2%	+81
	Unlawful Detainer	UD	114	▼	-49.6%	-112
	Other	OT	44	▼	-10.2%	-5
	Preliminary Protective Order	PP	28	▼	-12.5%	-4
	Protective Order	PO	17	A	+13.3%	+2
	Admin License	AL	15	▼	-16.7%	-3
	Interrogatory	IN	13	A	+18.2%	+2
	Show Cause	SC	11	A	+450.0%	+9
	Detinue	DT	9	▼	-47.1%	-8
	Impoundment	IM	7	▼	-41.7%	-5
	Bond Forfeiture	BF	6	A	+200.0%	+4
	Abstract	AJ	4	▼	-20.0%	-1
	Tenants Assertion	TA	4	A	+100.0%	+2
	Counterclaim	CC	3	A	+200.0%	+2
	Petition-Restore Arms	PR	3	A	+200.0%	+2
	Capias	CA	2	A	-	+2
	Restricted Operators License	RL	1	A	_	+1
	Crossclaim	CR	0	▼	-100.0%	-1
	Total		1,291	▼	-1.5%	-20
Civil	Temporary Detention Order	TD	23	▼	-28.1%	-9
Commitments	Emergency Custody Order	EC	18	A	+28.6%	+4
Communication	Medical Emergency Custody Order	ME	1	A	-	+1
	Medical Emergency Temporary Detention Order	MT	1	\leftrightarrow		-
	Petition	PT	1	A	-	+1
	Total		44	▼	-6.4%	-3
GRAND TOTAL			3,428	▼	-9.0%	-338

The data reported reflect the case management system. The case types reported may not necessitate judicial involvement.

5/12/2025 12:55:02PM

^{*} Compared to same time period as previous year

^{**} Case Type Categories are defined in the 2017 Virginia Judicial Workload Assessment

January 2025 thru April 2025 Dispositions (Compared to January 2024 thru April 2024)

CampbellDistrict: 24 FIPS: 031

Dispositions by Major Case Category**							
Category	Summary	Change	% Change	Absolute Change			
Felony	122	▼	+3.4%	+4			
Garnishment	286	A	+40.9%	+83			
General Civil	752	A	+0.4%	+3			
Infraction/Civil Violation	1,264	A	-20.3%	-322			
Involuntary Civil Commitments	1	A	-	+1			
Landlord /Tenant	118	A	-48.2%	-110			
Misdemeanor	556	A	-3.6%	-21			
Other	284	A	+10.1%	+26			
Protective Orders	45		-4.3%	-2			
GRAND TOTAL	3,428	▼	-9.0%	-338			

^{*} Compared to same time period as previous year

^{**} Case Type Categories are defined in the 2017 Virginia Judicial Workload Assessment

LynchburgDistrict: 24 FIPS: 680

January 2025 thru April 2025 Dispositions (Compared to January 2024 thru April 2024)

2025 Overall GRAND TOTAL Distribution of Caseload Percentage (%) of Caseload Change* 2025 22.0% 2024 24.8% +229 22% Criminal -8.3% **▼** -154 Criminal 7,713 1,699 3.1% +313 2,600 34% 33.7% 13.7% ▲ 30.6% Civil Civil 3,082 40% 2.3% 🛦 +69 40.3% 40.0% 2025 **Civil Commitments** 4% 2024 332 0.3% +1 **Civil Commitments** 4.4% 4.3% **GRAND TOTAL** 7,713 100% +229 3.1% ▲ **GRAND TOTAL** 100% 100%

Dispositions by Division & Code

Division	Case Type Description	Code	Summary	Change	% Change	Absolute Change
Criminal	Misdemeanor	M	922	▼	-7.1%	-70
Criminai	Felony	F	430	▼	-8.5%	-40
	Capias	CA	188	▼	-6.5%	-13
	Show Cause	SC	133	▼	-15.8%	-25
	Civil Violation	CV	17	\leftrightarrow		-
	Motion	MO	9	▼	-40.0%	-6
	Total		1,699	▼	-8.3%	-154
Traffic	Infraction	I	1,781	A	+13.2%	+207
Hallic	Misdemeanor	M	665	A	+7.3%	+45
	Show Cause	SC	74	A	+131.3%	+42
	Capias	CA	63	A	+65.8%	+25
	Felony	F	13	▼	-18.8%	-3
	Civil Violation	CV	2	A	-	+2
	Other	0	1	\Leftrightarrow		-
	Restricted Operators License	RL	1	▼	-75.0%	-3
	Motion	MO	0	▼	-100.0%	-2
	Total		2,600	A	13.7%	+313
Civil	Warrant in Debt	WD	1,478	A	+31.7%	+356
Civii	Garnishment	GA	538	A	+14.2%	+67
	Unlawful Detainer	UD	423	▼	-33.8%	-216
	Detinue	DT	187	▼	-6.5%	-13
	Other	OT	117		-15.2%	-21
	Protective Order	PO	71	A	+14.5%	+9
	Preliminary Protective Order	PP	70	▼	-17.6%	-15
	Impoundment	IM	54	A	+20.0%	+9
	Interrogatory	IN	47	▼	-33.8%	-24
	Bond Forfeiture	BF	24	▼	-56.4%	-31
	Show Cause	SC	24	▼	-33.3%	-12
	Abstract	AJ	22	▼	-33.3%	-11
	Admin License	AL	20	▼	-31.0%	-9
	Counterclaim	CC	3	A	+50.0%	+1
	Capias	CA	1	▼	-88.9%	-8
	Motion for Judgment	MJ	1	▼	-80.0%	-4
	Petition-Restore Arms	PR	1	▼	-50.0%	-1
	Tenants Assertion	TA	1	▼	-87.5%	-7
	Crossclaim	CR	0	▼	-100.0%	-1
	Total		3,082	A	2.3%	+69
Civil	Temporary Detention Order	TD	133	A	+30.4%	+31
Commitments	Mental Commitment	MC	124	▼	-14.5%	-21
Communents	Emergency Custody Order	EC	70	▼	-13.6%	-11
	Medical Emergency Temporary Detention Order	MT	3	A	+50.0%	+1
	Other	ОТ	1	A	_	+1
	Petition	PT	1	\leftrightarrow		
	Total		332	A	0.3%	+1
	GRAND TOTAL		7,713	A	3.1%	+229

 $[\]ensuremath{^{*}}$ Compared to same time period as previous year

^{**} Case Type Categories are defined in the 2017 Virginia Judicial Workload Assessment

January 2025 thru April 2025 Dispositions (Compared to January 2024 thru April 2024)

LynchburgDistrict: 24 FIPS: 680

Dispositions by Major Case Category**				
Category	Summary	Change	% Change	Absolute Change
Felony	443	▼	-8.8%	-43
Garnishment	585	▼	+7.9%	+43
General Civil	1,683	▼	+25.7%	+344
Infraction/Civil Violation	1,801	A	+13.1%	+209
Involuntary Civil Commitments	2	A	+100.0%	+1
Landlord /Tenant	424	▼	-34.5%	-223
Misdemeanor	1,588	▼	-1.7%	-28
Other	1,046	▼	-6.1%	-68
Protective Orders	141	▼	-4.1%	-6
GRAND TOTAL	7,713	A	3.1%	+229

^{*} Compared to same time period as previous year The data reported reflect the case management system. The case types reported may not necessitate judicial involvement.

^{**} Case Type Categories are defined in the 2017 Virginia Judicial Workload Assessment

January 2025 thru April 2025 Dispositions (Compared to January 2024 thru April 2024)

Nelson

District: 24 FIPS: 125

2025 Overall GRAND	TOTAL	Distribution of Caseload			Chang	e*	Percentage (%) of Caselo	Percentage (%) of Caseload	
1,774	+316 21.7%	Criminal Traffic	166 1,402	9% 79%	-25.6% ▼ 34.7% ▲	-57 +361	Criminal Traffic	<u>2024</u> 15.3% 71.4%	2025 9.4% 79.0%
2025	lack	Civil	182	10%	7.7% ▲	+13	Civil	11.6%	10.3%
2024		Civil Commitments	24	1%	-4.0% V	-1	Civil Commitments	1.7%	1.4%
		GRAND TOTAL	1,774	100%	21.7% ▲	+316	GRAND TOTAL	100%	100%

Dispositions by Division & Code

Division	Case Type Description	Code	Summary	Change	% Change	Absolute Change
Criminal	Misdemeanor	M	110	▼	-20.9%	-29
Criminal	Felony	F	35	▼	-44.4%	-28
	Show Cause	SC	11	A	+22.2%	+2
	Capias	CA	8	▼	-11.1%	-1
	Civil Violation	CV	2	▼	-33.3%	-1
	Total		166	▼	-25.6%	-57
Traffic	Infraction	I	1,198	A	+40.9%	+348
Hailic	Misdemeanor	M	196	A	+12.0%	+21
	Show Cause	SC	4	▼	-33.3%	-2
	Capias	CA	1	▼	-83.3%	-5
	Felony	F	1	▼	-66.7%	-2
	Other	0	1	A	-	+1
	Restricted Operators License	RL	1	\leftrightarrow		-
	Total		1,402	A	34.7%	+361
Civil	Warrant in Debt	WD	117	A	+60.3%	+44
Civii	Garnishment	GA	37	▼	-22.9%	-11
	Other	OT	7	A	-36.4%	-4
	Unlawful Detainer	UD	7	▼	-30.0%	-3
	Preliminary Protective Order	PP	4	▼	-55.6%	-5
	Interrogatory	IN	3	A	+200.0%	+2
	Admin License	AL	2	▼	-50.0%	-2
	Show Cause	SC	2	A	-	+2
	Counterclaim	CC	1	A	-	+1
	Detinue	DT	1	▼	-50.0%	-1
	Protective Order	PO	1	▼	-80.0%	-4
	Abstract	AJ	0	▼	-100.0%	-2
	Impoundment	IM	0	▼	-100.0%	-3
	Motion for Judgment	MJ	0	▼	-100.0%	-1
	Total		182	A	7.7%	+13
Civil	Temporary Detention Order	TD	15	▼	-6.3%	-1
Commitments	Emergency Custody Order	EC	9	\leftrightarrow		_
communicate	Total		24	▼	-4.0%	-1
·	GRAND TOTAL		1,774	A	21.7%	+316

Category	Summary	Change	% Change	Absolute Change
Felony	36	▼	-45.5%	-30
Garnishment	40	A	-18.4%	-9
General Civil	119	A	+56.6%	+43
Infraction/Civil Violation	1,201	A	+40.8%	+348
Landlord /Tenant	7	▼	-30.0%	-3
Misdemeanor	307	▼	-2.5%	-8
Other	59	A	-21.3%	-16
Protective Orders	5	▼	-64.3%	-9
GRAND TOTAL	1,774	A	21.7%	+316

 $[\]ensuremath{^{*}}$ Compared to same time period as previous year

^{**} Case Type Categories are defined in the 2017 Virginia Judicial Workload Assessment

The data reported reflect the case management system. The case types reported may not necessitate judicial involvement.

Nelson
District: 24 FIPS: 125

January 2025 thru April 2025 Dispositions (Compared to January 2024 thru April 2024)

AlleghanyDistrict: 25 FIPS: 005

January 2025 thru April 2025 Dispositions (Compared to January 2024 thru April 2024)

2025 Overall GRANI	D TOTAL	Distribution of Caseload			Chang	e*	Percentage (%) of Caselo	oad	
3,590	+871 32.0%	Criminal Traffic	291 2.716	8% 76%	-18.3% ▼ 46.7% ▲	-65 +864	Criminal Traffic	<u>2024</u> 13.1% 68.1%	2025 8.1% 75.7%
2025	lack	Civil	477	13%	21.7% ▲	+85	Civil	14.4%	13.3%
2024	ı	Civil Commitments	106	3%	-10.9% ▼	-13	Civil Commitments	4.4%	3.0%
		GRAND TOTAL	3,590	100%	32.0% ▲	+871	GRAND TOTAL	100%	100%

Dispositions by Division & Code

Division	Case Type Description	Code	Summary	Change	% Change	Absolute Change
Criminal	Misdemeanor	M	185	▼	-13.1%	-28
Criminai	Felony	F	67	▼	-40.2%	-45
	Capias	CA	25	A	+47.1%	+8
	Show Cause	SC	9	A	+200.0%	+6
	Civil Violation	CV	5	▼	-54.5%	-6
	Total		291	▼	-18.3%	-65
Traffic	Infraction	I	2,244	A	+50.4%	+752
Haine	Misdemeanor	M	425	A	+29.2%	+96
	Capias	CA	43	A	+126.3%	+24
	Show Cause	SC	4	▼	-33.3%	-2
	Civil Violation	CV	0	▼	-100.0%	-2
	Felony	F	0		-100.0%	-4
	Total		2,716	A	46.7%	+864
Civil	Warrant in Debt	WD	231	A	+57.1%	+84
Civii	Garnishment	GA	125	A	+30.2%	+29
	Other	OT	42	A	+75.0%	+18
	Unlawful Detainer	UD	36	▼	-51.4%	-38
	Preliminary Protective Order	PP	14	A	+16.7%	+2
	Protective Order	PO	9	A	+12.5%	+1
	Detinue	DT	6	▼	-57.1%	-8
	Admin License	AL	5	▼	-61.5%	-8
	Abstract	AJ	3	A	-	+3
	Show Cause	SC	2	\leftrightarrow		-
	Tenants Assertion	TA	2	A	-	+2
	Impoundment	IM	1	A	-	+1
	Interrogatory	IN	1	\leftrightarrow		-
	Petition-Restore Arms	PR	0	V	-100.0%	-1
	Total		477		21.7%	+85
Civil	Other	OT	40	A	+66.7%	+16
Commitments	Mental Commitment	MC	31	▼	-20.5%	-8
	Temporary Detention Order	TD	22	▼	-21.4%	-6
	Emergency Custody Order	EC	13	▼	-45.8%	-11
	Medical Emergency Temporary Detention Order	MT	0		-100.0%	-4
	Total		106	▼	-10.9%	-13
	GRAND TOTAL		3,590	A	32.0%	+871

Summary	Change	% Change	Absolute Change
67	▼	-42.2%	-49
126	A	+29.9%	+29
239	A	+47.5%	+77
2,249	▼	+49.4%	+744
40	A	+66.7%	+16
38	A	-48.6%	-36
610	A	+12.5%	+68
198	A	+10.6%	+19
	67 126 239 2,249 40 38 610	67 126	67 ▼ -42.2% 126 ▲ +29.9% 239 ▲ +47.5% 2,249 ▼ +49.4% 40 ▲ +66.7% 38 ▲ -48.6% 610 ▲ +12.5%

 $[\]ensuremath{^{\star}}$ Compared to same time period as previous year

^{**} Case Type Categories are defined in the 2017 Virginia Judicial Workload Assessment

The data reported reflect the case management system. The case types reported may not necessitate judicial involvement.

January 2025 thru April 2025 Dispositions (Compared to January 2024 thru April 2024)

AlleghanyDistrict: 25 FIPS: 005

Protective Orders 23 +15.0% 3,590 **GRAND TOTAL** 32.0%

* Compared to same time period as previous year ** Case Type Categories are defined in the 2017 Virginia Judicial Workload Assessment The data reported reflect the case management system. The case types reported may not necessitate judicial involvement.

Augusta
District: 25 FIPS: 015

January 2025 thru April 2025 Dispositions (Compared to January 2024 thru April 2024)

2025 Overall GRAND TOTAL	Distribution of Caseload			Chanc	ge*	Percentage (%) of Caselo	oad	
7,775 +1,488 23.7%	Criminal Traffic	729 5.916	9% 76%	-10.2% ▼ 33.6% ▲	-83 +1.487	Criminal Traffic	<u>2024</u> 12.9% 70.4%	2025 9.4% 76.1%
2025	Civil Civil Commitments	908	12% 3%	14.2% ▲ -11.6% ▼	+113	Civil Civil Commitments	12.6% 4.0%	11.7% 2.9%
	GRAND TOTAL	7,775	100%	23.7% ▲	+1,488	GRAND TOTAL	100%	100%

Dispositions by Division & Code

Division	Case Type Description	Code	Summary	Change	% Change	Absolute Change
Criminal	Misdemeanor	M	373	▼	-7.7%	-31
Criminal	Felony	F	161	▼	-35.6%	-89
	Capias	CA	120	A	+39.5%	+34
	Show Cause	SC	54	A	+3.8%	+2
	Civil Violation	CV	21	A	+5.0%	+1
	Total		729	▼	-10.2%	-83
Traffic	Infraction	I	4,974	A	+37.5%	+1,357
Hallic	Misdemeanor	M	872	A	+18.3%	+135
	Capias	CA	32	▼	-31.9%	-15
	Show Cause	SC	19	A	+26.7%	+4
	Felony	F	16	A	+45.5%	+5
	Other	0	3	A	+200.0%	+2
	Civil Violation	CV	0	▼	-100.0%	-1
	Total		5,916	A	33.6%	+1,487
Civil	Warrant in Debt	WD	419	A	+23.6%	+80
Civii	Garnishment	GA	220	A	+41.0%	+64
	Unlawful Detainer	UD	85	▼	-41.4%	-60
	Other	OT	42	A	-6.7%	-3
	Admin License	AL	36	A	+2.9%	+1
	Preliminary Protective Order	PP	31	A	+6.9%	+2
	Zoning Violation	ZO	27	A	-	+27
	Protective Order	PO	13	A	+30.0%	+3
	Abstract	AJ	10	A	+66.7%	+4
	Detinue	DT	9	▼	-10.0%	-1
	Impoundment	IM	5	A	+66.7%	+2
	Interrogatory	IN	5	▼	-16.7%	-1
	Petition-Restore Arms	PR	3	A	+50.0%	+1
	Motion for Judgment	MJ	1	▼	-66.7%	-2
	Show Cause	SC	1	▼	-80.0%	-4
	Tenants Assertion	TA	1	A	-	+1
	Bond Forfeiture	BF	0		-100.0%	-1
	Total		908		14.2%	+113
Civil	Mental Commitment	MC	101	▼	-10.6%	-12
Commitment	Temporary Detention Order	TD	54	▼	-10.0%	-6
Committee	Emergency Custody Order	EC	50	▼	-10.7%	-6
	Petition	PT	8	▼	-38.5%	-5
	Other	ОТ	5	▼	-28.6%	-2
	Medical Emergency Temporary Detention Order	MT	4	A	+100.0%	+2
	Total		222	▼	-11.6%	-29
	GRAND TOTAL		7,775	A	23.7%	+1,488
	GRAND TOTAL		1,113		25.170	

Category	Summary	Change	% Change	Absolute Change
Felony	177	A	-32.2%	-84
Garnishment	225	A	+38.9%	+63
General Civil	436	A	+22.5%	+80
Infraction/Civil Violation	4,998	A	+37.3%	+1,359

 $[\]ensuremath{^{*}}$ Compared to same time period as previous year

^{**} Case Type Categories are defined in the 2017 Virginia Judicial Workload Assessment

The data reported reflect the case management system. The case types reported may not necessitate judicial involvement.

CPSS - GCMS CASELOAD STATISTICS OF THE GENERAL DISTRICT COUR	CPSS -	- GCMS CASELO	AD STATISTICS	OF THE GENERAL	. DISTRICT COURTS
--	--------	---------------	---------------	----------------	-------------------

January 2025 thru April 2025 Dispositions (Compared to January 2024 thru April 2024)

Augusta District: 25 FIPS: 015

Involuntary Civil Commitments	13	▼	-35.0%	-7
Landlord /Tenant	86	A	-40.7%	-59
Misdemeanor	1,272	A	+11.5%	+131
Other	524	A		0
Protective Orders	44	A	+12.8%	+5
GRAND TOTAL	7,775	A	23.7%	+1,488

January 2025 thru April 2025 Dispositions (Compared to January 2024 thru April 2024)

Bath District: 25 FIPS: 017

2025 Overall GRAND TOTAL Distribution of Caseload Change* Percentage (%) of Caseload 2024 5.0% 2025 9% +14 Criminal 58 31.8% ▲ Criminal 8.8% -25.0% 84% 84.4% 556 -29.6% **T** -234 89.9% Civil Civil -2.4% **▼** -1 4.8% 6.2% 2025 ■ 41 **Civil Commitments** 1% 33.3% 🔺 **Civil Commitments** 0.3% 0.6% 2024 4 +1 **GRAND TOTAL** 100% 659 -25.0% **T** -220 **GRAND TOTAL** 100% 100%

Dispositions by Division & Code

Division	Case Type Description	Code	Summary	Change	% Change	Absolute Change
Criminal	Misdemeanor	M	41	A	+13.9%	+5
Criminal	Felony	F	13	A	+550.0%	+11
	Capias	CA	2	▼	-33.3%	-1
	Civil Violation	CV	1	\Leftrightarrow		-
	Show Cause	SC	1	▼	-50.0%	-1
	Total		58	A	31.8%	+14
Traffic	Infraction	I	506	▼	-30.0%	-217
Haine	Misdemeanor	M	47	▼	-29.9%	-20
	Capias	CA	1	A	-	+1
	Other	0	1	A	-	+1
	Show Cause	SC	1	A	_	+1
	Total		556	▼	-29.6%	-234
Civil	Warrant in Debt	WD	24	A	+100.0%	+12
CIVII	Garnishment	GA	11	A	+57.1%	+4
	Unlawful Detainer	UD	4	A	+33.3%	+1
	Impoundment	IM	1	A	-	+1
	Other	OT	1	A	-83.3%	-5
	Admin License	AL	0	▼	-100.0%	-2
	Capias	CA	0	▼	-100.0%	-1
	Detinue	DT	0	▼	-100.0%	-1
	Interrogatory	IN	0	▼	-100.0%	-2
	Preliminary Protective Order	PP	0	▼	-100.0%	-3
	Protective Order	PO	0	▼	-100.0%	-4
	Show Cause	SC	0	▼	-100.0%	-1
	Total		41	▼	-2.4%	-1
Civil	Emergency Custody Order	EC	2	\leftrightarrow		-
Commitments	Temporary Detention Order	TD	2		+100.0%	+1
Commitments	Total		4	A	33.3%	+1
	GRAND TOTAL		659	▼	-25.0%	-220

Dispositions by Major Case Category**

Category	Summary	Change	% Change	Absolute Change
Felony	13	A	+550.0%	+11
Garnishment	11	▼	+22.2%	+2
General Civil	25	A	+92.3%	+12
Infraction/Civil Violation	508	A	-29.8%	-216
Landlord /Tenant	4	A	+33.3%	+1
Misdemeanor	88	▼	-14.6%	-15
Other	10	A	-44.4%	-8
Protective Orders	0	▼	-100.0%	-7
GRAND TOTAL	659	▼	-25.0%	-220

^{*} Compared to same time period as previous year

^{**} Case Type Categories are defined in the 2017 Virginia Judicial Workload Assessment

Botetourt

FIPS: 023

District: 25

January 2025 thru April 2025 Dispositions (Compared to January 2024 thru April 2024)

2025 Overall GRAND TOTAL Distribution of Caseload Change* Percentage (%) of Caseload 2024 7.1% 2025 5.7% 6% Criminal -18.1% **▼** -58 Criminal 262 4,572 1.8% 86% +168 85.9% 3,929 4.5% ▲ 83.7% Civil Civil 364 8% -6.2% **▼** -24 8.6% 8.0% 2025 ▮ **Civil Commitments** 0% 2024 -22.7% **T** -5 **Civil Commitments** 0.5% 0.4% 17 **GRAND TOTAL** 4,572 100% 1.8% ▲ +81 **GRAND TOTAL** 100% 100%

Dispositions by Division & Code

Division	Case Type Description	Code	Summary	Change	% Change	Absolute Change
Criminal	Misdemeanor	M	147	▼	-32.3%	-70
Criminai	Felony	F	74	A	+21.3%	+13
	Capias	CA	16	A	+14.3%	+2
	Show Cause	SC	13	▼	-23.5%	-4
	Civil Violation	CV	12	A	+9.1%	+1
	Total		262	▼	-18.1%	-58
Traffic	Infraction	I	3,171	▼	-0.7%	-23
Hailic	Misdemeanor	M	696	A	+27.2%	+149
	Capias	CA	39	A	+457.1%	+32
	Show Cause	SC	16	A	+45.5%	+5
	Felony	F	5	A	+400.0%	+4
	Restricted Operators License	RL	2	A	-	+2
	Civil Violation	CV	0	▼	-100.0%	-1
	Total	_	3,929	A	4.5%	+168
Civil	Warrant in Debt	WD	181	▼	-10.4%	-21
Civii	Garnishment	GA	93	A	+27.4%	+20
	Admin License	AL	26	A	+36.8%	+7
	Other	OT	15	▼	-6.3%	-1
	Unlawful Detainer	UD	11	▼	-75.0%	-33
	Impoundment	IM	8	A	+33.3%	+2
	Preliminary Protective Order	PP	8	A	+14.3%	+1
	Protective Order	PO	8	\Leftrightarrow		-
	Show Cause	SC	5	A	+400.0%	+4
	Interrogatory	IN	4	\leftrightarrow		-
	Motor Carrier	MC	2	A	-	+2
	Bond Forfeiture	BF	1	\Leftrightarrow		-
	Detinue	DT	1	▼	-50.0%	-1
	Overweight	OC	1	▼	-66.7%	-2
	Petition to Require Blood Test	BT	0	▼	-100.0%	-1
	Tenants Assertion	TA	0	▼	-100.0%	-1
	Total		364	▼	-6.2%	-24
Civil	Temporary Detention Order	TD	9	▼	-40.0%	-6
Commitments	Emergency Custody Order	EC	7	\Leftrightarrow		-
Commitments	Medical Emergency Temporary Detention Order	MT	1		-	+1
	Total		17	▼	-22.7%	-5
	GRAND TOTAL		4,572	A	1.8%	+81

Category	Summary	Change	% Change	Absolute Change
Felony	79	A	+27.4%	+17
Garnishment	97	A	+26.0%	+20
General Civil	185	▼	-10.6%	-22
Infraction/Civil Violation	3,186	A	-0.7%	-23
Landlord /Tenant	11	▼	-75.6%	-34
Misdemeanor	845	A	+10.6%	+81
Other	153	A	+36.6%	+41

^{*} Compared to same time period as previous year

^{**} Case Type Categories are defined in the 2017 Virginia Judicial Workload Assessment

The data reported reflect the case management system. The case types reported may not necessitate judicial involvement.

January 2025 thru April 2025 Dispositions (Compared to January 2024 thru April 2024)

BotetourtDistrict: 25 FIPS: 023

 Protective Orders
 16
 ▲
 +6.7%
 +

 GRAND TOTAL
 4,572
 ▲
 1.8%
 +8

Buena VistaDistrict: 25 FIPS: 530

January 2025 thru April 2025 Dispositions (Compared to January 2024 thru April 2024)

2025 Overall GRAND TOTAL	Distribution of Caseload			Chang	e*	Percentage (%) of Caselo	oad	
672 +154 29.7%	Criminal Traffic	68 468	10% 70%	-41.9% ▼ 62.5% ▲	-49 +180	Criminal Traffic	<u>2024</u> 22.6% 55.6%	2025 10.1% 69.6%
2025	Civil Commitments	130	19% 1%	21.5% ▲ 0.0%	+23	Civil Commitments	20.7% 1.2%	19.3% <u>0.9%</u>
2021	GRAND TOTAL	672	100%	29.7% ▲	+154	GRAND TOTAL	100%	100%

Dispositions by Division & Code

Division	Case Type Description	Code	Summary	Change	% Change	Absolute Change
Criminal	Misdemeanor	M	45	▼	-29.7%	-19
Criminal	Felony	F	12	▼	-60.0%	-18
	Show Cause	SC	6	▼	-25.0%	-2
	Capias	CA	3	▼	-75.0%	-9
	Civil Violation	CV	2	▼	-33.3%	-1
	Total		68	▼	-41.9%	-49
Traffic	Infraction	I	394	A	+93.1%	+190
Traine	Misdemeanor	M	60	▼	-6.3%	-4
	Capias	CA	9	▼	-43.8%	-7
	Felony	F	3	A	+200.0%	+2
	Show Cause	SC	2	\Leftrightarrow		-
	Civil Violation	CV	0		-100.0%	-1
	Total		468	A	62.5%	+180
Civil	Warrant in Debt	WD	74	A	+155.2%	+45
CIVII	Garnishment	GA	34	A	+25.9%	+7
	Other	OT	9	\leftrightarrow		-
	Unlawful Detainer	UD	9	▼	-64.0%	-16
	Admin License	AL	2	▼	-71.4%	-5
	Interrogatory	IN	1	\leftrightarrow		-
	Show Cause	SC	1	A	_	+1
	Bond Forfeiture	BF	0	▼	-100.0%	-1
	Preliminary Protective Order	PP	0	▼	-100.0%	-5
	Protective Order	РО	0	▼	-100.0%	-3
	Total		130	A	21.5%	+23
Civil	Mental Commitment	МС	3	A	-	+3
Commitments	Temporary Detention Order	TD	2	▼	-50.0%	-2
	Medical Emergency Temporary Detention Order	MT	1	A	-	+1
	Emergency Custody Order	EC	0	▼	-100.0%	-2
	Total		6		0.0%	0
	GRAND TOTAL		672	A	29.7%	+154

Dispositions by Major Case Category**

Summary	Change	% Change	Absolute Change
15	A	-51.6%	-16
35	A	+25.0%	+7
74	A	+155.2%	+45
396	▼	+90.4%	+188
9	▼	-64.0%	-16
105	▼	-18.0%	-23
38	A	-37.7%	-23
0	▼	-100.0%	-8
672	A	29.7%	+154
	15 35 74 396 9 105 38 0	15 35 74 396 9 105 38 0	15

^{*} Compared to same time period as previous year

^{**} Case Type Categories are defined in the 2017 Virginia Judicial Workload Assessment

January 2025 thru April 2025 Dispositions (Compared to January 2024 thru April 2024)

Craig
District: 25 FIPS: 045

2025 Overall GRAND TOTAL Distribution of Caseload Percentage (%) of Caseload Change* 2025 <u>2024</u> 15.5% 14% Criminal -9 Criminal 14.4% 38 -19.1% **▼** -13.2% 63% -19.8% **T** 62.9% 166 -41 68.1% Civil Civil 59 22% 25.5% ▲ +12 15.5% 22.3% 2025 ■ -66.<u>7%</u> ▼ **Civil Commitments** 0% 2024 **Civil Commitments** 1.0% 0.4% **GRAND TOTAL** 100% 264 -13.2% **▼** -40 **GRAND TOTAL** 100% 100%

Dispositions by Division & Code

Division	Case Type Description	Code	Summary	Change	% Change	Absolute Change
Criminal	Misdemeanor	M	19	▼	-50.0%	-19
Criminai	Felony	F	12	A	+140.0%	+7
	Civil Violation	CV	3	A	-	+3
	Capias	CA	2	A	-	+2
	Show Cause	SC	2	▼	-50.0%	-2
	Total		38	▼	-19.1%	-9
Traffic	Infraction	I	135	▼	-24.6%	-44
Haine	Misdemeanor	M	25	\Leftrightarrow		-
	Show Cause	SC	4	A	-	+4
	Capias	CA	2	▼	-33.3%	-1
	Total		166	▼	-19.8%	-41
Civil	Warrant in Debt	WD	33	A	+153.8%	+20
CIVII	Garnishment	GA	18	A	+157.1%	+11
	Impoundment	IM	2	\leftrightarrow		-
	Other	OT	2	▼	-33.3%	-1
	Admin License	AL	1	▼	-50.0%	-1
	Preliminary Protective Order	PP	1	A	-	+1
	Protective Order	PO	1	\leftrightarrow		-
	Show Cause	SC	1	A	-	+1
	Detinue	DT	0	▼	-100.0%	-1
	Interrogatory	IN	0	▼	-100.0%	-2
	Tenants Assertion	TA	0	▼	-100.0%	-5
	Unlawful Detainer	UD	0	▼	-100.0%	-11
	Total		59	A	25.5%	+12
Civil	Temporary Detention Order	TD	1	\leftrightarrow		-
ommitments	Emergency Custody Order	EC	0	▼	-100.0%	-2
	Total		1	▼	-66.7%	-2
	GRAND TOTAL		264	▼	-13.2%	-40

Dispositions by Major Case Category**

Category	Summary	Change	% Change	Absolute Change
Felony	12	A	+140.0%	+7
Garnishment	18	A	+100.0%	+9
General Civil	34	A	+126.7%	+19
Infraction/Civil Violation	138	_	-22.9%	-41
Landlord /Tenant	0	▼	-100.0%	-16
Misdemeanor	44	▼	-30.2%	-19
Other	16	A		0
Protective Orders	2	A	+100.0%	+1
GRAND TOTAL	264	▼	-13.2%	-40

^{*} Compared to same time period as previous year

^{**} Case Type Categories are defined in the 2017 Virginia Judicial Workload Assessment

January 2025 thru April 2025 Dispositions (Compared to January 2024 thru April 2024)

Highland District: 25 FIPS: 091



Dispositions by Division & Code

**Change	-11 +3 +1 -1 -1 -8 -90 +11
+300.0% +100.0% -100.0% -26.7% -32.0%	+3 +1 - -1 -8 -90
+100.0% -100.0% -26.7% -32.0%	+1 - -1 -8 -90
-100.0% -26.7% -32.0%	-90
-26.7% -32.0%	-90
-26.7% -32.0%	-90
-32.0%	-90
+61.1%	+11
	+1
-26.1%	-78
-75.0%	-18
+100.0%	+2
-	+3
+100.0%	+1
-	+1
-100.0%	-1
-100.0%	-1
-100.0%	-3
-50.0%	-16
-	+1
-100.0%	
0.0%	0
-28.2%	-102
	+100.0% -100.0% -100.0% -100.0% -100.0% -50.0% -100.0% 0.0%

Category	Summary	Change	% Change	Absolute Change
Felony	4	A	+300.0%	+3
Garnishment	4	A	+100.0%	+2
General Civil	6	▼	-75.0%	-18
Infraction/Civil Violation	191	▼	-32.3%	-91
Landlord /Tenant	0	▼	-100.0%	-3
Misdemeanor	44	A		0
Other	8	A	+60.0%	+3
Protective Orders	3	A	+200.0%	+2
GRAND TOTAL	260	▼	-28.2%	-102

^{*} Compared to same time period as previous year

^{**} Case Type Categories are defined in the 2017 Virginia Judicial Workload Assessment

Rockbridge
District: 25 FIPS: 163

January 2025 thru April 2025 Dispositions (Compared to January 2024 thru April 2024)

2025 Overall GRAND TOTAL Distribution of Caseload Percentage (%) of Caseload Change* 2024 14.9% 2025 15% Criminal -30 Criminal 14.8% 451 -6.2% **▼** 3,053 -5.3% 68% -265 67.7% 2,067 -11.4% **T** 72.3% Civil Civil 502 16% 34.6% ▲ +129 11.6% 16.4% 2025 ■ **Civil Commitments** 1% -15.4% **T** 2024 -6 **Civil Commitments** 1.2% 1.1% 33 **GRAND TOTAL** 3,053 100% -5.3% **▼** -172 **GRAND TOTAL** 100% 100%

Dispositions by Division & Code

Division	Case Type Description	Code	Summary	Change	% Change	Absolute Change
Criminal	Misdemeanor	M	295	A	+8.1%	+22
Criminai	Felony	F	80	▼	-43.7%	-62
	Capias	CA	61	A	+56.4%	+22
	Show Cause	SC	8	▼	-42.9%	-6
	Civil Violation	CV	7	▼	-46.2%	-6
	Total		451	▼	-6.2%	-30
Traffic	Infraction	I	1,525	▼	-10.7%	-183
Haine	Misdemeanor	M	520	▼	-13.3%	-80
	Capias	CA	13	▼	-13.3%	-2
	Felony	F	9	A	+50.0%	+3
	Show Cause	SC	0	▼	-100.0%	-3
	Total		2,067	▼	-11.4%	-265
Civil	Warrant in Debt	WD	251	A	+81.9%	+113
CIVII	Garnishment	GA	106	A	+15.2%	+14
	Other	OT	36	lacktriangledown	+24.1%	+7
	Unlawful Detainer	UD	26	▼	-44.7%	-21
	Preliminary Protective Order	PP	23	A	+130.0%	+13
	Detinue	DT	19	▼	-26.9%	-7
	Admin License	AL	15	A	+114.3%	+8
	Protective Order	PO	11	A	+57.1%	+4
	Abstract	AJ	3	A	+50.0%	+1
	Overweight	OC	3	A	-	+3
	Zoning Violation	ZO	2	A	-	+2
	Bond Forfeiture	BF	1	\leftrightarrow		-
	Capias	CA	1	A	-	+1
	Impoundment	IM	1	▼	-75.0%	-3
	Interrogatory	IN	1	▼	-50.0%	-1
	Petition-Restore Arms	PR	1	▼	-50.0%	-1
	Show Cause	SC	1	▼	-50.0%	-1
	Tenants Assertion	TA	1	\leftrightarrow		-
	Counterclaim	CC	0	▼	-100.0%	-2
	Motion for Judgment	MJ	0	▼	-100.0%	-1
	Total		502	A .	34.6%	+129
Civil	Temporary Detention Order	TD	22	▼	-18.5%	-5
Commitments	Emergency Custody Order	EC	11	▼	-8.3%	-1
Commitments	Total		33	▼	-15.4%	-6
	GRAND TOTAL		3,053	▼	-5.3%	-172

Category	Summary	Change	% Change	Absolute Change
Felony	89	A	-39.9%	-59
Garnishment	107	▼	+13.8%	+13
General Civil	271	▼	+61.3%	+103
Infraction/Civil Violation	1,535	A	-10.8%	-186
Landlord /Tenant	27	▼	-43.8%	-21
Misdemeanor	817	A	-6.4%	-56

 $[\]ensuremath{^{*}}$ Compared to same time period as previous year

^{**} Case Type Categories are defined in the 2017 Virginia Judicial Workload Assessment

The data reported reflect the case management system. The case types reported may not necessitate judicial involvement.

January 2025 thru April 2025 Dispositions (Compared to January 2024 thru April 2024)


RockbridgeDistrict: 25 FIPS: 163

GRAND TOTAL	3,053	▼	-5.3%	-172
Protective Orders	34	A	+100.0%	+17
Other	173	A	+10.9%	+17

Staunton

January 2025 thru April 2025 Dispositions (Compared to January 2024 thru April 2024)

District: 25 FIPS: 790



Dispositions by Division & Code

Division	Case Type Description	Code	Summary	Change	% Change	Absolute Change
Criminal	Misdemeanor	M	274	A	+28.0%	+60
Criminal	Felony	F	72	▼	-34.5%	-38
	Capias	CA	56	A	+43.6%	+17
	Show Cause	SC	34	A	+70.0%	+14
	Civil Violation	CV	7	▼	-69.6%	-16
	Restricted Operators License	RL	0	▼	-100.0%	-1
	Total		443	A	8.8%	+36
Traffic	Infraction	I	923	▼	-24.4%	-298
Hairic	Misdemeanor	M	181	▼	-4.7%	-9
	Capias	CA	53	A	+35.9%	+14
	Other	0	17	A	+41.7%	+5
	Show Cause	SC	7	\leftrightarrow		-
	Felony	F	4	A	+300.0%	+3
	Motion	MO	0	▼	-100.0%	-1
	Restricted Operators License	RL	0		-100.0%	-1
	Total		1,185	▼	-19.5%	-287
Civil	Warrant in Debt	WD	273	A	+33.8%	+69
Civii	Garnishment	GA	166	A	+10.7%	+16
	Unlawful Detainer	UD	57	▼	-43.0%	-43
	Interrogatory	IN	14	A	+16.7%	+2
	Other	OT	14	▼	-26.3%	-5
	Show Cause	SC	11	A	+10.0%	+1
	Preliminary Protective Order	PP	10	▼	-50.0%	-10
	Admin License	AL	9	\leftrightarrow	.=	_
	Detinue	DT	9	▼	-47.1%	-8
	Protective Order	PO	8		-42.9%	-6
	Abstract	AJ	4		-50.0%	-4
	Impoundment	IM	2	▼	-60.0%	-3
	Capias	CA	1	↔		-
	Counterclaim	CC	1	\leftrightarrow		-
	Tenants Assertion	TA BF	I	A	-100.0%	+1
	Bond Forfeiture		0	▼	-100.0%	-4 -1
	Motion for Judgment Total	MJ	0 580	*	0.9%	+5
	Mental Commitment	MC			+50.8%	+167
Civil	Oil	OT	496	•	+50.8%	+ 167
Commitments	Other Temporary Detention Order	TD	118	↔	-4.1%	-5
	Emergency Custody Order	EC	50	→	+3.7%	+1
	Petition	PT	28 9	*	-50.0%	-9
	Total	FI	<u>9</u> 701	<u> </u>	28.2%	+154
	•			-		
	GRAND TOTAL		2,909	▼	-3.1%	-92

Category	Summary	Change	% Change	Absolute Change
Felony	76	A	-31.5%	-35
Garnishment	180	A	+11.1%	+18
General Civil	282	▼	+27.0%	+60

^{*} Compared to same time period as previous year

^{**} Case Type Categories are defined in the 2017 Virginia Judicial Workload Assessment

The data reported reflect the case management system. The case types reported may not necessitate judicial involvement.

January 2025 thru April 2025 Dispositions (Compared to January 2024 thru April 2024)

Staunton District: 25 FIPS: 790

Infraction/Civil Violation	947	▼	-24.6%	-309
Involuntary Civil Commitments	127	▼	-9.9%	-14
Landlord /Tenant	58	A	-42.0%	-42
Misdemeanor	455	▼	+12.1%	+49
Other	766	▼	+34.6%	+197
Protective Orders	18	▼	-47.1%	-16
GRAND TOTAL	2,909	▼	-3.1%	-92

WaynesboroDistrict: 25 FIPS: 820

January 2025 thru April 2025 Dispositions (Compared to January 2024 thru April 2024)

2025 Overall GRAND TOTAL Distribution of Caseload			Change*		Percentage (%) of Caselo	oad			
2,169	+118 5.8%	Criminal Traffic	461 493	21% 23%	37.6% ▲ -14.3% ▼	+126 -82	Criminal Traffic	<u>2024</u> 16.3% 28.0%	2025 21.3% 22.7%
2025	个	Civil	1,176	54%	8.9% ▲	+96	Civil	52.7%	54.2%
2024	ı	Civil Commitments	39	2%	-36.1% ▼	-22	Civil Commitments	3.0%	1.8%
		GRAND TOTAL	2,169	100%	5.8% ▲	+118	GRAND TOTAL	100%	100%

Dispositions by Division & Code

Division	Case Type Description	Code	Summary	Change	% Change	Absolute Change
Cuincinal	Misdemeanor	M	251	•	+61.9%	+96
Criminal	Felony	F	121	A	+0.8%	+1
	Capias	CA	72	A	+75.6%	+31
	Show Cause	SC	15	▼	-11.8%	-2
	Civil Violation	CV	2	\leftrightarrow		-
	Total		461	A	37.6%	+126
Traffic	Infraction	I	299	▼	-23.1%	-90
Haine	Misdemeanor	M	152	A	+16.9%	+22
	Capias	CA	29	▼	-29.3%	-12
	Felony	F	6	A	+100.0%	+3
	Show Cause	SC	6	▼	-25.0%	-2
	Civil Violation	CV	1	▼	-66.7%	-2
	Restricted Operators License	RL	0	▼	-100.0%	-1
	Total		493	▼	-14.3%	-82
Civil	Warrant in Debt	WD	670	A	+7.9%	+49
CIVII	Garnishment	GA	316	A	+81.6%	+142
	Unlawful Detainer	UD	63	▼	-57.1%	-84
	Detinue	DT	47	A	+2.2%	+1
	Other	ОТ	27	A	+12.5%	+3
	Abstract	AJ	15	A	+66.7%	+6
	Admin License	AL	9	▼	-18.2%	-2
	Preliminary Protective Order	PP	7	▼	-58.8%	-10
	Impoundment	IM	6	A	+500.0%	+5
	Interrogatory	IN	6	▼	-33.3%	-3
	Protective Order	PO	4	\Leftrightarrow		-
	Show Cause	SC	3	▼	-66.7%	-6
	Bond Forfeiture	BF	2	A	-	+2
	Counterclaim	CC	1	\leftrightarrow		-
	Capias	CA	0	▼	-100.0%	-1
	Detinue Seizure	DZ	0	▼	-100.0%	-4
	Motion for Judgment	MJ	0	▼	-100.0%	-2
	Total		1,176	A	8.9%	+96
Civil	Temporary Detention Order	TD	26	▼	-39.5%	-17
Commitments	Emergency Custody Order	EC	13	▼	-27.8%	-5
Communication	Total		39	▼	-36.1%	-22
	GRAND TOTAL		2,169	A	5.8%	+118

Category	Summary	Change	% Change	Absolute Change
Felony	127	A	+3.3%	+4
Garnishment	322	A	+76.0%	+139
General Civil	722	A	+7.3%	+49
Infraction/Civil Violation	302	▼	-23.4%	-92
Landlord /Tenant	63	▼	-57.1%	-84
Misdemeanor	403	▼	+40.9%	+117
Other	219	A	-2.2%	-5

^{*} Compared to same time period as previous year

^{**} Case Type Categories are defined in the 2017 Virginia Judicial Workload Assessment

The data reported reflect the case management system. The case types reported may not necessitate judicial involvement.

January 2025 thru April 2025 Dispositions (Compared to January 2024 thru April 2024)

Waynesboro District: 25 FIPS: 820

Protective Orders 11 -47.6% 2,169 **GRAND TOTAL** 5.8%

* Compared to same time period as previous year The data reported reflect the case management system. The case types reported may not necessitate judicial involvement.

** Case Type Categories are defined in the 2017 Virginia Judicial Workload Assessment

5/12/2025 12:55:02PM

January 2025 thru April 2025 Dispositions (Compared to January 2024 thru April 2024)

Clarke
District: 26 FIPS: 043

2025 Overall GRAND TOTAL Distribution of Caseload Change* Percentage (%) of Caseload 2024 8.0% 2025 +560 8% Criminal 51.0% ▲ +50 Criminal 8.3% 148 1,778 46.0% 82% +477 1,461 48.5% ▲ 80.8% 82.2% Civil Civil 165 9% 26.0% ▲ +34 10.8% 9.3% 2025 ▮ **Civil Commitments** 0% -20.0% **▼** 2024 **Civil Commitments** 0.4% 0.2% **GRAND TOTAL** 100% 1,778 46.0% 🛦 +560 **GRAND TOTAL** 100% 100%

Dispositions by Division & Code

Division	Case Type Description	Code	Summary	Change	% Change	Absolute Change
Criminal	Misdemeanor	M	86	A	+45.8%	+27
Criminal	Felony	F	33	A	+106.3%	+17
	Show Cause	SC	18	A	+125.0%	+10
	Capias	CA	6	▼	-14.3%	-1
	Civil Violation	CV	3	▼	-25.0%	-1
	Motion	MO	1	▼	-75.0%	-3
	Restricted Operators License	RL	1	A ,	_	+1
	Total		148	A	51.0%	+50
Traffic	Infraction	I	1,241	A	+51.9%	+424
Hairic	Misdemeanor	M	209	A	+33.1%	+52
	Felony	F	5	A	+66.7%	+2
	Show Cause	SC	4	A	+100.0%	+2
	Capias	CA	1	▼	-75.0%	-3
	Civil Violation	CV	1	A	-	+1
	Motion	MO	0	▼	-100.0%	-1
	Total		1,461	A	48.5%	+477
Civil	Warrant in Debt	WD	94	A	+77.4%	+41
CIVII	Garnishment	GA	38	A	+35.7%	+10
	Admin License	AL	22	▼	-4.3%	-1
	Other	OT	6	▼	-14.3%	-1
	Detinue	DT	1	A	-	+1
	Impoundment	IM	1	▼	-50.0%	-1
	Preliminary Protective Order	PP	1	▼	-80.0%	-4
	Tenants Assertion	TA	1	A	-	+1
	Unlawful Detainer	UD	1	▼	-90.0%	-9
	Abstract	AJ	0	▼	-100.0%	-1
	Motion for Judgment	MJ	0	▼	-100.0%	-1
	Protective Order	РО	0	▼	-100.0%	-1
	Total		165	A	26.0%	+34
Civil	Temporary Detention Order	TD	3	▼	-25.0%	-1
Commitment	Emergency Custody Order	EC	1	\leftrightarrow		_
Commitment	Total		4	▼	-20.0%	-1
	GRAND TOTAL		1,778	A	46.0%	+560

Dispositions by Major Case Category**

Category	Summary	Change	% Change	Absolute Change
Felony	38	A	+100.0%	+19
Garnishment	38	A	+35.7%	+10
General Civil	96	A	+71.4%	+40
Infraction/Civil Violation	1,245	A	+51.6%	+424
Landlord /Tenant	2	A	-80.0%	-8
Misdemeanor	296	A	+37.0%	+80
Other	62	▼		0
Protective Orders	1	▼	-83.3%	-5
GRAND TOTAL	1,778	A	46.0%	+560

 $[\]ensuremath{^{*}}$ Compared to same time period as previous year

 $^{^{\}star\star}$ Case Type Categories are defined in the 2017 Virginia Judicial Workload Assessment

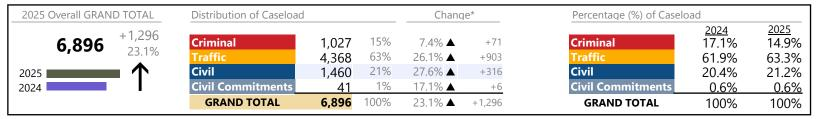
January 2025 thru April 2025 Dispositions (Compared to January 2024 thru April 2024)

Clarke
District: 26 FIPS: 043

Frederick

January 2025 thru April 2025 Dispositions (Compared to January 2024 thru April 2024)

District: 26 FIPS: 069



Dispositions by Division & Code

Division	Case Type Description	Code	Summary	Change	% Change	Absolute Change
Criminal	Misdemeanor	M	543	A	+4.4%	+23
Criminal	Felony	F	210	A	+10.5%	+20
	Capias	CA	161	A	+50.5%	+54
	Show Cause	SC	79	▼	-26.9%	-29
	Civil Violation	CV	34	A	+9.7%	+3
	Total		1,027	A	7.4%	+71
Traffic	Infraction	I	3,337	A	+26.6%	+701
Traine	Misdemeanor	M	932	A	+22.8%	+173
	Capias	CA	49	A	+53.1%	+17
	Felony	F	30	A	+76.5%	+13
	Show Cause	SC	19	\leftrightarrow		-
	Civil Violation	CV	1	\leftrightarrow		_
	Other	0	0	▼	-100.0%	-1
	Total		4,368	A	26.1%	+903
Civil	Warrant in Debt	WD	, 52	A	+36.6%	+196
CIVII	Garnishment	GA	400	A	+20.1%	+67
	Unlawful Detainer	UD	75	▼	-9.6%	-8
	Admin License	AL	63	A	+34.0%	+16
	Other	ОТ	34	A	+25.9%	+7
	Overweight	ОС	— ,	A	+28.6%	+6
	Preliminary Protective Order	PP	23	A	+76.9%	+10
	Motor Carrier	MC		A	+40.0%	+6
	Show Cause	SC	21	A	+75.0%	+9
	Protective Order	PO	18	A	+12.5%	+2
	Impoundment	IM	16	A	+60.0%	+6
	Bond Forfeiture	BF	10	▼	-9.1%	-1
	Abstract	AJ	9	A	+12.5%	+1
	Detinue	DT	5	A	+66.7%	+2
	Interrogatory	IN	5	▼	-28.6%	-2
	Tenants Assertion	TA	1	A	-	+1
	Petition-Restore Arms	PR	0	▼	-100.0%	-2
	Total		1,460	A	27.6%	+316
Civil	Temporary Detention Order	TD	27	A	+3.8%	+1
Commitments	Emergency Custody Order	EC	13	A	+44.4%	+4
Committee	Otner	ОТ	1	A	-	+1
	Total		41	A	17.1%	+6
	GRAND TOTAL		6,896	A	23.1%	+1,296

Felony 240 ▲ +15.9% +33 Garnishment 405 ▼ +19.1% +65 General Civil 742 ▲ +36.1% +197 Infraction/Civil Violation 3,420 ▲ +26.4% +715 Involuntary Civil Commitments 1 ▲ - +1					
Garnishment 405 ▼ +19.1% +65 General Civil 742 ▲ +36.1% +197 Infraction/Civil Violation 3,420 ▲ +26.4% +715 Involuntary Civil Commitments 1 ▲ - +1	Category	Summary	Change	% Change	Absolute Change
General Civil 742 ▲ +36.1% +197 Infraction/Civil Violation 3,420 ▲ +26.4% +715 Involuntary Civil Commitments 1 ▲ - +1	Felony	240	A	+15.9%	+33
Infraction/Civil Violation 3,420 \blacktriangle +26.4% +715 Involuntary Civil Commitments 1 \blacktriangle - +1	Garnishment	405	▼	+19.1%	+65
Involuntary Civil Commitments 1 \blacktriangle - +1	General Civil	742	A	+36.1%	+197
·	Infraction/Civil Violation	3,420	A	+26.4%	+715
Landlord /Tenant 76 -8.4% -7	Involuntary Civil Commitments	1	A	-	+1
	Landlord /Tenant	76	A	-8.4%	-7

^{*} Compared to same time period as previous year

 $^{^{\}star\star}$ Case Type Categories are defined in the 2017 Virginia Judicial Workload Assessment

The data reported reflect the case management system. The case types reported may not necessitate judicial involvement.

CPSS - GCMS CASELOAD STATISTICS OF THE GENERAL DISTRICT COUR	CPSS -	- GCMS CASELO	AD STATISTICS	OF THE GENERAL	. DISTRICT COURTS
--	--------	---------------	---------------	----------------	-------------------

January 2025 thru April 2025 Dispositions (Compared to January 2024 thru April 2024)

Frederick

District: 26 FIPS: 069

GRAND TOTAL	6,896	A	23.1%	+1,296
Protective Orders	41	A	+41.4%	+12
Other	496	A	+20.4%	+84
Misdemeanor	1,475	A	+15.3%	+196

January 2025 thru April 2025 Dispositions (Compared to January 2024 thru April 2024)

Page District: 26 FIPS: 139

2025 Overall GRAND TOTAL Distribution of Caseload Percentage (%) of Caseload Change* 2025 <u>2024</u> 14% Criminal -99 Criminal 13.8% 216 -31.4% **T** 12.6% -37.5% 55% -50.7% **▼** -895 55.5% 870 70.4% Civil Civil 460 29% 15.0% ▲ +60 15.9% 29.3% 2025 ■ **Civil Commitments** 1% -21.4% **T** 2024 -6 **Civil Commitments** 1.1% 1.4% **GRAND TOTAL** 1,568 100% -37.5% **▼** -940 **GRAND TOTAL** 100% 100%

Dispositions by Division & Code

Division	Case Type Description	Code	Summary	Change	% Change	Absolute Change
Criminal	Misdemeanor	M	107	▼	-30.1%	-46
Criminai	Felony	F	63	▼	-41.1%	-44
	Show Cause	SC	22	▼	-12.0%	-3
	Capias	CA	17	A	+6.3%	+1
	Civil Violation	CV	7	▼	-50.0%	-7
	Total		216	▼	-31.4%	-99
Traffic	Infraction	I	680	▼	-53.2%	-772
Hallic	Misdemeanor	M	175	▼	-40.7%	-120
	Show Cause	SC	11	A	+10.0%	+1
	Capias	CA	3	▼	-25.0%	-1
	Felony	F	1_		-75.0%	-3
	Total		870	▼	-50.7%	-895
Civil	Warrant in Debt	WD	244		+70.6%	+101
CIVII	Garnishment	GA	129	▼	-12.2%	-18
	Other	OT	21	A	+40.0%	+6
	Unlawful Detainer	UD	20	▼	-25.9%	-7
	Protective Order	PO	11	A	+83.3%	+5
	Interrogatory	IN	7	▼	-63.2%	-12
	Preliminary Protective Order	PP	7	▼	-22.2%	-2
	Abstract	AJ	5	▼	-16.7%	-1
	Admin License	AL	5	▼	-28.6%	-2
	Impoundment	IM	4	A	+33.3%	+1
	Detinue	DT	2	▼	-75.0%	-6
	Show Cause	SC	2	▼	-77.8%	-7
	Motion for Judgment	MJ	1	A	-	+1
	Petition-Restore Arms	PR	1	A	-	+1
	Tenants Assertion	TA	1	<u> </u>	-	+1
	Counterclaim	СС	0		-100.0%	-1
	Total		460		15.0%	+60
Civil	Temporary Detention Order	TD	13	V	-38.1%	-8
Commitments	Emergency Custody Order	EC	9		+28.6%	+2
	Total		22	▼	-21.4%	-6
	GRAND TOTAL		1,568	▼	-37.5%	-940

Category	Summary	Change	% Change	Absolute Change
Felony	64	▼	-42.3%	-47
Garnishment	136	▼	-18.1%	-30
General Civil	248	A	+64.2%	+97
Infraction/Civil Violation	687	▼	-53.1%	-779
Landlord /Tenant	21	A	-22.2%	-6
Misdemeanor	282	▼	-37.1%	-166
Other	112	▼	-9.7%	-12
Protective Orders	18	A	+20.0%	+3
GRAND TOTAL	1,568	▼	-37.5%	-940

 $[\]ensuremath{^{*}}$ Compared to same time period as previous year

^{**} Case Type Categories are defined in the 2017 Virginia Judicial Workload Assessment

The data reported reflect the case management system. The case types reported may not necessitate judicial involvement.

January 2025 thru April 2025 Dispositions (Compared to January 2024 thru April 2024)

Page
District: 26 FIPS: 139

RockinghamDistrict: 26 FIPS: 165

January 2025 thru April 2025 Dispositions (Compared to January 2024 thru April 2024)

2025 Overall GRAND TOTAL Distribution of Caseload Change* Percentage (%) of Caseload 2025 <u>2024</u> +1,143 15% 15.2% +14 Criminal Criminal 1,870 0.8% 16.6% 12,335 10.2% 60% 7,433 12.7% ▲ +838 58.9% 60.3% Civil Civil 2,855 23% 14.7% ▲ +365 22.2% 23.1% **Civil Commitments** 1% -29.5% **▼** -74 **Civil Commitments** 2.2% 1.4% 2024 177 **GRAND TOTAL** 12,335 100% 10.2% +1,143 **GRAND TOTAL** 100% 100%

Dispositions by Division & Code

Division	Case Type Description	Code	Summary	Change	% Change	Absolute Change
Criminal	Misdemeanor	M	1,065	A	+5.1%	+52
Criminal	Felony	F	508	▼	-4.7%	-25
	Capias	CA	132	▼	-10.8%	-16
	Show Cause	SC	113	▼	-5.0%	-6
	Civil Violation	CV	52	A	+20.9%	+9
	Total		1,870	A	0.8%	+14
Traffic	Infraction	I	5,681	A	+18.8%	+897
Hallic	Misdemeanor	M	1,620	▼	-0.2%	-3
	Civil Violation	CV	44	▼	-64.2%	-79
	Felony	F	29	A	+16.0%	+4
	Show Cause	SC	27	A	+92.9%	+13
	Capias	CA	22	\Leftrightarrow		-
	Other	0	8	A	-	+8
	Restricted Operators License	RL	2	▼	-50.0%	-2
	Total		7,433	A	12.7%	+838
Civil	Warrant in Debt	WD	1,446	A	+37.5%	+394
Civii	Garnishment	GA	550	A	+22.2%	+100
	Unlawful Detainer	UD	237	▼	-41.8%	-170
	Admin License	AL	106	▼	-3.6%	-4
	Detinue	DT	75	A	+5.6%	+4
	Preliminary Protective Order	PP	72	A	+53.2%	+25
	Impoundment	IM	70	▼	-22.2%	-20
	Other	OT	70	▼	-14.6%	-12
	Interrogatory	IN	61	A	+84.8%	+28
	Show Cause	SC	55	A	+161.9%	+34
	Protective Order	PO	54	A	+58.8%	+20
	Bond Forfeiture	BF	45	▼	-6.3%	-3
	Abstract	AJ	5	▼	-80.0%	-20
	Motion for Judgment	MJ	4	▼	-69.2%	-9
	Capias	CA	2	\leftrightarrow		-
	Counterclaim	CC	2	A	-	+2
	Tenants Assertion	TA	1	\leftrightarrow		-
	Crossclaim	CR	0	▼	-100.0%	-1
	Overweight	OC	0	▼	-100.0%	-1
	Petition-Restore Arms	PR	0	•	-100.0%	-2
	Total		2,855		14.7%	+365
Civil	Temporary Detention Order	TD	82	▼	-22.6%	-24
Commitments	Mental Commitment	MC	40	▼	-34.4%	-21
	Emergency Custody Order	EC	31	▼	-45.6%	-26
	Petition	PT	21		+50.0%	+7
	Other	ОТ	2	▼	-81.8%	-9
	Medical Emergency Temporary Detention Order	MT	1	<u> </u>	-50.0%	-1
	Total		177	▼	-29.5%	-74
	GRAND TOTAL		12,335	A	10.2%	+1,143

^{*} Compared to same time period as previous year

^{**} Case Type Categories are defined in the 2017 Virginia Judicial Workload Assessment

January 2025 thru April 2025 Dispositions (Compared to January 2024 thru April 2024)

RockinghamDistrict: 26 FIPS: 165

Dispositions by Major Case Category**				
Category	Summary	Change	% Change	Absolute Change
Felony	537	A	-3.8%	-21
Garnishment	611	A	+26.5%	+128
General Civil	1,538	▼	+32.7%	+379
Infraction/Civil Violation	5,785	A	+16.8%	+834
Involuntary Civil Commitments	23	▼	-8.0%	-2
Landlord /Tenant	238	▼	-41.7%	-170
Misdemeanor	2,687	▼	+1.8%	+47
Other	790	A	-10.9%	-97
Protective Orders	126	A	+55.6%	+45
GRAND TOTAL	12,335	A	10.2%	+1,143

^{*} Compared to same time period as previous year

Shenandoah

FIPS: 171

District: 26

January 2025 thru April 2025 Dispositions (Compared to January 2024 thru April 2024)

2025 Overall GRAND TOTAL Distribution of Caseload Change* Percentage (%) of Caseload 2024 10.2% 2025 +1,306 9% Criminal 11.2% 🔺 +52 Criminal 8.8% 517 78% +1,227 78.5% 4,593 36.5% ▲ 74.0% Civil Civil 719 12% 4.4% ▲ +30 15.1% 12.3% **Civil Commitments** 0% -10.7% **▼** 2024 **Civil Commitments** 0.6% 0.4% 25 **GRAND TOTAL** 5,854 100% 28.7% ▲ +1,306 **GRAND TOTAL** 100% 100%

Dispositions by Division & Code

Division	Case Type Description	Code	Summary	Change	% Change	Absolute Change
Crimainal	Misdemeanor	M	307	A	+27.9%	+67
Criminal	Felony	F	103	▼	-8.0%	-9
	Show Cause	SC	45	A	+7.1%	+3
	Capias	CA	37	▼	-17.8%	-8
	Civil Violation	CV	23	A	+9.5%	+2
	Motion	MO	2	▼	-60.0%	-3
	Total		517	A	11.2%	+52
Traffic	Infraction	I	3,843	A	+45.8%	+1,207
Haine	Misdemeanor	M	721	A	+4.5%	+31
	Capias	CA	10	▼	-33.3%	-5
	Show Cause	SC	9	▼	-47.1%	-8
	Felony	F	5	▼	-16.7%	-1
	Civil Violation	CV	4	A	+300.0%	+3
	Motion	MO	1_	\leftrightarrow		_
	Total		4,593	A	36.5%	+1,227
Civil	Warrant in Debt	WD	384	A	+34.3%	+98
Civii	Garnishment	GA	211	▼	-7.0%	-16
	Unlawful Detainer	UD	36	▼	-50.0%	-36
	Other	OT	24	A	+20.0%	+4
	Abstract	AJ	19	A	+171.4%	+12
	Admin License	AL	13	▼	-35.0%	-7
	Bond Forfeiture	BF	7	A	+16.7%	+1
	Interrogatory	IN	6	▼	-14.3%	-1
	Preliminary Protective Order	PP	6	\leftrightarrow		-
	Protective Order	PO	5	\leftrightarrow		-
	Detinue	DT	2	▼	-66.7%	-4
	Show Cause	SC	2	▼	-90.0%	-18
	Impoundment	IM	1	V	-80.0%	-4
	Overweight	OC	1	A	-	+1
	Petition-Restore Arms	PR	1	A	-	+1
	Zoning Violation	ZO	1	<u> </u>	100.00/	+1
	Capias	CA	0		-100.0%	-1
	Tenants Assertion	TA	0	<u> </u>	-100.0%	-1
	Total		719	A	4.4%	+30
Civil	Emergency Custody Order	EC	13	<u> </u>	+8.3%	+1
Commitments	Temporary Detention Order	TD	12	<u> </u>	-25.0%	-4
	Total		25	▼	-10.7%	-3
	GRAND TOTAL		5,854	A	28.7%	+1,306

Category	Summary	Change	% Change	Absolute Change
Felony	108	▼	-8.5%	-10
Garnishment	217	▼	-7.3%	-17
General Civil	390	A	+32.2%	+95
Infraction/Civil Violation	3,871	A	+45.6%	+1,213
Landlord /Tenant	36	▼	-50.7%	-37
Misdemeanor	1,029	A	+10.6%	+99

 $[\]ensuremath{^{*}}$ Compared to same time period as previous year

^{**} Case Type Categories are defined in the 2017 Virginia Judicial Workload Assessment

The data reported reflect the case management system. The case types reported may not necessitate judicial involvement.

Shenandoah District: 26 FIPS: 171

January 2025 thru April 2025 Dispositions (Compared to January 2024 thru April 2024)

Other	192	▼	-16.2%	-37
Protective Orders	11	\leftrightarrow		0
GRAND TOTAL	5,854	A	28.7%	+1,306

January 2025 thru April 2025 Dispositions (Compared to January 2024 thru April 2024)

District: 26 FIPS: 187

Warren

2025 Overall GRAND TOTAL Distribution of Caseload Percentage (%) of Caseload Change* 2024 22.0% 2025 +405 19% -21 Criminal 19.1% Criminal 704 -2.9% **T** 3,695 12.3% 57% 57.0% 2,105 24.9% +420 51.2% Civil Civil 839 23% 0.6% ▲ +5 25.3% 22.7% **Civil Commitments** 1% 2024 2.2% **Civil Commitments** 1.4% 1.3% 47 +1 **GRAND TOTAL** 3,695 100% 12.3% +405 **GRAND TOTAL** 100% 100%

Dispositions by Division & Code

Division	Case Type Description	Code	Summary	Change	% Change	Absolute Change
Criminal	Misdemeanor	M	390	A	+1.0%	+4
Criminai	Felony	F	183	▼	-14.1%	-30
	Capias	CA	56	▼	-1.8%	-1
	Show Cause	SC	51	A	+6.3%	+3
	Civil Violation	CV	24	A	+14.3%	+3
	Total		704	▼	-2.9%	-21
Traffic	Infraction	I	1,528	A	+24.4%	+300
Haine	Misdemeanor	M	498	A	+17.5%	+74
	Civil Violation	CV	41	A	-	+41
	Capias	CA	20	A	+33.3%	+5
	Show Cause	SC	12	\leftrightarrow		-
	Felony	F	6	\leftrightarrow		-
	Total		2,105	A	24.9%	+420
Civil	Warrant in Debt	WD	410	A	+28.9%	+92
CIVII	Garnishment	GA	203	▼	-14.7%	-35
	Unlawful Detainer	UD	58	▼	-20.5%	-15
	Impoundment	IM	57	▼	-1.7%	-1
	Admin License	AL	31	▼	-26.2%	-11
	Abstract	AJ	26	A	+225.0%	+18
	Other	OT	19	▼	-5.0%	-1
	Preliminary Protective Order	PP	9	▼	-10.0%	-1
	Protective Order	PO	8	A	+33.3%	+2
	Detinue	DT	6	▼	-68.4%	-13
	Interrogatory	IN	5	▼	-75.0%	-15
	Show Cause	SC	4	▼	-76.5%	-13
	Bond Forfeiture	BF	2	\leftrightarrow		-
	Tenants Assertion	TA	1	\leftrightarrow		-
	Motion for Judgment	MJ	0	▼	-100.0%	-1
	Overweight	OC	0	▼	-100.0%	-1
	Total		839	A	0.6%	+5
Civil	Temporary Detention Order	TD	32	A	+33.3%	+8
Commitments	Emergency Custody Order	EC	15	▼	-31.8%	-7
	Total		47	A	2.2%	+1
	GRAND TOTAL		3,695	A	12.3%	+405

Dispositions by Major Case Category**

Category	Summary	Change	% Change	Absolute Change
Felony	189	▼	-13.7%	-30
Garnishment	208	▼	-19.4%	-50
General Civil	420	▼	+22.4%	+77
Infraction/Civil Violation	1,593	A	+27.4%	+343
Landlord /Tenant	59	▼	-20.3%	-15
Misdemeanor	888	A	+9.6%	+78
Other	321	A	+0.3%	+1
Protective Orders	17	A	+6.3%	+1

 $[\]ensuremath{^{*}}$ Compared to same time period as previous year

^{**} Case Type Categories are defined in the 2017 Virginia Judicial Workload Assessment

January 2025 thru April 2025 Dispositions (Compared to January 2024 thru April 2024)

Warren District: 26 FIPS: 187

3,695 12.3% +405 **GRAND TOTAL**

Winchester

FIPS: 840

District: 26

January 2025 thru April 2025 Dispositions (Compared to January 2024 thru April 2024)

2025 Overall GRAND TOTAL Distribution of Caseload Change* Percentage (%) of Caseload 2025 21.5% 2024 24.0% 22% Criminal -98 Criminal 829 -10.6% **T** 3,849 -0.4% 38% -155 37.6% 1,448 -9.7% **▼** 41.5% Civil Civil 1,441 37% 17.9% 🔺 +219 31.6% 37.4% 2025 ▮ **Civil Commitments** 3% 2024 131 15.9% 🔺 +18 **Civil Commitments** 2.9% 3.4% **GRAND TOTAL** 3,849 100% -0.4% **T** -16 **GRAND TOTAL** 100% 100%

Dispositions by Division & Code

Division	Case Type Description	Code	Summary	Change	% Change	Absolute Change
Criminal	Misdemeanor	M	513	▼	-3.4%	-18
Criminal	Felony	F	143	▼	-30.6%	-63
	Capias	CA	98	\Leftrightarrow		-
	Show Cause	SC	61	▼	-19.7%	-15
	Civil Violation	CV	14	▼	-12.5%	-2
	Total		829	▼	-10.6%	-98
Traffic	Infraction	I	1,054	▼	-4.5%	-50
Hairic	Misdemeanor	M	316	▼	-16.8%	-64
	Other	0	53	▼	-35.4%	-29
	Capias	CA	13	▼	-35.0%	-7
	Felony	F	8	A	+33.3%	+2
	Show Cause	SC	4		-63.6%	-7
	Total		1,448	▼	-9.7%	-155
Civil	Garnishment	GA	623	A	+43.5%	+189
CIVII	Warrant in Debt	WD	564	A	+23.4%	+107
	Unlawful Detainer	UD	75	▼	-34.2%	-39
	Abstract	AJ	38	A	+58.3%	+14
	Detinue	DT	33	▼	-10.8%	-4
	Admin License	AL	26	▼	-56.7%	-34
	Other	OT	23	▼	-8.0%	-2
	Show Cause	SC	18	A	+260.0%	+13
	Preliminary Protective Order	PP	12	▼	-33.3%	-6
	Bond Forfeiture	BF	9	▼	-10.0%	-1
	Protective Order	PO	9	▼	-47.1%	-8
	Impoundment	IM	4	▼	-60.0%	-6
	Interrogatory	IN	4	\leftrightarrow		-
	Zoning Violation	ZO	2	▼	-71.4%	-5
	Motion for Judgment	MJ	1_		-	+1
	Total		1,441	A	17.9%	+219
Civil	Mental Commitment	MC	70	▼	-1.4%	-1
Commitment	Emergency Custody Order	EC	28	A	+154.5%	+17
	Temporary Detention Order	TD	22	▼	-12.0%	-3
	Other	OT	8	A	+60.0%	+3
	Medical Emergency Temporary Detention Order	MT	3		+200.0%	+2
	Total		131	A	15.9%	+18
			2.040		0.40/	

Dispositions by Major Case Category**

GRAND TOTAL

Category	Summary	Change	% Change	Absolute Change
Felony	151	A	-28.8%	-61
Garnishment	627	A	+43.2%	+189
General Civil	599	A	+20.8%	+103
Infraction/Civil Violation	1,121	▼	-6.7%	-81
Involuntary Civil Commitments	8	A	+60.0%	+3
Landlord /Tenant	75	▼	-34.2%	-39
Misdemeanor	831	▼	-9.5%	-87

3,849

-0.4%

-16

^{*} Compared to same time period as previous year

^{**} Case Type Categories are defined in the 2017 Virginia Judicial Workload Assessment

The data reported reflect the case management system. The case types reported may not necessitate judicial involvement.

CPSS - GCMS CASELOAD STATISTICS OF THE GENERAL DISTRICT COURT	CPSS - G	GCMS	CASELOAD	STATISTICS	OF THE GE	NERAL DISTRIC	T COURTS
---	----------	-------------	-----------------	-------------------	-----------	---------------	----------

January 2025 thru April 2025 Dispositions (Compared to January 2024 thru April 2024)

WinchesterDistrict: 26 FIPS: 840

Other	416	A	-6.5%	-29
Protective Orders	21		-40.0%	-14
GRAND TOTAL	3,849	▼	-0.4%	-16

5/12/2025 12:55:02PM

January 2025 thru April 2025 Dispositions (Compared to January 2024 thru April 2024)

GRAND TOTAL

District: 27 FIPS: 021

100%

Bland

100%

2025 Overall GRAND TOTAL Distribution of Caseload Change* Percentage (%) of Caseload 2025 <u>2024</u> -1,0349% Criminal 105 6.1% ▲ +6 Criminal 4.4% 8.6% -45.7% 79% 78.8% 967 -52.8% **▼** -1,082 90.6% Civil Civil 147 12% 33.6% ▲ +37 4.9% 12.0% 2025 **Civil Commitments** 2024 1% 166.7% ▲ +5 **Civil Commitments** 0.1% 0.7%

-45.7% **T**

-1,034

GRAND TOTAL

100%

1,227

Dispositions by Division & Code

Case Type Description	Code	Summary	Change	% Change	Absolute Change
Misdemeanor	M	59	A	+63.9%	+23
Felony	F	36	▼	-14.3%	-6
Show Cause	SC	4	▼	-73.3%	-11
Capias	CA	3	▼	-40.0%	-2
Civil Violation	CV	3	A	+200.0%	+2
Total		105	A	6.1%	+6
Infraction	I	718	▼	-58.1%	-997
Misdemeanor	M	230	▼	-30.5%	-101
Civil Violation	CV	18	A	+500.0%	+15
Felony	F	1		-	+1
Total		967	▼	-52.8%	-1,082
Warrant in Debt	WD	90	A	+66.7%	+36
Garnishment	GA	22	A	+29.4%	+5
Overweight	OC	10	A	+150.0%	+6
Admin License	AL	5	A	+25.0%	+1
Motor Carrier	MC	5	▼	-28.6%	-2
Unlawful Detainer	UD	5	▼	-16.7%	-1
Other	ОТ	2	▼		-4
	PP	2	▼	-50.0%	-2
	AJ	1	A	-	+1
Bond Forfeiture	BF	1	▼	-83.3%	-5
Detinue	DT	1	\Leftrightarrow		-
	IM	1	A	-	+1
Petition-Restore Arms	PR	1	A	-	+1
Protective Order	PO	1_	\leftrightarrow		_
Total		147	A	33.6%	+37
Temporary Detention Order	TD	5	A	+66.7%	+2
Emergency Custody Order	EC	3		_	+3
Total		8	A	166.7%	+5
GRAND TOTAL		1,227	▼	-45.7%	-1,034
	Misdemeanor Felony Show Cause Capias Civil Violation Total Infraction Misdemeanor Civil Violation Felony Total Warrant in Debt Garnishment Overweight Admin License Motor Carrier Unlawful Detainer Other Preliminary Protective Order Abstract Bond Forfeiture Detinue Impoundment Petition-Restore Arms Protective Order Total Temporary Detention Order Emergency Custody Order Total	Misdemeanor Felony Felony Show Cause Capias Civil Violation Total Infraction Infraction Misdemeanor Civil Violation CV Felony Felony F Total Warrant in Debt Garnishment Overweight Overweight Overweight Overweight Overweight Other Unlawful Detainer Unlawful Detainer Unlawful Detainer Other Preliminary Protective Order Abstract AJ Bond Forfeiture Detinue Impoundment Impoundment Impoundment Petition-Restore Arms Protective Order Total Temporary Detention Order Emergency Custody Order FC Total	Misdemeanor M 59 Felony F 36 Show Cause SC 4 Capias CA 3 Civil Violation CV 3 Total 105 Infraction I 718 Misdemeanor M 230 Civil Violation CV 18 Felony F 1 Warrant in Debt WD 90 Garnishment GA 22 Overweight OC 10 Admin License AL 5 Motor Carrier MC 5 Unlawful Detainer UD 5 Unlawful Detainer UD 5 Other OT 2 Preliminary Protective Order PP 2 Abstract AJ 1 Bond Forfeiture BF 1 Detinue DT 1 Impoundment IM 1 Pertition-R	Misdemeanor M 59 ▲ Felony F 36 ▼ Show Cause SC 4 ▼ Capias CA 3 ▼ Civil Violation CV 3 ▲ Infraction I 718 ▼ Misdemeanor M 230 ▼ Civil Violation CV 18 ▲ Felony F 1 ▲ Warrant in Debt WD 90 A Garnishment GA 22 A Overweight OC 10 A Admin License AL	Misdemeanor M 59 ▲ +63.9% Felony F 36 ▼ -14.3% Show Cause SC 4 ▼ -73.3% Capias CA 3 ▼ -40.0% Civil Violation CV 3 ▲ +200.0% Infraction I 718 ▼ -58.1% Misdemeanor M 230 ▼ -30.5% Civil Violation CV 18 ▲ +500.0% Felony F 1 ▲ -50.0% Felony F 1 ▲ -2 Total WD 90 ▲ +66.7% Garnishment GA 22 A +29.4% Overweight OC 10 A +150.0% Admin License AL 5 A +25.0% Motor Carrier MC 5 ▼ -28.6% Unlawful Detainer UD 5 ▼ -16.7% Other OT 2 ▼ -66.7% Preliminary Protective Order PP 2 ▼ -50.0% <t< th=""></t<>

Dispositions by Major Case Category**


Category	Summary	Change	% Change	Absolute Change
Felony	37	A	-11.9%	-5
Garnishment	22	A	+29.4%	+5
General Civil	92	A	+67.3%	+37
Infraction/Civil Violation	754	_	-56.4%	-976
Landlord /Tenant	5	▼	-16.7%	-1
Misdemeanor	289	A	-21.3%	-78
Other	25	_	-35.9%	-14
Protective Orders	3	▼	-40.0%	-2
GRAND TOTAL	1,227	▼	-45.7%	-1,034

^{*} Compared to same time period as previous year

^{**} Case Type Categories are defined in the 2017 Virginia Judicial Workload Assessment

January 2025 thru April 2025 Dispositions (Compared to January 2024 thru April 2024)

Carroll
District: 27 FIPS: 035



Dispositions by Division & Code

Division	Case Type Description	Code	Summary	Change	% Change	Absolute Change
Criminal	Misdemeanor	M	150	A	+20.0%	+25
Criminai	Felony	F	78	▼	-14.3%	-13
	Capias	CA	13	▼	-13.3%	-2
	Civil Violation	CV	9	A	+800.0%	+8
	Show Cause	SC	6	▼	-33.3%	-3
	Total		256	A	6.2%	+15
Traffic	Infraction	I	3,670	▼	-24.6%	-1,200
Hallic	Misdemeanor	M	601	▼	-14.6%	-103
	Felony	F	3	▼	-40.0%	-2
	Show Cause	SC	2	▼	-66.7%	-4
	Capias	CA	1	▼	-85.7%	-6
	Civil Violation	CV	1	A	_	+1
	Total		4,278	▼	-23.5%	-1,314
Civil	Warrant in Debt	WD	263	A	+85.2%	+121
CIVII	Garnishment	GA	124	A	+14.8%	+16
	Unlawful Detainer	UD	29	▼	-17.1%	-6
	Impoundment	IM	20	A	+5.3%	+1
	Other	OT	18	A	+28.6%	+4
	Bond Forfeiture	BF	10	A	+42.9%	+3
	Preliminary Protective Order	PP	8	▼	-20.0%	-2
	Admin License	AL	7	▼	-12.5%	-1
	Overweight	OC	5	A	-	+5
	Protective Order	PO	5	▼	-28.6%	-2
	Detinue	DT	4	A	+33.3%	+1
	Abstract	AJ	3	A	+200.0%	+2
	Interrogatory	IN	1	\leftrightarrow		-
	Tenants Assertion	TA	1	A	-	+1
	Show Cause	SC	0		-100.0%	-3
	Total		498	A	39.1%	+140
Civil	Temporary Detention Order	TD	18	A	+38.5%	+5
Commitments	Emergency Custody Order	EC	12		+9.1%	+1
	Total		30	A	25.0%	+6

Category	Summary	Change	% Change	Absolute Change
Felony	81	▼	-15.6%	-15
Garnishment	125	A	+14.7%	+16
General Civil	267	A	+84.1%	+122
Infraction/Civil Violation	3,685	A	-24.3%	-1,186
Landlord /Tenant	30	A	-14.3%	-5
Misdemeanor	751	A	-9.4%	-78
Other	110	A	-2.7%	-3
Protective Orders	13	▼	-23.5%	-4
GRAND TOTAL	5,062	▼	-18.6%	-1,153

 $[\]ensuremath{^{*}}$ Compared to same time period as previous year

^{**} Case Type Categories are defined in the 2017 Virginia Judicial Workload Assessment

The data reported reflect the case management system. The case types reported may not necessitate judicial involvement.

January 2025 thru April 2025 Dispositions (Compared to January 2024 thru April 2024)

Carroll District: 27 FIPS: 035

January 2025 thru April 2025 Dispositions (Compared to January 2024 thru April 2024)

Floyd
District: 27 FIPS: 063

2025 Overall GRAND TOTAL Distribution of Caseload Percentage (%) of Caseload Change* 2024 17.0% 2025 +65 7.9% 8% Criminal 70 -50.0% **T** -70 Criminal 7.9% +122 74% 74.2% 660 22.7% 65.3% Civil Civil 150 17% 12.8% ▲ +17 16.1% 16.9% 2025 ■ **Civil Commitments** 1% -30.8% **▼** 2024 9 **Civil Commitments** 1.6% 1.0% -4 **GRAND TOTAL** 889 100% 7.9% ▲ +65 **GRAND TOTAL** 100% 100%

Dispositions by Division & Code

Case Type Description	Code	Summary	Change	% Change	Absolute Change
Misdemeanor	M	43	▼	-55.2%	-53
Felony	F	17	▼	-37.0%	-10
Civil Violation	CV	5	\Leftrightarrow		-
Show Cause	SC	4	\leftrightarrow		-
Capias	CA	1	▼	-87.5%	-7
Total		70	▼	-50.0%	-70
Infraction	I	587	A	+24.6%	+116
Misdemeanor	M	71	A	+20.3%	+12
Felony	F	2	A	+100.0%	+1
Capias	CA	0	▼	-100.0%	-3
Show Cause	SC	0		-100.0%	-4
Total		660	A	22.7%	+122
Warrant in Debt	WD	67	A	+6.3%	+4
Garnishment	GA	32	A	+33.3%	+8
Other	OT	9	A	+80.0%	+4
	PP	7	\Leftrightarrow		-
	PO	7	A		+3
	UD	6	▼	-57.1%	-8
	TA	5	A	-	+5
Admin License	AL	4	A		+2
Detinue	DT	4	A	+33.3%	+1
Abstract	AJ	2	A	-	+2
	IM	2	▼		-2
		2	▼		-2
		2	▼	-33.3%	-1
	PR	1_			+1
Total		150		12.8%	+17
Temporary Detention Order	TD	6	▼	-14.3%	-1
	EC	3	▼	-50.0%	-3
Total		9	▼	-30.8%	-4
GRAND TOTAL		889	A	7.9%	+65
	Misdemeanor Felony Civil Violation Show Cause Capias Total Infraction Misdemeanor Felony Capias Show Cause Total Warrant in Debt Garnishment Other Preliminary Protective Order Protective Order Unlawful Detainer Tenants Assertion Admin License Detinue Abstract Impoundment Interrogatory Show Cause Petition-Restore Arms Total Temporary Detention Order Emergency Custody Order Total	Misdemeanor Felony Felony Civil Violation Show Cause Capias Total Infraction Infraction Misdemeanor Felony Felony Focapias CA Show Cause Total Warrant in Debt Garnishment GA Other Preliminary Protective Order Preliminary Protective Order Protective Order Unlawful Detainer Tenants Assertion Admin License Detinue Abstract Impoundment Interrogatory Show Cause Petition-Restore Arms PR Total Temporary Detention Order Emergency Custody Order FC Total Total M CV Show Cause FC Capias CA Total Infraction I I M I I I I I I I I I I I I I I I I	Misdemeanor M 43 Felony F 17 Civil Violation CV 5 Show Cause SC 4 Capias CA 1 Total 70 Infraction I 587 Misdemeanor M 71 Felony F 2 Capias CA 0 Show Cause SC 0 Total 660 Warrant in Debt WD 67 Garnishment GA 32 Other OT 9 Preliminary Protective Order PP 7 Protective Order PP 7 Unlawful Detainer UD 6 Tenants Assertion TA 5 Admin License AL 4 Detinue DT 4 Abstract AJ 2 Interrogatory IN 2 Show Cause SC <td< td=""><td>Misdemeanor M 43 ▼ Felony F 17 ▼ Civil Violation CV 5 ⊕ Show Cause SC 4 ⊕ Capias CA 1 ▼ Total Total 587 ▲ Misdemeanor M 71 ▲ Felony F 2 ▲ Capias CA 0 ▼ Show Cause SC 0 ▼ Show Cause SC 0 ▼ Show Cause SC 0 ▼ Total WD 67 A Garnishment GA 32 A Other OT 9 A Preliminary Protective Order PP 7 A Protective Order PP 7 A Unlawful Detainer UD 6 ▼ Tenants Assertion TA 5 A Admin</td><td>Misdemeanor M 43 ▼ -55.2% Felony F 17 ▼ -37.0% Civil Violation CV 5 ⊕ Show Cause SC 4 ⊕ Capias CA 1 ▼ -87.5% Total 70 ▼ -50.0% Infraction I 587 Å +24.6% Misdemeanor M 71 Å +20.3% Felony F 2 Å +100.0% Felony F 2 Å +100.0% Capias CA 0 ▼ -100.0% Show Cause SC 0 ▼ -100.0% Show Cause SC 0 ▼ -100.0% Warrant in Debt WD 67 Å +6.3% Garnishment GA 32 Å +33.3% Other OT 9 Å +80.0% Preliminary Protective Order</td></td<>	Misdemeanor M 43 ▼ Felony F 17 ▼ Civil Violation CV 5 ⊕ Show Cause SC 4 ⊕ Capias CA 1 ▼ Total Total 587 ▲ Misdemeanor M 71 ▲ Felony F 2 ▲ Capias CA 0 ▼ Show Cause SC 0 ▼ Show Cause SC 0 ▼ Show Cause SC 0 ▼ Total WD 67 A Garnishment GA 32 A Other OT 9 A Preliminary Protective Order PP 7 A Protective Order PP 7 A Unlawful Detainer UD 6 ▼ Tenants Assertion TA 5 A Admin	Misdemeanor M 43 ▼ -55.2% Felony F 17 ▼ -37.0% Civil Violation CV 5 ⊕ Show Cause SC 4 ⊕ Capias CA 1 ▼ -87.5% Total 70 ▼ -50.0% Infraction I 587 Å +24.6% Misdemeanor M 71 Å +20.3% Felony F 2 Å +100.0% Felony F 2 Å +100.0% Capias CA 0 ▼ -100.0% Show Cause SC 0 ▼ -100.0% Show Cause SC 0 ▼ -100.0% Warrant in Debt WD 67 Å +6.3% Garnishment GA 32 Å +33.3% Other OT 9 Å +80.0% Preliminary Protective Order

Dispositions by Major Case Category**

Category	Summary	Change	% Change	Absolute Change
Felony	19	A	-32.1%	-9
Garnishment	34	▼	+21.4%	+6
General Civil	73	A	+9.0%	+6
Infraction/Civil Violation	592	A	+24.4%	+116
Landlord /Tenant	11	A	-21.4%	-3
Misdemeanor	114	▼	-26.5%	-41
Other	32	A	-28.9%	-13
Protective Orders	14	A	+27.3%	+3
GRAND TOTAL	889	A	7.9%	+65

^{*} Compared to same time period as previous year

^{**} Case Type Categories are defined in the 2017 Virginia Judicial Workload Assessment

January 2025 thru April 2025 Dispositions (Compared to January 2024 thru April 2024)

District: 27 FIPS: 640

Galax

2025 Overall GRAND TOTAL Distribution of Caseload Percentage (%) of Caseload Change* 2024 31.4% 2025 20% Criminal -44 Criminal 19.6% 295 -13.0% **▼** 1,503 39.0% 53% 95.6% ▲ +390 53.1% 798 37.7% Civil Civil 317 21% 12.0% +34 26.2% 21.1% 2025 ▮ **Civil Commitments** 6% 2024 93 82.4% +42 **Civil Commitments** 4.7% 6.2% **GRAND TOTAL** 1,503 100% +422 39.0% ▲ **GRAND TOTAL** 100% 100%

Dispositions by Division & Code

Case Type Description	Code	Summary	Change	% Change	Absolute Change
Misdemeanor	M	203	A	+4.1%	+8
Felony	F		▼	-33.3%	-25
Show Cause	SC	21	▼	-40.0%	-14
Capias	CA	20	▼	-35.5%	-11
Civil Violation	CV	1	▼	-66.7%	-2
Total		295	▼	-13.0%	-44
Infraction	I	651	A	+104.1%	+332
Misdemeanor	M	141	A	+64.0%	+55
Capias	CA		A	+100.0%	+1
Felony	F	2	A	+100.0%	+1
Show Cause	SC	2	A	+100.0%	+1
Total		798	A	95.6%	+390
Warrant in Debt	WD	148	A	+74.1%	+63
Garnishment	GA	79	▼	-2.5%	-2
Impoundment	IM	37	A	+23.3%	+7
Detinue	DT	15	▼	-53.1%	-17
Other	OT	15	▼	-28.6%	-6
Unlawful Detainer	UD	14	A	+16.7%	+2
Admin License	AL	5	▼	-37.5%	-3
Interrogatory	IN	1	A	-	+1
Preliminary Protective Order	PP	1	▼	-80.0%	-4
Protective Order	PO	1	▼	-80.0%	-4
Show Cause	SC	1	\Leftrightarrow		-
Abstract	AJ	0	▼	-100.0%	-2
Bond Forfeiture	BF	0	▼	-100.0%	-1
Total		317	A	12.0%	+34
Mental Commitment	MC	46	A	+39.4%	+13
Temporary Detention Order	TD	28	A	+460.0%	+23
Emergency Custody Order	EC	16	A	+77.8%	+7
Other	ОТ	2	A	-	+2
Medical Emergency Temporary Detention Order	MT	1		-75.0%	-3
Total		93	A	82.4%	+42
GRAND TOTAL		1,503	A	39.0%	+422
	Misdemeanor Felony Show Cause Capias Civil Violation Total Infraction Misdemeanor Capias Felony Show Cause Total Warrant in Debt Garnishment Impoundment Detinue Other Unlawful Detainer Admin License Interrogatory Preliminary Protective Order Protective Order Show Cause Abstract Bond Forfeiture Total Mental Commitment Temporary Detention Order Emergency Custody Order Other Medical Emergency Temporary Detention Order	Misdemeanor Felony Felony Show Cause Capias Civil Violation Total Infraction Misdemeanor Capias Felony Felony Fohow Cause Total Warrant in Debt Garnishment Impoundment Detinue Other Unlawful Detainer Admin License Interrogatory Preliminary Protective Order Protective Order Protective Order Show Cause Total Mental Commitment Total Mental Commitment Temporary Detention Order MC Emergency Custody Order Other Medical Emergency Temporary Detention Order MT Total	Misdemeanor M 203 Felony F 50 Show Cause SC 21 Capias CA 20 Civil Violation CV 1 Total 295 Infraction I 651 Misdemeanor M 141 Capias CA 2 Felony F 2 Show Cause SC 2 Warrant in Debt WD 148 Garnishment GA 79 Impoundment IM 37 Detinue DT 15 Other OT 15 Unlawful Detainer UD 14 Admin License AL 5 Interrogatory IN 1 Preliminary Protective Order PP 1 Protective Order PP 1 Show Cause SC 1 Abstract AJ 0 Bond Forfeiture	Misdemeanor M 203 A Felony F 50 Y Show Cause SC 21 Y Capias CA 20 Y Civil Violation CV 1 Y Total 295 Y Infraction I 651 A Misdemeanor M 141 A Capias CA 2 A Felony F 2 A Felony F 2 A Show Cause SC 2 A Total 798 A Warrant in Debt WD 148 A Garnishment GA 79 Y Impoundment IM 37 A Detinue DT 15 Y Other OT 15 Y Unlawful Detainer UD 14 A Admin License AL 5	Misdemeanor M 203 ▲ +4.1% Felony F 50 ▼ -33.3% Show Cause SC 21 ▼ -40.0% Capias CA 20 ▼ -35.5% Civil Violation CV 1 ▼ -66.7% Total 295 ▼ -13.0% Infraction I 651 ▲ +104.1% Misdemeanor M 141 ▲ +64.0% Capias CA 2 ▲ +100.0% Show Cause SC 2 ▲ +100.0% Warrant in Debt WD 148 ▲ +74.1% Garrishment GA 79 ▼ -2.5% Impoundment IM 37 ▲ +23.3%

Dispositions by Major Case Category**

Category	Summary	Change	% Change	Absolute Change
Felony	52	A	-31.6%	-24
Garnishment	80	A	-1.2%	-1
General Civil	168	▼	+34.4%	+43
Infraction/Civil Violation	652	A	+102.5%	+330
Involuntary Civil Commitments	2	A	-	+2
Landlord /Tenant	14	A	+16.7%	+2
Misdemeanor	344	A	+22.4%	+63
Other	189	A	+8.6%	+15
Protective Orders	2	▼	-80.0%	-8

 $[\]ensuremath{^{*}}$ Compared to same time period as previous year

^{**} Case Type Categories are defined in the 2017 Virginia Judicial Workload Assessment

January 2025 thru April 2025 Dispositions (Compared to January 2024 thru April 2024)

Galax District: 27 FIPS: 640

1,503 +422 **GRAND TOTAL** 39.0%

January 2025 thru April 2025 Dispositions (Compared to January 2024 thru April 2024)

GilesDistrict: 27 FIPS: 071

2025 Overall GRAND TOTAL Distribution of Caseload Percentage (%) of Caseload Change* 2024 8.5% 2025 -162 12% 12.3% Criminal +59 Criminal 232 34.1% ▲ -7.9% 72% 72.5% 1,365 -17.5% **T** -289 80.8% Civil Civil 14% 28.6% ▲ +59 10.1% 14.1% 2025 ▮ 265 **Civil Commitments** 1% 69.2% ▲ 2024 +9 **Civil Commitments** 0.6% 1.2% 22 **GRAND TOTAL** 1,884 100% -162 -7.9% **▼ GRAND TOTAL** 100% 100%

Dispositions by Division & Code

Case Type Description	Code	Summary	Change	% Change	Absolute Change
Misdemeanor	M	121	A	+4.3%	+5
Felony	F	72	A	+140.0%	+42
Show Cause	SC	16	A	+23.1%	+3
Civil Violation	CV		A	+62.5%	+5
Capias	CA	10	A	+66.7%	+4
Total		232	A	34.1%	+59
Infraction	I	1,213	▼	-18.5%	-276
Misdemeanor	M	143	▼	-11.2%	-18
Show Cause	SC	5	A	+150.0%	+3
Capias	CA	3	A	-	+3
Felony	F	1	\Leftrightarrow		-
Restricted Operators License	RL	0		-100.0%	-1
Total		1,365	▼	-17.5%	-289
Warrant in Debt	WD	146	A	+156.1%	+89
Garnishment	GA	57	▼	-17.4%	-12
Unlawful Detainer	UD	25	▼	-44.4%	-20
Preliminary Protective Order	PP	12	A	+50.0%	+4
Admin License	AL	8	A	+166.7%	+5
Other	OT	8	▼	-11.1%	-1
Protective Order	PO	4	▼		-1
Bond Forfeiture	BF	2	▼		-2
Detinue	DT	2	A	+100.0%	+1
,	PR	1	A	-	+1
	AJ	0	▼		-4
·	IM	0			-1
Total		265		28.6%	+59
Temporary Detention Order	TD	16	A	+45.5%	+5
	EC	4	A	+100.0%	+2
	MT	1	A	-	+1
Mental Commitment	MC	1_		_	+1
Total		22	A	69.2%	+9
GRAND TOTAL		1,884	▼	-7.9%	-162
	Misdemeanor Felony Show Cause Civil Violation Capias Total Infraction Misdemeanor Show Cause Capias Felony Restricted Operators License Total Warrant in Debt Garnishment Unlawful Detainer Preliminary Protective Order Admin License Other Protective Order Bond Forfeiture Detinue Petition-Restore Arms Abstract Impoundment Total Temporary Detention Order Emergency Custody Order Medical Emergency Temporary Detention Order Mental Commitment Total	Misdemeanor Felony Felony Show Cause Civil Violation CV Capias Total Infraction Infraction Infraction Misdemeanor Show Cause Capias Ca	Misdemeanor M 121 Felony F 72 Show Cause SC 16 Civil Violation CV 13 Capias CA 10 Total 232 Infraction I 1,213 Misdemeanor M 143 Show Cause SC 5 Capias CA 3 Felony F 1 Restricted Operators License RL 0 Total 1,365 Warrant in Debt WD 146 Garnishment GA 57 Unlawful Detainer UD 25 Verliminary Protective Order PP 12 Admin License AL 8 Other OT 8 Protective Order PP 1 Bond Forfeiture BF 2 Detinue DT 2 Petition-Restore Arms AI 0 Abstract	Misdemeanor M 121 ▲ Felony F 72 ▲ Show Cause SC 16 ▲ Civil Violation CV 13 ▲ Capias CA 10 ▲ Total 232 ▲ Infraction I 1,213 ▼ Misdemeanor M 143 ▼ Show Cause SC 5 ▲ Capias CA 3 ▲ Felony F 1 □ Restricted Operators License RL 0 ▼ Restricted Operators License RL 0 ▼ Warrant in Debt WD 146 A Garnishment GA 57 ▼ Unlawful Detainer UD 25 ▼ Preliminary Protective Order PP 12 ▲ Admin License AL 8 A Other OT 8 ▼	Misdemeanor M 121 ▲ +4.3% Felony F 72 ▲ +140.0% Show Cause SC 16 ▲ +23.1% Civil Violation CV 13 ▲ +66.7% Capias CA 10 ▲ +66.7% Total 232 ▲ 34.1% Infraction I 1,213 ▼ -18.5% Misdemeanor M 143 ▼ -11.2% Show Cause SC 5 ▲ +150.0% Capias CA 3 ▲ -Felony Felony F 1 ♥ -100.0% Capias CA 3 ▲ -Felony Restricted Operators License RL 0 ▼ -100.0% Total 1,365 ▼ 17.5% Warrant in Debt WD 146 ▲ +156.1% Garnishment GA 57 ▼ -17.4% Unlawful Detainer UD 25 ▼ -44.4% Preliminary Protective Order PP 12 ▲ +50.0% <t< th=""></t<>

Dispositions by Major Case Category**

Category	Summary	Change	% Change	Absolute Change
Felony	73	A	+135.5%	+42
Garnishment	57	▼	-17.4%	-12
General Civil	150	A	+154.2%	+91
Infraction/Civil Violation	1,226	A	-18.1%	-271
Landlord /Tenant	25	▼	-44.4%	-20
Misdemeanor	264	▼	-5.0%	-14
Other	73	A	+35.2%	+19
Protective Orders	16	A	+23.1%	+3
GRAND TOTAL	1,884	▼	-7.9%	-162

^{*} Compared to same time period as previous year

^{**} Case Type Categories are defined in the 2017 Virginia Judicial Workload Assessment

January 2025 thru April 2025 Dispositions (Compared to January 2024 thru April 2024)

GraysonDistrict: 27 FIPS: 077

2025 Overall GRAND TOTAL Distribution of Caseload Change* Percentage (%) of Caseload 2024 23.3% 2025 26% 26.2% Criminal +15 Criminal 12.6% ▲ 512 134 0.4% 28% 145 -32.2% **T** -69 42.0% 28.3% Civil Civil 219 43% 31.1% ▲ +52 32.7% 42.8% 2025 ■ 40.0% **▲** +4 **Civil Commitments** 3% 2024 **Civil Commitments** 2.0% 14 2.7% **GRAND TOTAL** 100% 512 0.4% +2 **GRAND TOTAL** 100% 100%

Dispositions by Division & Code

Division	Case Type Description	Code	Summary	Change	% Change	Absolute Change
Criminal	Misdemeanor	M	63	A	+12.5%	+7
Criminal	Felony	F	56	A	+21.7%	+10
	Capias	CA	9	▼	-18.2%	-2
	Show Cause	SC	6	A	+20.0%	+1
	Civil Violation	CV	0	▼	-100.0%	-1
	Total		134	A .	12.6%	+15
Traffic	Infraction	I	97	▼	-35.3%	-53
Hailic	Misdemeanor	M	42	▼	-31.1%	-19
	Felony	F	3	\Leftrightarrow		-
	Capias	CA	2	A	-	+2
	Show Cause	SC	11	A	-	+1
	Total		145	▼	-32.2%	-69
Civil	Warrant in Debt	WD	136	A	+46.2%	+43
CIVII	Garnishment	GA	48	A	+54.8%	+17
	Unlawful Detainer	UD	9	▼	-25.0%	-3
	Other	OT	8	▼	-27.3%	-3
	Preliminary Protective Order	PP	6	A	+50.0%	+2
	Protective Order	PO	4	A	+100.0%	+2
	Impoundment	IM	3	▼	-40.0%	-2
	Admin License	AL	2	\leftrightarrow		-
	Detinue	DT	2	▼	-50.0%	-2
	Bond Forfeiture	BF	1	▼	-66.7%	-2
	Total		219	A	31.1%	+52
Civil	Temporary Detention Order	TD	7	A	+40.0%	+2
Commitments	Emergency Custody Order	EC	6	A	+50.0%	+2
	Mental Commitment	MC	1	\leftrightarrow		-
	Total		14	A	40.0%	+4
	GRAND TOTAL		512	A	0.4%	+2

Dispositions by Major Case Category**

Category	Summary	Change	% Change	Absolute Change
Felony	59	A	+20.4%	+10
Garnishment	48	A	+54.8%	+17
General Civil	140	▼	+41.4%	+41
Infraction/Civil Violation	97	▼	-35.8%	-54
Landlord /Tenant	9	▼	-25.0%	-3
Misdemeanor	105	▼	-10.3%	-12
Other	44	_	-2.2%	-1
Protective Orders	10	A	+66.7%	+4
GRAND TOTAL	512	A	0.4%	+2

^{*} Compared to same time period as previous year

^{**} Case Type Categories are defined in the 2017 Virginia Judicial Workload Assessment

MontgomeryDistrict: 27 FIPS: 121

January 2025 thru April 2025 Dispositions (Compared to January 2024 thru April 2024)

2025 Overall GRAND TOTAL Distribution of Caseload Change* Percentage (%) of Caseload 2024 17.7% 2025 -398 20% +90 Criminal 19.9% Criminal 1,426 6.7% ▲ 7,163 -5.3% 51.7% 52% 56.7% 3,703 -13.7% **▼** -586 Civil Civil 1,863 26% 14.5% ▲ +236 21.5% 26.0% 2025 ■ **Civil Commitments** 2% **Civil Commitments** 2024 -44.7% **T** -138 4.1% 2.4% 171 **GRAND TOTAL** 100% 7,163 -5.3% **▼** -398 **GRAND TOTAL** 100% 100%

Dispositions by Division & Code

Division	Case Type Description	Code	Summary	Change	% Change	Absolute Change
Criminal	Misdemeanor	M	927	A	+12.4%	+102
Criminal	Felony	F	318	A	+2.3%	+7
	Capias	CA	93	A	+1.1%	+1
	Show Cause	SC	54	▼	-28.0%	-21
	Civil Violation	CV	33	\leftrightarrow		-
	Restricted Operators License	RL	1	A	-	+1
	Total		1,426	A	6.7%	+90
Traffic	Infraction	I	3,151	▼	-13.1%	-477
Hailic	Misdemeanor	M	506		-19.3%	-121
	Felony	F	16		+166.7%	+10
	Capias	CA	10		+11.1%	+1
	Other	0	9		+28.6%	+2
	Show Cause	SC	9		+12.5%	+1
	Restricted Operators License	RL	2		-33.3%	-1
	Civil Violation	CV	0		-100.0%	-1
	Total		3,703	▼	-13.7%	-586
Civil	Warrant in Debt	WD	843	A	+70.3%	+348
CIVII	Garnishment	GA	451	▼	-7.0%	-34
	Unlawful Detainer	UD	206		-31.3%	-94
	Admin License	AL	116		+0.9%	+1
	Other	OT	57	▼	-17.4%	-12
	Preliminary Protective Order	PP	50		+31.6%	+12
	Abstract	AJ	39	A	+143.8%	+23
	Protective Order	РО	33	A	+32.0%	+8
	Detinue	DT	18		+80.0%	+8
	Bond Forfeiture	BF	17	▼	-41.4%	-12
	Interrogatory	IN	13	↔	E 4 E 0 /	-
	Impoundment	IM	10		-54.5%	-12
	Show Cause	SC	8	A	+14.3%	+1
	Capias	CA	1	↔	F0.00/	-
	Tenants Assertion	TA	1 000	<u> </u>	-50.0%	-1
	Total		1,863		14.5%	+236
Civil	Mental Commitment	MC	72		-51.0%	-75
Commitments	Temporary Detention Order	TD	56		-37.8%	-34
	Other	OT	21	_	-12.5%	-3
	Emergency Custody Order	EC	20		-48.7%	-19
	Medical Emergency Temporary Detention Order	MT	2		-77.8%	<u>-7</u>
	Total		171	▼	-44.7%	-138
	GRAND TOTAL		7,163	▼	-5.3%	-398

Category	Summary	Change	% Change	Absolute Change
Felony	334	A	+5.4%	+17
Garnishment	464	▼	-6.8%	-34
General Civil	863	A	+67.9%	+349
Infraction/Civil Violation	3,193	▼	-13.0%	-476
Involuntary Civil Commitments	21	▼	-12.5%	-3

 $[\]ensuremath{^{*}}$ Compared to same time period as previous year

^{**} Case Type Categories are defined in the 2017 Virginia Judicial Workload Assessment

The data reported reflect the case management system. The case types reported may not necessitate judicial involvement.

CPSS - GCMS CASELOAD STATISTICS OF THE GENERAL DISTRICT COURTS
--

January 2025 thru April 2025 Dispositions (Compared to January 2024 thru April 2024)

Monte	gomery
District: 27	FIDC: 12

Landlord /Tenant	207	▼	-31.5%	-95
Misdemeanor	1,436	A	-1.3%	-19
Other	562	▼	-21.8%	-157
Protective Orders	83	A	+31.7%	+20
GRAND TOTAL	7,163	▼	-5.3%	-398

 $\ensuremath{^{**}}$ Case Type Categories are defined in the 2017 Virginia Judicial Workload Assessment * Compared to same time period as previous year

The data reported reflect the case management system. The case types reported may not necessitate judicial involvement.

5/12/2025 12:55:02PM Source: SCV-SQL-Information

January 2025 thru April 2025 Dispositions (Compared to January 2024 thru April 2024)

GRAND TOTAL

Pulaski District: 27 FIPS: 155

2.2%

100%

2.2%

100%

2025 Overall GRAND TOTAL Distribution of Caseload Change* Percentage (%) of Caseload 2025 <u>2024</u> -1,823 20% 19.7% Criminal Criminal 855 -1.3% **▼** -11 14.1% -29.6% 59% 70.9% 58.9% 2,555 -41.5% **T** -1,814 Civil Civil 835 19% 5.3% ▲ +42 12.9% 19.2% 2025 ■ **Civil Commitments** 2% -29.6% **T**

-29.6% **T**

-40

-1,823

Civil Commitments

GRAND TOTAL

95

100%

4,340

Dispositions by Division & Code

2024

Division	Case Type Description	Code	Summary	Change	% Change	Absolute Change
Criminal	Misdemeanor	M	464	▼	-14.2%	-77
Criminai	Felony	F	236	A	+35.6%	+62
	Show Cause	SC	79		+9.7%	+7
	Capias	CA	67	A	+4.7%	+3
	Civil Violation	CV	8	▼	-46.7%	-7
	Restricted Operators License	RL	11	A	-	+1
	Total		855	▼	-1.3%	-11
Traffic	Infraction	I	2,173	▼	-42.5%	-1,608
Hairic	Misdemeanor	M	372	▼	-36.0%	-209
	Felony	F	8	A	+300.0%	+6
	Civil Violation	CV	1		-	+1
	Restricted Operators License	RL	1	A	-	+1
	Other	0	0	▼	-100.0%	-1
	Show Cause	SC	0	▼	-100.0%	-4
	Total		2,555	▼	-41.5%	-1,814
Civil	Warrant in Debt	WD	471	A	+52.4%	+162
CIVII	Garnishment	GA	163	A	+14.8%	+21
	Unlawful Detainer	UD	82	▼	-45.7%	-69
	Other	OT	40	▼	-34.4%	-21
	Protective Order	PO	17	▼	-39.3%	-11
	Preliminary Protective Order	PP	16	▼	-48.4%	-15
	Bond Forfeiture	BF	12	▼	-7.7%	-1
	Interrogatory	IN	10	A	+400.0%	+8
	Show Cause	SC	9	A	+80.0%	+4
	Detinue	DT	6	▼	-83.8%	-31
	Admin License	AL	4	▼	-60.0%	-6
	Impoundment	IM	4	A	+300.0%	+3
	Abstract	AJ	1	\leftrightarrow		-
	Motion for Judgment	MJ	0	▼	-100.0%	-1
	Petition-Restore Arms	PR	0	▼	-100.0%	-1
	Total		835	A	5.3%	+42
Civil	Mental Commitment	МС	46	A	+70.4%	+19
Commitment	Temporary Detention Order	TD	26	▼	-55.2%	-32
	Emergency Custody Order	EC	22	▼	-52.2%	-24
	Medical Emergency Temporary Detention Order	MT	1	▼	-50.0%	-1
	Other	ОТ	0	▼	-100.0%	-2
	Total		95	▼	-29.6%	-40
			4.2.40		20.60/	1.000

Dispositions by Major Case Category**

GRAND TOTAL

Category	Summary	Change	% Change	Absolute Change
Felony	244	A	+38.6%	+68
Garnishment	173	A	+20.1%	+29
General Civil	477	▼	+35.5%	+125
Infraction/Civil Violation	2,182	A	-42.5%	-1,615
Involuntary Civil Commitments	0	▼	-100.0%	-2
Landlord /Tenant	82	•	-45.7%	-69

4,340

The data reported reflect the case management system. The case types reported may not necessitate judicial involvement.

-29.6%

-1,823

^{*} Compared to same time period as previous year

^{**} Case Type Categories are defined in the 2017 Virginia Judicial Workload Assessment

CPSS - GCMS CASELOAD STATISTICS OF THE GENERAL DISTRICT COURT

January 2025 thru April 2025 Dispositions (Compared to January 2024 thru April 2024)

GRAND TOTAL

District: 27 FIPS: 155 Misdemeanor 838 -25.3% -284 Other 311 -13.6% -49 33 **Protective Orders** -44.1% -26

4,340

* Compared to same time period as previous year ** Case Type Categories are defined in the 2017 Virginia Judicial Workload Assessment The data reported reflect the case management system. The case types reported may not necessitate judicial involvement.

5/12/2025 12:55:02PM

Pulaski

-1,823

-29.6%

January 2025 thru April 2025 Dispositions (Compared to January 2024 thru April 2024)

Radford
District: 27 FIPS: 750

2025 Overall GRAND TOTAL Distribution of Caseload Percentage (%) of Caseload Change* 2024 15.9% 2025 21% Criminal 18.8% ▲ +39 Criminal 21.4% 246 -11.7% 47% -22.5% **T** -157 46.9% 540 53.5% Civil Civil 313 27% -1.9% **▼** -6 24.5% 27.2% 2025 ■ **Civil Commitments** 5% -34.6% **T** 2024 -28 **Civil Commitments** 6.2% 4.6% 53 **GRAND TOTAL** 1,152 100% -11.7% **▼** -152 **GRAND TOTAL** 100% 100%

Dispositions by Division & Code

Case Type Description	Code	Summary	Change	% Change	Absolute Change
Misdemeanor	M	186	A	+28.3%	+41
Felony	F	37	A	+76.2%	+16
Show Cause	SC	15	▼	-34.8%	-8
Civil Violation	CV	6	▼	-33.3%	-3
Capias	CA	2	▼	-77.8%	-7
Total		246	A	18.8%	+39
Infraction	I	442	▼	-19.6%	-108
Misdemeanor	M	90	▼	-33.8%	-46
Show Cause	SC	7	A	+250.0%	+5
Felony	F	1	A	-	+1
Capias	CA	0	▼	-100.0%	-3
Civil Violation	CV	0	▼	-100.0%	-1
Other	0	0	▼	-100.0%	-5
Total		540	▼	-22.5%	-157
Warrant in Debt	WD	155	A	+68.5%	+63
Garnishment	GA	51	▼	-5.6%	-3
Unlawful Detainer	UD	44	▼		-64
Other	OT	17	A	+30.8%	+4
	PP	16	A	+6.7%	+1
Admin License	AL	14	\Leftrightarrow		-
Protective Order	PO	13	A	+18.2%	+2
Detinue	DT	1	\leftrightarrow		-
Show Cause	SC	11	▼	-75.0%	-3
		1	\leftrightarrow		-
Capias	CA	0	▼		-3
Interrogatory	IN	0		-100.0%	-3
Total		313	▼	-1.9%	-6
Emergency Custody Order	EC	23	A	+64.3%	+9
Temporary Detention Order	TD	19	▼	-55.8%	-24
Mental Commitment	MC	11	V	-54.2%	-13
Total		53	▼	-34.6%	-28
	Misdemeanor Felony Show Cause Civil Violation Capias Total Infraction Misdemeanor Show Cause Felony Capias Civil Violation Other Total Warrant in Debt Garnishment Unlawful Detainer Other Preliminary Protective Order Admin License Protective Order Detinue Show Cause Tenants Assertion Capias Interrogatory Total Emergency Custody Order	Misdemeanor Felony Felony Show Cause Civil Violation CV Capias Total Infraction Misdemeanor Show Cause Felony Felony Felony Capias CA Civil Violation CV Other O	Misdemeanor M 186 Felony F 37 Show Cause SC 15 Civil Violation CV 6 Capias CA 2 Infraction I 442 Misdemeanor M 90 Show Cause SC 7 Felony F 1 Capias CA 0 Civil Violation CV 0 Other O 0 Total 540 Warrant in Debt WD 155 Garnishment GA 51 Unlawful Detainer UD 44 Other OT 17 Preliminary Protective Order PP 16 Admin License AL 14 Protective Order PP 16 Admin License SC 1 Protective Order PO 13 Detinue DT 1 Show Cause <t< td=""><td>Misdemeanor M 186 ▲ Felony F 37 ▲ Show Cause SC 15 ▼ Civil Violation CV 6 ▼ Capias CA 2 ▼ Infraction I 442 ▼ Misdemeanor M 90 ▼ Show Cause SC 7 A Felony F 1 A Capias CA 0 ▼ Civil Violation CV 0 ▼ Other 0 0 ▼ Total 540 ▼ Warrant in Debt WD 155 A Garnishment GA 51 ▼ Unlawful Detainer UD 44 ▼ Other OT 17 A Preliminary Protective Order PP 16 A Admin License AL 14 Φ Protective Order</td><td>Misdemeanor M 186 ▲ +28.3% Felony F 37 Å +76.2% Show Cause SC 15 ¥ -34.8% Civil Violation CV 6 ¥ -33.3% Capias CA 2 ¥ -77.8% Total 246 Å 18.8% Infraction I 442 ¥ -19.6% Misdemeanor M 90 ¥ -33.8% Show Cause SC 7 Å +250.0% Felony F 1 Å Capias CA 0 ¥ -100.0% Felony F 1 Å Capias CA 0 ¥ -100.0% Civil Violation CV 0 ¥ -100.0% Other O 0 ¥ -100.0% Warrant in Debt WD 155 Å +68.5%</td></t<>	Misdemeanor M 186 ▲ Felony F 37 ▲ Show Cause SC 15 ▼ Civil Violation CV 6 ▼ Capias CA 2 ▼ Infraction I 442 ▼ Misdemeanor M 90 ▼ Show Cause SC 7 A Felony F 1 A Capias CA 0 ▼ Civil Violation CV 0 ▼ Other 0 0 ▼ Total 540 ▼ Warrant in Debt WD 155 A Garnishment GA 51 ▼ Unlawful Detainer UD 44 ▼ Other OT 17 A Preliminary Protective Order PP 16 A Admin License AL 14 Φ Protective Order	Misdemeanor M 186 ▲ +28.3% Felony F 37 Å +76.2% Show Cause SC 15 ¥ -34.8% Civil Violation CV 6 ¥ -33.3% Capias CA 2 ¥ -77.8% Total 246 Å 18.8% Infraction I 442 ¥ -19.6% Misdemeanor M 90 ¥ -33.8% Show Cause SC 7 Å +250.0% Felony F 1 Å Capias CA 0 ¥ -100.0% Felony F 1 Å Capias CA 0 ¥ -100.0% Civil Violation CV 0 ¥ -100.0% Other O 0 ¥ -100.0% Warrant in Debt WD 155 Å +68.5%

Dispositions by Major Case Category**

Category	Summary	Change	% Change	Absolute Change
Felony	38	A	+81.0%	+17
Garnishment	51	▼	-10.5%	-6
General Civil	156	A	+67.7%	+63
Infraction/Civil Violation	448	▼	-20.7%	-117
Landlord /Tenant	45	▼	-58.7%	-64
Misdemeanor	276	▼	-1.8%	-5
Other	109	▼	-28.3%	-43
Protective Orders	29	A	+11.5%	+3
GRAND TOTAL	1,152	▼	-11.7%	-152

^{*} Compared to same time period as previous year

^{**} Case Type Categories are defined in the 2017 Virginia Judicial Workload Assessment

January 2025 thru April 2025 Dispositions (Compared to January 2024 thru April 2024)

Wythe
District: 27 FIPS: 197

2025 Overall GRAND TOTAL Distribution of Caseload Percentage (%) of Caseload Change* 2025 <u>2024</u> 14% Criminal -5.3% **▼** -41 Criminal 14.0% 726 14.3% 5,180 -3.3% 70% 69.8% 3,614 -8.4% **▼** -332 73.6% Civil Civil 778 15% 40.7% ▲ +225 10.3% 15.0% 2025 ■ **Civil Commitments** 1% 2024 -33.3% 🔻 -31 **Civil Commitments** 1.7% 1.2% 62 **GRAND TOTAL** 5,180 100% -3.3% **▼** -179 **GRAND TOTAL** 100% 100%

Dispositions by Division & Code

Division	Case Type Description	Code	Summary	Change	% Change	Absolute Change
Crimainal	Misdemeanor	M	438	▼	-17.7%	-94
Criminal	Felony	F	179	A	+49.2%	+59
	Capias	CA	53	▼	-20.9%	-14
	Show Cause	SC	40	A	+8.1%	+3
	Civil Violation	CV	16	A	+45.5%	+5
	Total		726	▼	-5.3%	-41
Traffic	Infraction	I	2,798	▼	-13.9%	-452
Hailic	Misdemeanor	M	781	A	+17.4%	+116
	Capias	CA	16	A	+45.5%	+5
	Felony	F	11	A	+57.1%	+4
	Civil Violation	CV	5	▼	-16.7%	-1
	Show Cause	SC	3	▼	-50.0%	-3
	Restricted Operators License	RL	0	▼	-100.0%	-1
	Total		3,614	▼	-8.4%	-332
Civil	Warrant in Debt	WD	395	A	+68.8%	+161
CIVII	Garnishment	GA	215	A	+31.1%	+51
	Unlawful Detainer	UD	44	A	+33.3%	+11
	Other	OT	28	A		-
	Protective Order	PO	25	A	+31.6%	+6
	Admin License	AL	16	A	+33.3%	+4
	Preliminary Protective Order	PP	16	▼	-15.8%	-3
	Detinue	DT	13	▼	-38.1%	-8
	Bond Forfeiture	BF	6	▼	-25.0%	-2
	Motion for Judgment	MJ	5	A	+400.0%	+4
	Abstract	AJ	4	▼	-55.6%	-5
	Show Cause	SC	3	\Leftrightarrow		-
	Tenants Assertion	TA	3	A	-	+3
	Impoundment	IM	2	A	-	+2
	Petition-Restore Arms	PR	2	A	-	+2
	Mechanic's Lien	ML	1	A	-	+1
	Crossclaim	CR	0	▼	-100.0%	-1
	Interrogatory	IN	0	▼	-100.0%	-1
	Total		778	A	40.7%	+225
Civil	Emergency Custody Order	EC	34	▼	-20.9%	-9
Commitments	Temporary Detention Order	TD	28	▼	-44.0%	-22
Commitments	Total		62	▼	-33.3%	-31
	GRAND TOTAL		5,180	▼	-3.3%	-179

Category	Summary	Change	% Change	Absolute Change
Felony	190	A	+49.6%	+63
Garnishment	215	▼	+30.3%	+50
General Civil	417	A	+62.9%	+161
Infraction/Civil Violation	2,819	A	-13.7%	-448
Landlord /Tenant	47	A	+42.4%	+14
Misdemeanor	1,219	▼	+1.8%	+21

^{*} Compared to same time period as previous year

^{**} Case Type Categories are defined in the 2017 Virginia Judicial Workload Assessment

CPSS -	GCMS	CASELOAD	STATISTICS	OF THE	GENERAL	DISTRICT	COURTS

January 2025 thru April 2025 Dispositions (Compared to January 2024 thru April 2024)

Wythe
District: 27 FIPS: 197

Other	232	A	-15.6%	-43
Protective Orders	41	A	+7.9%	+3
GRAND TOTAL	5,180	▼	-3.3%	-179

January 2025 thru April 2025 Dispositions (Compared to January 2024 thru April 2024)

District: 28 FIPS: 520

Bristol

2025 Overall GRAND TOTAL Distribution of Caseload Change* Percentage (%) of Caseload 2024 22.7% 2025 +247 21% 20.5% Criminal -24 Criminal 748 -3.1% **▼** 3,646 7.3% 61% 2,228 10.6% +214 59.3% 61.1% Civil Civil 545 15% 16.0% ▲ +75 13.8% 14.9% 2025 ■ -12.6% **▼ Civil Commitments** 3% 2024 125 -18 **Civil Commitments** 4.2% 3.4% **GRAND TOTAL** 3,646 100% +247 7.3% ▲ **GRAND TOTAL** 100% 100%

Dispositions by Division & Code

Division	Case Type Description	Code	Summary	Change	% Change	Absolute Change
Criminal	Misdemeanor	M	390	▼	-4.4%	-18
Criminal	Felony	F	234	A	+8.3%	+18
	Capias	CA	116	A	+0.9%	+1
	Show Cause	SC	5	▼	-66.7%	-10
	Civil Violation	CV	3	▼	-83.3%	-15
	Total		748	▼	-3.1%	-24
Traffic	Infraction	I	1,756	A	+10.6%	+169
Haine	Misdemeanor	M	445	A	+13.8%	+54
	Capias	CA	13	A	+30.0%	+3
	Felony	F	9	▼	-10.0%	-1
	Show Cause	SC	4	A	+300.0%	+3
	Civil Violation	CV	1		-93.3%	-14
	Total		2,228	A	10.6%	+214
Civil	Warrant in Debt	WD	238	A	+61.9%	+91
CIVII	Garnishment	GA	104	A	+5.1%	+5
	Unlawful Detainer	UD	83	A	+1.2%	+1
	Other	OT	35			-
	Preliminary Protective Order	PP	23	▼	-23.3%	-7
	Protective Order	PO	22	▼	-4.3%	-1
	Admin License	AL	12	▼	-36.8%	-7
	Show Cause	SC	10	A	+42.9%	+3
	Impoundment	IM	8	A	+700.0%	+7
	Bond Forfeiture	BF	6	▼	-64.7%	-11
	Abstract	AJ	1	▼	-66.7%	-2
	Detinue	DT	1	▼	-75.0%	-3
	Petition-Restore Arms	PR	1	A	-	+1
	Tenants Assertion	TA	1	\leftrightarrow		-
	Overweight	OC	0	▼	-100.0%	-1
	Restricted Operators License	RL	0	▼	-100.0%	-1
	Total		545	A	16.0%	+75
Civil	Mental Commitment	MC	110	▼	-11.3%	-14
Commitments	Temporary Detention Order	TD	10	\leftrightarrow		-
	Emergency Custody Order	EC	5		-44.4%	-4
	Total		125	▼	-12.6%	-18
	GRAND TOTAL			A	7.3%	+247

Category	Summary	Change	% Change	Absolute Change
Felony	243	▼	+7.5%	+17
Garnishment	104	A	+5.1%	+5
General Civil	242	A	+59.2%	+90
Infraction/Civil Violation	1,760	▼	+8.6%	+139
Landlord /Tenant	84	A	+1.2%	+1
Misdemeanor	835	▼	+4.4%	+35
Other	333	_	-8.8%	-32
Protective Orders	45	▼	-15.1%	-8

^{*} Compared to same time period as previous year

^{**} Case Type Categories are defined in the 2017 Virginia Judicial Workload Assessment

The data reported reflect the case management system. The case types reported may not necessitate judicial involvement.

January 2025 thru April 2025 Dispositions (Compared to January 2024 thru April 2024)

Bristol District: 28 FIPS: 520

GRAND TOTAL

3,646

7.3%

+247

January 2025 thru April 2025 Dispositions (Compared to January 2024 thru April 2024)

Smyth
District: 28 FIPS: 173

2025 Overall GRAND TOTAL Distribution of Caseload Change* Percentage (%) of Caseload 2025 2024 8.5% 9% -72 8.5% Criminal Criminal 559 -11.4% **T** -11.7% 77% 77.0% 5,053 -11.5% **T** -659 76.9% Civil Civil 9% 594 -9.7% **▼** -64 8.9% 9.1% 2025 ■ **Civil Commitments** 5% 2024 355 -17.2% **T** -74 **Civil Commitments** 5.8% 5.4% **GRAND TOTAL** 6,561 100% -11.7% **▼** -869 **GRAND TOTAL** 100% 100%

Dispositions by Division & Code

Division	Case Type Description	Code	Summary	Change	% Change	Absolute Change
Cuinninal	Misdemeanor	M	331	▼	-9.8%	-36
Criminal	Felony	F	140	V	-5.4%	-8
	Capias	CA	53	▼	-40.4%	-36
	Show Cause	SC	22	A	+46.7%	+7
	Civil Violation	CV	13	A	+8.3%	+1
	Total		559	▼	-11.4%	-72
Traffic	Infraction	I	3,217	▼	-25.4%	-1,096
Hailic	Misdemeanor	M	1,760	A	+32.7%	+434
	Capias	CA	50	A	+16.3%	+7
	Show Cause	SC	11	▼	-31.3%	-5
	Civil Violation	CV	7	▼	-12.5%	-1
	Felony	F	7	A	+16.7%	+1
	Restricted Operators License	RL	1	A	-	+1
	Total		5,053	▼	-11.5%	-659
Civil	Warrant in Debt	WD	344	A	+32.3%	+84
Civii	Garnishment	GA	146	▼	-34.5%	-77
	Unlawful Detainer	UD	44	▼	-18.5%	-10
	Other	OT	22	▼	-60.0%	-33
	Preliminary Protective Order	PP	13	▼	-23.5%	-4
	Protective Order	PO	12	▼	-25.0%	-4
	Detinue	DT	6	\leftrightarrow		-
	Admin License	AL	3	▼	-62.5%	-5
	Abstract	AJ	1	▼	-75.0%	-3
	Bond Forfeiture	BF	1	▼	-50.0%	-1
	Petition-Restore Arms	PR	1	A	-	+1
	Show Cause	SC	1	▼	-83.3%	-5
	Impoundment	IM	0	▼	-100.0%	-3
	Interrogatory	IN	0	▼	-100.0%	-1
	Overweight	OC	0	▼	-100.0%	-1
	Restricted Operators License	RL	0	▼	-100.0%	-2
	Total		594	▼	-9.7%	-64
Civil	Mental Commitment	MC	294	▼	-17.4%	-62
Commitments	Other	OT	25	A	+4.2%	+1
Committee	Emergency Custody Order	EC	21	▼	-4.5%	-1
	Temporary Detention Order	TD	15	▼	-40.0%	-10
	Medical Emergency Temporary Detention Order	MT	0	▼	-100.0%	-2
	Total		355	▼	-17.2%	-74
	GRAND TOTAL		6,561	▼	-11.7%	-869

Category	Summary	Change	% Change	Absolute Change
Felony	147	A	-4.5%	-7
Garnishment	146	▼	-34.8%	-78
General Civil	352	A	+31.8%	+85
Infraction/Civil Violation	3,237	▼	-25.3%	-1,097
Involuntary Civil Commitments	25	A	+4.2%	+1
Landlord /Tenant	44	▼	-18.5%	-10

^{*} Compared to same time period as previous year

^{**} Case Type Categories are defined in the 2017 Virginia Judicial Workload Assessment

The data reported reflect the case management system. The case types reported may not necessitate judicial involvement.

CPSS - GCMS CASELOAD STATISTICS OF THE GENERAL DISTRICT COURTS
--

Smyth
District: 28 FIPS: 173 January 2025 thru April 2025 Dispositions (Compared to January 2024 thru April 2024)

Misdemeanor	2,092	A	+23.4%	+397
Other	493	▼	-23.6%	-152
Protective Orders	25	▼	-24.2%	-8
GRAND TOTAL	6,561	▼	-11.7%	-869

Washington
District: 28 FIPS: 191

January 2025 thru April 2025 Dispositions (Compared to January 2024 thru April 2024)

2025 Overall GRAND TOTAL Distribution of Caseload Change* Percentage (%) of Caseload 2024 13.2% 2025 13% 13.3% 1.8% 🔺 +15 Criminal Criminal 838 6,281 0.8% 71% 70.7% 4,439 0.0% +1 71.2% Civil Civil 911 15% 3.8% ▲ +33 14.1% 14.5% 2025 ■ **Civil Commitments** 1% 2024 93 -2.1% **T Civil Commitments** 1.5% 1.5% **GRAND TOTAL** 6,281 100% 0.8% +47 **GRAND TOTAL** 100% 100%

Dispositions by Division & Code

Division	Case Type Description	Code	Summary	Change	% Change	Absolute Change
Criminal	Misdemeanor	M	430	A	+3.4%	+14
Criminal	Felony	F	269	▼	-2.9%	-8
	Capias	CA	93	A	+16.3%	+13
	Show Cause	SC	42	A	+7.7%	+3
	Civil Violation	CV	4	▼	-63.6%	-7
	Total		838	A	1.8%	+15
Traffic	Infraction	I	3,845	▼	-0.3%	-13
Harric	Misdemeanor	M	559	A	+2.2%	+12
	Capias	CA	16	A	+33.3%	+4
	Felony	F	7	▼	-58.8%	-10
	Civil Violation	CV	6	A	-	+6
	Show Cause	SC	6		+50.0%	+2
	Total		4,439	A	0.0%	+1
Civil	Warrant in Debt	WD	492	A	+34.4%	+126
Civii	Garnishment	GA	189	▼	-40.9%	-131
	Unlawful Detainer	UD	47	▼	-31.9%	-22
	Protective Order	PO	41	A	+95.2%	+20
	Other	OT	38	▼	-20.8%	-10
	Preliminary Protective Order	PP	30	A	+87.5%	+14
	Impoundment	IM	28	A	+180.0%	+18
	Detinue	DT	18	A	+260.0%	+13
	Admin License	AL	16	A	+60.0%	+6
	Bond Forfeiture	BF	8	A	+300.0%	+6
	Show Cause	SC	2	A	+100.0%	+1
	Abstract	AJ	1	▼	-80.0%	-4
	Petition-Restore Arms	PR	1	▼	-50.0%	-1
	Capias	CA	0	▼	-100.0%	-1
	Interrogatory	IN	0	▼	-100.0%	-1
	Overweight	OC	0	▼	-100.0%	-1
	Total		911	A	3.8%	+33
Civil	Emergency Custody Order	EC	47	A	+17.5%	+7
Commitments	Temporary Detention Order	TD	45	▼	-18.2%	-10
Communication	Medical Emergency Temporary Detention Order	MT	1	A	-	+1
	Total		93	▼	-2.1%	-2
	GRAND TOTAL		6,281	A	0.8%	+47

Category	Summary	Change	% Change	Absolute Change
Felony	276	▼	-6.1%	-18
Garnishment	189	▼	-41.1%	-132
General Civil	513	A	+36.8%	+138
Infraction/Civil Violation	3,855	A	-0.4%	-15
Landlord /Tenant	47	▼	-31.9%	-22
Misdemeanor	989	A	+2.7%	+26
Other	341	A	+11.8%	+36
Protective Orders	71	A	+91.9%	+34

^{*} Compared to same time period as previous year

^{**} Case Type Categories are defined in the 2017 Virginia Judicial Workload Assessment

The data reported reflect the case management system. The case types reported may not necessitate judicial involvement.

WashingtonDistrict: 28 FIPS: 191

January 2025 thru April 2025 Dispositions (Compared to January 2024 thru April 2024)

GRAND TOTAL 6,281 ▲ 0.8% +47

Buchanan

January 2025 thru April 2025 Dispositions (Compared to January 2024 thru April 2024)

District: 29 FIPS: 027 2025



Dispositions by Division & Code

Division	Case Type Description	Code	Summary	Change	0/ Change	Absolute Chang
DIVISION			, , , , , , , , , , , , , , , , , , ,	Change	% Change	
Criminal	Misdemeanor	M	152	▼	-19.1%	-3
	Felony	F	54	▼	-43.2%	-4
	Capias	CA	38	▼	-20.8%	-1
	Show Cause	SC	20	▼	-71.8%	-5
	Civil Violation	CV	5	▼	-64.3%	-
	Total		269	▼	-35.3%	-14
Traffic	Infraction	I	628	A	+2.4%	+1
Trairie	Misdemeanor	M	128	A	+1.6%	+
	Capias	CA	29	\Leftrightarrow		
	Show Cause	SC	17	▼	-94.0%	-26
	Felony	F	2	A	+100.0%	+
	Civil Violation	CV	0	▼	-100.0%	-
	Total		804	▼	-23.6%	-24
Civil	Warrant in Debt	WD	480	A	+65.5%	+19
CIVII	Garnishment	GA	69	▼	-33.7%	-3
	Preliminary Protective Order	PP	12	▼	-47.8%	-1
	Bond Forfeiture	BF	11	A	+57.1%	+
	Other	OT	11	▼	-73.2%	-3
	Protective Order	PO	10	A	+42.9%	+
	Detinue	DT	5	A	+150.0%	+
	Admin License	AL	4	A	+100.0%	+
	Show Cause	SC	3	A	+200.0%	+
	Unlawful Detainer	UD	3	▼	-50.0%	-
	Overweight	ОС	2	A	+100.0%	+
	Abstract	AJ	1	▼	-75.0%	-
	Tenants Assertion	TA	1	A	_	+
	Impoundment	IM	0	▼	-100.0%	-
	Motion for Judgment	MJ	0	▼	-100.0%	-
	Total		612	A	24.6%	+12
Civil	Emergency Custody Order	EC	5	A	+25.0%	+
Commitments	Temporary Detention Order	TD	5	▼	-28.6%	_
	Total		10	▼	-9.1%	-
·	GRAND TOTAL		1,695	▼	-14.0%	-27

Summary	Change	% Change	Absolute Change
56	A	-41.7%	-40
69	▼	-33.7%	-35
485	A	+64.4%	+190
635	▼	+1.0%	+6
4	A	-33.3%	-2
280	▼	-10.8%	-34
144	▼	-71.0%	-353
22	▼	-26.7%	-8
1,695	▼	-14.0%	-276
	56 69 485 635 4 280 144 22	56	56

^{*} Compared to same time period as previous year

^{**} Case Type Categories are defined in the 2017 Virginia Judicial Workload Assessment

The data reported reflect the case management system. The case types reported may not necessitate judicial involvement.

Buchanan

January 2025 thru April 2025 Dispositions (Compared to January 2024 thru April 2024)

District: 29 FIPS: 027

DickensonDistrict: 29 FIPS: 051

January 2025 thru April 2025 Dispositions (Compared to January 2024 thru April 2024)

2025 Overall GRAND TOTAL Distribution of Case		nd Change*		e*	Percentage (%) of Caseload			
794 +86 12.1%	Criminal Traffic	320 236	40% 30%	36.8% ▲ 21.0% ▲	+86 +41	Criminal Traffic	<u>2024</u> 33.1% 27.5%	2025 40.3% 29.7%
2025	Civil	187	24% 6%	-17.3% ▼	-39	Civil	31.9%	23.6%
2024	Civil Commitments GRAND TOTAL	794	100%	-3.8% ▼ 12.1% ▲	+86	Civil Commitments GRAND TOTAL	7.5% 100%	6.4% 100%

Dispositions by Division & Code

Division	Case Type Description	Code	Summary	Change	% Change	Absolute Change
Criminal	Misdemeanor	M	158	A	+39.8%	+45
Criminal	Felony	F	109	A	+31.3%	+26
	Capias	CA	41	A	+51.9%	+14
	Show Cause	SC	8	\leftrightarrow		-
	Civil Violation	CV	4	A	+100.0%	+2
	Restricted Operators License	RL	0	▼	-100.0%	-1
	Total		320	A	36.8%	+86
Traffic	Infraction	I	165	A	+13.0%	+19
Hailic	Misdemeanor	M	63	A	+50.0%	+21
	Capias	CA	7	\leftrightarrow		-
	Show Cause	SC	1	A	-	+1
	Total		236	A	21.0%	+41
Civil	Warrant in Debt	WD	85	▼	-20.6%	-22
CIVII	Garnishment	GA	38	▼	-51.9%	-41
	Other	OT	18	A	+38.5%	+5
	Protective Order	PO	15	A	+650.0%	+13
	Unlawful Detainer	UD	11	A	+57.1%	+4
	Preliminary Protective Order	PP	5	A	+400.0%	+4
	Admin License	AL	4	A	+100.0%	+2
	Impoundment	IM	4	▼	-55.6%	-5
	Show Cause	SC	4	A	+33.3%	+1
	Detinue	DT	2	▼	-33.3%	-1
	Bond Forfeiture	BF	1		_	+1
	Total		187	▼	-17.3%	-39
Civil	Mental Commitment	MC	23	▼	-28.1%	-9
Commitments	Temporary Detention Order	TD	19	A	+58.3%	+7
Com illiuments	Emergency Custody Order	EC	5	▼	-28.6%	-2
	Other	ОТ	4		+100.0%	+2
	Total		51	▼	-3.8%	-2
	GRAND TOTAL		794	A	12.1%	+86

Category	Summary	Change	% Change	Absolute Change
Felony	109	A	+31.3%	+26
Garnishment	38	▼	-51.9%	-41
General Civil	90	▼	-20.4%	-23
Infraction/Civil Violation	169	A	+14.2%	+21
Involuntary Civil Commitments	4	A	+100.0%	+2
Landlord /Tenant	11	A	+57.1%	+4
Misdemeanor	221	▼	+41.7%	+65
Other	132	A	+12.8%	+15
Protective Orders	20	A	+566.7%	+17
GRAND TOTAL	794	A	12.1%	+86

 $[\]ensuremath{^{*}}$ Compared to same time period as previous year


^{**} Case Type Categories are defined in the 2017 Virginia Judicial Workload Assessment

The data reported reflect the case management system. The case types reported may not necessitate judicial involvement.

January 2025 thru April 2025 Dispositions (Compared to January 2024 thru April 2024)

Russell

District: 29 FIPS: 167



Dispositions by Division & Code

Division	Case Type Description	Code	Summary	Change	% Change	Absolute Change
Criminal	Misdemeanor	M	198	A	+1.0%	+2
Criminal	Felony	F	90	▼	-51.1%	-94
	Show Cause	SC	87	▼	-36.5%	-50
	Capias	CA	41	▼	-21.2%	-11
	Civil Violation	CV	9	A	+200.0%	+6
	Total		425	▼	-25.7%	-147
Traffic	Infraction	I	518	▼	-0.4%	-2
Hailic	Misdemeanor	M	212	A	+47.2%	+68
	Show Cause	SC	173	▼	-58.9%	-248
	Capias	CA	59	A	+103.4%	+30
	Felony	F	11	A	+83.3%	+5
	Civil Violation	CV	4	A	-	+4
	Restricted Operators License	RL	1	▼	-50.0%	-1
	Total		978	▼	-12.8%	-144
Civil	Warrant in Debt	WD	365	A	+18.9%	+58
CIVII	Garnishment	GA	92	▼	-31.3%	-42
	Other	OT	43	lacktriangledown	+16.2%	+6
	Bond Forfeiture	BF	30	A	+66.7%	+12
	Preliminary Protective Order	PP	25	A	+56.3%	+9
	Unlawful Detainer	UD	17	▼	-26.1%	-6
	Protective Order	PO	13	A	+1,200.0%	+12
	Detinue	DT	11	A	+1,000.0%	+10
	Admin License	AL	8	A	+166.7%	+5
	Impoundment	IM	8	A	+700.0%	+7
	Show Cause	SC	3	A	-	+3
	Abstract	AJ	2	A	+100.0%	+1
	Counterclaim	CC	2	A	-	+2
	Interrogatory	IN	2	A	-	+2
	Petition-Restore Arms	PR	2	\Leftrightarrow		-
	Motion for Judgment	MJ	0	▼	-100.0%	-1
	Overweight	OC	0		-100.0%	-4
	Total		623	A	13.5%	+74
Civil	Mental Commitment	MC	88	▼	-2.2%	-2
Commitments	Emergency Custody Order	EC	20	A	+66.7%	+8
Commitments	Temporary Detention Order	TD	18	A	+20.0%	+3
	Other	ОТ	6		+50.0%	+2
	Total		132	A	9.1%	+11
	GRAND TOTAL		2,158	▼	-8.7%	-206

Dispositions by Major Case Category**

Category	Summary	Change	% Change	Absolute Change
Felony	101	A	-46.8%	-89
Garnishment	94	A	-29.9%	-40
General Civil	380	A	+19.9%	+63
Infraction/Civil Violation	531	A	+0.8%	+4
Involuntary Civil Commitments	6	A	+50.0%	+2
Landlord /Tenant	17	▼	-26.1%	-6

^{*} Compared to same time period as previous year

^{**} Case Type Categories are defined in the 2017 Virginia Judicial Workload Assessment

CPSS - GCMS CASELOAD STATISTICS OF THE GENERAL DISTRICT COURT	CPSS - G	SCMS CA	ASELOAD	STATISTICS	OF THE GENER	RAL DISTRICT COURT
---	----------	---------	---------	-------------------	--------------	--------------------


Russell January 2025 thru April 2025 Dispositions (Compared to January 2024 thru April 2024) District: 29 FIPS: 167

			' - '
38	A	+123.5%	+21
580	A	-28.4%	-230
411	▼	+20.2%	+69
	580	580	580 -28.4%

Tazewell

January 2025 thru April 2025 Dispositions (Compared to January 2024 thru April 2024)

District: 29 FIPS: 185



Dispositions by Division & Code

Division	Case Type Description	Code	Summary	Change	% Change	Absolute Change
Criminal	Misdemeanor	M	512	▼	-23.6%	-158
Criminai	Felony	F	210	▼	-13.2%	-32
	Capias	CA	109	A	+21.1%	+19
	Civil Violation	CV	27	▼	-42.6%	-20
	Show Cause	SC	12	▼	-25.0%	-4
	Restricted Operators License	RL	1	\leftrightarrow		-
	Total		871	▼	-18.3%	-195
Traffic	Infraction	I	1,446	A	+30.4%	+337
Hailic	Misdemeanor	M	364	A	+19.7%	+60
	Capias	CA	33	A	+120.0%	+18
	Felony	F	10	▼	-16.7%	-2
	Show Cause	SC	5	A	+150.0%	+3
	Civil Violation	CV	1	A	-	+1
	Restricted Operators License	RL	0	▼	-100.0%	-1
	Total		1,859	A	28.8%	+416
Civil	Warrant in Debt	WD	448	A	+58.9%	+166
CIVII	Garnishment	GA	206	A	+8.4%	+16
	Other	OT	61	▼	-15.3%	-11
	Unlawful Detainer	UD	55	▼	-36.8%	-32
	Bond Forfeiture	BF	30	▼	-3.2%	-1
	Preliminary Protective Order	PP	23	▼	-25.8%	-8
	Detinue	DT	17	▼	-55.3%	-21
	Impoundment	IM	10	\Leftrightarrow		-
	Interrogatory	IN	7	A	-	+7
	Protective Order	PO	7	▼	-61.1%	-11
	Admin License	AL	6	▼	-14.3%	-1
	Show Cause	SC	4	A	-	+4
	Abstract	AJ	2	▼	-33.3%	-1
	Motion for Judgment	MJ	1	▼	-50.0%	-1
	Petition-Restore Arms	PR	1	\leftrightarrow		-
ı	Total		878	A	13.7%	+106
Civil	Temporary Detention Order	TD	25	▼	-10.7%	-3
Commitments	Emergency Custody Order	EC	23	A	+53.3%	+8
Committee	Mental Commitment	MC	0		-100.0%	-1
	Total		48	A	9.1%	+4

Category	Summary	Change	% Change	Absolute Change
Felony	220	▼	-13.4%	-34
Garnishment	213	A	+12.1%	+23
General Civil	470	▼	+43.3%	+142
Infraction/Civil Violation	1,474	A	+27.5%	+318
Landlord /Tenant	55	▼	-36.8%	-32
Misdemeanor	877	▼	-10.1%	-99
Other	317	A	⊥11 2%	T33

 $[\]ensuremath{^{*}}$ Compared to same time period as previous year

 $^{^{\}star\star}$ Case Type Categories are defined in the 2017 Virginia Judicial Workload Assessment

The data reported reflect the case management system. The case types reported may not necessitate judicial involvement.

January 2025 thru April 2025 Dispositions (Compared to January 2024 thru April 2024)

Tazewell District: 29 FIPS: 185

Protective Orders 30 -38.8% 3,656 **GRAND TOTAL** 10.0%

January 2025 thru April 2025 Dispositions (Compared to January 2024 thru April 2024)

District: 30 FIPS: 105

Lee

2025 Overall GRAND TOTAL Distribution of Caseload Percentage (%) of Caseload Change* 2024 18.5% 2025 -150 25% 24.7% Criminal 22.6% 🔺 +78 Criminal 423 1,715 -8.0% 51% -25.0% **T** -291 50.8% 872 62.4% Civil Civil 416 24% 21.6% ▲ +74 18.3% 24.3% 2025 ▮ **Civil Commitments** 0% -73.3% **▼** 2024 -11 **Civil Commitments** 0.8% 0.2% **GRAND TOTAL** 100% 1,715 -8.0% **T** -150 **GRAND TOTAL** 100% 100%

Dispositions by Division & Code

Division	Case Type Description	Code				
	ause Type Beschiption	Code	Summary	Change	% Change	Absolute Change
Criminal	Misdemeanor	M	247	A	+32.8%	+61
Criminal	Felony	F	109	A	+5.8%	+6
	Capias	CA	37	A	+15.6%	+5
	Show Cause	SC	18	A	+5.9%	+1
	Civil Violation	CV	12	A	+100.0%	+6
	Restricted Operators License	RL	0	▼	-100.0%	-1
	Total		423	A	22.6%	+78
Traffic	Infraction	I	672	▼	-29.4%	-280
Haine	Misdemeanor	M	177	▼	-3.8%	-7
	Capias	CA	10	▼	-16.7%	-2
	Show Cause	SC	8	▼	-27.3%	-3
	Felony	F	5		+25.0%	+1
	Total		872	▼	-25.0%	-291
Civil	Warrant in Debt	WD	212	A	+94.5%	+103
CIVII	Garnishment	GA	67	▼	-34.3%	-35
	Other	ОТ	38	▼	-13.6%	-6
	Preliminary Protective Order	PP	34	A	+30.8%	+8
	Unlawful Detainer	UD	28	A	+16.7%	+4
	Protective Order	PO	20	▼	-4.8%	-1
	Detinue	DT	6	A	+20.0%	+1
	Impoundment	IM	2	▼	-33.3%	-1
	Tenants Assertion	TA	2	A	-	+2
	Abstract	AJ	1	A	-	+1
	Admin License	AL	1	▼	-50.0%	-1
	Capias	CA	1	A	-	+1
	Interrogatory	IN	1	\leftrightarrow		-
	Overweight	OC	1	\leftrightarrow		-
	Restricted Operators License	RL	1	↔		-
	Show Cause	SC	1		-66.7%	-2
	Total		416		21.6%	+74
Civil	Temporary Detention Order	TD	3	▼	-40.0%	-2
Commitments	Medical Emergency Temporary Detention Order	MT	1	A	-	+1
	Emergency Custody Order	EC	0	▼	-100.0%	-10
	Total		4	▼	-73.3%	-11
			1,715		-8.0%	-150

Category	Summary	Change	% Change	Absolute Change
Felony	114	A	+6.5%	+7
Garnishment	68	▼	-34.0%	-35
General Civil	220	A	+86.4%	+102
Infraction/Civil Violation	685	A	-28.6%	-274
Landlord /Tenant	30	A	+25.0%	+6
Misdemeanor	425	▼	+14.2%	+53
Other	119	_	-11.9%	-16
Protective Orders	54	A	+14.9%	+7

 $[\]ensuremath{^{*}}$ Compared to same time period as previous year

^{**} Case Type Categories are defined in the 2017 Virginia Judicial Workload Assessment

The data reported reflect the case management system. The case types reported may not necessitate judicial involvement.

CPSS - GCMS CASELOAD STATISTICS OF THE GENERAL DISTRICT COURTS January 2025 thru April 2025 Dispositions (Compared to January 2024 thru April 2024)

Lee District: 30 FIPS: 105

1,715 -150 **GRAND TOTAL** -8.0%

* Compared to same time period as previous year ** Case Type Categories are defined in the 2017 Virginia Judicial Workload Assessment

January 2025 thru April 2025 Dispositions (Compared to January 2024 thru April 2024)

District: 30 FIPS: 169

Scott

2025 Overall GRAND TOTAL Distribution of Caseload Change* Percentage (%) of Caseload 2024 16.9% 2025 21% 21.1% Criminal 473 10.8% +46 Criminal -11.7% 66% 1,485 -18.6% **T** -339 72.0% 66.4% Civil Civil 268 12% -0.4% **▼** -1 10.6% 12.0% 2025 **Civil Commitments** 0% 2024 -15.4% **T Civil Commitments** 0.5% 0.5% 11 **GRAND TOTAL** 2,237 100% -11.7% **▼** -296 **GRAND TOTAL** 100% 100%

Dispositions by Division & Code

Division	Case Type Description	Code	Summary	Change	% Change	Absolute Change
Criminal	Misdemeanor	M	245	A	+4.7%	+11
Criminal	Felony	F	150	A	+25.0%	+30
	Capias	CA	57	A	+50.0%	+19
	Civil Violation	CV	12	▼	-20.0%	-3
	Show Cause	SC	9	▼	-55.0%	-11
	Total		473	A	10.8%	+46
Traffic	Infraction	I	1,190	▼	-18.4%	-269
Hairic	Misdemeanor	M	269	▼	-21.1%	-72
	Capias	CA	10	A	+42.9%	+3
	Felony	F	8	A	+14.3%	+1
	Civil Violation	CV	4	A	+300.0%	+3
	Show Cause	SC	4	▼	-55.6%	-5
	Total		1,485	▼	-18.6%	-339
Civil	Warrant in Debt	WD	147	A	+38.7%	+41
Civii	Garnishment	GA	57	▼	-46.7%	-50
	Other	OT	17	A	+30.8%	+4
	Preliminary Protective Order	PP	16	A	+45.5%	+5
	Unlawful Detainer	UD	12	▼	-20.0%	-3
	Detinue	DT	5	\Leftrightarrow		-
	Admin License	AL	4	\leftrightarrow		-
	Overweight	OC	4	A	+300.0%	+3
	Impoundment	IM	3	A	-	+3
	Protective Order	PO	2	▼	-50.0%	-2
	Abstract	AJ	1	\Leftrightarrow		-
	Restricted Operators License	RL	0		-100.0%	-2
	Total		268		-0.4%	-1
Civil	Temporary Detention Order	TD	6	A	+50.0%	+2
Commitment	Emergency Custody Order	EC	5	▼	-44.4%	-4
Communication	Total		11	▼	-15.4%	-2
	GRAND TOTAL		2,237	▼	-11.7%	-296

Dispositions by Major Case Category**

Category	Summary	Change	% Change	Absolute Change
Felony	158	A	+24.4%	+31
Garnishment	57	▼	-46.7%	-50
General Civil	153	A	+36.6%	+41
Infraction/Civil Violation	1,210	_	-18.0%	-266
Landlord /Tenant	12	▼	-20.0%	-3
Misdemeanor	514	▼	-10.9%	-63
Other	115	A	+10.6%	+11
Protective Orders	18	▼	+20.0%	+3
GRAND TOTAL	2,237	▼	-11.7%	-296

^{*} Compared to same time period as previous year

^{**} Case Type Categories are defined in the 2017 Virginia Judicial Workload Assessment

January 2025 thru April 2025 Dispositions (Compared to January 2024 thru April 2024)

Wise

District: 30 FIPS: 195



Dispositions by Division & Code

Division	Case Type Description	Code	Summary	Change	% Change	Absolute Change
Criminal	Misdemeanor	M	643	▼	-2.9%	-19
Criminal	Felony	F	170	<u> </u>	+8.3%	+13
	Capias	CA	145	<u> </u>	+17.9%	+22
	Show Cause	SC	80	▼	-4.8%	-4
	Civil Violation	CV	8	▼	-46.7%	-7
	Total		1,046	A	0.5%	+5
Traffic	Infraction	I	1,111	▼	-21.7%	-307
Trairic	Misdemeanor	M	422	▼	-17.9%	-92
	Capias	CA	25	▼	-21.9%	-7
	Show Cause	SC	24	▼	-35.1%	-13
	Felony	F	8	A	+33.3%	+2
	Civil Violation	CV	2		+100.0%	+1
	Total		1,592	▼	-20.7%	-416
Civil	Warrant in Debt	WD	424	A	+48.8%	+139
CIVII	Garnishment	GA	180	▼	-31.8%	-84
	Other	ОТ	89	▼	-15.2%	-16
	Unlawful Detainer	UD	82	▼	-3.5%	-3
	Preliminary Protective Order	PP	44	A	+33.3%	+11
	Protective Order	PO	36	A	+63.6%	+14
	Detinue	DT	9	A	+12.5%	+1
	Impoundment	IM	8	A	+14.3%	+1
	Admin License	AL	7	▼	-22.2%	-2
	Abstract	AJ	5	A	-	+5
	Overweight	ОС	4	A	+300.0%	+3
	Motion for Judgment	MJ	3	A	+200.0%	+2
	Restricted Operators License	RL	2	↔		-
	Show Cause	SC	2		-66.7%	-4
	Bond Forfeiture	BF	1	▼	-83.3%	-5
	Interrogatory	IN	1	▼	-66.7%	-2
	Petition-Restore Arms	PR	1	A	-	+1
	Tenants Assertion	TA	1_			
	Total		899		7.3%	+61
Civil	Emergency Custody Order	EC	27	A	+28.6%	+6
Commitments	Temporary Detention Order	TD	15	▼	-6.3%	-1
	Mental Commitment	MC	0		-100.0%	-1
	Other	ОТ	0		-100.0%	
	Total		42	A	7.7%	+3
	GRAND TOTAL		3,579	▼	-8.8%	-347

Category	Summary	Change	% Change	Absolute Change
Felony	178	A	+9.2%	+15
Garnishment	181	▼	-32.2%	-86
General Civil	449	A	+43.5%	+136
Infraction/Civil Violation	1,125	A	-21.6%	-310
Involuntary Civil Commitments	0	▼	-100.0%	-1
Landlord /Tenant	83	▼	-3.5%	-3

^{*} Compared to same time period as previous year

^{**} Case Type Categories are defined in the 2017 Virginia Judicial Workload Assessment

The data reported reflect the case management system. The case types reported may not necessitate judicial involvement.

CPSS - GCMS CASELOAD STATISTICS OF THE GENERAL DISTRICT COURTS
--

January 2025 thru April 2025 Dispositions (Compared to January 2024 thru April 2024)

District: 30 FIPS: 195

Wise


Misdemeanor	1,067	V	-9.4%	-111
Other	416	<u> </u>	-2.8%	-12
Protective Orders	80	A	+45.5%	+25
GRAND TOTAL	3,579	•	-8.8%	-347

Prince William

FIPS: 153

District: 31

January 2025 thru April 2025 Dispositions (Compared to January 2024 thru April 2024)



Dispositions by Division & Code

	a					
Division	Case Type Description	Code	Summary	Change	% Change	Absolute Change
Criminal	Misdemeanor	M	3,350	A	+1.1%	+37
· · · · · · · · · · · · · · · · · · ·	Felony	F	1,529	▼	-8.6%	-144
	Capias	CA	1,426	A	+15.2%	+188
	Show Cause	SC	292	▼	-4.6%	-14
	Civil Violation	CV	137	▼	-31.5%	-63
	Restricted Operators License	RL	1		-	+1
	Total		6,735		0.1%	+5
Traffic	Infraction	I	19,289	▼	-2.5%	-499
Traine	Misdemeanor	M	4,002	▼	-3.6%	-149
	Capias	CA	90	A	+15.4%	+12
	Felony	F	83	A	+25.8%	+17
	Civil Violation	CV	78	A	+27.9%	+17
	Other	0	57	A	+307.1%	+43
	Show Cause	SC	23	A	+27.8%	+5
	Restricted Operators License	RL	5	▼	-54.5%	-6
	Total		23,627	▼	-2.3%	-560
Civil	Warrant in Debt	WD	5,316	A	+41.8%	+1,567
CIVII	Garnishment	GA	2,706	A	+24.9%	+539
	Unlawful Detainer	UD	1,752	▼	-2.8%	-51
	Admin License	AL	237	▼	-25.7%	-82
	Show Cause	SC	231	A	+65.0%	+91
	Other	ОТ	164	▼	-23.0%	-49
	Interrogatory	IN	149	A	+47.5%	+48
	Preliminary Protective Order	PP	144	▼	-10.6%	-17
	Zoning Violation	ZO	144	▼	-30.4%	-63
	Protective Order	PO	123	▼	-9.6%	-13
	Abstract	AJ	54	▼	-48.6%	-51
	Impoundment	IM	40	▼	-33.3%	-20
	Detinue	DT	18	A	+63.6%	+7
	Overweight	OC	18	A	+20.0%	+3
	Tenants Assertion	TA	14	▼	-12.5%	-2
	Counterclaim	CC	8	▼	-60.0%	-12
	Capias	CA	4	▼	-42.9%	-3
	Bond Forfeiture	BF	2	▼	-33.3%	-1
	Motion for Judgment	MJ	2	▼	-75.0%	-6
	Motor Carrier	MC	1	▼	-75.0%	-3
	Petition-Restore Arms	PR	0	▼	-100.0%	-2
	Third Party Claim	TH	0	▼	-100.0%	-3
	Total		11,127	A	20.3%	+1,877
Civil	Temporary Detention Order	TD	204	A .	+34.2%	+52
Commitments	Mental Commitment	MC	161	A	+21.1%	+28
Communents	Emergency Custody Order	EC	43	A	+10.3%	+4
	Petition	PT	2	▼	-75.0%	-6
	Medical Emergency Custody Order	ME	0	▼	-100.0%	-1
	Medical Emergency Temporary Detention Order	MT	0	▼	-100.0%	-1
	Total		410	A	22.8%	+76
	GRAND TOTAL		41,899	A	3.5%	+1,398

^{*} Compared to same time period as previous year

^{**} Case Type Categories are defined in the 2017 Virginia Judicial Workload Assessment

January 2025 thru April 2025 Dispositions (Compared to January 2024 thru April 2024)

GRAND TOTAL

Prince WilliamDistrict: 31 FIPS: 153

3.5%

+1,398

Dispositions by Major Case Category** Category % Change **Absolute Change** Summary Change Felony 1,612 -7.3% -127 Garnishment 2,855 +25.9% +587 General Civil 5,412 +39.1% +1,522 Infraction/Civil Violation 19,580 -2.5% -502 **Involuntary Civil Commitments** 2 -75.0% -6 Landlord /Tenant 1,766 -2.9% -53 Misdemeanor 7,502 -2.3% -180 Other 2,903 +187 +6.9% **Protective Orders** 267 -10.1% -30

41,899

^{*} Compared to same time period as previous year

^{**} Case Type Categories are defined in the 2017 Virginia Judicial Workload Assessment

Accomack

January 2025 thru April 2025 Dispositions (Compared to January 2024 thru April 2024)

District: 32 FIPS: 001

2025 Overall GRAND T	OTAL	Distribution of Caseload			Chang	e*	Percentage (%) of Caselo	oad	
5,029	+101	Criminal Traffic	438 3,431	9% 68%	16.2% ▲ -3.2% ▼	+61 -112	Criminal Traffic	<u>2024</u> 7.7% 71.9%	2025 8.7% 68.2%
2025	lack	Civil	1,132	23%	16.3% ▲	+159	Civil	19.7%	22.5%
2024		Civil Commitments	28	1%	-20.0% T	-7	Civil Commitments	0.7%	0.6%
		GRAND TOTAL	5,029	100%	2.0% ▲	+101	GRAND TOTAL	100%	100%

Dispositions by Division & Code

. ,						
Division	Case Type Description	Code	Summary	Change	% Change	Absolute Change
Criminal	Misdemeanor	M	265	A	+1.5%	+4
Criminal	Felony	F	87	A	+42.6%	+26
	Capias	CA	37	A	+94.7%	+18
	Show Cause	SC	34	A	+30.8%	+8
	Civil Violation	CV	15	A	+50.0%	+5
	Total	_	438	A	16.2%	+61
Traffic	Infraction	I	2,659	▼	-1.1%	-30
Harric	Misdemeanor	M	752	▼	-8.5%	-70
	Capias	CA	12	▼	-20.0%	-3
	Felony	F	6	▼	-33.3%	-3
	Civil Violation	CV	1	A	-	+1
	Show Cause	SC	1	▼	-87.5%	-7
	Total		3,431	▼	-3.2%	-112
Civil	Warrant in Debt	WD	591	A	+50.0%	+197
CIVII	Garnishment	GA	363	▼	-4.0%	-15
	Unlawful Detainer	UD	56	▼	-26.3%	-20
	Other	ОТ	36	▼	+9.1%	+3
	Preliminary Protective Order	PP	26	A	+52.9%	+9
	Detinue	DT	18	▼	-28.0%	-7
	Abstract	AJ	14	A	+100.0%	+7
	Protective Order	PO	13	▼	-23.5%	-4
	Admin License	AL	10	A	+25.0%	+2
	Interrogatory	IN	2	A	-	+2
	Impoundment	IM	1	▼	-85.7%	-6
	Overweight	OC	1	▼	-80.0%	-4
	Show Cause	SC	1	A	_	+1
	Counterclaim	CC	0	▼	-100.0%	-2
	Motion for Judgment	MJ	0	▼	-100.0%	-1
	Restricted Operators License	RL	0	▼	-100.0%	-1
	Tenants Assertion	TA	0	▼	-100.0%	-1
	Third Party Claim	TH	0	▼	-100.0%	-1
	Total		1,132	A	16.3%	+159
Civil	Temporary Detention Order	TD	24	▼	-7.7%	-2
Commitments	Emergency Custody Order	EC	4	▼	-50.0%	-4
	Mental Commitment	MC	0		-100.0%	-1
	Total		28	▼	-20.0%	-7
	GRAND TOTAL		5,029	A	2.0%	+101

Category	Summary	Change	% Change	Absolute Change
Felony	93	A	+32.9%	+23
Garnishment	365		-3.4%	-13
General Civil	609	▼	+43.3%	+184
Infraction/Civil Violation	2,676	A	-1.0%	-28
Landlord /Tenant	56	▼	-27.3%	-21
Misdemeanor	1,017	▼	-6.2%	-67

^{*} Compared to same time period as previous year

^{**} Case Type Categories are defined in the 2017 Virginia Judicial Workload Assessment

The data reported reflect the case management system. The case types reported may not necessitate judicial involvement.

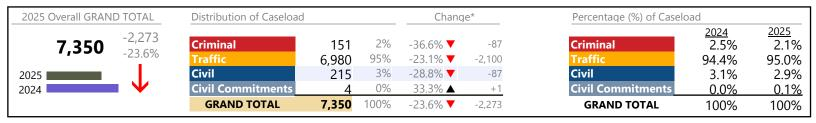
January 2025 thru April 2025 Dispositions (Compared to January 2024 thru April 2024)

Accomack
District: 32 FIPS: 001

Other	174	A	+11.5%	+18
Protective Orders	39	A	+14.7%	+5
GRAND TOTAL	5,029	A	2.0%	+101

Northampton
District: 32 FIPS: 131

January 2025 thru April 2025 Dispositions (Compared to January 2024 thru April 2024)



Dispositions by Division & Code

Division	Case Type Description	Code	Summary	Change	% Change	Absolute Change
Criminal	Misdemeanor	M	82	▼	-42.7%	-61
Criminai	Felony	F	38	▼	-45.7%	-32
	Capias	CA	13	A	+85.7%	+6
	Show Cause	SC	13	\leftrightarrow		-
	Civil Violation	CV	5	\leftrightarrow		_
	Total		151	▼	-36.6%	-87
Traffic	Infraction	I	5,759	▼	-23.8%	-1,798
Harric	Misdemeanor	M	1,180	▼	-19.3%	-282
	Capias	CA	33	▼	-15.4%	-6
	Felony	F	5	▼	-28.6%	-2
	Show Cause	SC	3	▼	-80.0%	-12
	Total		6,980	▼	-23.1%	-2,100
Civil	Warrant in Debt	WD	100	▼	-11.5%	-13
CIVII	Garnishment	GA	75	▼	-27.2%	-28
	Other	OT	20	▼	-4.8%	-1
	Unlawful Detainer	UD	9	▼	-73.5%	-25
	Preliminary Protective Order	PP	6	▼	-25.0%	-2
	Protective Order	PO	4	▼	-20.0%	-1
	Abstract	AJ	1	▼	-66.7%	-2
	Admin License	AL	0	▼	-100.0%	-6
	Detinue	DT	0	▼	-100.0%	-6
	Impoundment	IM	0	▼	-100.0%	-3
	Total		215	V	-28.8%	-87
Civil	Temporary Detention Order	TD	4	A	+100.0%	+2
Commitmen	Emergency Custody Order	EC	0	<u> </u>	-100.0%	-1
Commitment	Total		4	A	33.3%	+1
	GRAND TOTAL		7,350	▼	-23.6%	-2,273

Dispositions by Major Case Category**

Category	Summary	Change	% Change	Absolute Change
Felony	43	▼	-44.2%	-34
Garnishment	75	▼	-27.2%	-28
General Civil	100	▼	-17.4%	-21
Infraction/Civil Violation	5,764	▼	-23.8%	-1,798
Landlord /Tenant	9	▼	-73.5%	-25
Misdemeanor	1,262	▼	-21.4%	-343
Other	87	▼	-19.4%	-21
Protective Orders	10	▼	-23.1%	-3
GRAND TOTAL	7,350	▼	-23.6%	-2,273

^{*} Compared to same time period as previous year

^{**} Case Type Categories are defined in the 2017 Virginia Judicial Workload Assessment