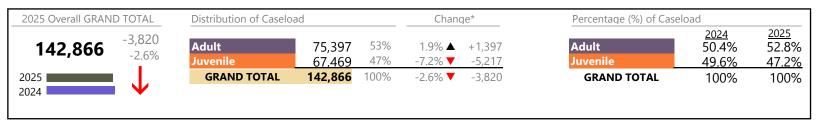
Virginia

January 2025 thru April 2025 Filings (Compared to January 2024 thru April 2024)



Filings by Division & Code

Division	Case Type Description	Code	Summary	Change % (Change	Absolute Change
Adult	Misdemeanor	CM	16,489	▼	-0.7%	-116
Addit	Show Cause	SC	15,073	+	18.7%	+2,370
	Civil Support	VS	13,325	▼	-4.6%	-641
	Other	OT	12,260	▼	-4.1%	-528
	Family Abuse - Protective Order	FP	5,554	A	+1.6%	+85
	Felony	CF	5,466	▼	-0.6%	-31
	Capias	CA	4,398	+	12.1%	+473
	Remand Support	RS	970	▼ -	22.5%	-282
	Motion - Protective Order	MP	761	▼	-1.6%	-12
	Non-Family Abuse Protective Order	AP	467	▼	-4.9%	-24
	Violation of Protective Order	PV	388	+	19.8%	+64
	Protective Order	PC	98		27.3%	+21
	Restricted License for Non-Support	SL	92		64.3%	+36
	Violation Family Abuse Protective Order	PS	29	\leftrightarrow		-
	Bond Forfeiture	BF	17	▼ -	50.0%	-17
	Criminal Support	CS	5		16.7%	-1
	Emergency Custody Order	EC	4		33.3%	+1
	Return of Desposit (Bondsman)	RD	1	<u> </u>	-	+1
	Emergency Substantial Risk Order	SR	0		00.0%	-1
	Mental Commitment	MC	0		00.0%	-1
	Total	IVIC	75,397	<u> </u>	1.9%	+1,397
esile	Custody Visitation	CV	36,364	V	-9.1%	-3,633
uvenile	Misdemeanor	DM	7,327	▼	-3.9%	-296
	Traffic	Т	3,342	▼	-0.4%	-12
	Felony	DF	2,629		+0.5%	+12
	Abuse and Neglect	AN	1,849		+1.0%	+18
	Status	ST	1,600		14.7%	-276
	Permanency Planning	PH	1,514		+2.0%	+30
	Remand Custody	RC	1,434		17.1%	-296
	Foster Care Review	FC	1,371		+2.9%	+38
	Remand Visitation	RV	1,237		22.3%	-354
		TR		▼	-4.4%	-53 4 -53
	Truancy	PT	1,152		13.1%	-159
	Paternity	SI	1,057			
	Special Immigrant Juvenile Status		800		61.6%	+305
	Terminate Parental Rights	TP	703	<u> </u>	-6.0%	-45
	Initial Foster Care	IF	698		-4.8%	-35
	Show Cause	SC	617		+8.8%	+50
	Motion - Protective Order	MP	598	▼	-7.1%	-46
	Non-Family Abuse Protective Order	AP	504		27.5%	-191
	Temporary Detention Order	TD	472	▼	-6.3%	-32
	Child In Need of Services	CS	397		21.1%	-106
	Civil Violation	CI	345		+5.2%	+17
	Mental Commitment	MC	334		+7.7%	+24
	Voluntary Continuing Services and Support Agreen		238		+9.7%	+21
	Emergency Custody Order	EC	191		20.7%	-50
	Entrustment	ET	155		+8.4%	+12
	Other	ОТ	154	▼	30.6%	-68
	Relief of Custody	CR	114	▼ -	23.5%	-35
	riener er eusteur					
	Capias	CA	91	▼ -	22.9%	-27
		CA RI	91 83		22.9%	-27 -22

^{*} Compared to same time period as previous year

^{**} Case Type Categories are defined in the 2017 Virginia Judicial Workload Assessment

The data reported reflect the case management system. The case types reported may not necessitate judicial involvement.

Virginia

January 2025 thru April 2025 Filings (Compared to January 2024 thru April 2024)

Juvenile	Emancipation	EP	13	▼	-18.8%	-3
Javenne	Protective Order	PC	6	A	+200.0%	+4
	Violation Family Abuse Protective Order	PS	6	A	+100.0%	+3
	Juvenile Support	JS	4	\leftrightarrow		-
	Restoration of Parental Rights	RR	2	▼	-33.3%	-1
	Restricted Operators License	RL	1	\leftrightarrow		-
	Qualified Residential Treatment	QR	0	▼	-100.0%	-2
	Violation of Protective Order	PV	0	▼	-100.0%	-1
	Total		67,469	▼	-7.2%	-5,217
	GRAND TOTAL		142,866	▼	-2.6%	-3,820

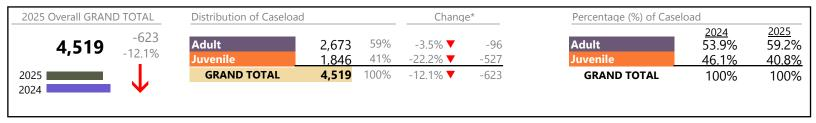
Category	Summary	Change	% Change	Absolute Change
Adult Criminal	34,414	A	0.0%	-4
Child Dependency	6,725	▼	-0.3%	-20
Child in Need of Services/Supervision	1,609	▼	-9.6%	-170
Custody and Visitation	37,423	▼	-9.2%	-3,798
Delinquency	10,614	A	-2.2%	-238
Juvenile Miscellaneous	1,616	▼	-14.9%	-282
New to Workload Study	1,145	▼	+39.0%	+321
Other	17,056	A	-8.5%	-1,583
Protective Orders	7,951	▼	-2.4%	-196
Support	20,970	A	+11.5%	+2,162
Traffic	3,343	▼	-0.4%	-12
GRAND TOTAL	142,866	▼	-2.6%	-3,820

^{*} Compared to same time period as previous year

^{**} Case Type Categories are defined in the 2017 Virginia Judicial Workload Assessment

January 2025 thru April 2025 Filings (Compared to January 2024 thru April 2024)

Chesapeake
District: 1 FIPS: 550



Filings by Division & Code

Division	Case Type Description	Code	Summary	Change	% Change	Absolute Change
Adult	Misdemeanor	CM	637	A	+0.5%	+3
Adult	Show Cause	SC	500	▼	-8.9%	-49
	Civil Support	VS	403	▼	-15.2%	-72
	Other	OT	387	▼	-7.9%	-33
	Family Abuse - Protective Order	FP	186	A	+6.9%	+12
	Felony	CF	169		+22.5%	+31
	Capias	CA	158	▼	+23.4%	+30
	Remand Support	RS	143	▼	-12.3%	-20
	Non-Family Abuse Protective Order	AP	49	▼	-2.0%	-1
	Motion - Protective Order	MP	21	\Leftrightarrow		-
	Violation Family Abuse Protective Order	PS	16	A	+33.3%	+4
	Violation of Protective Order	PV	3	\leftrightarrow		-
	Restricted License for Non-Support	SL	1	▼	-50.0%	-1
	Total		2,673	▼	-3.5%	-96
Juvenile	Custody Visitation	CV	1,240	▼	-23.6%	-383
Juvenne	Misdemeanor	DM	140	A	+2.2%	+3
	Remand Custody	RC	116	▼	-20.0%	-29
	Felony	DF	66	▼	-31.3%	-30
	Remand Visitation	RV	56	▼	-37.8%	-34
	Non-Family Abuse Protective Order	AP	38	A	+5.6%	+2
	Traffic	T	36	▼	-26.5%	-13
	Truancy	TR	26	▼	-31.6%	-12
	Paternity	PT	24	▼	-20.0%	-6
	Abuse and Neglect	AN	22	A	+57.1%	+8
	Foster Care Review	FC	13	\leftrightarrow		-
	Other	OT	9	▼	-52.6%	-10
	Motion - Protective Order	MP	7	\leftrightarrow		-
	Child In Need of Services	CS	6	\leftrightarrow		-
	Relief of Custody	CR	6	\leftrightarrow		-
	Initial Foster Care	IF	5	A	+25.0%	+1
	Show Cause	SC	5	▼	-61.5%	-8
	Special Immigrant Juvenile Status	SI	5	A	+150.0%	+3
	Emergency Custody Order	EC	4	▼	-33.3%	-2
	Permanency Planning	PH	4	▼	-66.7%	-8
	Status	ST	4	▼	-55.6%	-5
	Terminate Parental Rights	TP	4	A	+100.0%	+2
	Violation Family Abuse Protective Order	PS	4	A	-	+4
	Temporary Detention Order	TD	3	▼	-40.0%	-2
	Emancipation	EP	1	A	_	+1
	Mental Commitment	MC	1	V	-83.3%	-5
	Voluntary Continuing Services and Support		1	▼	-66.7%	-2
	Civil Violation	CI	0	▼	-100.0%	-2
	Total		1,846	▼	-22.2%	-527
	GRAND TOTAL		4,519	▼	-12.1%	-623

^{*} Compared to same time period as previous year

^{**} Case Type Categories are defined in the 2017 Virginia Judicial Workload Assessment

January 2025 thru April 2025 Filings (Compared to January 2024 thru April 2024)

ChesapeakeDistrict: 1 FIPS: 550


Filings by Major Case Category**				
Category	Summary	Change	% Change	Absolute Change
Adult Criminal	1,336	A	+2.2%	+29
Child Dependency	55	A	+1.9%	+1
Child in Need of Services/Supervision	32	▼	-28.9%	-13
Custody and Visitation	1,264	▼	-23.5%	-389
Delinquency	215	A	-12.2%	-30
Juvenile Miscellaneous	5	A	-44.4%	-4
New to Workload Study	5	A	+25.0%	+1
Other	719	▼	-15.8%	-135
Protective Orders	301	A	+4.5%	+13
Support	551	▼	-13.1%	-83
Traffic	36	▼	-26.5%	-13
GRAND TOTAL	4,519	▼	-12.1%	-623

^{*} Compared to same time period as previous year

 $^{^{\}star\star}$ Case Type Categories are defined in the 2017 Virginia Judicial Workload Assessment

January 2025 thru April 2025 Filings (Compared to January 2024 thru April 2024)

Virginia Beach
District: 2 FIPS: 810



Filings by Division & Code

Division	Case Type Description	Code	Summary	Change	% Change	Absolute Change
Adult	Show Cause	SC	814	A	-5.2%	-45
Addit	Civil Support	VS	804	▼	-16.4%	-158
	Misdemeanor	CM	769	▼	-14.8%	-134
	Other	OT	700	A	-2.4%	-17
	Family Abuse - Protective Order	FP	304	A	+1.7%	+5
	Capias	CA	187	▼	-4.1%	-8
	Remand Support	RS	155	▼	-65.7%	-297
	Felony	CF	145	▼	-48.0%	-134
	Motion - Protective Order	MP	37	▼	-28.8%	-15
	Non-Family Abuse Protective Order	AP	26	A	+23.8%	+5
	Violation of Protective Order	PV	20	A	+53.8%	+7
	Restricted License for Non-Support	SL	4	<u> </u>	+33.3%	+1
	Bond Forfeiture	BF	1	▼	-83.3%	-5
	Violation Family Abuse Protective Order	PS	1	<u> </u>	-	+1
	Mental Commitment	MC	0	<u> </u>	-100.0%	
	Total		3,967	▼	-16.7%	-795
Juvenile	Custody Visitation	CV	1,777	▼	-32.8%	-867
	Misdemeanor	DM	409	A	+22.5%	+75
	Remand Visitation	RV	213	▼	-66.7%	-426
	Remand Custody	RC	208	▼	-68.1%	-445
	Traffic	Т	151	▼	-20.1%	-38
	Abuse and Neglect	AN	128	A	+5.8%	+7
	Motion - Protective Order	MP	111	▼	-12.6%	-16
	Felony	DF	87	▼	-16.3%	-17
	Permanency Planning	PH	56	A	+5.7%	+3
	Foster Care Review	FC	55	\leftrightarrow	2.224	-
	Non-Family Abuse Protective Order	AP	44		-2.2%	-1
	Paternity	PT	34	V	-58.0%	-47
	Initial Foster Care	IF	33	A	+50.0%	+11
	Status	ST	33		-5.7%	-2
	Show Cause	SC	28		-24.3%	-9 10
	Truancy	TR	16	Y	-52.9%	-18
	Special Immigrant Juvenile Status	SI TP	13	<u> </u>	+225.0%	+9 -6
	Terminate Parental Rights Other	OT	12	V	-33.3% +33.3%	-6 +2
	Other Voluntary Continuing Services and Support Agreem		8	A	+33.3%	
	Relief of Custody	CR	8 7		+700.0%	+7 +5
	Capias	CA		A	+25.0%	+5
	Child In Need of Services	CS	5 5	•	-66.7%	-10
	Family Abuse - Protective Order	FP	5	, A	+66.7%	+2
	Civil Violation	CI	3	-	-75.0%	-9
	Emancipation	EP	3	•	+50.0%	+1
	Mental Commitment	MC	3	<u> </u>	1 30.0 70	+3
	Temporary Detention Order	TD	1	\Leftrightarrow		
	Entrustment	ET	0	▼	-100.0%	-1
	Total		3,456	▼	-34.1%	-1,786
	GRAND TOTAL		7,423	▼	-25.8%	-2,581

^{*} Compared to same time period as previous year

^{**} Case Type Categories are defined in the 2017 Virginia Judicial Workload Assessment

January 2025 thru April 2025 Filings (Compared to January 2024 thru April 2024)

Virginia Beach
District: 2 FIPS: 810

Filings by Major Case Category**				
Category	Summary	Change	% Change	Absolute Change
Adult Criminal	1,651	A	-19.9%	-411
Child Dependency	299	A	+9.5%	+26
Child in Need of Services/Supervision	29	▼	-50.0%	-29
Custody and Visitation	1,811	▼	-33.5%	-914
Delinquency	521	A	+10.9%	+51
Juvenile Miscellaneous	36	A	-2.7%	-1
New to Workload Study	16	A		0
Other	1,288	A	-47.8%	-1,181
Protective Orders	527	A	-3.7%	-20
Support	1,094	A	-5.5%	-64
Traffic	151	▼	-20.1%	-38
GRAND TOTAL	7,423	▼	-25.8%	-2,581

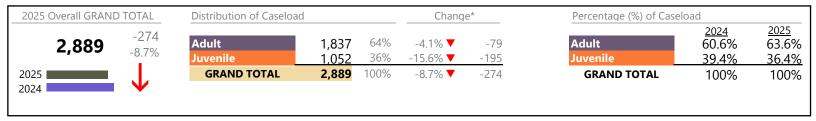
^{*} Compared to same time period as previous year

^{**} Case Type Categories are defined in the 2017 Virginia Judicial Workload Assessment

Portsmouth

January 2025 thru April 2025 Filings (Compared to January 2024 thru April 2024)

District: 3 FIPS: 740



Filings by Division & Code

Division	Case Type Description	Code	Summary	Change	% Change	Absolute Change
Adult	Misdemeanor	CM	407	▼	-1.5%	-6
Addit	Show Cause	SC	396	▼	-9.6%	-42
	Other	OT	345	A	+10.2%	+32
	Civil Support	VS	308	▼	-15.6%	-57
	Capias	CA	117	A	+2.6%	+3
	Felony	CF	107	A	+33.8%	+27
	Family Abuse - Protective Order	FP	104	▼	-5.5%	-6
	Remand Support	RS	20	▼	-35.5%	-11
	Motion - Protective Order	MP	18	A	+20.0%	+3
	Non-Family Abuse Protective Order	AP	11	▼	-64.5%	-20
	Violation of Protective Order	PV	2	\leftrightarrow		-
	Criminal Support	CS	1	A	-	+1
	Restricted License for Non-Support	SL	1	▼	-66.7%	-2
	Bond Forfeiture	BF	0	▼	-100.0%	-1
	Total		1,837	▼	-4.1%	-79
Juvenile	Custody Visitation	CV	712	▼	-20.4%	-182
Javenne	Misdemeanor	DM	100	A	+17.6%	+15
	Felony	DF	51	A	+88.9%	+24
	Paternity	PT	34	▼	-27.7%	-13
	Remand Custody	RC	29	▼	-21.6%	-8
	Remand Visitation	RV	29	▼	-21.6%	-8
	Status	ST	17	A	+6.3%	+1
	Abuse and Neglect	AN	13	A	+225.0%	+9
	Initial Foster Care	IF	10	A	+233.3%	+7
	Non-Family Abuse Protective Order	AP	9	▼	-52.6%	-10
	Traffic	Т	9	▼	-30.8%	-4
	Foster Care Review	FC	8	A	+33.3%	+2
	Emergency Custody Order	EC	5	▼	-16.7%	-1
	Permanency Planning	PH	5	▼	-50.0%	-5
	Temporary Detention Order	TD	4	A	+33.3%	+1
	Family Abuse - Protective Order	FP	3	▼	-66.7%	-6
	Show Cause	SC	3	▼	-25.0%	-1
	Voluntary Continuing Services and Supp	ort Agreen VA	3	A	+50.0%	+1
	Mental Commitment	MC	2	\leftrightarrow		-
	Special Immigrant Juvenile Status	SI	2	A	-	+2
	Child In Need of Services	CS	1	▼	-66.7%	-2
	Civil Violation	CI	1	▼	-50.0%	-1
	Other	ОТ	1	A	-	+1
	Truancy	TR	1	A	_	+1
	Motion - Protective Order	MP	0	▼	-100.0%	-2
	Relief of Custody	CR	0	▼	-100.0%	-1
	Terminate Parental Rights	TP	0		-100.0%	-15
	Total		1,052	▼	-15.6%	-195
	GRAND TOTAL		2,889	▼	-8.7%	-274

^{*} Compared to same time period as previous year

^{**} Case Type Categories are defined in the 2017 Virginia Judicial Workload Assessment

January 2025 thru April 2025 Filings (Compared to January 2024 thru April 2024)

PortsmouthDistrict: 3 FIPS: 740

Filings by Major Case Category**				
Category	Summary	Change	% Change	Absolute Change
Adult Criminal	885	▼	-4.1%	-38
Child Dependency	39	A	-4.9%	-2
Child in Need of Services/Supervision	2	A	-33.3%	-1
Custody and Visitation	746	▼	-20.7%	-195
Delinquency	154	A	+32.8%	+38
Juvenile Miscellaneous	17	A	+6.3%	+1
New to Workload Study	3	A	+50.0%	+1
Other	435	A	+1.4%	+6
Protective Orders	145	▼	-22.0%	-41
Support	454	A	-7.9%	-39
Traffic	9	▼	-30.8%	-4
GRAND TOTAL	2,889	▼	-8.7%	-274

^{*} Compared to same time period as previous year

^{**} Case Type Categories are defined in the 2017 Virginia Judicial Workload Assessment

January 2025 thru April 2025 Filings (Compared to January 2024 thru April 2024)

Norfolk
District: 4 FIPS: 710

2025 Overall GRAND TOTAL Distribution of Caseload Change* Percentage (%) of Caseload 2025 <u>2024</u> +179 62% Adult 62.5% 5,827 Adult 3,639 15.0% ▲ +475 56.0% 3.2% -29<u>6</u> 38% -11.9% **T** 44.0% Juvenile 2,188 Juvenile 37.5% 2025 **GRAND TOTAL** 5,827 100% 3.2% ▲ +179 **GRAND TOTAL** 100% 100% 2024

Filings by Division & Code

Division	Case Type Description	Code	Summary	Change	% Change	Absolute Change
Adult	Misdemeanor	CM	1,055	A	+32.2%	+257
Addit	Other	OT	857	A	+21.7%	+153
	Civil Support	VS	548	▼	-3.5%	-20
	Show Cause	SC	522	A	+18.1%	+80
	Family Abuse - Protective Order	FP	212	▼	-7.4%	-17
	Capias	CA	206	A	+5.1%	+10
	Felony	CF	180	A	+17.6%	+27
	Remand Support	RS	21	▼	-8.7%	-2
	Non-Family Abuse Protective Order	AP	14	▼	-22.2%	-4
	Motion - Protective Order	MP	11	▼	-38.9%	-7
	Violation of Protective Order	PV	10	A	+233.3%	+7
	Protective Order	PC	3	▼	-72.7%	-8
	Violation Family Abuse Protective Orde	PS	0		-100.0%	-1
	Total		3,639	A	15.0%	+475
Juvenile	Custody Visitation	CV	1,187	▼	-11.0%	-147
Juvenne	Misdemeanor	DM	150	▼	-28.9%	-61
	Felony	DF	148	A	+22.3%	+27
	Abuse and Neglect	AN	121	▼	-18.8%	-28
	Permanency Planning	PH	80	A	+15.9%	+11
	Mental Commitment	MC	78	A	+34.5%	+20
	Status	ST	64	A	+33.3%	+16
	Initial Foster Care	IF	55	A	+48.6%	+18
	Foster Care Review	FC	51	▼	-21.5%	-14
	Paternity	PT	37	▼	-15.9%	-7
	Traffic	T	31	▼	-6.1%	-2
	Remand Custody	RC	28	▼	-20.0%	-7
	Remand Visitation	RV	27	▼	-22.9%	-8
	Other	OT	24	▼	-35.1%	-13
	Show Cause	SC	18	▼	-14.3%	-3
	Child In Need of Services	CS	17	\leftrightarrow		-
	Temporary Detention Order	TD	12	A	+100.0%	+6
	Emergency Custody Order	EC	11	▼	-45.0%	-9
	Non-Family Abuse Protective Order	AP	8	▼	-88.6%	-62
	Motion - Protective Order	MP	7	▼	-61.1%	-11
	Special Immigrant Juvenile Status	SI	7	A	-	+7
	Terminate Parental Rights	TP	7	▼	-75.0%	-21
	Truancy	TR	6	A	+500.0%	+5
	Relief of Custody	CR	5	▼	-68.8%	-11
	Voluntary Continuing Services and Suppo	rt Agreen VA	5	A	+66.7%	+2
	Family Abuse - Protective Order	FP	3	▼	-57.1%	-4
	Emancipation	EP	1	A	_	+1
	Capias	CA	0	▼	-100.0%	-1
	Total		2,188	▼	-11.9%	-296
	GRAND TOTAL		5,827	A	3.2%	+179

^{*} Compared to same time period as previous year

^{**} Case Type Categories are defined in the 2017 Virginia Judicial Workload Assessment

January 2025 thru April 2025 Filings (Compared to January 2024 thru April 2024)

Norfolk
District: 4 FIPS: 710


Filings by Major Case Category**				
Category	Summary	Change	% Change	Absolute Change
Adult Criminal	1,755	A	+19.2%	+283
Child Dependency	324	▼	-11.7%	-43
Child in Need of Services/Supervision	30	A	+3.4%	+1
Custody and Visitation	1,224	▼	-11.2%	-154
Delinquency	309	▼	-9.9%	-34
Juvenile Miscellaneous	65	A	+35.4%	+17
New to Workload Study	7	A	-	+7
Other	1,058	A	+15.3%	+140
Protective Orders	255	▼	-29.2%	-105
Support	769	A	+9.9%	+69
Traffic	31	▼	-6.1%	-2
GRAND TOTAL	5,827	A	3.2%	+179

^{*} Compared to same time period as previous year

^{**} Case Type Categories are defined in the 2017 Virginia Judicial Workload Assessment

January 2025 thru April 2025 Filings (Compared to January 2024 thru April 2024)

Franklin City
District: 5 FIPS: 620



Filings by Division & Code

95 27 211151						
Division	Case Type Description	Code	Summary	Change	% Change	Absolute Change
Adult	Civil Support	VS	40	A	+110.5%	+21
Addit	Misdemeanor	CM	40	▼	-44.4%	-32
	Show Cause	SC	36	A	+56.5%	+13
	Felony	CF	28	A	+75.0%	+12
	Other	OT	25	A	-47.9%	-23
	Capias	CA	11	A	+57.1%	+4
	Family Abuse - Protective Order	FP	11	A	+37.5%	+3
	Non-Family Abuse Protective Order	AP	1	A	-	+1
	Remand Support	RS	0	▼	-100.0%	-2
	Total		192	▼	-1.5%	-2 -3
Juvenile	Custody Visitation	CV	63	▼	-8.7%	-6
Javenne	Misdemeanor	DM	34	A	+17.2%	+5
	Felony	DF	13	A	+550.0%	+11
	Terminate Parental Rights	TP	10	A	+400.0%	+8
	Truancy	TR	10	▼	-41.2%	-7
	Permanency Planning	PH	8	A	+166.7%	+5
	Status	ST	6	\leftrightarrow		-
	Voluntary Continuing Services and Suppor	t Agreen VA	4	A	+300.0%	+3
	Abuse and Neglect	AN	3	▼	-57.1%	-4
	Non-Family Abuse Protective Order	AP	3	\leftrightarrow		-
	Paternity	PT	3	A	+50.0%	+1
	Temporary Detention Order	TD	3	A	+50.0%	+1
	Emergency Custody Order	EC	2	\leftrightarrow		-
	Foster Care Review	FC	2	▼	-60.0%	-3
	Traffic	T	2	▼	-60.0%	-3
	Civil Violation	CI	1	▼	-75.0%	-3
	Show Cause	SC	1	A		-
	Other	OT	0	▼	-100.0%	-1
	Relief of Custody	CR	0	▼	-100.0%	-1
	Remand Custody	RC	0	▼	-100.0%	-3
	Remand Visitation	RV	0	▼	-100.0%	-3
	Total		168		0.0%	0
	GRAND TOTAL		360	▼	-0.8%	-3

Filings by Major Case Category**

Category	Summary	Change	% Change	Absolute Change
Adult Criminal	99	A	-15.4%	-18
Child Dependency	27	A	+42.1%	+8
Child in Need of Services/Supervision	10	▼	-44.4%	-8
Custody and Visitation	66	A	-7.0%	-5
Delinquency	48	A	+54.8%	+17
Juvenile Miscellaneous	6	\leftrightarrow		0
New to Workload Study	1	▼	-75.0%	-3
Other	30	A	-50.8%	-31
Protective Orders	15	A	+36.4%	+4
Support	56	A	+180.0%	+36

^{*} Compared to same time period as previous year

5/12/2025 1:02:01PM

^{**} Case Type Categories are defined in the 2017 Virginia Judicial Workload Assessment

The data reported reflect the case management system. The case types reported may not necessitate judicial involvement.

January 2025 thru April 2025 Filings (Compared to January 2024 thru April 2024)

Franklin City
District: 5 FIPS: 620

 Traffic
 2
 ▼
 -60.0%
 -3

 GRAND TOTAL
 360
 ▼
 -0.8%
 -3

^{*} Compared to same time period as previous year

^{**} Case Type Categories are defined in the 2017 Virginia Judicial Workload Assessment

January 2025 thru April 2025 Filings (Compared to January 2024 thru April 2024)

Isle of WightDistrict: 5 FIPS: 093

2025 Overall GRAND TOTAL Distribution of Caseload Change* Percentage (%) of Caseload 2025 <u>2024</u> +66 Adult Adult 55% 55.3% 636 352 6.3% ▲ +21 58.1% 11.6% 45% 18.8% ▲ +45 41.9% Juvenile 284 Juvenile 44.7% **GRAND TOTAL GRAND TOTAL** 2025 | 636 100% 11.6% ▲ +66 100% 100% 2024

Filings by Division & Code

Misdemeanor							
Show Cause SC 76	Division	Case Type Description	Code	Summary	Change	% Change	Absolute Change
Show Cause	A dult	Misdemeanor	CM	85	A	+34.9%	+22
Civil Support	Adult	Show Cause	SC		A	+11.8%	+8
Other OT 41 ✓ −4.7% −2 Family Abuse - Protective Order FP 39 Å +8.3% +3 Capias CA 24 Å +50.0% +8 Felony CF 14 Å +75.0% +6 Remad Support RS 5 ✓ -16.7% -1 Motion - Protective Order MP 3 ✓ -72.7% -8 Non-Family Abuse Protective Order AP 3 ✓ -25.0% -1 Violation of Protective Order PV 2 A - +22 Protective Order PV 2 A - +2 Protective Order PV 2 A - +1 Restricted License for Non-Support SL 1 A - +1 Restricted License for Non-Support SL 1 A - +1 Violation Family Abuse Protective Order PS 1 A - +1 Cuby Cuby Total 352 <td rowspan="3"></td> <td>Civil Support</td> <td>VS</td> <td></td> <td>▼</td> <td>-24.0%</td> <td>-18</td>		Civil Support	VS		▼	-24.0%	-18
Family Abuse - Protective Order			ОТ		▼	-4.7%	-2
Capias		Family Abuse - Protective Order	FP		A	+8.3%	
Felony		Capias	CA		A	+50.0%	+8
Remand Support RS 5 V -16.7% -1			CF		A		+6
Motion - Protective Order MP 3 ▼ -72.7% -8			RS		▼		
Non-Family Abuse Protective Order			MP		▼	-72.7%	-8
Violation of Protective Order			AP		▼	-25.0%	-1
Protective Order PC			PV		A	-	+2
Restricted License for Non-Support SL 1			PC	1	A	-	
Violation Family Abuse Protective Order PS 1 □		Restricted License for Non-Support	SL	1	A	_	
Total 352			PS	1	\Leftrightarrow		-
Misdemeanor DM 26		· ·	-	352	A	6.3%	+21
Nilsdemeanor	luvonilo	Custody Visitation	CV	180	A	+11.8%	+19
Felony Traffic T 11 A +180.0% +9 Traffic T 11 A +10.0% +1 Truancy TR 11 A +83.3% +5 Remand Custody RC 10 A +111.1% +1 Remand Visitation RV 10 A +111.1% +1 Show Cause SC 5 A +5 Paternity PT 4 ▼ -33.3% -2 Foster Care Review FC 3 Capias CA 2 A - +2 Initial Foster Care IF 2 A +100.0% +1 Permanency Planning PH 2 → Temporary Detention Order TD 2 A +100.0% +1 Emergency Custody Order EC 1 ▼ -50.0% -1 Status ST 1 ← Relief of Custody Terminate Parental Rights TP 0 ▼ -100.0% -4 Voluntary Continuing Services and Support Agreen VA Total Page 4	Juvernie	Misdemeanor	DM	26	A	+73.3%	+11
Truancy TR 11 ▲ +83.3% +5 Remand Custody RC 10 ▲ +11.1% +1 Remand Visitation RV 10 ▲ +11.1% +1 Show Cause SC 5 ▲ +5 +5 Paternity PT 4 ▼ -33.3% -2 Foster Care Review FC 3 → -2 Capias CA 2 ▲ - +2 +2 Initial Foster Care IF 2 ▲ +100.0% +1 Permanency Planning PH 2 → +100.0% +1 Temporary Detention Order TD 2 ▲ +100.0% +1 Emergency Custody Order EC 1 ▼ -50.0% -1 Status ST 1 → -50.0% -1 Relief of Custody CR 0 ▼ -100.0% -1 Terminate Parental Rights TP 0 ▼ -100.0% -3 Voluntary Continuing Services and Support Agreen VA 0 ▼ -100.0% -3 Total Temporary Detention Order Temporary Detention Orde		Felony	DF		A	+180.0%	+9
Remand Custody RC 10 ▲ +11.1% +1 Remand Visitation RV 10 ▲ +11.1% +1 Show Cause SC 5 ▲ - +5 Paternity PT 4 ▼ -33.3% -2 Foster Care Review FC 3 ⊕ - -2 Capias CA 2 A - +2 Initial Foster Care IF 2 A +100.0% +1 Permanency Planning PH 2 ⊕ - - Temporary Detention Order TD 2 A +100.0% +1 Emergency Custody Order EC 1 ▼ -50.0% -1 Status ST 1 ♥ -50.0% -1 Relief of Custody CR 0 ▼ -100.0% -1 Terminate Parental Rights TP 0 ▼ -100.0% -4 Voluntary Continuing Services and Support Agreen VA 0 ▼ -100.0% -3 Total <td></td> <td>Traffic</td> <td>T</td> <td>11</td> <td>A</td> <td>+10.0%</td> <td>+1</td>		Traffic	T	11	A	+10.0%	+1
Remand Visitation RV 10 ▲ +11.1% +1 Show Cause SC 5 ▲ - +5 Paternity PT 4 ▼ -33.3% -2 Foster Care Review FC 3 ⊕ - +2 Capias CA 2 ▲ - +2 Initial Foster Care IF 2 ▲ +100.0% +1 Permanency Planning PH 2 ⊕ - - Temporary Detention Order TD 2 ▲ +100.0% +1 Emergency Custody Order EC 1 ▼ -50.0% -1 Status ST 1 ⊕ - - Relief of Custody CR 0 ▼ -100.0% -1 Terminate Parental Rights TP 0 ▼ -100.0% -4 Voluntary Continuing Services and Support Agreen VA 0 ▼ -100.0% -3 Total 284 ▲ 18.8% +45		Truancy	TR	11	A	+83.3%	+5
Show Cause SC 5 ▲ - +5 Paternity PT 4 ▼ -33.3% -2 Foster Care Review FC 3 ⊕ - -2 Capias CA 2 ▲ - +2 Initial Foster Care IF 2 ▲ +100.0% +1 Permanency Planning PH 2 ⊕ - - Temporary Detention Order TD 2 ▲ +100.0% +1 Emergency Custody Order EC 1 ▼ -50.0% -1 Status ST 1 ⊕ - -50.0% -1 Relief of Custody CR 0 ▼ -100.0% -1 Terminate Parental Rights TP 0 ▼ -100.0% -4 Voluntary Continuing Services and Support Agreen VA 0 ▼ -100.0% -3 Total 284 ▲ 18.8% +45		Remand Custody	RC	10	A	+11.1%	+1
Show Cause SC 5 ▲ - +5 Paternity PT 4 ▼ -33.3% -2 Foster Care Review FC 3 ⊕ - +2 Capias CA 2 ▲ - +2 Initial Foster Care IF 2 ▲ +100.0% +1 Permanency Planning PH 2 ⊕ - - Temporary Detention Order TD 2 ▲ +100.0% +1 Emergency Custody Order EC 1 ▼ -50.0% -1 Status ST 1 ⊕ - -50.0% -1 Relief of Custody CR 0 ▼ -100.0% -1 Terminate Parental Rights TP 0 ▼ -100.0% -4 Voluntary Continuing Services and Support Agreen VA 0 ▼ -100.0% -3 Total 284 ▲ 18.8% +45		Remand Visitation	RV		A	+11.1%	+1
Paternity PT 4 ▼ -33.3% -2 Foster Care Review FC 3 ⊕ - Capias CA 2 ▲ - +2 Initial Foster Care IF 2 ▲ +100.0% +1 Permanency Planning PH 2 ⊕ - - Temporary Detention Order TD 2 ▲ +100.0% +1 Emergency Custody Order EC 1 ▼ -50.0% -1 Status ST 1 ⊕ -50.0% -1 Relief of Custody CR 0 ▼ -100.0% -1 Terminate Parental Rights TP 0 ▼ -100.0% -3 Voluntary Continuing Services and Support Agreen VA 0 ▼ -100.0% -3 Total 284 ▲ 18.8% +45		Show Cause	SC		A	-	+5
Foster Care Review		Paternity	PT		▼	-33.3%	-2
Capias CA 2 ▲ - +2 Initial Foster Care IF 2 ▲ +100.0% +1 Permanency Planning PH 2 → - Temporary Detention Order TD 2 ▲ +100.0% +1 Emergency Custody Order EC 1 ▼ -50.0% -1 Status ST 1 → - - Relief of Custody CR 0 ▼ -100.0% -1 Terminate Parental Rights TP 0 ▼ -100.0% -4 Voluntary Continuing Services and Support Agreen VA 0 ▼ -100.0% -3 Total 284 ▲ 18.8% +45			FC		\Leftrightarrow		-
Initial Foster Care		Capias	CA		A	-	+2
Permanency Planning PH 2 → Temporary Detention Order TD 2 ▲ +100.0% +1 Emergency Custody Order EC 1 ▼ -50.0% -1 Status ST 1 → - - Relief of Custody CR 0 ▼ -100.0% -1 Terminate Parental Rights TP 0 ▼ -100.0% -4 Voluntary Continuing Services and Support Agreen VA 0 ▼ -100.0% -3 Total 284 ▲ 18.8% +45			IF		A	+100.0%	
Temporary Detention Order TD 2 ▲ +100.0% +1 Emergency Custody Order EC 1 ▼ -50.0% -1 Status ST 1 ⊕ - Relief of Custody CR 0 ▼ -100.0% -1 Terminate Parental Rights TP 0 ▼ -100.0% -4 Voluntary Continuing Services and Support Agreen VA 0 ▼ -100.0% -3 Total 284 ▲ 18.8% +45			PH		\Leftrightarrow		-
Emergency Custody Order EC 1 ▼ -50.0% -1 Status ST 1 ⊕			TD		A	+100.0%	+1
Status ST 1 → - Relief of Custody CR 0 ▼ -100.0% -1 Terminate Parental Rights TP 0 ▼ -100.0% -4 Voluntary Continuing Services and Support Agreen VA 0 ▼ -100.0% -3 Total 284 ▲ 18.8% +45			EC	1	▼		-1
Relief of Custody CR 0 ▼ -100.0% -1 Terminate Parental Rights TP 0 ▼ -100.0% -4 Voluntary Continuing Services and Support Agreen VA 0 ▼ -100.0% -3 Total 284 ▲ 18.8% +45				1	\leftrightarrow		-
Terminate Parental Rights TP 0 ▼ -100.0% -4 Voluntary Continuing Services and Support Agreen VA 0 ▼ -100.0% -3 Total 284 ▲ 18.8% +45				Ò	▼	-100.0%	-1
Voluntary Continuing Services and Support Agreen VA 0 ▼ -100.0% -3 Total 284 ▲ 18.8% +45					▼		
Total 284 ▲ 18.8% +45					V		
GRAND TOTAI 636 ▲ 11.6% ±66			-9 2	U			
		GRAND TOTAL		636		11 6%	±66

Category	Summary	Change	% Change	Absolute Change
Adult Criminal	178	A	+33.8%	+45
Child Dependency	7	▼	-50.0%	-7
Child in Need of Services/Supervision	11	A	+83.3%	+5
Custody and Visitation	184	▼	+10.2%	+17
Delinquency	47	A	+135.0%	+27
Juvenile Miscellaneous	1	\Leftrightarrow		0
Other	69	A	-1.4%	-1

^{*} Compared to same time period as previous year

^{**} Case Type Categories are defined in the 2017 Virginia Judicial Workload Assessment

The data reported reflect the case management system. The case types reported may not necessitate judicial involvement.


CPSS - JCMS CASELOAD STATISTICS OF THE JUVENILE & DON January 2025 thru April 2025 Filings (Compared to January 2024 the		Isle District:	of Wight 5 FIPS: 093	
Protective Orders	45	•	-11.8%	-6
Support	83	A	-15.3%	-15
Traffic	11	A	+10.0%	+1
GRAND TOTAL	636	A	11.6%	+66

5/12/2025 1:02:01PM

^{**} Case Type Categories are defined in the 2017 Virginia Judicial Workload Assessment * Compared to same time period as previous year

January 2025 thru April 2025 Filings (Compared to January 2024 thru April 2024)

SouthamptonDistrict: 5 FIPS: 175



Filings by Division & Code

Division Case Type Description	Code	Summary	Change	% Change	Absolute Change
Adult Show Cause	SC	33	A	+10.0%	+3
Misdemeanor	CM	28	▼	-3.4%	-1
Other	ОТ	28	\Leftrightarrow		-
Civil Support	VS	20	▼	-33.3%	-10
Capias	CA	15	A	+150.0%	+9
Felony	CF	11	▼	-15.4%	-2
Family Abuse - Protective Order	FP	10	▼	-16.7%	-2
Remand Support	RS	8	▼	-11.1%	-1
Motion - Protective Order	MP	2	▼	-33.3%	-1
Non-Family Abuse Protective Order	AP	1	\Leftrightarrow		_
Violation of Protective Order	PV	0	▼	-100.0%	-3
Total		156	▼	-4.9%	-8
Juvenile Custody Visitation	CV	67	▼	-2.9%	-2
Traffic	T	13	A	+160.0%	+8
Felony	DF	10	A	+900.0%	+9
Misdemeanor	DM	10	▼	-33.3%	-5
Remand Custody	RC	9	▼	-35.7%	-5
Remand Visitation	RV	9	▼	-35.7%	-5
Truancy	TR	4	A	-	+4
Emergency Custody Order	EC	3	A	+50.0%	+1
Temporary Detention Order	TD	3	▼	-25.0%	-1
Motion - Protective Order	MP	2	A	-	+2
Foster Care Review	FC	1	A	_	+1
Non-Family Abuse Protective Order	AP	1	▼	-50.0%	-1
Paternity	PT	1	\leftrightarrow		-
Permanency Planning	PH	1	\leftrightarrow		_
Show Cause	SC	1	A	_	+1
Status	ST	1	\leftrightarrow		-
Voluntary Continuing Services and Support Agre	eer VA	1	A	_	+1
Initial Foster Care	IF	0	▼	-100.0%	-1
Other	OT	0	▼	-100.0%	-1
Total		137	A	4.6%	+6
GRAND TOTAL		293	▼	-0.7%	-2

Filings by Major Case Category**

Category	Summary	Change	% Change	Absolute Change
Adult Criminal	75	A	+1.4%	+1
Child Dependency	3	A	+50.0%	+1
Child in Need of Services/Supervision	4	A	-	+4
Custody and Visitation	68	▼	-2.9%	-2
Delinquency	21	A	+31.3%	+5
Juvenile Miscellaneous	1	\Leftrightarrow		0
Other	60	▼	-16.7%	-12
Protective Orders	16	A	-11.1%	-2
Support	32	A	-13.5%	-5
Traffic	13	A	+160.0%	+8

^{*} Compared to same time period as previous year

5/12/2025 1:02:01PM

^{**} Case Type Categories are defined in the 2017 Virginia Judicial Workload Assessment

The data reported reflect the case management system. The case types reported may not necessitate judicial involvement.

January 2025 thru April 2025 Filings (Compared to January 2024 thru April 2024)

SouthamptonDistrict: 5 FIPS: 175

GRAND TOTAL 293 ▼ -0.7% -2

* Compared to same time period as previous year


** Case Type Categories are defined in the 2017 Virginia Judicial Workload Assessment

The data reported reflect the case management system. The case types reported may not necessitate judicial involvement.

January 2025 thru April 2025 Filings (Compared to January 2024 thru April 2024)

Suffolk

District: 5 FIPS: 800



Filings by Division & Code

Division	Case Type Description	Code	Summary	Change	% Change	Absolute Change
Adult	Show Cause	SC	248	▼	-14.8%	-43
Addit	Civil Support	VS	246	▼	-12.5%	-35
	Misdemeanor	CM	203	\Leftrightarrow		-
	Other	OT	196	A	+34.2%	+50
	Family Abuse - Protective Order	FP	95	A	+21.8%	+17
	Capias	CA	61	A	+90.6%	+29
	Felony	CF	53	▼	-31.2%	-24
	Remand Support	RS	41	A	+17.1%	+6
	Motion - Protective Order	MP	8	\leftrightarrow		-
	Non-Family Abuse Protective Order	AP	8	A	_	+8
	Restricted License for Non-Support	SL	1	\leftrightarrow		-
	Total		1,160	A	0.7%	+8
Juvenile	Custody Visitation	CV	494	▼	-1.8%	-9
Javenne	Misdemeanor	DM	70	▼	-6.7%	-5
	Remand Custody	RC	54	A	+8.0%	+4
	Remand Visitation	RV	54	A	+5.9%	+3
	Felony	DF	50	A	+212.5%	+34
	Status	ST	24		-33.3%	-12
	Traffic	Т	19	A	+11.8%	+2
	Permanency Planning	PH	16	A	+128.6%	+9
	Temporary Detention Order	TD	12	▼	-14.3%	-2
	Paternity	PT	11	▼	-8.3%	-1
	Non-Family Abuse Protective Order	AP	7	▼	-63.2%	-12
	Emergency Custody Order	EC	6	▼	-66.7%	-12
	Foster Care Review	FC	6	▼	-40.0%	-4
	Initial Foster Care	IF	4	▼	-50.0%	-4
	Show Cause	SC	4	▼		-
	Abuse and Neglect	AN	3	▼	-57.1%	-4
	Capias	CA	2	\leftrightarrow		-
	Other	ОТ	2	▼	-71.4%	-5
Voluntary Continuing S Mental Commitment	Voluntary Continuing Services and Suppor	t Agreen VA	2	A	-	+2
		MC	1	A	-	+1
	Relief of Custody	CR	1	▼	-66.7%	-2
	Family Abuse - Protective Order	FP	0	▼	-100.0%	-1
	Terminate Parental Rights	TP	Õ	▼	-100.0%	-4
	Total	-	842	▼	-2.5%	-22
	GRAND TOTAL		2,002	▼	-0.7%	-14

Category	Summary	Change	% Change	Absolute Change
Adult Criminal	446	_	-11.9%	-60
Child Dependency	32	A	-17.9%	-7
Child in Need of Services/Supervision	0	▼	-100.0%	-1
Custody and Visitation	505	▼	-1.9%	-10
Delinquency	126	A	+31.3%	+30
Juvenile Miscellaneous	24	A	-33.3%	-12
Other	366	A	+14.0%	+45

^{*} Compared to same time period as previous year

^{**} Case Type Categories are defined in the 2017 Virginia Judicial Workload Assessment

The data reported reflect the case management system. The case types reported may not necessitate judicial involvement.

CPSS - JCMS CASELOAD STATISTICS OF THE JUVENILE & DON January 2025 thru April 2025 Filings (Compared to January 2024 th		District: 5	Suffolk FIPS: 800	
Protective Orders	118 366	A	+11.3%	+12 -13
Support Traffic	19	<u> </u>	-3.4% +11.8%	+2
GRAND TOTAL	2,002	▼	-0.7%	-14

The data reported reflect the case management system. The case types reported may not necessitate judicial involvement.

5/12/2025 1:02:01PM


^{*} Compared to same time period as previous year

^{**} Case Type Categories are defined in the 2017 Virginia Judicial Workload Assessment

Brunswick

January 2025 thru April 2025 Filings (Compared to January 2024 thru April 2024)

District: 6 FIPS: 025



Filings by Division & Code

Division	Case Type Description	Code	Summary	Change	% Change	Absolute Change
Adult	Show Cause	SC	40	A	+122.2%	+22
Aduit	Civil Support	VS	37	A	+60.9%	+14
	Other	OT	34	▼	+9.7%	+3
	Misdemeanor	CM	30	A	+25.0%	+6
	Capias	CA	17	A	+41.7%	+5
	Family Abuse - Protective Order	FP	13	A	+160.0%	+8
	Felony	CF	7	▼	-12.5%	-1
	Motion - Protective Order	MP	1	\leftrightarrow		-
	Remand Support	RS	1	A	-	+1
	Emergency Substantial Risk Order	SR	0	▼	-100.0%	-1
	Non-Family Abuse Protective Order	AP	0	▼	-100.0%	-4
	Total		180	A	41.7%	+53
Juvenile	Custody Visitation	CV	76	A	+7.0%	+5
Javenne	Misdemeanor	DM	30	A	+150.0%	+18
	Traffic	T	24	A	+50.0%	+8
	Felony	DF	11	▼	-8.3%	-1
	Abuse and Neglect	AN	8	▼	-38.5%	-5
	Foster Care Review	FC	2	A	+100.0%	+1
	Non-Family Abuse Protective Order	AP	2	▼	-50.0%	-2
	Terminate Parental Rights	TP	2	A	-	+2
	Capias	CA	1	A	-	+1
	Child In Need of Services	CS	1	A	-	+1
	Emergency Custody Order	EC	1	\leftrightarrow		-
	Remand Custody	RC	1	A	-	+1
Rema Show Truar Initial Pater	Remand Visitation	RV	1	A	-	+1
	Show Cause	SC	1	A	-	+1
	Truancy	TR	1	\leftrightarrow		-
	Initial Foster Care	IF	0	▼	-100.0%	-2
	Paternity	PT	0	▼	-100.0%	-5
	Permanency Planning	PH	0	▼	-100.0%	-2
	Total		162	A	15.7%	+22
·	GRAND TOTAL		342		28.1%	+75

Category	Summary	Change	% Change	Absolute Change
Adult Criminal	55	▼	+1.9%	+1
Child Dependency	12	A	-33.3%	-6
Child in Need of Services/Supervision	2	A	+100.0%	+1
Custody and Visitation	76	\blacksquare		0
Delinquency	43	A	+79.2%	+19
New to Workload Study	0	▼	-100.0%	-1
Other	38	A	+18.8%	+6
Protective Orders	16	A	+14.3%	+2
Support	76	A	+145.2%	+45
Traffic	24	A	+50.0%	+8

^{*} Compared to same time period as previous year

^{**} Case Type Categories are defined in the 2017 Virginia Judicial Workload Assessment

The data reported reflect the case management system. The case types reported may not necessitate judicial involvement.

January 2025 thru April 2025 Filings (Compared to January 2024 thru April 2024)

BrunswickDistrict: 6 FIPS: 025

GRAND TOTAL 342 ▲ 28.1% +75


* Compared to same time period as previous year

** Case Type Categories are defined in the 2017 Virginia Judicial Workload Assessment

The data reported reflect the case management system. The case types reported may not necessitate judicial involvement.

January 2025 thru April 2025 Filings (Compared to January 2024 thru April 2024)

Emporia District: 6 FIPS: 595



Filings by Division & Code

90 107 2 11 1010						
Division	Case Type Description	Code	Summary	Change	% Change	Absolute Change
Adult	Misdemeanor	CM	58	A	+123.1%	+32
Addit	Show Cause	SC	28	A	+55.6%	+10
	Civil Support	VS	21	A	+110.0%	+11
	Felony	CF	20	A	+185.7%	+13
	Other	OT	20	A	+33.3%	+5
	Capias	CA	11	A	+57.1%	+4
	Family Abuse - Protective Order	FP	9	\Leftrightarrow		-
	Motion - Protective Order	MP	0	▼	-100.0%	-2
	Non-Family Abuse Protective Order	AP	0	▼	-100.0%	-2
	Total		167	A	74.0%	+71
Juvenile	Custody Visitation	CV	42	▼	-4.5%	-2
Juvernie	Misdemeanor	DM	27	A	+68.8%	+11
	Felony	DF	15	A	+200.0%	+10
	Abuse and Neglect	AN	6	\Leftrightarrow		-
	Foster Care Review	FC	6	A	-	+6
	Family Abuse - Protective Order	FP	4	A	-	+4
	Paternity	PT	2	▼	-33.3%	-1
	Permanency Planning	PH	2	▼	-66.7%	-4
	Show Cause	SC	2	A	-	+2
	Status	ST	2	▼	-33.3%	-1
	Traffic	T	2	▼	-33.3%	-1
	Voluntary Continuing Services and Suppor	t Agreen VA	2	A	+100.0%	+1
	Capias	CA	1	\Leftrightarrow		-
	Initial Foster Care	IF	1	▼	-50.0%	-1
Truancy Child In Need of Services Civil Violation		TR	1	A	-	+1
	Child In Need of Services	CS	0	▼	-100.0%	-1
	Civil Violation	CI	0	▼	-100.0%	-1
	Remand Custody	RC	0	▼	-100.0%	-1
	Terminate Parental Rights	TP	0	▼	-100.0%	-3
	Total		115	A	19.8%	+19
	GRAND TOTAL		282	A	46.9%	+90

i				
Category	Summary	Change	% Change	Absolute Change
Adult Criminal	99	A	+86.8%	+46
Child Dependency	17	A	-5.6%	-1
Child in Need of Services/Supervision	2	A	+100.0%	+1
Custody and Visitation	44	▼	-6.4%	-3
Delinquency	44	A	+100.0%	+22
Juvenile Miscellaneous	2	▼	-33.3%	-1
New to Workload Study	0	▼	-100.0%	-1
Other	20	▼	+25.0%	+4
Protective Orders	13			0
Support	39	A	+160.0%	+24
Traffic	2	▼	-33.3%	-1

^{*} Compared to same time period as previous year

^{**} Case Type Categories are defined in the 2017 Virginia Judicial Workload Assessment

January 2025 thru April 2025 Filings (Compared to January 2024 thru April 2024)

EmporiaDistrict: 6 FIPS: 595

GRAND TOTAL 282 ▲ 46.9% +90


* Compared to same time period as previous year

** Case Type Categories are defined in the 2017 Virginia Judicial Workload Assessment

The data reported reflect the case management system. The case types reported may not necessitate judicial involvement.

January 2025 thru April 2025 Filings (Compared to January 2024 thru April 2024)

GreensvilleDistrict: 6 FIPS: 081



Filings by Division & Code

Division	Case Type Description	Code	Summary	Change	% Change	Absolute Change
Adult	Show Cause	SC	27	A	+80.0%	+12
Adult	Civil Support	VS	22	A	+100.0%	+11
	Misdemeanor	CM	15	▼	-25.0%	-5
	Other	ОТ	15	▼	-34.8%	-8
	Family Abuse - Protective Order	FP	6	A	+50.0%	+2
	Capias	CA	5	A	-	+5
	Felony	CF	4	▼	-73.3%	-11
	Restricted License for Non-Support	SL	0	▼	-100.0%	-1
	Total		94	A	5.6%	+5
Juvenile	Custody Visitation	CV	35	▼	-12.5%	-5
Juvernie	Misdemeanor	DM	18	▼	-18.2%	-4
	Felony	DF	9	A	+80.0%	+4
	Traffic	T	8	▼	-11.1%	-1
	Foster Care Review	FC	7	▼	-12.5%	-1
	Temporary Detention Order	TD	7	A	+250.0%	+5
	Child at Risk	RI	4	A	-	+4
	Non-Family Abuse Protective Order	AP	4	A	+100.0%	+2
	Emergency Custody Order	EC	3	A	+50.0%	+1
	Show Cause	SC	3	A	+200.0%	+2
	Child In Need of Services	CS	2	A	-	+2
	Truancy	TR	2	A	-	+2
	Paternity	PT	1	\leftrightarrow		-
	Permanency Planning	PH	0	▼	-100.0%	-1
	Special Immigrant Juvenile Status	SI	0	▼	-100.0%	-1
	Status	ST	0	▼	-100.0%	-4
	Total		103	A	5.1%	+5
	GRAND TOTAL		197	A	5.3%	+10

Category	Summary	Change	% Change	Absolute Change
Adult Criminal	35	_	-22.2%	-10
Child Dependency	11	A	+22.2%	+2
Child in Need of Services/Supervision	6	A	-	+6
Custody and Visitation	36	▼	-12.2%	-5
Delinquency	28	A		0
Juvenile Miscellaneous	0	▼	-100.0%	-4
New to Workload Study	0	▼	-100.0%	-1
Other	25	A	-7.4%	-2
Protective Orders	10	A	+66.7%	+4
Support	38	A	+123.5%	+21
Traffic	8	▼	-11.1%	-1
GRAND TOTAL	197	A	5.3%	+10


^{*} Compared to same time period as previous year

^{**} Case Type Categories are defined in the 2017 Virginia Judicial Workload Assessment

Hopewell

January 2025 thru April 2025 Filings (Compared to January 2024 thru April 2024)

District: 6 FIPS: 670



Filings by Division & Code

Misdemeanor							
Show Cause SC 64 4 423.1% 41	Division	Case Type Description	Code	Summary	Change	% Change	Absolute Change
Show Cates	Adult	Misdemeanor	CM	81	A	+11.0%	+8
Civil Support	Addit	Show Cause	SC	64	A	+23.1%	+12
Felony		Other	OT	63	A	+14.5%	+8
Family Abuse - Protective Order Capias CA Capias CA Capias CA Motion - Protective Order Non-Family Abuse Protective Order Non-Family Abuse Protective Order PV Non-Family Abuse Protective Order BF O Total Custody Visitation CV CI Custody Visitation CV CI Custody Visitation CV CI Custody Visitation CV CI CI Custody Visitation CI		Civil Support	VS	60	▼	-25.0%	-20
Capies		Felony	CF	36	A	+16.1%	+5
Motion - Protective Order MP 5 V -28.6% - Violation of Protective Order PV 3 O O O O O O O O O		Family Abuse - Protective Order	FP	35	▼	-20.5%	-9
Violation of Protective Order PV 3 Non-Family Abuse Protective Order AP 2 A +100.0% + Restricted License for Non-Support SL 1 A - +		Capias	CA	28	A	-3.4%	-1
Non-Family Abuse Protective Order		Motion - Protective Order	MP	5	▼	-28.6%	-2
Restricted License for Non-Support SL 1		Violation of Protective Order	PV	3	\leftrightarrow		-
Violation Family Abuse Protective Order BF 0 ▼ -100.0%		Non-Family Abuse Protective Order	AP	2	A	+100.0%	+1
Bond Forfeiture		Restricted License for Non-Support	SL	1	A	-	+1
Total 379		Violation Family Abuse Protective Order	PS	1	\leftrightarrow		-
Duvenile Custody Visitation		Bond Forfeiture	BF	0		-100.0%	-1
Misdemeanor		Total		379	A	0.5%	+2
Misdemeanor	Juvenile				A		+11
Felony	Javenne				A		+21
Abuse and Neglect					A		+3
Show Cause					A		+14
Truancy TR 12 ▲ +140.0% + Traffic T 9 ▼ -10.0% - Emergency Custody Order EC 4 ▼ -20.0% - 20.0% 20.0% 20.0% 20.0% 20.0% 20.0% 20.0% 20.0% 20.0% 20.0% 20.0% 20.0% 20.0% 20.0% 20.0% 20.0% - 20.0%			AN		A		+1
Traffic T 9 ▼ -10.0%			SC		A		+7
Emergency Custody Order			TR		A		+7
Paternity PT 4 ▲ +100.0% + Non-Family Abuse Protective Order AP 2 ▼ -33.3% - 33.3% 33.3% 33.3% 33.3% 33.3%			Т	9	▼		-1
Non-Family Abuse Protective Order AP 2 V -33.3% -9			EC	4	▼		-1
Permanency Planning PH 2 ▼ -71.4% - Special Immigrant Juvenile Status SI 2 ▲ - + Child In Need of Services CS 1 ▲ - + Initial Foster Care IF 1 ▼ -88.9% - Other OT 1 ▲ - + Relief of Custody CR 1 → - + Status ST 1 ▼ -75.0% - Temporary Detention Order TD 1 ▼ -75.0% - Capias CA 0 ▼ -100.0% - Civil Violation CI 0 ▼ -100.0% - Mental Commitment MC 0 ▼ -100.0% - Terminate Parental Rights TP 0 ▼ -100.0% - Voluntary Continuing Services and Support Agreen VA 0 ▼ -100.0% - Total 364 ▲ 11.7% +3			PT		A		+2
Special Immigrant Juvenile Status SI 2			AP	2	▼	-33.3%	-1
Child In Need of Services CS 1 ▲ - + Initial Foster Care IF 1 ▼ -88.9% - Other OT 1 ▲ - + Relief of Custody CR 1 ♥ Status ST 1 ▼ -75.0% - Temporary Detention Order TD 1 ▼ -75.0% - Capias CA 0 ▼ -100.0% - Civil Violation CI 0 ▼ -100.0% - Mental Commitment MC 0 ▼ -100.0% - Terminate Parental Rights TP 0 ▼ -100.0% - Voluntary Continuing Services and Support Agreen VA 0 ▼ -100.0% - Total 364 ▲ 11.7% +3			PH		▼	-71.4%	-5
Initial Foster Care				2	A	-	+2
Other OT 1 ▲ - + Relief of Custody CR 1 ↔ - + Status ST 1 ▼ -75.0% - Temporary Detention Order TD 1 ▼ -75.0% - Capias CA 0 ▼ -100.0% - Civil Violation CI 0 ▼ -100.0% - Mental Commitment MC 0 ▼ -100.0% - Terminate Parental Rights TP 0 ▼ -100.0% - Voluntary Continuing Services and Support Agreem VA 0 ▼ -100.0% - Total 364 ▲ 11.7% +3			CS	1	A	-	+1
Relief of Custody CR 1 → Status ST 1 ▼ -75.0% - Temporary Detention Order TD 1 ▼ -75.0% - Capias CA 0 ▼ -100.0% - Civil Violation CI 0 ▼ -100.0% - Mental Commitment MC 0 ▼ -100.0% - Terminate Parental Rights TP 0 ▼ -100.0% - Voluntary Continuing Services and Support Agreem VA 0 ▼ -100.0% - Total 364 ▲ 11.7% +3		Initial Foster Care	IF	1	▼	-88.9%	-8
Status ST 1 ▼ -75.0% - Temporary Detention Order TD 1 ▼ -75.0% - Capias CA 0 ▼ -100.0% - Civil Violation CI 0 ▼ -100.0% - Mental Commitment MC 0 ▼ -100.0% - Terminate Parental Rights TP 0 ▼ -100.0% - Voluntary Continuing Services and Support Agreem VA 0 ▼ -100.0% - Total 364 ▲ 11.7% +3			OT	1	A	-	+1
Temporary Detention Order TD 1 ▼ -75.0% - Capias CA 0 ▼ -100.0% - Civil Violation CI 0 ▼ -100.0% - Mental Commitment MC 0 ▼ -100.0% - Terminate Parental Rights TP 0 ▼ -100.0% - Voluntary Continuing Services and Support Agreen VA 0 ▼ -100.0% - Total 364 ▲ 11.7% +3			CR	1	\leftrightarrow		-
Capias CA 0 ▼ -100.0% - Civil Violation CI 0 ▼ -100.0% - Mental Commitment MC 0 ▼ -100.0% - Terminate Parental Rights TP 0 ▼ -100.0% - Voluntary Continuing Services and Support Agreem VA 0 ▼ -100.0% - Total 364 ▲ 11.7% +3			ST	1	▼		-3
Civil Violation CI 0 ▼ -100.0% - Mental Commitment MC 0 ▼ -100.0% - Terminate Parental Rights TP 0 ▼ -100.0% - Voluntary Continuing Services and Support Agreen VA 0 ▼ -100.0% - Total 364 ▲ 11.7% +3		Temporary Detention Order	TD	1	▼		-3
Mental Commitment MC 0 ▼ -100.0% - Terminate Parental Rights TP 0 ▼ -100.0% - Voluntary Continuing Services and Support Agreen VA 0 ▼ -100.0% - Total 364 ▲ 11.7% +3			CA	0	▼	-100.0%	-1
Terminate Parental Rights TP 0 ▼ -100.0% - Voluntary Continuing Services and Support Agreen VA 0 ▼ -100.0% - Total 364 ▲ 11.7% +3		Civil Violation	CI	0	▼	-100.0%	-1
Voluntary Continuing Services and Support Agreen VA 0 ▼ -100.0% - Total 364 ▲ 11.7% +3		Mental Commitment	MC	0	▼		-3
Total 364 ▲ 11.7% +3		Terminate Parental Rights	TP	0	▼	-100.0%	-4
		Voluntary Continuing Services and Support	Agreen VA	0	▼	-100.0%	-1
570		Total		364	A	11.7%	+38
GRAND TOTAL /43 ▲ 5./% +4		GRAND TOTAL		743	A	5.7%	+40

Category	Summary	Change	% Change	Absolute Change
Adult Criminal	184	▼	+15.7%	+25
Child Dependency	37	▼	-27.5%	-14
Child in Need of Services/Supervision	15	A	+66.7%	+6
Custody and Visitation	217	A	+6.4%	+13

^{*} Compared to same time period as previous year

^{**} Case Type Categories are defined in the 2017 Virginia Judicial Workload Assessment

The data reported reflect the case management system. The case types reported may not necessitate judicial involvement.

January 2025 thru April 2025 Filings (Compared to January 2024 thru April 2024)

Hopewell District: 6 FIPS: 670


Delinquency	75	A	+134.4%	+43
Juvenile Miscellaneous	1	▼	-75.0%	-3
New to Workload Study	2	A	+100.0%	+1
Other	69	A	+3.0%	+2
Protective Orders	44	A	-20.0%	-11
Support	90	A	-18.9%	-21
Traffic	9	▼	-10.0%	-1
GRAND TOTAL	743	A	5.7%	+40

^{*} Compared to same time period as previous year

 $^{^{\}star\star}$ Case Type Categories are defined in the 2017 Virginia Judicial Workload Assessment

January 2025 thru April 2025 Filings (Compared to January 2024 thru April 2024)

Prince George District: 6 FIPS: 149



Filings by Division & Code

- Innigs by Bivisio						
Division	Case Type Description	Code	Summary	Change	% Change	Absolute Change
Adult	Civil Support	VS	133	A	+79.7%	+59
Adult	Show Cause	SC	95	A	+206.5%	+64
	Other	OT	82	A	+17.1%	+12
	Misdemeanor	CM	53	▼	-49.5%	-52
	Family Abuse - Protective Order	FP	36	▼	-10.0%	-4
	Felony	CF	24	▼	-7.7%	-2
	Capias	CA	20	A	+66.7%	+8
	Non-Family Abuse Protective Order	AP	5	A	+25.0%	+1
	Motion - Protective Order	MP	4	A	+100.0%	+2
	Protective Order	PC	2	A	-	+2
	Remand Support	RS	0	▼	-100.0%	-2
	Total		454	A	24.0%	+88
Juvenile	Custody Visitation	CV	242	▼	-2.0%	-5
Juvenne	Misdemeanor	DM	40	▼	-16.7%	-8
	Traffic	Т	23	▼	-4.2%	-1
	Non-Family Abuse Protective Order	AP	17	A	+54.5%	+6
	Felony	DF	13	▼	-48.0%	-12
	Show Cause	SC	8	A	+33.3%	+2
	Foster Care Review	FC	6	\Leftrightarrow		-
	Civil Violation	CI	3	▼	-72.7%	-8
	Status	ST	3	A	-	+3
	Abuse and Neglect	AN	1	A	-	+1
	Capias	CA	1	\Leftrightarrow		-
	Paternity	PT	1	\leftrightarrow		-
	Special Immigrant Juvenile Status	SI	1	A	-	+1
	Truancy	TR	1	A	-	+1
	Family Abuse - Protective Order	FP	0	▼	-100.0%	-6
	Remand Custody	RC	0	▼	-100.0%	-1
	Remand Visitation	RV	0	▼	-100.0%	-1
	Total		360	▼	-7.2%	-28
	GRAND TOTAL		814	A	8.0%	+60

Filings by Major Case Category**

Category	Summary	Change	% Change	Absolute Change
Adult Criminal	140	_	-15.2%	-25
Child Dependency	7	A	+16.7%	+1
Child in Need of Services/Supervision	1	A	-	+1
Custody and Visitation	243	▼	-2.0%	-5
Delinquency	62	▼	-22.5%	-18
Juvenile Miscellaneous	3	A	-	+3
New to Workload Study	4	_	-63.6%	-7
Other	82	A	+10.8%	+8
Protective Orders	62	A	-1.6%	-1
Support	187	A	+125.3%	+104
Traffic	23	▼	-4.2%	-1

^{*} Compared to same time period as previous year

^{**} Case Type Categories are defined in the 2017 Virginia Judicial Workload Assessment

The data reported reflect the case management system. The case types reported may not necessitate judicial involvement.

January 2025 thru April 2025 Filings (Compared to January 2024 thru April 2024)

Prince GeorgeDistrict: 6 FIPS: 149

GRAND TOTAL 814 ▲ 8.0% +60

^{*} Compared to same time period as previous year

^{**} Case Type Categories are defined in the 2017 Virginia Judicial Workload Assessment

January 2025 thru April 2025 Filings (Compared to January 2024 thru April 2024)

Surry
District: 6 FIPS: 181

2025 Overall GRAND TOTAL Distribution of Caseload Change* Percentage (%) of Caseload 2024 70.5% 2025 +49 58% Adult Adult 110 64 48.8% ▲ +21 58.2% 80.3% 42% 155.6% ▲ +28 29.5% Juvenile 46 Juvenile <u>41.8%</u> 2025 **GRAND TOTAL** 110 100% 80.3% +49 **GRAND TOTAL** 100% 100% 2024

Filings by Division & Code

Division	Case Type Description	Code	Summary	Change	% Change	Absolute Change
Adult	Misdemeanor	CM	16	A	+220.0%	+11
Aduit	Family Abuse - Protective Order	FP	15	A	+275.0%	+11
	Civil Support	VS	11	▼	-35.3%	-6
	Other	OT	10	A	+25.0%	+2
	Show Cause	SC	6	▼	-14.3%	-1
	Felony	CF	4	A	+100.0%	+2
	Capias	CA	2	A	-	+2
	Total		64	A	48.8%	+21
Juvenile	Custody Visitation	CV	33	A	+153.8%	+20
Juvernie	Felony	DF	4	A	-	+4
	Traffic	Т	4	A	+300.0%	+3
	Misdemeanor	DM	3	A	-	+3
	Child In Need of Services	CS	2	\leftrightarrow		-
	Non-Family Abuse Protective Order	AP	0	▼	-100.0%	-2
	Total		46	A	155.6%	+28
GRAND TOTAL			110	A	80.3%	+49

Category	Summary	Change	% Change	Absolute Change
Adult Criminal	22	A	+144.4%	+13
Child in Need of Services/Supervision	2	\leftrightarrow		0
Custody and Visitation	33	A	+153.8%	+20
Delinquency	7	A	-	+7
Other	10	A	+25.0%	+2
Protective Orders	15	A	+150.0%	+9
Support	17	A	-22.7%	-5
Traffic	4	A	+300.0%	+3
GRAND TOTAL	110	A	80.3%	+49


^{*} Compared to same time period as previous year

^{**} Case Type Categories are defined in the 2017 Virginia Judicial Workload Assessment

January 2025 thru April 2025 Filings (Compared to January 2024 thru April 2024)

Sussex

District: 6 FIPS: 183 2025 Overall GRAND TOTAL Change*



Filings by Division & Code

Division	Case Type Description	Code	Summary	Change	% Change	Absolute Change
Adult	Other	ОТ	31	A	+93.8%	+15
Addit	Show Cause	SC	31	A	+19.2%	+5
	Civil Support	VS	29	A	+123.1%	+16
	Felony	CF	18	A	+125.0%	+10
	Misdemeanor	CM	17	▼	-37.0%	-10
	Capias	CA	9	A	+350.0%	+7
	Family Abuse - Protective Order	FP	6	▼	-57.1%	-8
	Motion - Protective Order	MP	1	A	-	+1
	Restricted License for Non-Support	SL	1	A	-	+1
	Non-Family Abuse Protective Order	AP	0	▼	-100.0%	-2
	Total		143	A	32.4%	+35
Juvenile	Custody Visitation	CV	71	A	+65.1%	+28
Juvenne	Traffic	T	26	A	+85.7%	+12
	Misdemeanor	DM	22	A	+10.0%	+2
	Foster Care Review	FC	7	▼	-53.3%	-8
	Felony	DF	2	▼	-60.0%	-3
	Child In Need of Services	CS	1	\Leftrightarrow		-
	Civil Violation	CI	1	\leftrightarrow		-
	Permanency Planning	PH	1	▼	-87.5%	-7
	Show Cause	SC	1	A	-	+1
	Truancy	TR	1	\Leftrightarrow		-
	Paternity	PT	0	▼	-100.0%	-2
	Special Immigrant Juvenile Status	SI	0	▼	-100.0%	-1
	Temporary Detention Order	TD	0	▼	-100.0%	-2
	Terminate Parental Rights	TP	0	▼	-100.0%	-1
	Total		133	A	16.7%	+19
	GRAND TOTAL		276	A	24.3%	+54

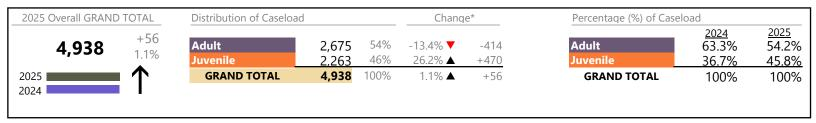
Category	Summary	Change	% Change	Absolute Change
Adult Criminal	53	A	-3.6%	-2
Child Dependency	8	▼	-66.7%	-16
Child in Need of Services/Supervision	2	\leftrightarrow		0
Custody and Visitation	71	▼	+57.8%	+26
Delinquency	25			0
New to Workload Study	1	▼	-50.0%	-1
Other	31	A	+72.2%	+13
Protective Orders	7	A	-56.3%	-9
Support	52	A	+147.6%	+31
Traffic	26	A	+85.7%	+12
GRAND TOTAL	276	•	24.3%	+54

^{*} Compared to same time period as previous year

^{**} Case Type Categories are defined in the 2017 Virginia Judicial Workload Assessment

January 2025 thru April 2025 Filings (Compared to January 2024 thru April 2024)

Newport News
District: 7 FIPS: 700



Filings by Division & Code

Division	Case Type Description	Code	Summary	Change	% Change	Absolute Change
Adult	Misdemeanor	CM	691	▼	-18.8%	-160
Addit	Show Cause	SC	534	A	+22.8%	+99
	Civil Support	VS	490	A	+18.6%	+77
	Other	ОТ	350	A	-39.1%	-225
	Felony	CF	210	▼	-40.7%	-144
	Family Abuse - Protective Order	FP	177	▼	-12.4%	-25
	Capias	CA	169	<u> </u>	-22.8%	-50
	Violation of Protective Order	PV	15	A	+36.4%	+4
	Motion - Protective Order	MP	14	.	+55.6%	+5
	Remand Support	RS	10		+100.0%	+5
	Non-Family Abuse Protective Order	AP	9	▼	-35.7%	-5
	Restricted License for Non-Support	SL	4	A	100.00/	+4
	Bond Forfeiture	BF	2		+100.0%	+1
	Total		2,675		-13.4%	-414
Juvenile	Custody Visitation	CV	1,130	A	+21.4%	+199
Javenne	Misdemeanor	DM	305	A	+20.6%	+52
	Civil Violation	CI	199	A	+221.0%	+137
	Status	ST	146		+247.6%	+104
	Felony	DF	77	▼	-7.2%	-6
	Mental Commitment	MC	71	A	+20.3%	+12
	Traffic	Т	44	A	+33.3%	+11
	Paternity	PT	43	<u> </u>	+72.0%	+18
	Truancy	TR	38	▼	-20.8%	-10
	Non-Family Abuse Protective Order	AP	37	V	-9.8%	-4
	Foster Care Review	FC	34	A	+36.0%	+9
	Permanency Planning	PH	28	<u> </u>	+3.7%	+1
	Initial Foster Care	IF	22	V	-21.4%	-6
	Terminate Parental Rights	TP	19	_	+35.7%	+5
	Child In Need of Services	CS	17	_	-22.7%	-5
	Abuse and Neglect	AN SC	15		-54.5%	-18
	Show Cause		10	V	-60.0%	-15
	Remand Custody	RC SI	8	A	+100.0% -14.3%	+4 -1
	Special Immigrant Juvenile Status Voluntary Continuing Services and Suppo		6	Ă	+66.7%	+2
	Family Abuse - Protective Order	FP	5	-	-50.0%	-2
	Other	OT	2 2	· ·	-87.5%	-14
	Relief of Custody	CR	2	× ×	-07.570	+2
	Child at Risk	RI	1	_	_	+1
	Motion - Protective Order	MP	! 1	T	_	+1
	Remand Visitation	RV	1		_	+1
	Capias	CA	Ů	-	-100.0%	-1
	Emergency Custody Order	EC	0	· ·	-100.0%	-2
	Temporary Detention Order	TD	0	<u> </u>	-100.0%	-5
	Total	10	2,263	A	26.2%	+470
	GRAND TOTAL		4,938	A	1.1%	+56

^{*} Compared to same time period as previous year

^{**} Case Type Categories are defined in the 2017 Virginia Judicial Workload Assessment

January 2025 thru April 2025 Filings (Compared to January 2024 thru April 2024)

Newport News
District: 7 FIPS: 700

Filings by Major Case Category**				
Category	Summary	Change	% Change	Absolute Change
Adult Criminal	1,460	A	-18.8%	-337
Child Dependency	126	A	-3.1%	-4
Child in Need of Services/Supervision	55	▼	-21.4%	-15
Custody and Visitation	1,173	A	+22.7%	+217
Delinquency	392	▼	+8.3%	+30
Juvenile Miscellaneous	146	A	+239.5%	+103
New to Workload Study	205	A	+197.1%	+136
Other	442	A	-33.5%	-223
Protective Orders	240	A	-11.1%	-30
Support	655	A	+34.5%	+168
Traffic	44	A	+33.3%	+11
GRAND TOTAL	4,938		1.1%	+56


^{*} Compared to same time period as previous year

^{**} Case Type Categories are defined in the 2017 Virginia Judicial Workload Assessment

Hampton

January 2025 thru April 2025 Filings (Compared to January 2024 thru April 2024)

District: 8 FIPS: 650



Filings by Division & Code

Division C	ase Type Description	Code	Summary	Change	% Change	Absolute Change
Adult	how Cause	SC	456	A	+13.2%	+53
Addit	1isdemeanor	CM	424	▼	-1.4%	-6
	ther	OT	353	▼	-7.1%	-27
C	ivil Support	VS	288	A	+13.8%	+35
	elony	CF	162	A	+45.9%	+51
	apias	CA	140	A	+10.2%	+13
	amily Abuse - Protective Order	FP	133	▼	-5.0%	- 7
R	emand Support	RS	22	▼	-26.7%	-8
	lotion - Protective Order	MP	11	A	+22.2%	+2
	on-Family Abuse Protective Order	AP	9	▼	-18.2%	-2
	iolation of Protective Order	PV	7	\leftrightarrow		
R	estricted License for Non-Support	SL	4	A	+33.3%	+ 1
C	riminal Support	CS	0		-100.0%	-1
	Total		2,009	A	5.5%	+104
	ustody Visitation	CV	916	▼	-4.1%	-39
IV	1 is demeanor	DM	179	A	+20.9%	+31
T _!	ruancy	TR	98	A	+75.0%	+42
	tatus	ST	74	A	+23.3%	+14
Fo	elony	DF	71	A	+82.1%	+32
	aternity	PT	53	A	+96.3%	+26
R	emand Custody	RC	31	▼	-20.5%	-{
R	emand Visitation	RV	31	▼	-24.4%	-1(
S	how Cause	SC	24	A	+118.2%	+13
Tr	raffic	T	24	▼	-17.2%	-[
P	ermanency Planning	PH	22	▼	-8.3%	-2
Fo	oster Care Review	FC	21	▼	-22.2%	-6
А	buse and Neglect	AN	19	▼	-29.6%	-{
V	oluntary Continuing Services and Sup	port Agreen VA	12	▼	-14.3%	-2
	on-Family Abuse Protective Order	AP	11	▼	-42.1%	-{
	emporary Detention Order	TD	10	▼	-65.5%	-19
	nitial Foster Care	IF	9	A	+28.6%	+2
C	ivil Violation	CI	6	A	+100.0%	+3
E/	mergency Custody Order	EC	6	▼	-40.0%	-2
	erminate Parental Rights	TP	6	▼	-73.9%	-17
	apias	CA	4	A	+100.0%	+2
	amily Abuse - Protective Order	FP	4	▼	-33.3%	-2
	ntrustment	ET	2	V	-50.0%	-2
	pecial Immigrant Juvenile Status	SI	2	A	+100.0%	+1
	lotion - Protective Order	MP	1	A	-	+1
	ther	OT	1		-80.0%	-2
	venile Support	JS	0	▼	-100.0%	-1
	lental Commitment	MC	Ö	· · · · · · · · · · · · · · · · · · ·	-100.0%	_1
	elief of Custody	CR	0	· ▼	-100.0%	-2
I N	Total		1,637	A	1.7%	+27
			<u>.</u>			

^{*} Compared to same time period as previous year

^{**} Case Type Categories are defined in the 2017 Virginia Judicial Workload Assessment

January 2025 thru April 2025 Filings (Compared to January 2024 thru April 2024)

Hampton District: 8 FIPS: 650


Filings by Major Case Category**				
Category	Summary	Change	% Change	Absolute Change
Adult Criminal	1,053	A	+8.8%	+85
Child Dependency	91	▼	-28.9%	-37
Child in Need of Services/Supervision	98	A	+75.0%	+42
Custody and Visitation	969	A	-1.3%	-13
Delinquency	278	A	+39.0%	+78
Juvenile Miscellaneous	74	A	+23.3%	+14
New to Workload Study	8	A	+100.0%	+4
Other	454	▼	-15.1%	-81
Protective Orders	169	A	-8.6%	-16
Support	428	▼	+16.3%	+60
Traffic	24	▼	-17.2%	-5
GRAND TOTAL	3,646		3.7%	+131

^{*} Compared to same time period as previous year

 $^{^{\}star\star}$ Case Type Categories are defined in the 2017 Virginia Judicial Workload Assessment

January 2025 thru April 2025 Filings (Compared to January 2024 thru April 2024)

Charles City
District: 9 FIPS: 036



Filings by Division & Code

Division	Case Type Description	Code	Summary	Change	% Change	Absolute Change
Adult	Show Cause	SC	15	A	+114.3%	+8
Aduit	Misdemeanor	CM	13	A	+225.0%	+9
	Civil Support	VS	11	\Leftrightarrow		-
	Other	OT	10	A	+100.0%	+5
	Capias	CA	7	A	+133.3%	+4
	Family Abuse - Protective Order	FP	2	\Leftrightarrow		-
	Bond Forfeiture	BF	0	▼	-100.0%	-1
	Felony	CF	0	▼	-100.0%	-5
	Motion - Protective Order	MP	0	▼	-100.0%	-1
	Violation of Protective Order	PV	0	▼	-100.0%	-1
	Total		58	A	45.0%	+18
Juvenile	Custody Visitation	CV	19	A	+18.8%	+3
Juvernie	Misdemeanor	DM	4	A	+33.3%	+1
	Abuse and Neglect	AN	0	▼	-100.0%	-4
	Truancy	TR	0	▼	-100.0%	-1
	Total		23	▼	-4.2%	-1
	GRAND TOTAL		81	A	26.6%	+17

Category	Summary	Change	% Change	Absolute Change
Adult Criminal	29	A	+61.1%	+11
Child Dependency	0	▼	-100.0%	-4
Child in Need of Services/Supervision	0	▼	-100.0%	-1
Custody and Visitation	19	A	+18.8%	+3
Delinquency	4	A	+33.3%	+1
Other	10	A	+100.0%	+5
Protective Orders	2	▼	-33.3%	-1
Support	17	A	+21.4%	+3
GRAND TOTAL	81	A	26.6%	+17


^{*} Compared to same time period as previous year

^{**} Case Type Categories are defined in the 2017 Virginia Judicial Workload Assessment

Gloucester

January 2025 thru April 2025 Filings (Compared to January 2024 thru April 2024)

District: 9 FIPS: 073



Filings by Division & Code

Division	Case Type Description	Code	S	Channa	0/ Channa	Alasaluta Classes
			Summary	Change	% Change	Absolute Change
Adult	Misdemeanor	CM	92		-14.8%	-16
	Other	ОТ	73		-5.2%	-4
	Show Cause	SC	61	V	-18.7%	-14
	Civil Support	VS	54		+5.9%	+3
	Family Abuse - Protective Order	FP	31	▼	-3.1%	-1
	Capias	CA	13	<u> </u>	+85.7%	+6
	Felony	CF	12	•	-45.5%	-10
	Remand Support	RS	7	<u> </u>	+40.0%	+2
	Violation of Protective Order	PV	7	▼	-22.2%	-2
	Motion - Protective Order	MP	4	▼	-60.0%	-6
	Non-Family Abuse Protective Order	AP	3	▼	-50.0%	-3
	Restricted License for Non-Support	SL	2	A	-	+2
	Bond Forfeiture	BF	1		_	+1
	Total		360	▼	-10.4%	-42
Juvenile	Custody Visitation	CV	213	▼	-19.6%	-52
	Misdemeanor	DM	19	▼	-5.0%	-1
	Traffic	Т	18	A	+20.0%	+3
	Remand Custody	RC	13	A	+44.4%	+4
	Remand Visitation	RV	13	A	+44.4%	+4
	Status	ST	10	\Leftrightarrow		-
	Motion - Protective Order	MP	7	A	+16.7%	+1
	Non-Family Abuse Protective Order	AP	5	\leftrightarrow		-
	Paternity	PT	5	A	+25.0%	+1
	Permanency Planning	PH	4	A	+100.0%	+2
	Abuse and Neglect	AN	3	\leftrightarrow		-
	Felony	DF	3	A	+50.0%	+1
	Show Cause	SC	3	A	-	+3
	Child In Need of Services	CS	2	▼	-50.0%	-2
	Entrustment	ET	2	A	-	+2
	Foster Care Review	FC	2	▼	-50.0%	-2
	Other	OT	2	▼	-60.0%	-3
	Temporary Detention Order	TD	2	▼	-66.7%	-4
	Terminate Parental Rights	TP	2	A	-	+2
	Truancy	TR	2	A	+100.0%	+1
	Initial Foster Care	IF	1	▼	-50.0%	-1
	Relief of Custody	CR	0	▼	-100.0%	-1
	Voluntary Continuing Services and Suppor	t Agreen VA	0	▼	-100.0%	-1
	Total		331	▼	-11.5%	-43
	GRAND TOTAL		691	▼	-11.0%	-85

Category	Summary	Change	% Change	Absolute Change
Adult Criminal	172	A	-15.7%	-32
Child Dependency	14	A	+7.7%	+1
Child in Need of Services/Supervision	4	A	-20.0%	-1
Custody and Visitation	218	A	-19.0%	-51
Delinquency	25	A	+13.6%	+3

^{*} Compared to same time period as previous year

^{**} Case Type Categories are defined in the 2017 Virginia Judicial Workload Assessment

The data reported reflect the case management system. The case types reported may not necessitate judicial involvement.

January 2025 thru April 2025 Filings (Compared to January 2024 thru April 2024)

Glo	ucester
District: 9	FIPS: 073


Juvenile Miscellaneous	10	\Leftrightarrow		0
Other	110	▼	-0.9%	-1
Protective Orders	50	▼	-15.3%	-9
Support	70	A	+2.9%	+2
Traffic	18	A	+20.0%	+3
GRAND TOTAL	691	▼	-11.0%	-85

^{*} Compared to same time period as previous year

^{**} Case Type Categories are defined in the 2017 Virginia Judicial Workload Assessment

January 2025 thru April 2025 Filings (Compared to January 2024 thru April 2024)

King & Queen
District: 9 FIPS: 097



Filings by Division & Code

	GRAND TOTAL		146	▼	-6.4%	-10
	Total		50	▼	-25.4%	-17
	Truancy	TR	<u> </u>	▼	-100.0%	-2
	Status	ST	0	▼	-100.0%	-1
	Other	OT	0	· ▼	-100.0%	-2
	Non-Family Abuse Protective Order	AP	0	▼	-100.0%	-8
	Show Cause	SC	1	\leftrightarrow	03.170	-
	Misdemeanor	DM	1	—	-85.7%	-6
	Initial Foster Care	IF	1	T	_	+1
	Child In Need of Services	CS	1		_	+1
	Remand Visitation	RV	2			+2
	Remand Custody	RC	3	A		+2
	Traffic	T	3	↔	-40.0%	-2
	Foster Care Review	FC	3	_	-40.0%	+4
	Abuse and Neglect Terminate Parental Rights	AN TP	5	A	-	+5
	Permanency Planning	PH	8		-	+8
Juvenile	Custody Visitation	CV	19	*	-50.0%	-19 +8
	Total		96		7.9%	+7
	Motion - Protective Order	MP	0	•	-100.0%	-1
	Protective Order	PC	1	_	100.00/	+1
	Capias	CA	2	· ·	-33.3%	-1
	Violation of Protective Order	PV	3		-	+3
	Felony	CF	3	A	+50.0%	+1
	Family Abuse - Protective Order	FP	5	▼	-58.3%	-7
	Show Cause	SC	6	▼	-53.8%	-7
	Other	OT	10	▼	-52.4%	-11
Addit	Civil Support	VS	11	▼	-21.4%	-3
Adult	Misdemeanor	CM	55	A	+139.1%	+32
			-	Change	% Change	

Category	Summary	Change	% Change	Absolute Change
Adult Criminal	67	A	+81.1%	+30
Child Dependency	21	A	+320.0%	+16
Child in Need of Services/Supervision	1	A	-50.0%	-1
Custody and Visitation	19	▼	-50.0%	-19
Delinquency	2	▼	-75.0%	-6
Juvenile Miscellaneous	0	▼	-100.0%	-1
Other	14	_	-39.1%	-9
Protective Orders	5	▼	-76.2%	-16
Support	14	▼	-22.2%	-4
Traffic	3	\leftrightarrow		0
GRAND TOTAL	146	▼	-6.4%	-10


^{*} Compared to same time period as previous year

^{**} Case Type Categories are defined in the 2017 Virginia Judicial Workload Assessment

The data reported reflect the case management system. The case types reported may not necessitate judicial involvement.

January 2025 thru April 2025 Filings (Compared to January 2024 thru April 2024)

King William
District: 9 FIPS: 101



Filings by Division & Code

Division	Case Type Description	Code	Summary	Change	% Change	Absolute Change
Adult	Show Cause	SC	48	A	+33.3%	+12
Adult	Civil Support	VS	37	▼	-22.9%	-11
	Other	ОТ	37	▼	-37.3%	-22
	Misdemeanor	CM	26	▼	-61.2%	-41
	Family Abuse - Protective Order	FP	23	▼	-8.0%	-2
	Felony	CF	13	A	+225.0%	+9
	Capias	CA	12	A	+50.0%	+4
	Non-Family Abuse Protective Order	AP	1	\Leftrightarrow		-
	Criminal Support	CS	0	▼	-100.0%	-2
	Motion - Protective Order	MP	0	▼	-100.0%	-3
	Remand Support	RS	0	▼	-100.0%	-4
	Violation of Protective Order	PV	0	▼	-100.0%	-4
	Total		197	▼	-24.5%	-64
Juvenile	Custody Visitation	CV	103	▼	-8.0%	-9
Juvernie	Misdemeanor	DM	8	▼	-33.3%	-4
	Truancy	TR	8	A	+33.3%	+2
	Foster Care Review	FC	3	▼	-25.0%	-1
	Abuse and Neglect	AN	2	A	+100.0%	+1
	Felony	DF	2	A	-	+2
	Special Immigrant Juvenile Status	SI	2	A	-	+2
	Non-Family Abuse Protective Order	AP	1	▼	-80.0%	-4
	Show Cause	SC	1	▼	-66.7%	-2
	Status	ST	1	A	-	+1
	Temporary Detention Order	TD	1	A	-	+1
	Traffic	Т	1	▼	-93.8%	-15
	Child In Need of Services	CS	0	▼	-100.0%	-2
	Emergency Custody Order	EC	0	▼	-100.0%	-1
	Other	ОТ	0	▼	-100.0%	-1
	Paternity	PT	0	▼	-100.0%	-3
	Remand Custody	RC	0	▼	-100.0%	-5
	Remand Visitation	RV	0	▼	-100.0%	-5
	Total		133	▼	-24.4%	-43
	GRAND TOTAL		330	▼	-24.5%	-107

Category	Summary	Change	% Change	Absolute Change
Adult Criminal	66	A	-36.5%	-38
Child Dependency	5	_		0
Child in Need of Services/Supervision	8	▼		0
Custody and Visitation	103	▼	-10.4%	-12
Delinquency	11	A	-26.7%	-4
Juvenile Miscellaneous	1	A	-	+1
New to Workload Study	2	A	-	+2
Other	38	A	-49.3%	-37
Protective Orders	25	▼	-26.5%	-9
Support	70	▼	+7.7%	+5

^{*} Compared to same time period as previous year

^{**} Case Type Categories are defined in the 2017 Virginia Judicial Workload Assessment

The data reported reflect the case management system. The case types reported may not necessitate judicial involvement.

January 2025 thru April 2025 Filings (Compared to January 2024 thru April 2024)

King WilliamDistrict: 9 FIPS: 101

 Traffic
 1
 ▼
 -93.8%
 -15

 GRAND TOTAL
 330
 ▼
 -24.5%
 -107

^{*} Compared to same time period as previous year

^{**} Case Type Categories are defined in the 2017 Virginia Judicial Workload Assessment

MathewsDistrict: 9 FIPS: 115

January 2025 thru April 2025 Filings (Compared to January 2024 thru April 2024)

2025 Overall GRAND TOTAL Distribution of Caseload Change* Percentage (%) of Caseload 2024 36.1% 2025 -16 60% Adult Adult 60.2% 77 48.1% ▲ +25 -11.1% Juvenile 40% -44.6% **T** -41 63.9% 39.8% 51 Juvenile **GRAND TOTAL** 2025 128 100% -11.1% **T** -16 **GRAND TOTAL** 100% 100% 2024

Filings by Division & Code

Division	Case Type Description	Code	Summary	Change	% Change	Absolute Change
Adult	Misdemeanor	CM	24	A	+60.0%	+9
Aduit	Civil Support	VS	13	A	+62.5%	+5
	Show Cause	SC	12	A	+33.3%	+3
	Other	OT	10	A	+11.1%	+1
	Family Abuse - Protective Order	FP	6	A	+20.0%	+1
	Capias	CA	4	\leftrightarrow		-
	Felony	CF	4	A	+300.0%	+3
	Motion - Protective Order	MP	4	A	+300.0%	+3
	Total		77	A	48.1%	+25
Juvenile	Custody Visitation	CV	36	▼	-43.8%	-28
Juvernie	Traffic	Т	4	\Leftrightarrow		-
	Abuse and Neglect	AN	2	▼	-71.4%	-5
	Foster Care Review	FC	2	A	+100.0%	+1
	Motion - Protective Order	MP	2	A	-	+2
	Status	ST	2	▼	-71.4%	-5
	Initial Foster Care	IF	1	\leftrightarrow		-
	Misdemeanor	DM	1	▼	-50.0%	-1
	Permanency Planning	PH	1	▼	-66.7%	-2
	Felony	DF	0	▼	-100.0%	-1
	Other	OT	0	▼	-100.0%	-1
	Paternity	PT	0	▼	-100.0%	-1
	Total		51	▼	-44.6%	-41
	GRAND TOTAL		128	▼	-11.1%	-16

Summary	Change	% Change	Absolute Change
42	A	+61.5%	+16
6	▼	-50.0%	-6
36	▼	-44.6%	-29
1	▼	-66.7%	-2
2	▼	-71.4%	-5
10	\blacksquare		0
12	A	+100.0%	+6
15	A	+36.4%	+4
4	\leftrightarrow		0
128	▼	-11.1%	-16
	42 6 36 1 2 10 12 15 4	42	42


^{*} Compared to same time period as previous year

^{**} Case Type Categories are defined in the 2017 Virginia Judicial Workload Assessment

Middlesex

January 2025 thru April 2025 Filings (Compared to January 2024 thru April 2024)

District: 9 FIPS: 119



Filings by Division & Code

Division	Case Type Description	Code	Summary	Change	% Change	Absolute Change
Adult	Misdemeanor	CM	28	A	+55.6%	+10
Adult	Civil Support	VS	26	A	+52.9%	+9
	Show Cause	SC	20	A	+100.0%	+10
	Other	OT	16	▼	-30.4%	-7
	Family Abuse - Protective Order	FP	10	A	+25.0%	+2
	Capias	CA	7	A	+75.0%	+3
	Motion - Protective Order	MP	4	A	+300.0%	+3
	Felony	CF	3	▼	-57.1%	-4
	Violation of Protective Order	PV	3	A	+200.0%	+2
	Remand Support	RS	2	A	+100.0%	+1
	Total		119	A	32.2%	+29
Juvenile	Custody Visitation	CV	68	A	+36.0%	+18
Juvernie	Felony	DF	24	A	+2,300.0%	+23
	Traffic	Т	9	A	+350.0%	+7
	Misdemeanor	DM	6	A	+20.0%	+1
	Status	ST	6	A	+100.0%	+3
	Motion - Protective Order	MP	5	A	-	+5
	Remand Custody	RC	5	A	+400.0%	+4
	Remand Visitation	RV	2	\leftrightarrow		-
	Other	OT	1	A	-	+1
	Truancy	TR	1	▼	-66.7%	-2
	Abuse and Neglect	AN	0	▼	-100.0%	-4
	Child In Need of Services	CS	0	▼	-100.0%	-1
	Foster Care Review	FC	0	▼	-100.0%	-4
	Initial Foster Care	IF	0	▼	-100.0%	-4
	Paternity	PT	0	▼	-100.0%	-1
	Show Cause	SC	0	▼	-100.0%	-2
	Temporary Detention Order	TD	0	▼	-100.0%	-1
	Total		127	A	51.2%	+43
	GRAND TOTAL		246	A	41.4%	+72

Summary	Change	0/ Change	Alexal to Glassia
	ciiaiige	% Change	Absolute Change
57	A	+50.0%	+19
0	▼	-100.0%	-12
1	▼	-75.0%	-3
68	▼	+33.3%	+17
30	A	+275.0%	+22
6	A	+100.0%	+3
26	_	-7.1%	-2
19	A	+111.1%	+10
30	A	+57.9%	+11
9	A	+350.0%	+7
246	A	41.4%	+72
	0 1 68 30 6 26 19 30 9	0	0

^{*} Compared to same time period as previous year

^{**} Case Type Categories are defined in the 2017 Virginia Judicial Workload Assessment

The data reported reflect the case management system. The case types reported may not necessitate judicial involvement.

January 2025 thru April 2025 Filings (Compared to January 2024 thru April 2024)


MiddlesexDistrict: 9 FIPS: 119

* Compared to same time period as previous year

New Kent

January 2025 thru April 2025 Filings (Compared to January 2024 thru April 2024)

District: 9 FIPS: 127



Filings by Division & Code

Division	Case Type Description	Code	Summary	Change	% Change	Absolute Change
Adult	Misdemeanor	CM	49	A	+28.9%	+11
Adult	Show Cause	SC	44	A	+7.3%	+3
	Other	OT	34	A	+61.9%	+13
	Family Abuse - Protective Order	FP	27	A	+22.7%	+ [
	Civil Support	VS	24	▼	-11.1%	-3
	Felony	CF	17	A	+13.3%	+2
	Capias	CA	4	A	+300.0%	+3
	Motion - Protective Order	MP	4	A	-	+4
	Non-Family Abuse Protective Order	AP	2	A	+100.0%	+1
	Remand Support	RS	_ 1	▼	-50.0%	-1
	Violation of Protective Order	PV	0	▼	-100.0%	-2
	Total		206	A	21.2%	+36
Juvenile	Custody Visitation	CV	123	A	+1.7%	+2
Juvenne	Misdemeanor	DM	34	A	+21.4%	+6
	Felony	DF	12	A	+33.3%	+3
	Abuse and Neglect	AN	5	A	+66.7%	+2
	Permanency Planning	PH	4	A	+300.0%	+3
	Terminate Parental Rights	TP	4	A	-	+4
	Traffic	T	4	▼	-63.6%	- 7
	Initial Foster Care	IF	3	A	_	+3
	Remand Custody	RC	3	A	_	+3
	Remand Visitation	RV	2	A	-	+2
	Status	ST	2	A	+100.0%	+1
	Child In Need of Services	CS	1	\Leftrightarrow		
	Other	OT	1	A	_	+1
	Paternity	PT	1	_	-85.7%	-(
	Non-Family Abuse Protective Order	AP	Ó	· · · · · · · · · · · · · · · · · · ·	-100.0%	-1
	Relief of Custody	CR	0	<u> </u>	-100.0%	-2
	Show Cause	SC	0	—	-100.0%	-2
	Temporary Detention Order	TD	0	· ▼	-100.0%	-1
	Truancy	TR	0	→	-100.0%	-1
	Total	110	199	A	5.3%	+10
	GRAND TOTAL		405		12.8%	+46

Category	Summary	Change	% Change	Absolute Change
Adult Criminal	80	A	+15.9%	+11
Child Dependency	16	A	+166.7%	+10
Child in Need of Services/Supervision	1	▼	-50.0%	-1
Custody and Visitation	124	▼	-3.1%	-4
Delinquency	46	▼	+17.9%	+7
Juvenile Miscellaneous	2	A	+100.0%	+1
Other	41	A	+70.8%	+17
Protective Orders	33	A	+37.5%	+9
Support	58	A	+5.5%	+3
Traffic	4	▼	-63.6%	-7

^{*} Compared to same time period as previous year

^{**} Case Type Categories are defined in the 2017 Virginia Judicial Workload Assessment

The data reported reflect the case management system. The case types reported may not necessitate judicial involvement.

January 2025 thru April 2025 Filings (Compared to January 2024 thru April 2024)

New KentDistrict: 9 FIPS: 127

GRAND TOTAL 405 ▲ 12.8% +46


* Compared to same time period as previous year

** Case Type Categories are defined in the 2017 Virginia Judicial Workload Assessment

The data reported reflect the case management system. The case types reported may not necessitate judicial involvement.

January 2025 thru April 2025 Filings (Compared to January 2024 thru April 2024)

Williamsburg
District: 9 FIPS: 830



Filings by Division & Code

Division	Case Type Description	Code	Summary	Change	% Change	Absolute Change
Adult	Misdemeanor	CM	186	A	+10.7%	+18
Addit	Other	ОТ	168	A	+32.3%	+41
	Show Cause	SC	160	A	+21.2%	+28
	Felony	CF	83	▼	-1.2%	-1
	Civil Support	VS	74	▼	-14.0%	-12
	Capias	CA	65	▼	+25.0%	+13
	Family Abuse - Protective Order	FP	35	A	+2.9%	+1
	Remand Support	RS	33	A	+106.3%	+17
	Motion - Protective Order	MP	12	A	+33.3%	+3
	Bond Forfeiture	BF	4	A	+300.0%	+3
	Restricted License for Non-Support	SL	2	A	-	+2
	Non-Family Abuse Protective Order	AP	1	▼	-50.0%	-1
	Violation of Protective Order	PV	1	▼	-88.9%	-8
	Total		824	A	14.4%	+104
Juvenile	Custody Visitation	CV	238	▼	-20.4%	-61
Javenne	Misdemeanor	DM	61	A	+41.9%	+18
	Remand Custody	RC	50	A	+61.3%	+19
	Remand Visitation	RV	50	A	+61.3%	+19
	Show Cause	SC	46	A	+43.8%	+14
	Truancy	TR	33	A	+120.0%	+18
	Traffic	T	28	A	+180.0%	+18
	Felony	DF	22	A	+69.2%	+9
	Foster Care Review	FC	15	A	+150.0%	+9
	Abuse and Neglect	AN	9	A	+80.0%	+4
	Status	ST	9	A	-30.8%	-4
	Paternity	PT	8	A	+100.0%	+4
	Special İmmigrant Juvenile Status	SI	8	▼	-11.1%	-1
	Capias	CA	4	A	-	+4
	Initial Foster Care	IF	4	A	-	+4
	Temporary Detention Order	TD	4	▼	-33.3%	-2
	Entrustment	ET	3	A	_	+3
	Motion - Protective Order	MP	3	▼	-62.5%	-5
	Civil Violation	CI	1	· · · · · · · · · · · · · · · · · · ·	-83.3%	-5
	Family Abuse - Protective Order	FP	1	\leftrightarrow	00.070	-
	Permanency Planning	PH	1	▼	-92.9%	-13
	Emergency Custody Order	EC	Ö	· · · · · · · · · · · · · · · · · · ·	-100.0%	-2
	Non-Family Abuse Protective Order	AP	0	· ▼	-100.0%	-5
	Other	OT	0	· ·	-100.0%	-5
	Terminate Parental Rights	TP	0	▼	-100.0%	-15
	Violation of Protective Order	PV	0	· ·	-100.0%	-13
	Voluntary Continuing Services and Supp		0	Ť	-100.0%	-1
	Total	ort Agreen VA	598	<u> </u>	4.0%	+23
	GRAND TOTAL				9.8%	+127
	GKAND I OTAL		1,422	A	9.8%	+12/

^{*} Compared to same time period as previous year

^{**} Case Type Categories are defined in the 2017 Virginia Judicial Workload Assessment

January 2025 thru April 2025 Filings (Compared to January 2024 thru April 2024)

Williamsburg
District: 9 FIPS: 830

Filings by Major Case Category**				
Category	Summary	Change	% Change	Absolute Change
Adult Criminal	472	A	+10.8%	+46
Child Dependency	32	A	-22.0%	-9
Child in Need of Services/Supervision	33	A	+120.0%	+18
Custody and Visitation	246	A	-18.8%	-57
Delinquency	133	A	+49.4%	+44
Juvenile Miscellaneous	9	A	-30.8%	-4
New to Workload Study	9	▼	-40.0%	-6
Other	305	A	+39.9%	+87
Protective Orders	52	▼	-11.9%	-7
Support	103	A	-2.8%	-3
Traffic	28	A	+180.0%	+18
GRAND TOTAL	1,422	A	9.8%	+127


^{*} Compared to same time period as previous year

 $^{^{\}star\star}$ Case Type Categories are defined in the 2017 Virginia Judicial Workload Assessment

January 2025 thru April 2025 Filings (Compared to January 2024 thru April 2024)

York

District: 9 FIPS: 199



Filings by Division & Code

Division	Case Type Description	Code	Summary	Change	% Change	Absolute Change
Adult	Misdemeanor	CM	180	A	+10.4%	+17
Addit	Other	OT	112	A	+33.3%	+28
	Civil Support	VS	95	▼	-24.6%	-3
	Show Cause	SC	88	▼	-29.0%	-36
	Felony	CF	64	▼	-21.0%	-17
	Family Abuse - Protective Order	FP	48	A	+14.3%	+6
	Capias	CA	39	A	-4.9%	-2
	Remand Support	RS	31	A	+93.8%	+15
	Motion - Protective Order	MP	17	A	+41.7%	+ [
	Non-Family Abuse Protective Order	AP	4	▼	-42.9%	-3
	Restricted License for Non-Support	SL	1	\leftrightarrow		
	Total		679	▼	-2.6%	-18
luvenile	Custody Visitation	CV	353	▼	-0.8%	-3
uveille	Misdemeanor	DM	62	▼	-52.7%	-69
	Remand Custody	RC	47	A	+161.1%	+29
	Remand Visitation	RV	44	A	+144.4%	+26
	Traffic	T	41	A	+127.8%	+23
	Felony	DF	24	▼	-55.6%	-30
	Show Cause	SC	15	A	+87.5%	+ 7
	Abuse and Neglect	AN	13	▼	-27.8%	-5
	Permanency Planning	PH	8	▼	-11.1%	-1
	Truancy	TR	8	▼	-11.1%	-1
	Child at Risk	RI	4	A	-	+4
	Family Abuse - Protective Order	FP	4	A	+100.0%	+2
	Mental Commitment	MC	4	A	-	+4
	Civil Violation	CI	3	▼	-25.0%	-1
	Foster Care Review	FC	3	▼	-50.0%	-3
	Non-Family Abuse Protective Order	AP	3	▼	-40.0%	-2
	Paternity	PT	3	A	+50.0%	+1
	Other	OT	2	▼	-80.0%	3-
	Special Immigrant Juvenile Status	SI	2	A	-	+2
	Status	ST	2	A	-60.0%	-3
	Capias	CA	0	▼	-100.0%	-1
	Child In Need of Services	CS	0	▼	-100.0%	-1
	Emergency Custody Order	EC	0	▼	-100.0%	-2
	Initial Foster Care	IF	0	▼	-100.0%	-3
	Qualified Residential Treatment	QR	0	▼	-100.0%	-1
	Temporary Detention Order	TD	0	▼	-100.0%	-2
	Terminate Parental Rights	TP	0	▼	-100.0%	-10
	Voluntary Continuing Services and Support	Agreen VA	0	▼	-100.0%	-1
	Total		645	▼	-7.1%	-49
	GRAND TOTAL		1,324	▼	-4.8%	-67

Category	Summary	Change	% Change	Absolute Change
Adult Criminal	334	▼	-13.9%	-54
Child Dependency	28	A	-41.7%	-20

^{*} Compared to same time period as previous year

^{**} Case Type Categories are defined in the 2017 Virginia Judicial Workload Assessment

January 2025 thru April 2025 Filings (Compared to January 2024 thru April 2024)

District: 9

York

FIPS: 199

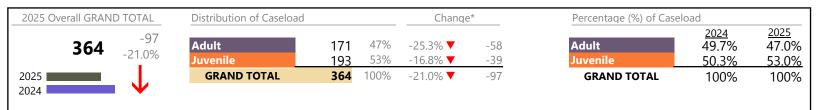
Child in Need of Services/Supervision 12 +9.1% +1 356 **Custody and Visitation** -0.6% -2 97 Delinquency -96 -49.7% 2 Juvenile Miscellaneous -60.0% -3 New to Workload Study 5 +25.0% +1 240 Other +60.0% +90 **Protective Orders** 76 +11.8% 8+ Support 133 -10.1% -15 Traffic 41 \blacktriangle +127.8% +23 1,324 -67 **GRAND TOTAL** -4.8%

5/12/2025 1:02:01PM

^{*} Compared to same time period as previous year

January 2025 thru April 2025 Filings (Compared to January 2024 thru April 2024)

AppomattoxDistrict: 10 FIPS: 011



Filings by Division & Code

Division	Case Type Description	Code	Summary	Change	% Change	Absolute Change
A d 14	Other	ОТ	41	A	+36.7%	+11
Adult	Show Cause	SC	37	_	+85.0%	+17
	Civil Support	VS	28	\leftrightarrow		-
	Misdemeanor	CM	21	▼	-60.4%	-32
	Family Abuse - Protective Order	FP	13	▼	-27.8%	-5
	Felony	CF	12	▼	-81.8%	-54
	Capias	CA	9	A	+80.0%	+4
	Non-Family Abuse Protective Order	AP	5	A	+400.0%	+4
	Motion - Protective Order	MP	3	▼	-50.0%	-3
	Violation of Protective Order	PV	2	A	+100.0%	+1
	Remand Support	RS	0	▼	-100.0%	-1
	Total		171	▼	-25.3%	-58
Juvenile	Custody Visitation	CV	102	▼	-10.5%	-12
Javenne	Truancy	TR	26	▼	-13.3%	-4
	Misdemeanor	DM	18	▼	-48.6%	-17
	Traffic	T	10	A	+100.0%	+5
	Non-Family Abuse Protective Order	AP	8	A	+166.7%	+5
	Foster Care Review	FC	4	▼	-20.0%	-1
	Paternity	PT	4	A	+300.0%	+3
	Permanency Planning	PH	4	\Leftrightarrow		-
	Abuse and Neglect	AN	3	▼	-25.0%	-1
	Child In Need of Services	CS	2	A	+100.0%	+1
	Remand Custody	RC	2	▼	-50.0%	-2
	Remand Visitation	RV	2	▼	-50.0%	-2
	Voluntary Continuing Services and Support	t Agreen VA	2	A	-	+2
	Entrustment	ET	1	A	-	+1
II R S T	Felony	DF	1	▼	-75.0%	-3
	Initial Foster Care	IF	1	▼	-50.0%	-1
	Relief of Custody	CR	1	▼	-75.0%	-3
	Status	ST	1	▼	-88.9%	-8
	Temporary Detention Order	TD	1	\leftrightarrow		-
	Other	OT	0	▼	-100.0%	-1
	Terminate Parental Rights	TP	0	▼	-100.0%	-1
	Total		193	▼	-16.8%	-39
	GRAND TOTAL		364	▼	-21.0%	-97

Category	Summary	Change	% Change	Absolute Change
Adult Criminal	67	A	-51.4%	-71
Child Dependency	16		-20.0%	-4
Child in Need of Services/Supervision	28	A	-9.7%	-3
Custody and Visitation	106	A	-7.8%	-9
Delinquency	19	▼	-51.3%	-20
Juvenile Miscellaneous	1	▼	-88.9%	-8
Other	46	▼	+12.2%	+5
Protective Orders	29	A	+3.6%	+1

^{*} Compared to same time period as previous year

^{**} Case Type Categories are defined in the 2017 Virginia Judicial Workload Assessment

The data reported reflect the case management system. The case types reported may not necessitate judicial involvement.

January 2025 thru April 2025 Filings (Compared to January 2024 thru April 2024)

Appomattox
District: 10 FIPS: 011

Support	42	A	+20.0%	+7
Traffic	10		+100.0%	+5
GRAND TOTAL	364	▼	-21.0%	-97

^{*} Compared to same time period as previous year

 $^{^{\}star\star}$ Case Type Categories are defined in the 2017 Virginia Judicial Workload Assessment

January 2025 thru April 2025 Filings (Compared to January 2024 thru April 2024)

Buckingham District: 10 FIPS: 029

2025 Overall GRAND TOTAL Distribution of Caseload Change* Percentage (%) of Caseload 2025 <u>2024</u> -11 Adult 56% 285 Adult 160 1.9% ▲ +3 53.0% 56.1% -3.7% 44% -10.1% **▼** -14 47.0% 43.9% Juvenile 125 Juvenile 2025 **GRAND TOTAL** 285 100% -3.7% **T** -11 **GRAND TOTAL** 100% 100% 2024

Filings by Division & Code

Division	Case Type Description	Code	Summary	Change	% Change	Absolute Change
Adult	Show Cause	SC	37	A	+85.0%	+17
Addit	Civil Support	VS	30	A	+50.0%	+10
	Misdemeanor	CM	30	▼	-9.1%	-3
	Other	OT	24	▼	-38.5%	-15
	Family Abuse - Protective Order	FP	19	A	+11.8%	+2
	Capias	CA	7		+16.7%	+1
	Felony	CF	7	▼	-63.2%	-12
	Motion - Protective Order	MP	5	A	+150.0%	+3
	Non-Family Abuse Protective Order	AP	1	\leftrightarrow		_
	Total		160	A	1.9%	+3
Juvenile	Custody Visitation	CV	91	A	+3.4%	+3
Javenne	Traffic	T	7	▼	-61.1%	-11
	Truancy	TR	7	A	+40.0%	+2
	Misdemeanor	DM	6	▼	-14.3%	-1
	Abuse and Neglect	AN	4	A	+33.3%	+1
	Permanency Planning	PH	4	A	-	+4
	Child In Need of Services	CS	2	A	-	+2
	Temporary Detention Order	TD	2	\leftrightarrow		-
	Foster Care Review	FC	1	▼	-50.0%	-1
	Initial Foster Care	IF	1	▼	-83.3%	-5
	Felony	DF	0	▼	-100.0%	-1
	Other	OT	0	▼	-100.0%	-1
	Paternity	PT	0	▼	-100.0%	-3
	Show Cause	SC	0	▼	-100.0%	-3
	Total		125	▼	-10.1%	-14
	GRAND TOTAL		285	▼	-3.7%	-11

Category	Summary	Change	% Change	Absolute Change
Adult Criminal	66	A	-8.3%	-6
Child Dependency	10	A	-9.1%	-1
Child in Need of Services/Supervision	9	A	+50.0%	+3
Custody and Visitation	91	_		0
Delinquency	6	▼	-40.0%	-4
Other	26	▼	-38.1%	-16
Protective Orders	25	A	+25.0%	+5
Support	45	A	+73.1%	+19
Traffic	7	▼	-61.1%	-11
GRAND TOTAL	285	▼	-3.7%	-11


^{*} Compared to same time period as previous year

^{**} Case Type Categories are defined in the 2017 Virginia Judicial Workload Assessment

Charlotte

January 2025 thru April 2025 Filings (Compared to January 2024 thru April 2024)

District: 10 FIPS: 037



Filings by Division & Code

Division	Case Type Description	Code	Summary	Change	% Change	Absolute Change
			-		% Change	Absolute Change
Adult	Other	ОТ	24	\leftrightarrow		-
	Misdemeanor	CM	23	<u> </u>	+187.5%	+15
	Civil Support	VS	21	▼	-16.0%	-4
	Family Abuse - Protective Order	FP	18	A	+63.6%	+7
	Show Cause	SC	17	A	+13.3%	+2
	Felony	CF	9	A	+125.0%	+5
	Non-Family Abuse Protective Order	AP	2	\leftrightarrow		_
	Capias	CA	1	▼	-66.7%	-2
	Motion - Protective Order	MP	1	▼	-80.0%	-4
	Violation of Protective Order	PV	1	A	-	+1
	Violation Family Abuse Protective Order	PS	0	▼	-100.0%	-1
	Total		117		19.4%	+19
Juvenile	Custody Visitation	CV	34	▼	-44.3%	-27
Javenne	Misdemeanor	DM	14	A	+27.3%	+3
	Paternity	PT	6	A	+200.0%	+4
	Abuse and Neglect	AN	5	A	+25.0%	+1
	Felony	DF	5	A	+25.0%	+1
	Foster Care Review	FC	5	A	+400.0%	+4
	Remand Custody	RC	5	A	-	+5
	Non-Family Abuse Protective Order	AP	4	A	+100.0%	+2
	Initial Foster Care	IF	3	A	-	+3
	Other	ОТ	3	\leftrightarrow		-
	Traffic	T	3	▼	-25.0%	-1
	Child In Need of Services	CS	2	A	-	+2
	Temporary Detention Order	TD	2	\leftrightarrow		-
	Voluntary Continuing Services and Support	t Agreen VA	1	A	-	+1
	Emergency Custody Order	EC	0	▼	-100.0%	-1
	Permanency Planning	PH	0	▼	-100.0%	-1
	Terminate Parental Rights	TP	0	▼	-100.0%	-2
	Truancy	TR	Ö	▼	-100.0%	-2
	Total		92	▼	-8.0%	-8
	GRAND TOTAL		209	A	5.6%	+11

Category	Summary	Change	% Change	Absolute Change
Adult Criminal	41	A	+36.7%	+11
Child Dependency	14	A	+75.0%	+6
Child in Need of Services/Supervision	2	A		0
Custody and Visitation	40	A	-36.5%	-23
Delinquency	19	A	+26.7%	+4
Other	34	A	+13.3%	+4
Protective Orders	25	A	+25.0%	+5
Support	31	A	+19.2%	+5
Traffic	3	▼	-25.0%	-1
GRAND TOTAL	209	A	5.6%	+11

^{*} Compared to same time period as previous year

^{**} Case Type Categories are defined in the 2017 Virginia Judicial Workload Assessment

The data reported reflect the case management system. The case types reported may not necessitate judicial involvement.

January 2025 thru April 2025 Filings (Compared to January 2024 thru April 2024)

Charlotte
District: 10 FIPS: 037

^{*} Compared to same time period as previous year

January 2025 thru April 2025 Filings (Compared to January 2024 thru April 2024)

CumberlandDistrict: 10 FIPS: 049

2025 Overall GRAND TOTAL Distribution of Caseload Change* Percentage (%) of Caseload 2025 <u>2024</u> +10Adult Adult 36% 186 67 -34.3% **T** -35 58.0% 36.0% 5.7% 64% 60.8% ▲ +45 42.0% 64.0% Juvenile 119 Juvenile 2025 **GRAND TOTAL** 186 100% 5.7% ▲ +10 **GRAND TOTAL** 100% 100% 2024

Filings by Division & Code

Division	Case Type Description	Code	Summary	Change	% Change	Absolute Change
Adult	Civil Support	VS	20	\leftrightarrow		-
Aduit	Show Cause	SC	13	▼	-48.0%	-12
	Other	ОТ	12	A	+20.0%	+2
	Family Abuse - Protective Order	FP	8	▼	-46.7%	-7
	Misdemeanor	CM	7	▼	-53.3%	-8
	Capias	CA	6	▼	-14.3%	-1
	Felony	CF	1	▼	-80.0%	-4
	Motion - Protective Order	MP	0	▼	-100.0%	-3
	Non-Family Abuse Protective Order	AP	0	▼	-100.0%	-1
	Violation of Protective Order	PV	0	▼	-100.0%	-1
	Total		67	▼	-34.3%	-35
Juvenile	Custody Visitation	CV	88	A	+95.6%	+43
Juvernie	Misdemeanor	DM	9	\Leftrightarrow		-
	Child In Need of Services	CS	6	A	+500.0%	+5
	Truancy	TR	4	\Leftrightarrow		-
	Paternity	PT	3	A	+200.0%	+2
	Abuse and Neglect	AN	2	A	+100.0%	+1
	Felony	DF	2	A	-	+2
	Show Cause	SC	2	A	-	+2
	Non-Family Abuse Protective Order	AP	1	A	-	+1
	Status	ST	1	A	-	+1
	Traffic	T	1	▼	-66.7%	-2
	Capias	CA	0	▼	-100.0%	-1
	Family Abuse - Protective Order	FP	0	▼	-100.0%	-2
	Motion - Protective Order	MP	0	▼	-100.0%	-6
	Relief of Custody	CR	0	▼	-100.0%	-1
	Total		119	A	60.8%	+45
	GRAND TOTAL		186	A	5.7%	+10

Category Summary Change Absolute Change Adult Criminal 23 ▼ -43.9% -18 Child Dependency 2 ⊕ 0 Child in Need of Services/Supervision 10 ▲ +100.0% +5 Custody and Visitation 91 ▲ +93.6% +44 Delinquency 13 ▲ +44.4% +4 Juvenile Miscellaneous 1 ▲ - +1 Other 12 ▲ +20.0% +2 Protective Orders 9 ▲ -66.7% -18 Support 24 ▼ -25.0% -8 Traffic 1 ▼ -66.7% -2 Traffic 1 ▼ -66.7% -2					
Child Dependency 2 → 0 Child in Need of Services/Supervision 10 ▲ +100.0% +5 Custody and Visitation 91 ▲ +93.6% +44 Delinquency 13 ▲ +44.4% +4 Juvenile Miscellaneous 1 ▲ - +1 Other 12 ▲ +20.0% +2 Protective Orders 9 ▲ -66.7% -18 Support 24 ▼ -25.0% -8 Traffic 1 ▼ -66.7% -2	Category	Summary	Change	% Change	Absolute Change
Child in Need of Services/Supervision 10 ▲ +100.0% +5 Custody and Visitation 91 ▲ +93.6% +44 Delinquency 13 ▲ +44.4% +4 Juvenile Miscellaneous 1 ▲ - +1 +1 Other 12 ▲ +20.0% +2 Protective Orders 9 ▲ -66.7% -18 Support 24 ▼ -25.0% -8 Traffic 1 ▼ -66.7% -2	Adult Criminal	23	▼	-43.9%	-18
Custody and Visitation 91 ▲ +93.6% +44 Delinquency 13 ▲ +44.4% +4 Juvenile Miscellaneous 1 ▲ - +1 Other 12 ▲ +20.0% +2 Protective Orders 9 ▲ -66.7% -18 Support 24 ▼ -25.0% -8 Traffic 1 ▼ -66.7% -2	Child Dependency	2	\leftrightarrow		0
Delinquency 13 ▲ +44.4% +4 Juvenile Miscellaneous 1 ▲ - +1 Other 12 ▲ +20.0% +2 Protective Orders 9 ▲ -66.7% -18 Support 24 ▼ -25.0% -8 Traffic 1 ▼ -66.7% -2	Child in Need of Services/Supervision	10	A	+100.0%	+5
Juvenile Miscellaneous 1 ▲ - +1 Other 12 ▲ +20.0% +2 Protective Orders 9 ▲ -66.7% -18 Support 24 ▼ -25.0% -8 Traffic 1 ▼ -66.7% -2	Custody and Visitation	91	A	+93.6%	+44
Other 12 ▲ +20.0% +2 Protective Orders 9 ▲ -66.7% -18 Support 24 ▼ -25.0% -8 Traffic 1 ▼ -66.7% -2	Delinquency	13	A	+44.4%	+4
Protective Orders 9 ▲ -66.7% -18 Support 24 ▼ -25.0% -8 Traffic 1 ▼ -66.7% -2	Juvenile Miscellaneous	1	A	-	+1
Support 24 ▼ -25.0% -8 Traffic 1 ▼ -66.7% -2	Other	12	A	+20.0%	+2
Traffic 1 ▼ -66.7% -2	Protective Orders	9	A	-66.7%	-18
	Support	24	▼	-25.0%	-8
GRAND TOTAL 186 ▲ 5.7% +10	Traffic	1	▼	-66.7%	-2
	GRAND TOTAL	186	•	5.7%	+10


^{*} Compared to same time period as previous year

^{**} Case Type Categories are defined in the 2017 Virginia Judicial Workload Assessment

January 2025 thru April 2025 Filings (Compared to January 2024 thru April 2024)

Halifax

District: 10 FIPS: 083



Filings by Division & Code

Division	Case Type Description	Code	Summary	Change	% Change	Absolute Change
Adult	Show Cause	SC	201	A	+279.2%	+148
Adult	Misdemeanor	CM	135	A	+60.7%	+51
	Civil Support	VS	82	A	+7.9%	+6
	Other	ОТ	69	A	+13.1%	+8
	Family Abuse - Protective Order	FP	39	A	+50.0%	+13
	Felony	CF	33	A	+153.8%	+20
	Capias	CA	14	\leftrightarrow		_
	Violation of Protective Order	PV	4	A	+300.0%	+3
	Non-Family Abuse Protective Order	AP	3	A	+200.0%	+2
	Motion - Protective Order	MP	1	\Leftrightarrow		-
	Remand Support	RS	1	A	-	+1
	Restricted License for Non-Support	SL	1	A	-	+1
	Violation Family Abuse Protective Order	PS	1_	▼	-66.7%	-2
	Total		584	A	75.4%	+251
Juvenile	Custody Visitation	CV	156	A	+4.0%	+6
Juvenne	Misdemeanor	DM	28	▼	-41.7%	-20
	Traffic	T	17	A	+41.7%	+5
	Paternity	PT	12	A	+33.3%	+3
	Felony	DF	9	▼	-64.0%	-16
	Status	ST	6	A	-	+6
	Foster Care Review	FC	5	A	+400.0%	+4
	Temporary Detention Order	TD	4	A	+100.0%	+2
	Truancy	TR	4	\leftrightarrow		-
	Abuse and Neglect	AN	2	A	+100.0%	+1
	Motion - Protective Order	MP	2	▼	-50.0%	-2
	Non-Family Abuse Protective Order	AP	2	▼	-33.3%	-1
	Emergency Custody Order	EC	1	▼	-75.0%	-3
	Mental Commitment	MC	1	A	-	+1
	Special Immigrant Juvenile Status	SI	1	A	-	+1
	Voluntary Continuing Services and Support Agre	een VA	1	▼	-66.7%	-2
	Child In Need of Services	CS	0	▼	-100.0%	-3
	Civil Violation	CI	0	▼	-100.0%	-4
	Family Abuse - Protective Order	FP	0	▼	-100.0%	-1
	Initial Foster Care	IF	0	▼	-100.0%	-1
	Permanency Planning	PH	0	▼	-100.0%	-4
	Qualified Residential Treatment	QR	0	▼	-100.0%	-1
	Relief of Custody	CR	0	▼	-100.0%	-2
	Total		251	▼	-11.0%	-31
	GRAND TOTAL		835	A	35.8%	+220

Category	Summary	Change	% Change	Absolute Change
Adult Criminal	249	A	+61.7%	+95
Child Dependency	8	A	-38.5%	-5
Child in Need of Services/Supervision	4	▼	-42.9%	-3
Custody and Visitation	168	A	+5.7%	+9
Delinquency	37	▼	-49.3%	-36

^{*} Compared to same time period as previous year

^{**} Case Type Categories are defined in the 2017 Virginia Judicial Workload Assessment

The data reported reflect the case management system. The case types reported may not necessitate judicial involvement.

January 2025 thru April 2025 Filings (Compared to January 2024 thru April 2024)

District: 10 FIPS: 083

Halifax

Juvenile Miscellaneous	6	A	-	+6
New to Workload Study	1	A	-75.0%	-3
Other	76	A	+13.4%	+9
Protective Orders	47	A	+30.6%	+11
Support	222	A	+146.7%	+132
Traffic	17	A	+41.7%	+5
GRAND TOTAL	835	A	35.8%	+220

5/12/2025 1:02:01PM

^{*} Compared to same time period as previous year

January 2025 thru April 2025 Filings (Compared to January 2024 thru April 2024)

LunenburgDistrict: 10 FIPS: 111



Filings by Division & Code

Division	Case Type Description	Code	Summary	Change	% Change	Absolute Change
			,			
Adult	Show Cause	SC	39		+105.3%	+20
	Civil Support	VS	21	_	-36.4%	-12
	Misdemeanor	CM	16	· ·	-50.0%	-16
	Other	OT	13		-27.8%	-5
	Family Abuse - Protective Order	FP	8	<u> </u>	-46.7%	-7
	Felony	CF	6	· ·	-14.3%	-1
	Capias	CA	5	A	+66.7%	+2
	Violation of Protective Order	PV	3	A	+50.0%	+1
	Motion - Protective Order	MP	2	↔		-
	Protective Order	PC	1	A	-	+1
	Restricted License for Non-Support	SL	1		-	+1
	Total		115		-12.2%	-16
Juvenile	Custody Visitation	CV	61	▼	-6.2%	-4
Javenne	Misdemeanor	DM	31	A	+3.3%	+1
	Abuse and Neglect	AN	10	A	+900.0%	+9
	Truancy	TR	8	A	+100.0%	+4
	Traffic	Т	7	A	+250.0%	+5
	Civil Violation	CI	3	A	+200.0%	+2
	Temporary Detention Order	TD	3	A	+200.0%	+2
	Foster Care Review	FC	2	A	+100.0%	+1
	Paternity	PT	2	\Leftrightarrow		-
	Special Immigrant Juvenile Status	SI	2	A	-	+2
	Capias	CA	1	A	-	+1
	Felony	DF	1	▼	-50.0%	-1
	Relief of Custody	CR	1	A	-	+1
	Child In Need of Services	CS	0	▼	-100.0%	-3
	Entrustment	ET	0	▼	-100.0%	-5
	Permanency Planning	PH	0	▼	-100.0%	-4
	Show Cause	SC	0	▼	-100.0%	-2
	Status	ST	Ö	▼	-100.0%	-3
	Terminate Parental Rights	TP	0	▼	-100.0%	-3
	Voluntary Continuing Services and Suppo	rt Agreen VA	0	▼	-100.0%	-1
	Total		132	A	1.5%	+2
	GRAND TOTAL		247	▼	-5.4%	-14

Category	Summary	Change	% Change	Absolute Change
Adult Criminal	52	A	-11.9%	-7
Child Dependency	13	A	-13.3%	-2
Child in Need of Services/Supervision	8	\leftrightarrow	+14.3%	+1
Custody and Visitation	63	▼	-6.0%	-4
Delinquency	33	A	-2.9%	-1
Juvenile Miscellaneous	0	▼	-100.0%	-3
New to Workload Study	5	A	+400.0%	+4
Other	16	A	-15.8%	-3
Protective Orders	10	▼	-41.2%	-7

^{*} Compared to same time period as previous year

^{**} Case Type Categories are defined in the 2017 Virginia Judicial Workload Assessment

The data reported reflect the case management system. The case types reported may not necessitate judicial involvement.

January 2025 thru April 2025 Filings (Compared to January 2024 thru April 2024)

LunenburgDistrict: 10 FIPS: 111

GRAND TOTAL	247	▼	-5.4%	-14
Traffic	7	A	+250.0%	+5
Support	40	A	+8.1%	+3


^{*} Compared to same time period as previous year

^{**} Case Type Categories are defined in the 2017 Virginia Judicial Workload Assessment

Mecklenburg

January 2025 thru April 2025 Filings (Compared to January 2024 thru April 2024)

District: 10 FIPS: 117



Filings by Division & Code

Division	Case Type Description	Code	C	Change	0/ Classes	Alexandre Charac
			Summary	Change	% Change	Absolute Change
Adult	Show Cause	SC	119	A	+91.9%	+57
7.0.0.10	Civil Support	VS	81	A	+22.7%	+15
	Misdemeanor	CM	60	▼	-21.1%	-16
	Other	OT	53	A	+10.4%	+5
	Family Abuse - Protective Order	FP	23	▼	-37.8%	-14
	Felony	CF	14	▼	-46.2%	-12
	Capias	CA	12	▼	-14.3%	-2
	Remand Support	RS	5	A	+400.0%	+4
	Violation of Protective Order	PV	3	A	+50.0%	+1
	Motion - Protective Order	MP	2	▼	-71.4%	-5
	Non-Family Abuse Protective Order	AP	0	▼	-100.0%	-3
	Protective Order	PC	0	▼	-100.0%	-2
	Violation Family Abuse Protective Order	PS	0	V	-100.0%	-1
	Total		372	A	7.8%	+27
Juvenile	Custody Visitation	CV	179	A	+1.7%	+3
Javenne	Misdemeanor	DM	66	A	+24.5%	+13
	Abuse and Neglect	AN	15	A	+650.0%	+13
	Motion - Protective Order	MP	13	▼	-31.6%	-6
	Paternity	PT	9	▼	-60.9%	-14
	Traffic	T	8	▼	-46.7%	-7
	Foster Care Review	FC	7	A	+250.0%	+5
	Felony	DF	6	\Leftrightarrow		-
	Permanency Planning	PH	6	A	+20.0%	+1
	Remand Custody	RC	6	A	+500.0%	+5
	Remand Visitation	RV	6	A	+500.0%	+5
	Truancy	TR	6	▼	-60.0%	-9
	Child In Need of Services	CS	5	\Leftrightarrow		_
	Terminate Parental Rights	TP	5	A	+66.7%	+2
	Relief of Custody	CR	4	A	+300.0%	+3
	Status	ST	3	▼	-62.5%	-5
	Initial Foster Care	IF	2	V	-33.3%	-1
	Non-Family Abuse Protective Order	AP	2	A	+100.0%	+1
	Civil Violation	CI	0	-	-100.0%	-1
	Emergency Custody Order	EC	Ŏ	▼	-100.0%	-2
	Voluntary Continuing Services and Support	Agreen VA	Ő	▼	-100.0%	-1
	Total		348	A	1.5%	+5
	GRAND TOTAL		720	A	4.7%	+32

Category	Summary	Change	% Change	Absolute Change
Adult Criminal	127	▼	-19.1%	-30
Child Dependency	39	A	+129.4%	+22
Child in Need of Services/Supervision	11	▼	-45.0%	-9
Custody and Visitation	188	▼	-5.5%	-11
Delinquency	72	A	+22.0%	+13
Juvenile Miscellaneous	3	▼	-62.5%	-5
New to Workload Study	0	▼	-100.0%	-1

^{*} Compared to same time period as previous year

^{**} Case Type Categories are defined in the 2017 Virginia Judicial Workload Assessment

The data reported reflect the case management system. The case types reported may not necessitate judicial involvement.

CPSS - JCMS CASELOAD STATISTICS OF THE JUVENILE & DOMESTIC RELATIONS DISTRICT COURTS January 2025 thru April 2025 Filings (Compared to January 2024 thru April 2024)			Meck District: 10	cklenburg 0 FIPS: 117	
Other	70	A	+32.1%	+17	
Protective Orders	40	▼	-40.3%	-27	
Support	162	A	+76.1%	+70	
Traffic	8	▼	-46.7%	-7	

720

4.7%

GRAND TOTAL

The data reported reflect the case management system. The case types reported may not necessitate judicial involvement.

5/12/2025 1:02:01PM


^{*} Compared to same time period as previous year

^{**} Case Type Categories are defined in the 2017 Virginia Judicial Workload Assessment

Prince Edward

January 2025 thru April 2025 Filings (Compared to January 2024 thru April 2024)

District: 10 FIPS: 147



Filings by Division & Code

Division	Case Type Description	Code	Summary	Change	% Change	Absolute Change
Adult	Show Cause	SC	62	A	+169.6%	+39
Aduit	Civil Support	VS	36	▼	-36.8%	-21
	Other	ОТ	34	A	+21.4%	+6
	Misdemeanor	CM	29	A	+31.8%	+7
	Family Abuse - Protective Order	FP	17	▼	-15.0%	-3
	Felony	CF	9	\Leftrightarrow		-
	Capias	CA	6	▼	-40.0%	-4
	Return of Desposit (Bondsman)	RD	1	A	-	+1
	Motion - Protective Order	MP	0	▼	-100.0%	-2
	Protective Order	PC	0	▼	-100.0%	-1
	Total		194	A	12.8%	+22
Juvenile	Custody Visitation	CV	87	▼	-13.0%	-13
Juvernie	Misdemeanor	DM	21	▼	-8.7%	-2
	Traffic	T	16	A	+23.1%	+3
	Felony	DF	6	A	+500.0%	+5
	Truancy	TR	6	A	+100.0%	+3
	Abuse and Neglect	AN	5	A	+400.0%	+4
	Paternity	PT	5	▼	-44.4%	-4
	Child In Need of Services	CS	3	A	+50.0%	+1
	Motion - Protective Order	MP	3	A	+200.0%	+2
	Non-Family Abuse Protective Order	AP	3	A	-	+3
	Temporary Detention Order	TD	3	A	+50.0%	+1
	Capias	CA	1	▼	-66.7%	-2
	Civil Violation	CI	1	\leftrightarrow		-
	Emergency Custody Order	EC	1	\leftrightarrow		-
	Relief of Custody	CR	1	A	-	+1
	Foster Care Review	FC	0	▼	-100.0%	-1
	Show Cause	SC	0	▼	-100.0%	-1
	Total		162		0.0%	0
	GRAND TOTAL		356	A	6.6%	+22

Category	Summary	Change	% Change	Absolute Change
Adult Criminal	72	A	+56.5%	+26
Child Dependency	6	A	+200.0%	+4
Child in Need of Services/Supervision	9	A	+80.0%	+4
Custody and Visitation	92	▼	-15.6%	-17
Delinquency	28			0
New to Workload Study	1	\leftrightarrow		0
Other	39	A	+25.8%	+8
Protective Orders	23			0
Support	70	A	-7.9%	-6
Traffic	16	A	+23.1%	+3
GRAND TOTAL	356	A	6.6%	+22

^{*} Compared to same time period as previous year

^{**} Case Type Categories are defined in the 2017 Virginia Judicial Workload Assessment

The data reported reflect the case management system. The case types reported may not necessitate judicial involvement.

January 2025 thru April 2025 Filings (Compared to January 2024 thru April 2024)

Prince Edward
District: 10 FIPS: 147

^{*} Compared to same time period as previous year

January 2025 thru April 2025 Filings (Compared to January 2024 thru April 2024)

Amelia
District: 11 FIPS: 007

2025 Overall GRAND TOTAL Distribution of Caseload Change* Percentage (%) of Caseload 2025 <u>2024</u> +101 50% Adult 50.4% Adult 184 39.4% ▲ +52 50.0% 365 38.3% Juvenile 50% +49 50.0% 181 37.1% ▲ Juvenile <u>49.6%</u> 2025 **GRAND TOTAL** 365 100% 38.3% ▲ +101 **GRAND TOTAL** 100% 100% 2024

Filings by Division & Code

Division	Case Type Description	Code	Summary	Change	% Change	Absolute Change
Adult	Show Cause	SC	52	A	+300.0%	+39
Addit	Civil Support	VS	36	A	+5.9%	+2
	Misdemeanor	CM	25	▼	-30.6%	-11
	Other	ОТ	23	A	+4.5%	+1
	Capias	CA	18	A	+100.0%	+9
	Family Abuse - Protective Order	FP	12	A	+33.3%	+3
	Felony	CF	10	A	+100.0%	+5
	Non-Family Abuse Protective Order	AP	4	A	+100.0%	+2
	Motion - Protective Order	MP	2	\leftrightarrow		-
	Remand Support	RS	1	A	_	+1
	Restricted License for Non-Support	SL	1	A	-	+1
	Total		184	A	39.4%	+52
Juvenile	Custody Visitation	CV	86	A	+50.9%	+29
Juvernie	Show Cause	SC	66	A	+127.6%	+37
	Misdemeanor	DM	11	A	+57.1%	+4
	Abuse and Neglect	AN	4	A	-	+4
	Felony	DF	3	▼	-40.0%	-2
	Non-Family Abuse Protective Order	AP	3	A	-	+3
	Remand Custody	RC	2	\Leftrightarrow		-
	Truancy	TR	2	▼	-88.9%	-16
	Voluntary Continuing Services and Suppo	rt Agreen VA	2	A	-	+2
	Permanency Planning	PH	1	A	-	+1
	Traffic	Т	1	\Leftrightarrow		-
	Child In Need of Services	CS	0	▼	-100.0%	-1
	Foster Care Review	FC	0	▼	-100.0%	-1
	Initial Foster Care	IF	0	▼	-100.0%	-1
	Paternity	PT	0	▼	-100.0%	-1
	Special İmmigrant Juvenile Status	SI	0	▼	-100.0%	-2
	Status	ST	0	▼	-100.0%	-1
	Temporary Detention Order	TD	0	▼	-100.0%	-2
	Terminate Parental Rights	TP	0	▼	-100.0%	-4
	Total		181	A	37.1%	+49
	GRAND TOTAL		365	A	38.3%	+101

Category	Summary	Change	% Change	Absolute Change
Adult Criminal	75	A	+25.0%	+15
Child Dependency	7	A	+16.7%	+1
Child in Need of Services/Supervision	2	▼	-89.5%	-17
Custody and Visitation	86	▼	+48.3%	+28
Delinquency	80	A	+95.1%	+39
Juvenile Miscellaneous	0	▼	-100.0%	-1
New to Workload Study	0	▼	-100.0%	-2
Other	26	A		0
Protective Orders	21	A	+61.5%	+8
Support	67	A	+81.1%	+30

^{*} Compared to same time period as previous year

^{**} Case Type Categories are defined in the 2017 Virginia Judicial Workload Assessment

The data reported reflect the case management system. The case types reported may not necessitate judicial involvement.

January 2025 thru April 2025 Filings (Compared to January 2024 thru April 2024)

Amelia District: 11 FIPS: 007

Traffic 1 365

GRAND TOTAL

+101 38.3%

* Compared to same time period as previous year

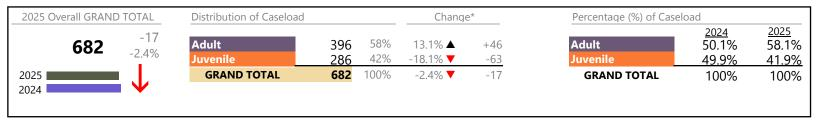
** Case Type Categories are defined in the 2017 Virginia Judicial Workload Assessment

The data reported reflect the case management system. The case types reported may not necessitate judicial involvement.

Dinwiddie

January 2025 thru April 2025 Filings (Compared to January 2024 thru April 2024)

District: 11 FIPS: 053



Filings by Division & Code

Division	Case Type Description	Code	Summary	Change	% Change	Absolute Change
Adult	Show Cause	SC	110	A	+111.5%	+58
Adult	Misdemeanor	CM	75	▼	-3.8%	-3
	Civil Support	VS	71	A	+20.3%	+12
	Other	OT	70	A	+25.0%	+14
	Family Abuse - Protective Order	FP	26	A	+100.0%	+13
	Capias	CA	23	A		-
	Felony	CF	20	▼	-69.7%	-46
	Motion - Protective Order	MP	1	▼	-50.0%	-1
	Non-Family Abuse Protective Order	AP	0	▼	-100.0%	-1
	Total		396	A	13.1%	+46
Juvenile	Custody Visitation	CV	164	▼	-21.5%	-45
Juvernie	Traffic	T	33	A	+50.0%	+11
	Misdemeanor	DM	21	▼	-68.2%	-45
	Show Cause	SC	13	A	+550.0%	+11
	Permanency Planning	PH	12	A	+300.0%	+9
	Foster Care Review	FC	11	A	+10.0%	+1
	Abuse and Neglect	AN	10	▼	-28.6%	-4
	Child In Need of Services	CS	7	A	+600.0%	+6
	Felony	DF	4	\leftrightarrow		-
	Initial Foster Care	IF	4	A	+33.3%	+1
	Temporary Detention Order	TD	2	▼	-33.3%	-1
	Truancy	TR	2	A	+100.0%	+1
	Paternity	PT	1	▼	-66.7%	-2
	Status	ST	1	A	-	+1
	Terminate Parental Rights	TP	1	▼	-75.0%	-3
	Capias	CA	0	▼	-100.0%	-1
	Emergency Custody Order	EC	0	▼	-100.0%	-2
	Relief of Custody	CR	0	▼	-100.0%	-1
	Total		286	▼	-18.1%	-63
	GRAND TOTAL		682	▼	-2.4%	-17

Category	Summary	Change	% Change	Absolute Change
Adult Criminal	169	▼	-14.6%	-29
Child Dependency	38	A	+8.6%	+3
Child in Need of Services/Supervision	9	A	+350.0%	+7
Custody and Visitation	165	▼	-22.2%	-47
Delinquency	38	A	-47.9%	-35
Juvenile Miscellaneous	1	A	-	+1
Other	72	A	+18.0%	+11
Protective Orders	27	▼	+68.8%	+11
Support	130	A	+62.5%	+50
Traffic	33	A	+50.0%	+11
GRAND TOTAL	682	▼	-2.4%	-17

^{*} Compared to same time period as previous year

^{**} Case Type Categories are defined in the 2017 Virginia Judicial Workload Assessment

The data reported reflect the case management system. The case types reported may not necessitate judicial involvement.

DinwiddieDistrict: 11 FIPS: 053

* Compared to same time period as previous year

** Case Type Categories are defined in the 2017 Virginia Judicial Workload Assessment

The data reported reflect the case management system. The case types reported may not necessitate judicial involvement.

January 2025 thru April 2025 Filings (Compared to January 2024 thru April 2024)

Nottoway
District: 11 FIPS: 135

2025 Overall GRAND TOTAL Distribution of Caseload Change* Percentage (%) of Caseload 2025 +45 Adult Adult 53% 53.0% 319 169 10.5% +16 55.8% 16.4% Juvenile 47% 24.0% 🛦 +29 47.0% 150 Juvenile 44.2% **GRAND TOTAL GRAND TOTAL** 2025 319 100% 16.4% ▲ +45 100% 100% 2024

Filings by Division & Code

Division	Case Type Description	Code	Summary	Change	% Change	Absolute Change
Adult	Misdemeanor	CM	35	A	+16.7%	+5
Adult	Show Cause	SC	34	A	-10.5%	-4
	Other	OT	33	A	+50.0%	+11
	Civil Support	VS	21	▼	-19.2%	-5
	Capias	CA	15	A	+7.1%	+1
	Family Abuse - Protective Order	FP	13	A	+62.5%	+5
	Felony	CF	10	A	+150.0%	+6
	Motion - Protective Order	MP	3	▼	-40.0%	-2
	Violation of Protective Order	PV	3	\Leftrightarrow		-
	Protective Order	PC	2	A	+100.0%	+1
	Non-Family Abuse Protective Order	AP	0	▼	-100.0%	-2
	Total		169	A	10.5%	+16
Juvenile	Custody Visitation	CV	77	A	+51.0%	+26
Juvernie	Show Cause	SC	21	A	+133.3%	+12
	Misdemeanor	DM	10	▼	-54.5%	-12
	Truancy	TR	10	\leftrightarrow		-
	Traffic	Т	9	A	+200.0%	+6
	Abuse and Neglect	AN	8	\Leftrightarrow		-
	Felony	DF	5	\leftrightarrow		-
	Status	ST	4	A	-	+4
	Paternity	PT	2	A	-	+2
	Child In Need of Services	CS	1	▼	-50.0%	-1
	Non-Family Abuse Protective Order	AP	1	\Leftrightarrow		-
	Special Immigrant Juvenile Status	SI	1	A	-	+1
	Temporary Detention Order	TD	1	▼	-50.0%	-1
	Motion - Protective Order	MP	0	▼	-100.0%	-5
	Other	ОТ	0	▼	-100.0%	-1
	Voluntary Continuing Services and Suppor	t Agreen VA	0	▼	-100.0%	-2
	Total		150	A	24.0%	+29
	GRAND TOTAL		319	A	16.4%	+45

GRAND TOTAL	319	A	16.4%	+45
Traffic	9	A	+200.0%	+6
Support	42	A		0
Protective Orders	17	▼	-19.0%	-4
Other	34	A	+36.0%	+9
New to Workload Study	1	A	-	+1
Juvenile Miscellaneous	4	A	-	+4
Delinquency	36	A		0
Custody and Visitation	79	A	+54.9%	+28
Child in Need of Services/Supervision	11	▼	-8.3%	-1
Child Dependency	8	▼	-20.0%	-2
Adult Criminal	78	A	+5.4%	+4
Category	Summary	Change	% Change	Absolute Change

^{*} Compared to same time period as previous year

^{**} Case Type Categories are defined in the 2017 Virginia Judicial Workload Assessment

The data reported reflect the case management system. The case types reported may not necessitate judicial involvement.

January 2025 thru April 2025 Filings (Compared to January 2024 thru April 2024)

NottowayDistrict: 11 FIPS: 135


* Compared to same time period as previous year

** Case Type Categories are defined in the 2017 Virginia Judicial Workload Assessment

The data reported reflect the case management system. The case types reported may not necessitate judicial involvement.

PetersburgDistrict: 11 FIPS: 730

January 2025 thru April 2025 Filings (Compared to January 2024 thru April 2024)



Filings by Division & Code

Division	Case Type Description	Code	Summary	Change	% Change	Absolute Change
A d14		CM	235	A	+18.7%	+37
Adult	Civil Support	VS	148	_	+13.8%	+18
	Other	OT	141	<u></u>	-27.7%	-54
	Capias	CA	77	<u>.</u>	+83.3%	+35
	Felony	CF	69	_	+46.8%	+22
	Show Cause	SC	45	<u></u>	-26.2%	-16
	Family Abuse - Protective Order	FP	39	▼	-2.5%	-1
	Bond Forfeiture	BF	4	<u> </u>	+100.0%	+2
	Motion - Protective Order	MP	2	▼	-33.3%	-1
	Non-Family Abuse Protective Order	AP	2	<u>.</u>	-	+2
	Restricted License for Non-Support	SL	1	_	_	+1
	Violation of Protective Order	PV	1	_	-80.0%	-4
	Protective Order	PC	0	<u>▼</u>	-100.0%	-1
	Total		764	A	5.5%	+40
Juvenile	Custody Visitation	CV	231	A	+33.5%	+58
Juvenne	Mental Commitment	MC	46	\leftrightarrow		-
	Misdemeanor	DM	31	▼	-11.4%	-4
	Traffic	Т	18	A	+350.0%	+14
	Felony	DF	16	A	+6.7%	+1
	Abuse and Neglect	AN	12	A	+200.0%	+8
	Paternity	PT	10	A	+233.3%	+7
	Permanency Planning	PH	10	\leftrightarrow		-
	Temporary Detention Order	TD	7	\leftrightarrow		-
	Truancy	TR	7	A	+133.3%	+4
	Foster Care Review	FC	5	A	+400.0%	+4
	Initial Foster Care	IF	5	A	+400.0%	+4
	Emergency Custody Order	EC	3	▼	-40.0%	-2
	Show Cause	SC	3	▼	-66.7%	-6
	Child In Need of Services	CS	2	A	+100.0%	+1
	Non-Family Abuse Protective Order	AP	2	A	+100.0%	+1
	Terminate Parental Rights	TP	2	\leftrightarrow		-
	Capias	CA	_ 1	A	-	+1
	Emancipation	EP	1	\leftrightarrow		_
	Voluntary Continuing Services and Support Agreen	VA	1	▼	-50.0%	-1
	Civil Violation	CI	0	▼	-100.0%	-1
	Other	ОТ	Ő	▼	-100.0%	-1
	Special Immigrant Juvenile Status	SI	Ő	▼	-100.0%	-3
	Status	ST	0	▼	-100.0%	-4
	Total		413	A	24.4%	+81
	GRAND TOTAL		1,177	A	11.5%	+121

Filings by Major Case Category**

Category	Summary	Change	% Change	Absolute Change
Adult Criminal	397	A	+26.0%	+82
Child Dependency	35	A	+75.0%	+15
Child in Need of Services/Supervision	9	A	+125.0%	+5
Custody and Visitation	241	A	+36.9%	+65

^{*} Compared to same time period as previous year

5/12/2025 1:02:01PM

^{**} Case Type Categories are defined in the 2017 Virginia Judicial Workload Assessment

The data reported reflect the case management system. The case types reported may not necessitate judicial involvement.

CPSS - JCMS CASELOAD STATISTICS OF THE JUVENILE & DOMESTIC RELATIONS DISTRICT COURTS January 2025 thru April 2025 Filings (Compared to January 2024 thru April 2024)			etersburg 1 FIPS: 730
Delinquency	51	-13.6%	-8
Juvenile Miscellaneous	1 ▼	-80.0%	-4
New to Workload Study	0	-100.0%	-4
Other	197 ▼	-22.4%	-57
Protective Orders	45 ▲	+2.3%	+1
Support	183 ▲	+7.0%	+12
Traffic	18	+350.0%	+14

GRAND TOTAL

1,177

11.5%

The data reported reflect the case management system. The case types reported may not necessitate judicial involvement.

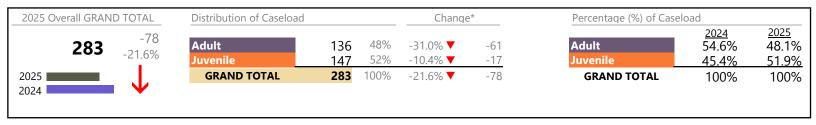
^{*} Compared to same time period as previous year

^{**} Case Type Categories are defined in the 2017 Virginia Judicial Workload Assessment

Powhatan

January 2025 thru April 2025 Filings (Compared to January 2024 thru April 2024)

District: 11 FIPS: 145



Filings by Division & Code

Pat data	Contract Description	C. I.			07.01	
Division	Case Type Description	Code	Summary	Change	% Change	Absolute Change
Adult	Misdemeanor	CM	29	A	+11.5%	+3
Addit	Civil Support	VS	25	▼	-40.5%	-17
	Show Cause	SC	25	▼	-54.5%	-30
	Other	OT	21	▼	-4.5%	-1
	Capias	CA	15	A	+15.4%	+2
	Family Abuse - Protective Order	FP	9	▼	-10.0%	-1
	Felony	CF	7	▼	-53.3%	-8
	Motion - Protective Order	MP	4	A	+33.3%	+1
	Non-Family Abuse Protective Order	AP	1	▼	-66.7%	-2
	Remand Support	RS	0	▼	-100.0%	-8
	Total		136	▼	-31.0%	-61
Juvenile	Custody Visitation	CV	84	▼	-19.2%	-20
Javenne	Misdemeanor	DM	26	A	+100.0%	+13
	Traffic	T	7	\leftrightarrow		-
	Abuse and Neglect	AN	5	A	+400.0%	+4
	Non-Family Abuse Protective Order	AP	5	A	-	+5
	Initial Foster Care	IF	4	A	+300.0%	+3
	Child In Need of Services	CS	3	▼	-50.0%	-3
	Truancy	TR	3	▼	-50.0%	-3
	Paternity	PT	2	A	-	+2
	Permanency Planning	PH	2	\Leftrightarrow		-
	Show Cause	SC	2	▼	-75.0%	-6
	Voluntary Continuing Services and Suppor	t Agreen VA	2	A	+100.0%	+1
	Felony	DF	1	▼	-80.0%	-4
	Other	ОТ	1	\leftrightarrow		-
	Civil Violation	CI	0	▼	-100.0%	-2
	Foster Care Review	FC	0	▼	-100.0%	-1
	Remand Custody	RC	0	▼	-100.0%	-3
	Remand Visitation	RV	0	▼	-100.0%	-3
	Total		147	▼	-10.4%	-17
	GRAND TOTAL		283	▼	-21.6%	-78

Category	Summary	Change	% Change	Absolute Change
Adult Criminal	55	▼	-38.2%	-34
Child Dependency	13	A	+116.7%	+7
Child in Need of Services/Supervision	6	▼	-50.0%	-6
Custody and Visitation	86	A	-17.3%	-18
Delinquency	29	▼	+11.5%	+3
New to Workload Study	0	▼	-100.0%	-2
Other	22	▼	-40.5%	-15
Protective Orders	19	A	+18.8%	+3
Support	46	▼	-25.8%	-16
Traffic	7	\leftrightarrow		0
GRAND TOTAL	283	▼	-21.6%	-78

^{*} Compared to same time period as previous year

^{**} Case Type Categories are defined in the 2017 Virginia Judicial Workload Assessment

The data reported reflect the case management system. The case types reported may not necessitate judicial involvement.


January 2025 thru April 2025 Filings (Compared to January 2024 thru April 2024)

District: 11 FIPS: 145

^{*} Compared to same time period as previous year

Chesterfield
District: 12 FIPS: 041

January 2025 thru April 2025 Filings (Compared to January 2024 thru April 2024)



Filings by Division & Code

Division	Case Type Description	Code	Summary	Change	% Change	Absolute Change
Adult	Civil Support	VS	818	▼	-1.0%	-8
Addit	Show Cause	SC	707	A	+24.9%	+141
	Misdemeanor	CM	653	▼	-1.2%	-8
	Other	OT	390	A	-18.4%	-88
	Family Abuse - Protective Order	FP	279	A	+3.7%	+1(
	Capias	CA	178	A	+9.2%	+15
	Felony	CF	167	▼	-20.5%	-43
	Motion - Protective Order	MP	50	A	+42.9%	+15
	Remand Support	RS	40	▼	-27.3%	-15
	Violation of Protective Order	PV	31	A	+63.2%	+12
	Non-Family Abuse Protective Order	AP	15	A	+36.4%	+4
	Bond Forfeiture	BF	1	A	-	+1
	Restricted License for Non-Support	SL	1		_	+1
	Total		3,330	A	1.1%	+37
Juvenile	Custody Visitation	CV	1,948	▼	-3.1%	-62
dveille	Misdemeanor	DM	472	A	+14.6%	+60
	Traffic	Т	180	A	+14.6%	+23
	Felony	DF	156	A	+9.1%	+13
	Remand Visitation	RV	87	▼	-3.3%	-3
	Remand Custody	RC	85	▼	-8.6%	3-
	Special Immigrant Juvenile Status	SI	59	▼	-7.8%	-5
	Paternity	PT	28	A	+40.0%	+8
	Permanency Planning	PH	28	A	+47.4%	+9
	Status	ST	26	A	-27.8%	-10
	Child In Need of Services	CS	23	A	+76.9%	+10
	Foster Care Review	FC	22	A	+4.8%	+1
	Temporary Detention Order	TD	22	A	+100.0%	+11
	Non-Family Abuse Protective Order	AP	19	A	+26.7%	+4
	Show Cause	SC	11	A	+22.2%	+2
	Truancy	TR	11	A	+10.0%	+1
	Initial Foster Care	IF	9	▼	-10.0%	-1
	Abuse and Neglect	AN	8	▼	-55.6%	-10
	Emergency Custody Order	EC	6	▼	-25.0%	-2
	Family Abuse - Protective Order	FP	6	A	+500.0%	+5
	Relief of Custody	CR	6	A	+200.0%	+4
	Terminate Parental Rights	TP	5	▼	-77.3%	-17
	Voluntary Continuing Services and Suppor	t Agreen VA	4	▼	-20.0%	-1
	Motion - Protective Order	MP	2	\leftrightarrow		-
	Juvenile Support	JS	<u>-</u> 1	A	_	+1
	Civil Violation	CI	Ö	▼	-100.0%	-5
	Total		3,224	A	0.9%	+28
	GRAND TOTAL		6,554		1.0%	+65

Category	Summary	Change	% Change	Absolute Change
Adult Criminal	1,392	A	+0.3%	+4
Child Dependency	82	A	-15.5%	-15

^{*} Compared to same time period as previous year

^{**} Case Type Categories are defined in the 2017 Virginia Judicial Workload Assessment

The data reported reflect the case management system. The case types reported may not necessitate judicial involvement.

CPSS - JCMS CASELOAD STATISTICS OF THE JUVENILE & DOMESTIC RELATIONS DISTRICT COURTS January 2025 thru April 2025 Filings (Compared to January 2024 thru April 2024)

Ches	terfield
District: 12	FIPS: 041

Child in Need of Services/Supervision	35	A	+52.2%	+12
Custody and Visitation	1,976	A	-2.7%	-54
Delinquency	638	A	+13.1%	+74
Juvenile Miscellaneous	26	A	-27.8%	-10
New to Workload Study	59	▼	-14.5%	-10
Other	630	A	-14.3%	-105
Protective Orders	371	A	+11.4%	+38
Support	1,165	A	+10.2%	+108
Traffic	180	A	+14.6%	+23
GRAND TOTAL	6,554	A	1.0%	+65

The data reported reflect the case management system. The case types reported may not necessitate judicial involvement.

^{*} Compared to same time period as previous year

^{**} Case Type Categories are defined in the 2017 Virginia Judicial Workload Assessment

January 2025 thru April 2025 Filings (Compared to January 2024 thru April 2024)

Colonial Heights
District: 12 FIPS: 570

2025 Overall GRAND TOTAL Distribution of Caseload Change* Percentage (%) of Caseload 2025 <u>2024</u> +31 54% Adult 53.7% 456 Adult 245 2.9% ▲ 56.0% 7.3% 46% 12.8% ▲ +24 44.0% Juvenile 211 Juvenile <u>46.3%</u> **GRAND TOTAL** 2025 **GRAND TOTAL** 456 100% 7.3% ▲ +31 100% 100% 2024

Filings by Division & Code

Division	Case Type Description	Code	Summary	Change	% Change	Absolute Change
Adult	Misdemeanor	CM	62	A	+21.6%	+11
Aduit	Civil Support	VS	39	▼	-7.1%	-3
	Other	OT	36	▼	-28.0%	-14
	Show Cause	SC	32	▼	-11.1%	-4
	Capias	CA	23	A	+76.9%	+10
	Family Abuse - Protective Order	FP	23	▼	-8.0%	-2
	Felony	CF	20	A	+11.1%	+2
	Motion - Protective Order	MP	4	A	+33.3%	+1
	Emergency Custody Order	EC	3	A	-	+3
	Non-Family Abuse Protective Order	AP	3	A	-	+3
	Total		245	A	2.9%	+7
Juvenile	Custody Visitation	CV	123	A	+4.2%	+5
Javenne	Misdemeanor	DM	22	A	+29.4%	+5
	Initial Foster Care	IF	8	A	-	+8
	Status	ST	8	▼	-42.9%	-6
	Show Cause	SC	7	A	-	+7
	Traffic	Т	7	▼	-30.0%	-3
	Foster Care Review	FC	4	A	+33.3%	+1
	Non-Family Abuse Protective Order	AP	4	A	-	+4
	Permanency Planning	PH	4	\Leftrightarrow		-
	Remand Custody	RC	4	A	-	+4
	Remand Visitation	RV	4	A	-	+4
	Abuse and Neglect	AN	3	A	-	+3
	Felony	DF	3	\leftrightarrow		-
	Truancy	TR	3	▼	-50.0%	-3
	Emergency Custody Order	EC	2	\leftrightarrow		-
	Relief of Custody	CR	2	A	-	+2
	Temporary Detention Order	TD	2	\leftrightarrow		-
	Paternity	PT	1	A	-	+1
	Terminate Parental Rights	TP	0	▼	-100.0%	-8
	Total		211	A	12.8%	+24
	GRAND TOTAL		456	A	7.3%	+31

Category	Summary	Change	% Change	Absolute Change
Adult Criminal	123	A	+18.3%	+19
Child Dependency	21	A	+40.0%	+6
Child in Need of Services/Supervision	9	A	+50.0%	+3
Custody and Visitation	124	A	+5.1%	+6
Delinquency	26	A	+30.0%	+6
Juvenile Miscellaneous	8	▼	-42.9%	-6
Other	51	A	-5.6%	-3
Protective Orders	34	A	+21.4%	+6
Support	53	A	-5.4%	-3
Traffic	7	▼	-30.0%	-3

^{*} Compared to same time period as previous year

^{**} Case Type Categories are defined in the 2017 Virginia Judicial Workload Assessment

The data reported reflect the case management system. The case types reported may not necessitate judicial involvement.

January 2025 thru April 2025 Filings (Compared to January 2024 thru April 2024)

Colonial Heights
District: 12 FIPS: 570

GRAND TOTAL

456

A

7.3%

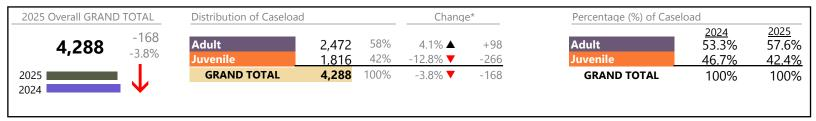
+31

^{*} Compared to same time period as previous year

Richmond

January 2025 thru April 2025 Filings (Compared to January 2024 thru April 2024)

District: 13 FIPS: 760



Filings by Division & Code

Division	Case Type Description	Code	Summary	Change	% Change	Absolute Change
Adult	Misdemeanor	CM	566	A	+19.7%	+93
Aduit	Other	ОТ	556	A	+1.8%	+10
	Show Cause	SC	427	▼	-8.6%	-40
	Civil Support	VS	317	▼	-10.2%	-36
	Capias	CA	239	A	+17.7%	+36
	Family Abuse - Protective Order	FP	190	A	+9.2%	+16
	Felony	CF	157	A	+18.9%	+25
	Motion - Protective Order	MP	10	A	+42.9%	+3
	Non-Family Abuse Protective Order	AP	5	▼	-61.5%	-8
	Violation of Protective Order	PV	3	A	+50.0%	+1
	Restricted License for Non-Support	SL	2	\leftrightarrow		-
	Criminal Support	CS	0	▼	-100.0%	-1
	Remand Support	RS	0	▼	-100.0%	-1
	Total		2,472	A	4.1%	+98
Juvenile	Custody Visitation	CV	1,071	▼	-14.7%	-185
Juvernie	Misdemeanor	DM	139	▼	-25.3%	-47
	Felony	DF	107	▼	-5.3%	-6
	Paternity	PT	83	A	+10.7%	+8
	Permanency Planning	PH	81	A	+17.4%	+12
	Foster Care Review	FC	72	A	+14.3%	+9
	Special Immigrant Juvenile Status	SI	65	A	+44.4%	+20
	Abuse and Neglect	AN	37	▼	-40.3%	-25
	Initial Foster Care	IF	32	A	+39.1%	+9
	Temporary Detention Order	TD	22	▼	-21.4%	-6
	Terminate Parental Rights	TP	20	▼	-13.0%	-3
	Traffic	T	20	▼	-48.7%	-19
	Truancy	TR	18	A	+157.1%	+11
	Show Cause	SC	12	▼	-7.7%	-1
	Mental Commitment	MC	7	▼	-63.2%	-12
	Non-Family Abuse Protective Order	AP	6	A	+20.0%	+1
	Status	ST	6	▼	-57.1%	-8
	Child In Need of Services	CS	5	▼	-50.0%	-5
	Voluntary Continuing Services and Suppor	t Agreen VA	5	▼	-16.7%	-1
	Relief of Custody	CR	3	A	+50.0%	+1
	Family Abuse - Protective Order	FP	2	▼	-33.3%	-1
	Entrustment	ET	1	A	-	+1
	Motion - Protective Order	MP	1	A	-	+1
	Protective Order	PC	1	A	-	+1
	Civil Violation	CI	0	▼	-100.0%	-1
	Emergency Custody Order	EC	0	▼	-100.0%	-2
	Juvenile Support	JS	0	▼	-100.0%	-1
	Other	ОТ	0	▼	-100.0%	-5
	Remand Custody	RC	Ö	▼	-100.0%	-6
	Remand Visitation	RV	0	▼	-100.0%	-6
	Total		1,816	▼	-12.8%	-266
			4,288	▼	-3.8%	-168

^{*} Compared to same time period as previous year

^{**} Case Type Categories are defined in the 2017 Virginia Judicial Workload Assessment

The data reported reflect the case management system. The case types reported may not necessitate judicial involvement.

January 2025 thru April 2025 Filings (Compared to January 2024 thru April 2024)

RichmondDistrict: 13 FIPS: 760

Filings by Major Case Category**				
Category	Summary	Change	% Change	Absolute Change
Adult Criminal	1,066	A	+7.1%	+71
Child Dependency	251	A	+1.2%	+3
Child in Need of Services/Supervision	23	A	+35.3%	+6
Custody and Visitation	1,154	▼	-13.3%	-177
Delinquency	259	A	-17.0%	-53
Juvenile Miscellaneous	6	▼	-62.5%	-10
New to Workload Study	65	▼	+41.3%	+19
Other	585	▼	-4.3%	-26
Protective Orders	214	A	+5.9%	+12
Support	645	▼	+0.9%	+6
Traffic	20	▼	-48.7%	-19
GRAND TOTAL	4,288	▼	-3.8%	-168

^{*} Compared to same time period as previous year

 $^{^{\}star\star}$ Case Type Categories are defined in the 2017 Virginia Judicial Workload Assessment

January 2025 thru April 2025 Filings (Compared to January 2024 thru April 2024)

Henrico
District: 14 FIPS: 087



Filings by Division & Code

Division	Case Type Description	Code	Summary	Change	% Change	Absolute Change
Adult	Show Cause	SC	750	A	+6.8%	+48
Addit	Civil Support	VS	599	▼	-24.5%	-194
	Misdemeanor	CM	476	▼	-9.8%	-52
	Other	ОТ	351	▼	-23.9%	-110
	Capias	CA	286	A	-4.3%	-13
	Family Abuse - Protective Order	FP	209	▼	-3.7%	-8
	Felony	CF	161	▼	-27.8%	-62
	Motion - Protective Order	MP	41	A	+24.2%	+8
	Non-Family Abuse Protective Order	AP	17	A	+183.3%	+11
	Remand Support	RS	11	▼	-66.7%	-22
	Violation of Protective Order	PV	11	▼	-21.4%	-3
	Restricted License for Non-Support	SL	4	▼	-20.0%	-1
	Protective Order	PC	0	▼	-100.0%	-1
	Total		2,916	▼	-12.0%	-399
Juvenile	Custody Visitation	CV	1,618	▼	-29.7%	-682
	Misdemeanor	DM	377	▼	-1.3%	-5
	Felony	DF	156	A	+36.8%	+42
	Traffic	Т	145	▼	-26.4%	-52
	Permanency Planning	PH	58	A	+41.5%	+17
	Abuse and Neglect	AN	50	A	+51.5%	+17
	Show Cause	SC	46	A	+21.1%	+8
	Foster Care Review	FC	44	A	+2.3%	+1
	Special Immigrant Juvenile Status	SI	42	▼	-20.8%	-11
	Paternity	PT	40	▼	-23.1%	-12
	Initial Foster Care	IF	23	▼	-20.7%	-6
	Child In Need of Services	CS	22	▼	-15.4%	-4
	Terminate Parental Rights	TP	18	A	+125.0%	+10
	Temporary Detention Order	TD	14	A	+7.7%	+1
	Non-Family Abuse Protective Order	AP	12	A	+20.0%	+2
	Motion - Protective Order	MP	11	A	-	+11
	Status	ST	11	▼	-38.9%	-7
	Truancy	TR	9	A	-	+9
	Relief of Custody	CR	7	A	+75.0%	+3
	Remand Custody	RC	7	▼	-75.9%	-22
	Remand Visitation	RV	7	▼	-79.4%	-27
	Mental Commitment	MC	4	A	+33.3%	+1
	Voluntary Continuing Services and Suppor	rt Agreen VA	4	A	+33.3%	+1
	Capias	CA	3	▼	-57.1%	-4
	Emergency Custody Order	EC	3	A	+50.0%	+1
	Family Abuse - Protective Order	FP	2	A	+100.0%	+1
	Child at Risk	RI	1	A	-	+1
	Emancipation	EP	11	\leftrightarrow		-
	Other	ОТ	1	▼	-50.0%	-1
	Civil Violation	CI	0		-100.0%	-2
	Total		2,736	▼	-20.6%	-709
	GRAND TOTAL		5,652	▼	-16.4%	-1,108

^{*} Compared to same time period as previous year

^{**} Case Type Categories are defined in the 2017 Virginia Judicial Workload Assessment

January 2025 thru April 2025 Filings (Compared to January 2024 thru April 2024)

Henrico
District: 14 FIPS: 087

Filings by Major Case Category**				
Category	Summary	Change	% Change	Absolute Change
Adult Criminal	1,082	▼	-13.6%	-171
Child Dependency	205	A	+27.3%	+44
Child in Need of Services/Supervision	31	A	+19.2%	+5
Custody and Visitation	1,658	▼	-29.5%	-694
Delinquency	582	▼	+7.6%	+41
Juvenile Miscellaneous	12	▼	-36.8%	-7
New to Workload Study	42	▼	-23.6%	-13
Other	398	▼	-31.0%	-179
Protective Orders	292	A	+9.4%	+25
Support	1,205	A	-8.2%	-107
Traffic	145	▼	-26.4%	-52
GRAND TOTAL	5.652	▼	-16.4%	-1.108

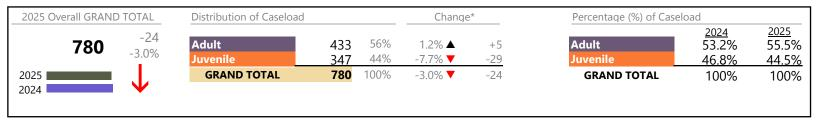
^{*} Compared to same time period as previous year

^{**} Case Type Categories are defined in the 2017 Virginia Judicial Workload Assessment

Caroline

January 2025 thru April 2025 Filings (Compared to January 2024 thru April 2024)

District: 15 FIPS: 033



Filings by Division & Code

Division	Case Type Description	Code	Summary	Change	% Change	Absolute Change
Adult	Misdemeanor	СМ	108	A	+35.0%	+28
Adult	Show Cause	SC	77	▼	-3.8%	-3
	Other	ОТ	73	A	+40.4%	+21
	Civil Support	VS	59	▼	-39.8%	-39
	Felony	CF	42	A	+20.0%	+7
	Family Abuse - Protective Order	FP	33	▼	-26.7%	-12
	Capias	CA	26	A	+18.2%	+4
	Non-Family Abuse Protective Order	AP	7	A	+75.0%	+3
	Remand Support	RS	3	▼	-25.0%	-1
	Restricted License for Non-Support	SL	2	A	+100.0%	+1
	Violation of Protective Order	PV	2	\leftrightarrow		-
	Motion - Protective Order	MP	1	▼	-75.0%	-3
	Violation Family Abuse Protective Order	PS	0	▼	-100.0%	-1
	Total		433	A	1.2%	+5
Juvenile	Custody Visitation	CV	210	▼	-32.9%	-103
Javenne	Misdemeanor	DM	39	A	+254.5%	+28
	Traffic	T	27	A	+170.0%	+17
	Felony	DF	17	A	+325.0%	+13
	Non-Family Abuse Protective Order	AP	12	A	+500.0%	+10
	Truancy	TR	9	A	+80.0%	+4
	Paternity	PT	8	A	+300.0%	+6
	Foster Care Review	FC	4	A	+33.3%	+1
	Remand Custody	RC	4	A	-	+4
	Show Cause	SC	4	▼	-33.3%	-2
	Capias	CA	2	A	+100.0%	+1
	Other	OT	2	A	-	+2
	Remand Visitation	RV	2	A	-	+2
	Temporary Detention Order	TD	2	\Leftrightarrow		-
	Abuse and Neglect	AN	1	A	-	+1
	Child In Need of Services	CS	1	▼	-87.5%	-7
	Emergency Custody Order	EC	1	▼	-50.0%	-1
	Status	ST	1	▼	-66.7%	-2
	Voluntary Continuing Services and Support A	green VA	1	A	-	+1
	Civil Violation	CI	0	▼	-100.0%	-2
	Special Immigrant Juvenile Status	SI	0	▼	-100.0%	-2
	Total		347	▼	-7.7%	-29
	GRAND TOTAL		780	▼	-3.0%	-24

Category	Summary	Change	% Change	Absolute Change
	,	3-		3.
Adult Criminal	183	▼	+14.4%	+23
Child Dependency	6	A	+100.0%	+3
Child in Need of Services/Supervision	10	▼	-37.5%	-6
Custody and Visitation	218	A	-30.8%	-97
Delinquency	62	A	+226.3%	+43
Juvenile Miscellaneous	1	▼	-66.7%	-2
New to Workload Study	0	▼	-100.0%	-4

^{*} Compared to same time period as previous year

^{**} Case Type Categories are defined in the 2017 Virginia Judicial Workload Assessment

The data reported reflect the case management system. The case types reported may not necessitate judicial involvement.

CPSS - JCMS (CASELOAD STA	ATISTICS OF THE	JUVENILE & [DOMESTIC RELA	ATIONS DISTRICT	COURTS
---------------	--------------	-----------------	--------------	---------------	-----------------	--------

January 2025 thru April 2025 Filings (Compared to January 2024 thru April 2024)

Caroline
District: 15 FIPS: 033


Other	87	A	+45.0%	+27
Protective Orders	53	A	-3.6%	-2
Support	133	A	-16.4%	-26
Traffic	27	A	+170.0%	+17
GRAND TOTAL	780	▼	-3.0%	-24

^{*} Compared to same time period as previous year

^{**} Case Type Categories are defined in the 2017 Virginia Judicial Workload Assessment

January 2025 thru April 2025 Filings (Compared to January 2024 thru April 2024)

Essex District: 15 FIPS: 057



Filings by Division & Code

Division	Case Type Description	Code	Summary	Change	% Change	Absolute Change
Adult	Misdemeanor	CM	38	▼	-11.6%	-5
Addit	Show Cause	SC	36	A	+24.1%	+7
	Other	OT	28	A	+3.7%	+1
	Civil Support	VS	23	▼	-4.2%	-1
	Felony	CF	13	A	+18.2%	+2
	Family Abuse - Protective Order	FP	8	A	+100.0%	+4
	Capias	CA	7	A	+250.0%	+5
	Motion - Protective Order	MP	1	▼	-66.7%	-2
	Non-Family Abuse Protective Order	AP	0		-100.0%	-1
	Total		154	A	6.9%	+10
Juvenile	Custody Visitation	CV	47	A	+62.1%	+18
Juvenne	Traffic	T	18	A	+200.0%	+12
	Misdemeanor	DM	8	▼	-46.7%	-7
	Status	ST	5	A	+400.0%	+4
	Paternity	PT	2	A	+100.0%	+1
	Felony	DF	1	▼	-75.0%	-3
	Foster Care Review	FC	1	\leftrightarrow		-
	Non-Family Abuse Protective Order	AP	1	A	-	+1
	Permanency Planning	PH	1	\Leftrightarrow		-
	Show Cause	SC	1	▼	-94.1%	-16
	Truancy	TR	1	A	-	+1
	Abuse and Neglect	AN	0	▼	-100.0%	-1
	Child In Need of Services	CS	0	▼	-100.0%	-1
	Mental Commitment	MC	0	▼	-100.0%	-1
	Total		86	A	10.3%	+8
	GRAND TOTAL		240	A	8.1%	+18

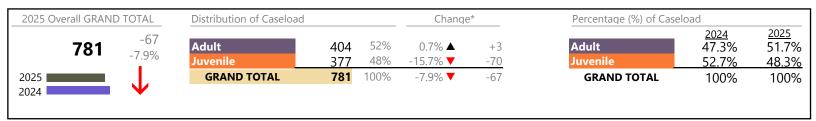
Adult Criminal 85 ▲ +7.6% +6 Child Dependency 2 ▼ -33.3% -1 Child in Need of Services/Supervision 1 ▲ 0 Custody and Visitation 49 ▲ +63.3% +19 Delinquency 10 ▼ -72.2% -26 Juvenile Miscellaneous 5 ▲ +400.0% +4 Other 28 ▼ 0 Protective Orders 10 ▲ +25.0% +2 Support 32 ▲ +6.7% +2 Traffic 18 ▲ +200.0% +12					
Child Dependency 2 ▼ -33.3% -1 Child in Need of Services/Supervision 1 △ 0 Custody and Visitation 49 △ +63.3% +19 Delinquency 10 ▼ -72.2% -26 Juvenile Miscellaneous 5 △ +400.0% +4 Other 28 ▼ 0 Protective Orders 10 △ +25.0% +2 Support 32 △ +6.7% +2 Traffic 18 △ +200.0% +12	Category	Summary	Change	% Change	Absolute Change
Child in Need of Services/Supervision 1 ▲ 0 Custody and Visitation 49 ▲ +63.3% +19 Delinquency 10 ▼ -72.2% -26 Juvenile Miscellaneous 5 ▲ +400.0% +4 Other 28 ▼ 0 Protective Orders 10 ▲ +25.0% +2 Support 32 ▲ +6.7% +2 Traffic 18 ▲ +200.0% +12	Adult Criminal	85	A	+7.6%	+6
Custody and Visitation 49 ▲ +63.3% +19 Delinquency 10 ▼ -72.2% -26 Juvenile Miscellaneous 5 ▲ +400.0% +4 Other 28 ▼ 0 Protective Orders 10 ▲ +25.0% +2 Support 32 ▲ +6.7% +2 Traffic 18 ▲ +200.0% +12	Child Dependency	2	▼	-33.3%	-1
Delinquency 10 ▼ -72.2% -26 Juvenile Miscellaneous 5 ▲ +400.0% +4 Other 28 ▼ 0 Protective Orders 10 ▲ +25.0% +2 Support 32 ▲ +6.7% +2 Traffic 18 ▲ +200.0% +12	Child in Need of Services/Supervision	1	A		0
Juvenile Miscellaneous 5 ▲ +400.0% +4 Other 28 ▼ 0 Protective Orders 10 ▲ +25.0% +2 Support 32 ▲ +6.7% +2 Traffic 18 ▲ +200.0% +12	Custody and Visitation	49	A	+63.3%	+19
Other 28 ▼ 0 Protective Orders 10 ▲ +25.0% +2 Support 32 ▲ +6.7% +2 Traffic 18 ▲ +200.0% +12	Delinquency	10	▼	-72.2%	-26
Protective Orders 10 ▲ +25.0% +2 Support 32 ▲ +6.7% +2 Traffic 18 ▲ +200.0% +12	Juvenile Miscellaneous	5	A	+400.0%	+4
Support 32 ▲ +6.7% +2 Traffic 18 ▲ +200.0% +12	Other	28	\blacksquare		0
Traffic 18 ▲ +200.0% +12	Protective Orders	10	A	+25.0%	+2
	Support	32	A	+6.7%	+2
GRAND TOTAL 240 ▲ 8.1% +18	Traffic	18	A	+200.0%	+12
	GRAND TOTAL	240	A	8.1%	+18

^{*} Compared to same time period as previous year

^{**} Case Type Categories are defined in the 2017 Virginia Judicial Workload Assessment

January 2025 thru April 2025 Filings (Compared to January 2024 thru April 2024)

Fredericksburg
District: 15 FIPS: 630



Filings by Division & Code

Division	Case Type Description	Code	Summary	Change	% Change	Absolute Change
Adult	Misdemeanor	CM	81	▼	-28.3%	-32
Addit	Show Cause	SC	71	A	+69.0%	+29
Adult	Civil Support	VS	68	A	+9.7%	+6
	Other	OT	64	▼	-14.7%	-11
	Family Abuse - Protective Order	FP	42	A	+31.3%	+10
	Felony	CF	32	▼	-28.9%	-13
	Capias	CA	29	A	+70.6%	+12
	Violation of Protective Order	PV	8	A	+100.0%	+4
	Motion - Protective Order	MP	5	A	+66.7%	+2
	Non-Family Abuse Protective Order	AP	2	•	-50.0%	-2
	Protective Order	PC	1	A	-	+1
	Restricted License for Non-Support	SL	1	<u> </u>	100.00/	+1
	Remand Support	RS	0	<u> </u>	-100.0%	-4
	Total		404		0.7%	+3
luvenile	Custody Visitation	CV	218	▼	-7.6%	-18
Javenne	Misdemeanor	DM	38	▼	-42.4%	-28
Juvenile	Felony	DF	16	▼	-27.3%	-6
	Initial Foster Care	IF	15	\leftrightarrow		-
	Permanency Planning	PH	13	A	+160.0%	+8
	Terminate Parental Rights	TP	13	A	+550.0%	+11
	Mental Commitment	MC	9	▼	-25.0%	-3
	Foster Care Review	FC	8		-57.9%	-11
	Abuse and Neglect	AN	7	▼	-50.0%	-7
	Paternity	PT	6	\leftrightarrow		-
	Special Immigrant Juvenile Status	SI	5	A	-	+5
	Civil Violation	CI	4	A	+33.3%	+1
	Entrustment	ET	4		+300.0%	+3
	Status	ST	3		-40.0%	
	Traffic	T TR	3	•	-87.0% +50.0%	-20
	Truancy Child In Need of Services	CS	3 2	•	+50.0%	+1
		EC		∀	-60.0%	-3
	Emergency Custody Order Show Cause	SC	2 2	→		+2
	Temporary Detention Order	TD	2	\leftrightarrow	_	T _
	Capias	CA	1	\leftrightarrow		
	Emancipation	EP	1	A	_	+1
	Motion - Protective Order	MP	1		_	+1
	Voluntary Continuing Services and Suppo		1	_	_	+1
	Non-Family Abuse Protective Order	AP	0	<u>−</u> ▼	-100.0%	-1
	Relief of Custody	CR	0	<u>,</u>	-100.0%	-3
	Remand Custody	RC	ő	*	-100.0%	-1
	Remand Visitation	RV	0	▼	-100.0%	-1
	Total		377	▼	-15.7%	-70
	GRAND TOTAL		781	▼	-7.9%	-67

^{*} Compared to same time period as previous year

^{**} Case Type Categories are defined in the 2017 Virginia Judicial Workload Assessment

January 2025 thru April 2025 Filings (Compared to January 2024 thru April 2024)

Fredericksburg
District: 15 FIPS: 630

Filings by Major Case Category**				
Category	Summary	Change	% Change	Absolute Change
Adult Criminal	197	A	-5.7%	-12
Child Dependency	61	A	+3.4%	+2
Child in Need of Services/Supervision	5	▼	-28.6%	-2
Custody and Visitation	224	▼	-7.4%	-18
Delinquency	57	A	-36.0%	-32
Juvenile Miscellaneous	4	A	-20.0%	-1
New to Workload Study	9	A	+200.0%	+6
Other	77	▼	-20.6%	-20
Protective Orders	50	A	+25.0%	+10
Support	94	A	+27.0%	+20
Traffic	3	▼	-87.0%	-20
GRAND TOTAL	781	•	-7.9%	-67


^{*} Compared to same time period as previous year

^{**} Case Type Categories are defined in the 2017 Virginia Judicial Workload Assessment

Hanover

January 2025 thru April 2025 Filings (Compared to January 2024 thru April 2024)

District: 15 FIPS: 085



Filings by Division & Code

Division	Case Type Description	Code	Summary	Change	% Change	Absolute Change
Adult	Misdemeanor	CM	173	A	+94.4%	+84
Addit	Civil Support	VS	171	A	+18.8%	+27
	Show Cause	SC	168	A	+69.7%	+69
	Other	OT	110	▼	+12.2%	+12
	Felony	CF	90	A	+143.2%	+53
	Family Abuse - Protective Order	FP	77	A	+37.5%	+21
	Capias	CA	32	A	+6.7%	+2
	Violation of Protective Order	PV	14	A	+250.0%	+10
	Motion - Protective Order	MP	13	A	+333.3%	+10
	Remand Support	RS	11	A	-	+11
	Non-Family Abuse Protective Order	AP	10	\Leftrightarrow		-
	Protective Order	PC	2	A	-	+2
	Restricted License for Non-Support	SL	1	A	-	+1
	Violation Family Abuse Protective Order	PS	0	▼	-100.0%	-1
	Total		872	A	52.7%	+301
Juvenile	Custody Visitation	CV	472	A	+3.5%	+16
Javenne	Misdemeanor	DM	107	A	+75.4%	+46
	Traffic	T	40	▼	-27.3%	-15
	Felony	DF	35	A	+94.4%	+17
	Remand Custody	RC	25	A	-	+25
	Remand Visitation	RV	21	A	-	+21
	Permanency Planning	PH	16	A	+45.5%	+5
	Abuse and Neglect	AN	11	A	+1,000.0%	+10
	Show Cause	SC	9	A	-10.0%	-1
	Paternity	PT	8	A	+60.0%	+3
	Foster Care Review	FC	7	▼	-68.2%	-15
	Non-Family Abuse Protective Order	AP	7	▼	-22.2%	-2
	Status	ST	6	A	+200.0%	+4
	Truancy	TR	4	A	+300.0%	+3
	Entrustment	ET	3	A	-	+3
	Voluntary Continuing Services and Suppor	t Agreen VA	3	▼	-50.0%	-3
	Child In Need of Services	CS	2	▼	-50.0%	-2
	Other	OT	2	\leftrightarrow		-
	Terminate Parental Rights	TP	2	\leftrightarrow		-
	Child at Risk	RI	1	A	-	+1
	Initial Foster Care	IF	11	▼	-85.7%	-6
	Mental Commitment	MC	1	A	-	+1
	Temporary Detention Order	TD	1	\Leftrightarrow		-
	Capias	CA	0	▼	-100.0%	-3
	Emancipation	EP	0	▼	-100.0%	-1
	Family Abuse - Protective Order	FP	0	▼	-100.0%	-2
	Motion - Protective Order	MP	0	▼	-100.0%	-1
	Relief of Custody	CR	0	▼	-100.0%	-1
	Special Immigrant Juvenile Status	SI	0	▼	-100.0%	-1
	Total		784	A	15.0%	+102
	GRAND TOTAL		1,656	A	32.2%	+403

5/12/2025 1:02:01PM

^{*} Compared to same time period as previous year

^{**} Case Type Categories are defined in the 2017 Virginia Judicial Workload Assessment

January 2025 thru April 2025 Filings (Compared to January 2024 thru April 2024)

Hanover
District: 15 FIPS: 085


Filings by Major Case Category**				
Category	Summary	Change	% Change	Absolute Change
Adult Criminal	390	A	+110.8%	+205
Child Dependency	44	A	-12.0%	-6
Child in Need of Services/Supervision	8	A	+60.0%	+3
Custody and Visitation	480	A	+4.1%	+19
Delinquency	149	A	+62.0%	+57
Juvenile Miscellaneous	6	A	+100.0%	+3
New to Workload Study	0	▼	-100.0%	-1
Other	171	A	+69.3%	+70
Protective Orders	107	A	+32.1%	+26
Support	261	A	+19.2%	+42
Traffic	40	▼	-27.3%	-15
GRAND TOTAL	1,656	A	32.2%	+403

^{*} Compared to same time period as previous year

^{**} Case Type Categories are defined in the 2017 Virginia Judicial Workload Assessment

January 2025 thru April 2025 Filings (Compared to January 2024 thru April 2024)

King GeorgeDistrict: 15 FIPS: 099



Filings by Division & Code

Division	Case Type Description	Code	Summary	Change	% Change	Absolute Change
Adult	Misdemeanor	CM	44	\Leftrightarrow		-
Adult	Civil Support	VS	35	▼	-22.2%	-10
	Other	ОТ	32	▼	-11.1%	-4
	Show Cause	SC	32	▼	-36.0%	-18
	Family Abuse - Protective Order	FP	27	A	+28.6%	+6
	Felony	CF	16	▼	-46.7%	-14
	Capias	CA	15	A	+200.0%	+10
	Motion - Protective Order	MP	3	▼	-50.0%	-3
	Remand Support	RS	3	\leftrightarrow		-
	Restricted License for Non-Support	SL	2	A	-	+2
	Violation of Protective Order	PV	2	A	-	+2
	Non-Family Abuse Protective Order	AP	1	\leftrightarrow		-
	Total		212	▼	-12.0%	-29
Juvenile	Custody Visitation	CV	161	▼	-2.4%	-4
Juvernie	Misdemeanor	DM	63	A	+31.3%	+15
	Traffic	T	18	▼	-10.0%	-2
	Abuse and Neglect	AN	9	\leftrightarrow		-
	Child In Need of Services	CS	8	A	+300.0%	+6
	Civil Violation	CI	7	A	+75.0%	+3
	Paternity	PT	6	A	+500.0%	+5
	Voluntary Continuing Services and Support Agr	reen VA	5	A	+150.0%	+3
	Felony	DF	4	▼	-50.0%	-4
	Truancy	TR	4	▼	-55.6%	-5
	Permanency Planning	PH	3	▼	-40.0%	-2
	Remand Custody	RC	3	\leftrightarrow		-
	Remand Visitation	RV	3	\leftrightarrow		-
	Non-Family Abuse Protective Order	AP	2	A	-	+2
	Foster Care Review	FC	1	▼	-50.0%	-1
	Motion - Protective Order	MP	1	A	-	+1
	Other	ОТ	1	A	_	+1
	Relief of Custody	CR	1	A	-	+1
	Show Cause	SC	1	A	-	+1
	Terminate Parental Rights	TP	1	\Leftrightarrow		-
	Capias	CA	0	▼	-100.0%	-1
	Initial Foster Care	IF	Ö	▼	-100.0%	-2
	Special Immigrant Juvenile Status	SI	0	▼	-100.0%	-1
	Status	ST	0	▼	-100.0%	-5
	Total		302	A	3.8%	+11
	GRAND TOTAL		514	▼	-3.4%	-18

Category	Summary	Change	% Change	Absolute Change
Adult Criminal	101	A	-15.1%	-18
Child Dependency	20	A	-4.8%	-1
Child in Need of Services/Supervision	12	A	+9.1%	+1
Custody and Visitation	167	A	+0.6%	+1
Delinquency	68	A	+19.3%	+11

^{*} Compared to same time period as previous year

^{**} Case Type Categories are defined in the 2017 Virginia Judicial Workload Assessment

The data reported reflect the case management system. The case types reported may not necessitate judicial involvement.

January 2025 thru April 2025 Filings (Compared to January 2024 thru April 2024)

King GeorgeDistrict: 15 FIPS: 099

Juvenile Miscellaneous	0	▼	-100.0%	-5
New to Workload Study	7	▼	+40.0%	+2
Other	42	A	-6.7%	-3
Protective Orders	34	A	+21.4%	+6
Support	45	A	-18.2%	-10
Traffic	18	▼	-10.0%	-2
GRAND TOTAL	514	▼	-3.4%	-18


^{*} Compared to same time period as previous year

 $^{^{\}star\star}$ Case Type Categories are defined in the 2017 Virginia Judicial Workload Assessment

Lancaster

January 2025 thru April 2025 Filings (Compared to January 2024 thru April 2024)

District: 15 FIPS: 103



Filings by Division & Code

Division	Case Type Description	Code	Summary	Change	% Change	Absolute Change
Adult	Misdemeanor	CM	27	A	+58.8%	+10
Addit	Show Cause	SC	25	A	+19.0%	+4
	Other	OT	19	▼	-9.5%	-2
	Civil Support	VS	9	▼	-60.9%	-14
	Family Abuse - Protective Order	FP	8	A	+60.0%	+3
	Felony	CF	7	A	+16.7%	+1
	Capias	CA	3	▼	-57.1%	-4
	Motion - Protective Order	MP	2	A	+100.0%	+1
	Non-Family Abuse Protective Order	AP	0	▼	-100.0%	-3
	Total		100	▼	-3.8%	-4
Juvenile	Custody Visitation	CV	26	▼	-31.6%	-12
Juvernie	Misdemeanor	DM	11	A	+57.1%	+4
	Abuse and Neglect	AN	9	A	-	+9
	Foster Care Review	FC	4	A	+300.0%	+3
	Felony	DF	2	A	+100.0%	+1
	Child In Need of Services	CS	1	▼	-80.0%	-4
	Initial Foster Care	IF	1	A	-	+1
	Paternity	PT	1	\Leftrightarrow		-
	Show Cause	SC	1			-
	Traffic	T	1	▼	-50.0%	-1
	Truancy	TR	1	▼	-90.9%	-10
	Non-Family Abuse Protective Order	AP	0	▼	-100.0%	-1
	Terminate Parental Rights	TP	0	▼	-100.0%	-1
	Total		58	▼	-15.9%	-11
	GRAND TOTAL		158	▼	-8.7%	-15

Category	Summary	Change	% Change	Absolute Change
				Absolute Change
Adult Criminal	50	A	+13.6%	+6
Child Dependency	14	A	+600.0%	+12
Child in Need of Services/Supervision	2	▼	-88.2%	-15
Custody and Visitation	27	▼	-30.8%	-12
Delinquency	14	A	+75.0%	+6
Other	19	▼	-9.5%	-2
Protective Orders	10	\blacksquare		0
Support	21	A	-30.0%	-9
Traffic	1	▼	-50.0%	-1
GRAND TOTAL	158	▼	-8.7%	-15

^{*} Compared to same time period as previous year

^{**} Case Type Categories are defined in the 2017 Virginia Judicial Workload Assessment

January 2025 thru April 2025 Filings (Compared to January 2024 thru April 2024)

Northumberland
District: 15 FIPS: 133

2025 Overall GRAND TOTAL Distribution of Caseload Change* Percentage (%) of Caseload 2025 <u>2024</u> Adult Adult 67% 67.1% 110 0.9% 🔺 +1 58.6% -11.8% Juvenile 33% -29.9% **▼** -23 32.9% 54 Juvenile 41.4% **GRAND TOTAL GRAND TOTAL** 2025 164 100% -11.8% **▼** -22 100% 100% 2024

Filings by Division & Code

Division	Case Type Description	Code	Summary	Change	% Change	Absolute Change
Adult	Violation of Protective Order	PV	21	A	+2,000.0%	+20
Adult	Other	ОТ	19	A	+5.6%	+1
	Misdemeanor	CM	18	▼	-47.1%	-16
	Show Cause	SC	18	A	+28.6%	+4
	Civil Support	VS	12	▼	-42.9%	-9
	Family Abuse - Protective Order	FP	10	A	+25.0%	+2
	Felony	CF	8	A	+100.0%	+4
	Capias	CA	2	▼	-71.4%	-5
	Non-Family Abuse Protective Order	AP	2	A	+100.0%	+1
	Motion - Protective Order	MP	0	▼	-100.0%	-1
	Total		110	A	0.9%	+1
Juvenile	Custody Visitation	CV	30	▼	-38.8%	-19
Juvernie	Misdemeanor	DM	10	A	+66.7%	+4
	Felony	DF	3	A	+200.0%	+2
	Foster Care Review	FC	3	A	+50.0%	+1
	Traffic	Т	3	▼	-40.0%	-2
	Child In Need of Services	CS	2	\leftrightarrow		-
	Truancy	TR	2	▼	-81.8%	-9
	Emergency Custody Order	EC	1	A	-	+1
	Non-Family Abuse Protective Order	AP	0		-100.0%	-1
	Total		54	▼	-29.9%	-23
	GRAND TOTAL			▼	-11.8%	-22


Category	Summary	Change	% Change	Absolute Change
Adult Criminal	59	A	+7.3%	+4
Child Dependency	3	A	+50.0%	+1
Child in Need of Services/Supervision	4	▼	-69.2%	-9
Custody and Visitation	30	▼	-38.8%	-19
Delinquency	13	A	+85.7%	+6
Other	20	A	+11.1%	+2
Protective Orders	12	▼	+9.1%	+1
Support	20	A	-23.1%	-6
Traffic	3	▼	-40.0%	-2
GRAND TOTAL	164	▼	-11.8%	-22

^{*} Compared to same time period as previous year

^{**} Case Type Categories are defined in the 2017 Virginia Judicial Workload Assessment

January 2025 thru April 2025 Filings (Compared to January 2024 thru April 2024)

Richmond County
District: 15 FIPS: 159



Filings by Division & Code

Division	Case Type Description	Code	Summary	Change	% Change	Absolute Change
Adult	Misdemeanor	CM	24	A	+50.0%	+8
Adult	Show Cause	SC	14	A	+55.6%	+5
	Other	OT	13	A	+18.2%	+2
	Civil Support	VS	11	A	+83.3%	+5
	Capias	CA	5	\leftrightarrow		-
	Felony	CF	4	A	+33.3%	+1
	Family Abuse - Protective Order	FP	3	▼	-50.0%	-3
	Non-Family Abuse Protective Order	AP	0	▼	-100.0%	-1
	Restricted License for Non-Support	SL	0	▼	-100.0%	-1
	Total		74	A	27.6%	+16
Juvenile	Custody Visitation	CV	18	A	+38.5%	+5
Juvenne	Misdemeanor	DM	3	▼	-66.7%	-6
	Paternity	PT	2	A	-	+2
	Traffic	T	2	▼	-66.7%	-4
	Show Cause	SC	1	▼	-50.0%	-1
	Status	ST	1	\leftrightarrow		-
	Abuse and Neglect	AN	0	▼	-100.0%	-1
	Child In Need of Services	CS	0	▼	-100.0%	-2
	Truancy	TR	0	▼	-100.0%	-2
	Total		27	•	-25.0%	-9
GRAND TOTAL			101		7.4%	+7


Category	Summary	Change	% Change	Absolute Change
Adult Criminal	38	A	+26.7%	+8
Child Dependency	0	▼	-100.0%	-1
Child in Need of Services/Supervision	0	▼	-100.0%	-5
Custody and Visitation	20	A	+53.8%	+7
Delinquency	4	▼	-60.0%	-6
Juvenile Miscellaneous	1	\leftrightarrow		0
Other	13	A	+18.2%	+2
Protective Orders	3	▼	-57.1%	-4
Support	20	A	+100.0%	+10
Traffic	2	▼	-66.7%	-4
GRAND TOTAL	101	A	7.4%	+7

^{*} Compared to same time period as previous year

^{**} Case Type Categories are defined in the 2017 Virginia Judicial Workload Assessment

SpotsylvaniaDistrict: 15 FIPS: 177

January 2025 thru April 2025 Filings (Compared to January 2024 thru April 2024)



Filings by Division & Code

Division	Case Type Description	Code	Summary	Change	% Change	Absolute Change
Adult	Civil Support	VS	367	A .	+0.3%	+1
Addit	Show Cause	SC	366	A	+16.2%	+51
	Misdemeanor	CM	281	A	+12.4%	+31
	Other	OT	224		-0.4%	-1
	Family Abuse - Protective Order	FP	152	A	+35.7%	+40
	Felony	CF	125	A	+40.4%	+36
	Capias	CA	100	A	+100.0%	+50
	Motion - Protective Order	MP	29	▼	-17.1%	-6
	Remand Support	RS	19	▼	-50.0%	-19
	Non-Family Abuse Protective Order	AP	9	A	+12.5%	+1
	Violation of Protective Order	PV	6	A	+100.0%	+3
	Criminal Support	CS	1	\leftrightarrow		-
	Protective Order	PC	1	A	-	+1
	Restricted License for Non-Support	SL	1	▼	-50.0%	-1
	Violation Family Abuse Protective Order	PS	1	A	-	+1
	Total		1,682	A	12.6%	+188
Juvenile	Custody Visitation	CV	894	▼	-18.1%	-197
Javenne	Misdemeanor	DM	122	A	+7.0%	+8
	Felony	DF	52	A	+2.0%	+1
	Traffic	T	51	A	+112.5%	+27
	Paternity	PT	36	▼	-14.3%	-6
	Remand Custody	RC	29	▼	-34.1%	-15
	Foster Care Review	FC	28	A	+154.5%	+17
	Remand Visitation	RV	27	▼	-37.2%	-16
	Truancy	TR	27	A	+35.0%	+7
	Special Immigrant Juvenile Status	SI	16	A	+300.0%	+12
	Abuse and Neglect	AN	14	A	+16.7%	+2
	Show Cause	SC	13	▼	+30.0%	+3
	Non-Family Abuse Protective Order	AP	10	▼	-23.1%	-3
	Permanency Planning	PH	10	▼	-23.1%	-3
	Voluntary Continuing Services and Supp	ort Agreen VA	10	▼	-16.7%	-2
	Initial Foster Care	IF	9	A	+80.0%	+4
	Status	ST	9	A	+80.0%	+4
	Child In Need of Services	CS	8	▼	-42.9%	-6
	Temporary Detention Order	TD	7	A	+40.0%	+2
	Motion - Protective Order	MP	4	A	+300.0%	+3
	Other	ОТ	4	▼	-20.0%	-1
	Emergency Custody Order	EC	3	A	+200.0%	+2
	Relief of Custody	CR	3	\Leftrightarrow		-
	Child at Risk	RI	2	▼	-60.0%	-3
	Violation Family Abuse Protective Order	PS	2	A	+100.0%	+1
	Capias	CA	- 1	A	_	+1
	Terminate Parental Rights	TP	0	▼	-100.0%	-5
	Total		1,391	▼	-10.5%	-163
	GRAND TOTAL			A	0.8%	+25

The data reported reflect the case management system. The case types reported may not necessitate judicial involvement.

^{*} Compared to same time period as previous year

^{**} Case Type Categories are defined in the 2017 Virginia Judicial Workload Assessment

January 2025 thru April 2025 Filings (Compared to January 2024 thru April 2024)

SpotsylvaniaDistrict: 15 FIPS: 177

Filings by Major Case Category**				
Category	Summary	Change	% Change	Absolute Change
Adult Criminal	662	A	+33.5%	+166
Child Dependency	76	A	+15.2%	+10
Child in Need of Services/Supervision	35	\blacksquare		0
Custody and Visitation	930	▼	-17.9%	-203
Delinquency	190	A	+8.6%	+15
Juvenile Miscellaneous	9	A	+80.0%	+4
New to Workload Study	16	A	+300.0%	+12
Other	313	A	-13.3%	-48
Protective Orders	204	A	+20.7%	+35
Support	587	▼	+1.2%	+7
Traffic	51	A	+112.5%	+27
GRAND TOTAL	3,073	A	0.8%	+25

^{*} Compared to same time period as previous year

 $^{^{\}star\star}$ Case Type Categories are defined in the 2017 Virginia Judicial Workload Assessment

Stafford

FIPS: 179

January 2025 thru April 2025 Filings (Compared to January 2024 thru April 2024) District: 15

> 2025 <u>2024</u> 50.4% 48.0%



Filings by Division & Code

Adult Coli Support VS 331	Division	Case Type Description	Code	Summary	Change	% Change	Absolute Change
Misdemeanor	A dult	Civil Support	VS	331	A	+10.3%	+31
Show Cause SC 240	Addit		CM	283	▼	-12.1%	-39
Show Cause SC 240		Other	OT		A	-16.2%	-49
Capias		Show Cause	SC		A	+22.4%	+44
Family Abuse - Protective Order		Capias	CA		A	+38.3%	+31
Motion - Protective Order		Family Abuse - Protective Order	FP		A	+42.1%	+32
Motion - Protective Order		Felony	CF		▼	-43.3%	-65
Non-Family Abuse Protective Order AP 8		Motion - Protective Order	MP		A	+140.0%	+7
Remand Support RS 5 \$ \$ \$ \$ \$ \$ \$ \$ \$		Non-Family Abuse Protective Order	AP		▼	-27.3%	-3
Violation of Protective Order		Remand Support	RS		▼	-54.5%	-6
Emergency Custody Order		Violation of Protective Order	PV		\leftrightarrow		-
Emergency Custody Order		Criminal Support	CS	1	\leftrightarrow		-
Restricted License for Non-Support SL 1			EC	1	▼	-50.0%	-1
Violation Family Abuse Protective Order			SL	1	A	-	+1
Total			PS	1	\leftrightarrow		-
Misdemeanor DM 213				1,443	▼	-1.2%	-17
Traffic	luvonilo	Custody Visitation	CV	864	A	+0.8%	+7
Traffic	Juvernie		DM		A	+18.3%	+33
Paternity		Traffic	Т		A	+2.9%	
Felony DF 45			PT		▼		
Foster Care Review			DF		▼	-47.1%	
Permanency Planning			FC		A		
Capias CA 18 ▲ +350.0% +14 Status ST 18 ▼ -21.7% -5 Non-Family Abuse Protective Order AP 15 ▲ +50.0% +5 Special Immigrant Juvenile Status SI 13 ▼ -45.8% -11 Other OT 8 ▼ -52.9% -9 Show Cause SC 8 ▼ -52.9% -9 Show Cause CS 6 ▼ -25.0% -2 Child In Need of Services CS 6 ▼ -25.0% -2 Temporary Detention Order TD 6 ▼ -25.0% -2 Remand Custody RC 5 ▼ -16.7% -1 Remand Visitation RV 5 ▼ -16.7% -1 Remand Visitation RV 5 ▼ -16.7% -1 Terminate Parental Rights TP 5 ▼ -16.7% -1 4 Family Abuse - Protective Order FP 2 A - +3 Family Abuse - Prot		Permanency Planning	PH		A		
Status					A		
Non-Family Abuse Protective Order AP 15					▼		
Special Immigrant Juvenile Status					A		
Other OT 8 ▼ -52.9% -9 Show Cause SC 8 ▼ -55.6% -10 Child In Need of Services CS 6 ▼ -25.0% -2 Temporary Detention Order TD 6 ▼ -25.0% -2 Remand Custody RC 5 ▼ -16.7% -1 Remand Visitation RV 5 ▼ -16.7% -1 Remand Visitation RV 5 ▼ -16.7% -1 Terminate Parental Rights TP 5 ♥ -16.7% -1 Terminate Parental Rights TP 5 ♥ -16.7% -1 Family Abuse - Protective Order FP 2 Δ - +3 Family Abuse - Protective Order FP 2 Δ - -4 Initial Foster Care IF 2 ▼ -66.7% -4 Emergency Custody Order EC 1 ▼ -75.0%					▼		
Show Cause SC S					▼		
Child In Need of Services CS 6 ▼ -25.0% -2 Temporary Detention Order TD 6 ▼ -25.0% -2 Remand Custody RC 5 ▼ -16.7% -1 Remand Visitation RV 5 ▼ -16.7% -1 Terminate Parental Rights TP 5 ▼ -16.7% -1 Voluntary Continuing Services and Support Agreen VA 3 A - +3 Family Abuse - Protective Order FP 2 A - +2 Initial Foster Care IF 2 ▼ -66.7% -4 Emergency Custody Order EC 1 ▼ -75.0% -3 Entrustment ET 1 X -75.0% -3 Entrustment ET 1 X -92.9% -13 Abuse and Neglect AN 0 ▼ -100.0% -6 Child at Risk RI 0 ▼ -100.0% -1 Civil Violation CI 0 ▼ -100.0%					▼		
Temporary Detention Order TD 6 ▼ -25.0% -2 Remand Custody RC 5 ▼ -16.7% -1 Remand Visitation RV 5 ▼ -16.7% -1 Terminate Parental Rights TP 5 ♥ -16.7% -1 Voluntary Continuing Services and Support Agreen VA 3 ▲ - +3 Family Abuse - Protective Order FP 2 ▲ - +3 Family Abuse - Protective Order FP 2 ▲ - +4 Initial Foster Care IF 2 ▼ -66.7% -4 Emergency Custody Order EC 1 ▼ -75.0% -3 Entrustment ET 1 ▼ -75.0% -3 Entrustment ET 1 ▼ -92.9% -13 Abuse and Neglect AN 0 ▼ -100.0% -6 Child at Risk RI 0 ▼ -100.0% -1 Civil Violation CI 0 ▼ -100.0% <td< td=""><td></td><td></td><td></td><td></td><td>▼</td><td></td><td></td></td<>					▼		
Remand Custody RC 5 ▼ -16.7% -1 Remand Visitation RV 5 ▼ -16.7% -1 Terminate Parental Rights TP 5 ♥ -1 -1 Voluntary Continuing Services and Support Agreen VA 3 ▲ - +3 Family Abuse - Protective Order FP 2 ▲ - +2 Initial Foster Care IF 2 ▼ -66.7% -4 Emergency Custody Order EC 1 ▼ -75.0% -3 Entrustment ET 1 ▼ -75.0% -3 Entrustment ET 1 ▼ -92.9% -13 Abuse and Neglect AN 0 ▼ -100.0% -6 Child at Risk RI 0 ▼ -100.0% -1 Civil Violation CI 0 ▼ -100.0% -1 Motion - Protective Order MP 0 ▼ -100.0% -1 Relief of Custody CR 0 ▼ -10.1% -160					V		
Remand Visitation RV 5 ▼ -16.7% -1 Terminate Parental Rights TP 5 → Voluntary Continuing Services and Support Agreen VA 3 ▲ +3 Family Abuse - Protective Order FP 2 ▲ +2 Initial Foster Care IF 2 ▼ -66.7% -4 Emergency Custody Order EC 1 ▼ -75.0% -3 Entrustment ET 1 ▲ - +1 Truancy TR 1 ▼ -92.9% -13 Abuse and Neglect AN 0 ▼ -100.0% -6 Child at Risk RI 0 ▼ -100.0% -1 Civil Violation CI 0 ▼ -100.0% -1 Motion - Protective Order MP 0 ▼ -100.0% -1 Relief of Custody CR 0 ▼ -100.0% -1 Total 1,420 ▼ -10.1% -160					<u> </u>		
Terminate Parental Rights TP 5 Voluntary Continuing Services and Support Agreer VA 3 ▲ - +3 Family Abuse - Protective Order FP 2 ▲ - +2 Initial Foster Care IF 2 ▼ -66.7% -4 Emergency Custody Order EC 1 ▼ -75.0% -3 Entrustment ET 1 ▲ - +1 Truancy TR 1 ▼ -92.9% -13 Abuse and Neglect AN 0 ▼ -100.0% -6 Child at Risk RI 0 ▼ -100.0% -1 Civil Violation CI 0 ▼ -100.0% -1 Motion - Protective Order MP 0 ▼ -100.0% -1 Relief of Custody CR 0 ▼ -100.0% -1 Total 1,420 ▼ -10.1% -160					· · · · · · · · · · · · · · · · · · ·		
Voluntary Continuing Services and Support Agreem VA 3 ▲ - +3 Family Abuse - Protective Order FP 2 ▲ - +2 Initial Foster Care IF 2 ▼ -66.7% -4 Emergency Custody Order EC 1 ▼ -75.0% -3 Entrustment ET 1 ▲ - +1 Truancy TR 1 ▼ -92.9% -13 Abuse and Neglect AN 0 ▼ -100.0% -6 Child at Risk RI 0 ▼ -100.0% -1 Civil Violation CI 0 ▼ -100.0% -1 Motion - Protective Order MP 0 ▼ -100.0% -1 Relief of Custody CR 0 ▼ -100.0% -1 Total 1,420 ▼ -10.1% -160					\leftrightarrow	101170	_
Family Abuse - Protective Order					A	_	+3
Initial Foster Care					_	_	
Emergency Custody Order					_	-66.7%	
Entrustment ET 1				1	<u> </u>		
Truancy TR 1 ▼ -92.9% -13 Abuse and Neglect AN 0 ▼ -100.0% -6 Child at Risk RI 0 ▼ -100.0% -1 Civil Violation CI 0 ▼ -100.0% -18 Motion - Protective Order MP 0 ▼ -100.0% -1 Relief of Custody CR 0 ▼ -100.0% -1 Total 1,420 ▼ -10.1% -160		3 , ,		1	À		
Abuse and Neglect AN 0 ▼ -100.0% -6 Child at Risk RI 0 ▼ -100.0% -1 Civil Violation CI 0 ▼ -100.0% -18 Motion - Protective Order MP 0 ▼ -100.0% -1 Relief of Custody CR 0 ▼ -100.0% -1 Total 1,420 ▼ -10.1% -160				1	_	-92 9%	
Child at Risk RI 0 ▼ -100.0% -1 Civil Violation CI 0 ▼ -100.0% -18 Motion - Protective Order MP 0 ▼ -100.0% -1 Relief of Custody CR 0 ▼ -100.0% -1 Total 1,420 ▼ -10.1% -160				0	·		
Civil Violation CI 0 ▼ -100.0% -18 Motion - Protective Order MP 0 ▼ -100.0% -1 Relief of Custody CR 0 ▼ -100.0% -1 Total 1,420 ▼ -10.1% -160				•	· ·		
Motion - Protective Order Relief of Custody MP CR 0 ▼ -100.0% -1 00.0% <td></td> <td></td> <td></td> <td>· ·</td> <td></td> <td></td>					· ·		
Relief of Custody CR 0 ▼ -100.0% -1 Total 1,420 ▼ -10.1% -160				-			
Total 1,420 ▼ -10.1% -160				0	· ·		
·			- CR	1.420	<u>▼</u>		
		GRAND TOTAL		2,863		-5.8%	-177

The data reported reflect the case management system. The case types reported may not necessitate judicial involvement.

^{*} Compared to same time period as previous year

^{**} Case Type Categories are defined in the 2017 Virginia Judicial Workload Assessment

January 2025 thru April 2025 Filings (Compared to January 2024 thru April 2024)

Stafford District: 15 FIPS: 179

Filings by Major Case Category**				
Category	Summary	Change	% Change	Absolute Change
Adult Criminal	629	▼	-10.8%	-76
Child Dependency	56	A	+1.8%	+1
Child in Need of Services/Supervision	8	▼	-66.7%	-16
Custody and Visitation	929	▼	-9.8%	-101
Delinquency	283	A	-0.7%	-2
Juvenile Miscellaneous	18	▼	-21.7%	-5
New to Workload Study	13	▼	-69.0%	-29
Other	284	▼	-20.2%	-72
Protective Orders	145	A	+40.8%	+42
Support	427	A	+22.7%	+79
Traffic	71		+2.9%	+2
GRAND TOTAL	2,863	▼	-5.8%	-177


^{*} Compared to same time period as previous year

 $^{^{\}star\star}$ Case Type Categories are defined in the 2017 Virginia Judicial Workload Assessment

Westmoreland

January 2025 thru April 2025 Filings (Compared to January 2024 thru April 2024)

District: 15 FIPS: 193



Filings by Division & Code

Di tata		Colo			07.61	
Division	Case Type Description	Code	Summary	Change	% Change	Absolute Change
Adult	Show Cause	SC	61		+48.8%	+20
2 1010110	Civil Support	VS	39	V	-32.8%	-19
	Misdemeanor	CM	32	▼	-37.3%	-19
	Other	ОТ	16	•	-72.4%	-42
	Capias	CA	13	A	+116.7%	+7
	Felony	CF	7	▼	-53.3%	-8
	Family Abuse - Protective Order	FP	6	▼	-78.6%	-22
	Motion - Protective Order	MP	5	A	+25.0%	+1
	Non-Family Abuse Protective Order	AP	2	▼	-33.3%	-1
	Remand Support	RS	1	▼	-50.0%	-1
	Restricted License for Non-Support	SL	1	A	-	+1
	Total		183	▼	-31.2%	-83
Juvenile	Custody Visitation	CV	136	▼	-19.5%	-33
Javenne	Misdemeanor	DM	12	▼	-57.1%	-16
	Felony	DF	10	A	+42.9%	+3
	Civil Violation	CI	9	A	+800.0%	+8
	Status	ST	9	A	-	+9
	Child In Need of Services	CS	6	▼	-33.3%	-3
	Truancy	TR	6	A	+200.0%	+4
	Traffic	Т	5	▼	-54.5%	-6
	Show Cause	SC	3	A	+50.0%	+1
	Temporary Detention Order	TD	3	A	-	+3
	Abuse and Neglect	AN	2	A	-	+2
	Foster Care Review	FC	2	\Leftrightarrow		-
	Motion - Protective Order	MP	2	A	_	+2
	Child at Risk	RI	1	_	-85.7%	-6
	Non-Family Abuse Protective Order	AP	1	<u>.</u>	-	+1
	Other	ОТ	1	_	_	+1
	Paternity	PT	1	_	-75.0%	-3
	Terminate Parental Rights	TP	1	<u>.</u>	-	+1
	Emergency Custody Order	EC	Ó	_	-100.0%	-1
	Initial Foster Care	IF	0	Ť	-100.0%	-1
	Permanency Planning	PH	0	Ť	-100.0%	-1 -1
	Remand Custody	RC		· ·	-100.0%	- 1 - 4
	Remand Visitation	RV	0	· ·	-100.0%	-4 -4
	Voluntary Continuing Services and Suppor		0	¥		
	Total	LAGIEEII VA	0 210	<u> </u>	-100.0% - 17.3%	-1 -44
				▼		
	GRAND TOTAL		393	▼	-24.4%	-127

Category	Summary	Change	% Change	Absolute Change
Adult Criminal	88	A	-10.2%	-10
Child Dependency	6	A	-50.0%	-6
Child in Need of Services/Supervision	12	A	+9.1%	+1
Custody and Visitation	137	▼	-20.8%	-36
Delinquency	25	A	-32.4%	-12
Juvenile Miscellaneous	9	A	-	+9

^{*} Compared to same time period as previous year

^{**} Case Type Categories are defined in the 2017 Virginia Judicial Workload Assessment

The data reported reflect the case management system. The case types reported may not necessitate judicial involvement.

January 2025 thru April 2025 Filings (Compared to January 2024 thru April 2024)

Westmoreland
District: 15 FIPS: 193

GRAND TOTAL	393	•	-24.4%	-127
Traffic	5	▼	-54.5%	-6
Support	65	_	-11.0%	-8
Protective Orders	16	A	-54.3%	-19
Other	21	_	-69.6%	-48
New to Workload Study	9	A	+800.0%	+8


^{*} Compared to same time period as previous year

 $^{^{\}star\star}$ Case Type Categories are defined in the 2017 Virginia Judicial Workload Assessment

Albemarle

January 2025 thru April 2025 Filings (Compared to January 2024 thru April 2024)

District: 16 FIPS: 003



Filings by Division & Code

milgs by Divisio						
Division	Case Type Description	Code	Summary	Change	% Change	Absolute Change
Adult	Show Cause	SC	145	A	+5.8%	+8
Addit	Misdemeanor	CM	128	A	+5.8%	+7
	Civil Support	VS	112	A	+41.8%	+33
	Other	ОТ	100	A	+19.0%	+16
	Family Abuse - Protective Order	FP	37	▼	-9.8%	-4
	Capias	CA	35	▼	+45.8%	+11
	Remand Support	RS	33	A	+3,200.0%	+32
	Felony	CF	23	▼	-17.9%	-5
	Motion - Protective Order	MP	18	A	+100.0%	+9
	Violation of Protective Order	PV	10	A	+42.9%	+3
	Non-Family Abuse Protective Order	AP	3	▼	-75.0%	-9
	Violation Family Abuse Protective Order	PS	1	\leftrightarrow		-
	Total		645	A	18.6%	+101
Juvenile	Custody Visitation	CV	358	A	+40.4%	+103
Javenne	Misdemeanor	DM	54	▼	-10.0%	-6
	Traffic	T	41	▼	-18.0%	-9
	Permanency Planning	PH	38	A	+65.2%	+15
	Remand Custody	RC	34	A	+1,033.3%	+31
	Remand Visitation	RV	34	A	+1,033.3%	+31
	Abuse and Neglect	AN	28	▼	-9.7%	-3
	Foster Care Review	FC	24	A	+20.0%	+4
	Special Immigrant Juvenile Status	SI	19	\leftrightarrow		-
	Terminate Parental Rights	TP	18	A	+200.0%	+12
	Motion - Protective Order	MP	14	▼	-41.7%	-10
	Paternity	PT	14	A	+55.6%	+5
	Initial Foster Care	IF	9	▼	-52.6%	-10
	Felony	DF	8	▼	-50.0%	-8
	Relief of Custody	CR	8	A	+166.7%	+5
	Status	ST	7	A	+250.0%	+5
	Non-Family Abuse Protective Order	AP	4	▼	-63.6%	-7
	Child In Need of Services	CS	2	▼	-71.4%	-5
	Emergency Custody Order	EC	1	\leftrightarrow		-
	Other	ОТ	1	▼	-75.0%	-3
	Show Cause	SC	1	A	-	+1
	Truancy	TR	1	▼	-88.9%	-8
	Voluntary Continuing Services and Support A	Agreen VA	1	\Leftrightarrow		-
	Civil Violation	CI	0	▼	-100.0%	-1
	Family Abuse - Protective Order	FP	Ö	▼	-100.0%	-4
	Temporary Detention Order	TD	Õ	▼	-100.0%	-7
	Total		719	A	22.3%	+131
	GRAND TOTAL		1,364	A	20.5%	+232

Category	Summary	Change	% Change	Absolute Change
Adult Criminal	276	A	+1.1%	+3
Child Dependency	126	A	+22.3%	+23
Child in Need of Services/Supervision	3	▼	-81.3%	-13

^{*} Compared to same time period as previous year

^{**} Case Type Categories are defined in the 2017 Virginia Judicial Workload Assessment

The data reported reflect the case management system. The case types reported may not necessitate judicial involvement.

January 2025 thru April 2025 Filings (Compared to January 2024 thru April 2024)

Albemarle District: 16 FIPS: 003

Custody and Visitation	372	A	+40.9%	+108
Delinquency	63	A	-17.1%	-13
Juvenile Miscellaneous	7	A	+250.0%	+5
New to Workload Study	19	▼	-5.0%	-1
Other	203	A	+97.1%	+100
Protective Orders	76	▼	-24.8%	-25
Support	178	▼	+43.5%	+54
Traffic	41	▼	-18.0%	-9
GRAND TOTAL	1,364	A	20.5%	+232

The data reported reflect the case management system. The case types reported may not necessitate judicial involvement.

^{*} Compared to same time period as previous year

 $^{^{\}star\star}$ Case Type Categories are defined in the 2017 Virginia Judicial Workload Assessment

Charlottesville District: 16 FIPS: 540

January 2025 thru April 2025 Filings (Compared to January 2024 thru April 2024)

2025 Overall GRAND TOTAL Distribution of Caseload Change* Percentage (%) of Caseload <u>2024</u> 66.7% 2025 +98 Adult Adult 55% 54.7% 367 -3.9% **▼** -15 17.1% Juvenile 45% 59.2% ▲ +113 33.3% **45.3%** 304 Juvenile **GRAND TOTAL** 671 100% 17.1% ▲ +98 **GRAND TOTAL** 100% 100%

Filings by Division & Code

2025

2024

Timigs by Bivisi						
Division	Case Type Description	Code	Summary	Change	% Change	Absolute Change
Adult	Show Cause	SC	95	▼	-16.7%	-19
Addit	Other	OT	80	A	+50.9%	+27
	Misdemeanor	CM	68	▼	-19.0%	-16
	Civil Support	VS	47	A	+6.8%	+3
	Felony	CF	31	A	+47.6%	+10
	Capias	CA	17	▼	-51.4%	-18
	Family Abuse - Protective Order	FP	10	▼	-37.5%	-6
	Remand Support	RS	8		+700.0%	+7
	Violation of Protective Order	PV	5		-28.6%	-2
	Non-Family Abuse Protective Order	AP	4	A	+300.0%	+3
	Motion - Protective Order	MP	2	▼	-66.7%	-4
	Total			▼	-3.9%	-15
Juvenile	Custody Visitation	CV	119	A	+80.3%	+53
Juvenne	Permanency Planning	PH	29	A	+480.0%	+24
	Abuse and Neglect	AN	21	▼	-25.0%	-7
	Foster Care Review	FC	20	A	+81.8%	+9
	Misdemeanor	DM	18		+20.0%	+3
	Initial Foster Care	IF	14		-6.7%	-1
	Traffic	Т	13		-13.3%	-2
	Terminate Parental Rights	TP	11	A	-	+11
	Remand Custody	RC	10	A	_	+10
	Remand Visitation	RV	10		-	+10
	Felony	DF	6		-64.7%	-11
	Temporary Detention Order	TD	5		+400.0%	+4
	Emergency Custody Order	EC	4		-	+4
	Truancy	TR	4	A	-	+4
	Motion - Protective Order	MP	3	\Leftrightarrow		_
	Non-Family Abuse Protective Order	AP	3	A	+50.0%	+1
	Paternity	PT	3			_
	Show Cause	SC	3		+50.0%	+1
	Voluntary Continuing Services and Suppo		3		+50.0%	+1
	Other	ОТ	2		+100.0%	+1
	Child In Need of Services	CS	1	\leftrightarrow		_
	Special Immigrant Juvenile Status	SI	1	\leftrightarrow		_
	Status	ST	1	\leftrightarrow		_
	Family Abuse - Protective Order	FP	0		-100.0%	-2
	Total		304		59.2%	+113
	GRAND TOTAL		671		17.1%	+98
	GKAND IOIAL		6/1	•	17.1%	+98

Filings by Major Case Category**

Category	Summary	Change	% Change	Absolute Change
Adult Criminal	154	▼	-22.2%	-44
Child Dependency	98	A	+60.7%	+37
Child in Need of Services/Supervision	5	A	+400.0%	+4
Custody and Visitation	122	A	+76.8%	+53
Delinquency	27	A	-20.6%	-7
Juvenile Miscellaneous	1	▼	-50.0%	-1

^{*} Compared to same time period as previous year

5/12/2025 1:02:01PM

^{**} Case Type Categories are defined in the 2017 Virginia Judicial Workload Assessment

The data reported reflect the case management system. The case types reported may not necessitate judicial involvement.

January 2025 thru April 2025 Filings (Compared to January 2024 thru April 2024)

Charlottesville
District: 16 FIPS: 540

GRAND TOTAL	671	A	17.1%	+98
Traffic	13	▼	-13.3%	-2
Support	109	▼	+1.9%	+2
Protective Orders	22	A	-26.7%	-8
Other	119	A	+116.4%	+64
New to Workload Study	1	\Leftrightarrow		0


^{*} Compared to same time period as previous year

 $^{^{\}star\star}$ Case Type Categories are defined in the 2017 Virginia Judicial Workload Assessment

January 2025 thru April 2025 Filings (Compared to January 2024 thru April 2024)

Culpeper

District: 16 FIPS: 047



Filings by Division & Code

Division	Case Type Description	Code	Summary	Change	% Change	Absolute Change
Adult	Show Cause	SC	197	A	+12.6%	+22
Addit	Misdemeanor	CM	107	A	+8.1%	+8
	Civil Support	VS	105	A	+1.9%	+2
	Felony	CF	72	A	+94.6%	+35
	Other	ОТ	63	A	+5.0%	+3
	Family Abuse - Protective Order	FP	46	A	+21.1%	+8
	Capias	CA	27	<u> </u>	-40.0%	-18
	Motion - Protective Order	MP	7	▼	-56.3%	-9
	Remand Support	RS	6	▼	-25.0%	-2
	Non-Family Abuse Protective Order	AP	5	A	+150.0%	+3
	Violation of Protective Order	PV	4	▼	-20.0%	-1
	Restricted License for Non-Support	SL	3		-40.0%	-2
	Total		642	A	8.3%	+49
Juvenile	Custody Visitation	CV	327	▼	-9.7%	-35
Javenne	Misdemeanor	DM	37	▼	-21.3%	-10
	Traffic	T	23	▼	-8.0%	-2
	Special Immigrant Juvenile Status	SI	19	▼	-9.5%	-2
	Felony	DF	11	A	+37.5%	+3
	Remand Custody	RC	11	A	+22.2%	+2
	Remand Visitation	RV	11	A	+22.2%	+2
	Show Cause	SC	8	▼	-33.3%	-4
	Non-Family Abuse Protective Order	AP	7	A	+40.0%	+2
	Permanency Planning	PH	7	A	+16.7%	+1
	Abuse and Neglect	AN	5	A	+25.0%	+1
	Child at Risk	RI	5	▼	-37.5%	-3
	Child In Need of Services	CS	5	▼	-54.5%	-6
	Foster Care Review	FC	3	A	+50.0%	+1
	Other	OT	3	A	-	+3
	Entrustment	ET	2	A	+100.0%	+1
	Initial Foster Care	IF	2	\Leftrightarrow		-
	Motion - Protective Order	MP	2	\leftrightarrow		-
	Paternity	PT	2	▼	-66.7%	-4
	Temporary Detention Order	TD	2	▼	-60.0%	-3
	Truancy	TR	2	▼	-33.3%	-1
	Capias	CA	1	A	-	+1
	Civil Violation	CI	0	▼	-100.0%	-5
	Emergency Custody Order	EC	0	▼	-100.0%	-1
	Status	ST	0	▼	-100.0%	-1
	Terminate Parental Rights	TP	0	▼	-100.0%	-2
	Voluntary Continuing Services and Suppor	t Agreen VA	0	▼	-100.0%	-1
	Total		495	▼	-11.3%	-63
	GRAND TOTAL		1,137	▼	-1.2%	-14

Category	Summary	Change	% Change	Absolute Change
Adult Criminal	312	A	+5.8%	+17
Child Dependency	24	▼	-7.7%	-2

^{*} Compared to same time period as previous year

^{**} Case Type Categories are defined in the 2017 Virginia Judicial Workload Assessment

The data reported reflect the case management system. The case types reported may not necessitate judicial involvement.

CPSS - JCMS CASELOAD STATISTICS OF THE JUVENILE & DOMESTIC RI	LATIONS DISTRICT COURTS
---	-------------------------

January 2025 thru April 2025 Filings (Compared to January 2024 thru April 2024)

CulpeperDistrict: 16 FIPS: 047

Child in Need of Services/Supervision	14	▼	-39.1%	-9
Custody and Visitation	329	▼	-10.6%	-39
Delinquency	50	A	-13.8%	-8
Juvenile Miscellaneous	0	▼	-100.0%	-1
New to Workload Study	19	▼	-26.9%	-7
Other	96	A	+4.3%	+4
Protective Orders	67	A	+6.3%	+4
Support	203	A	+16.7%	+29
Traffic	23	▼	-8.0%	-2
GRAND TOTAL	1,137	▼	-1.2%	-14


^{*} Compared to same time period as previous year

^{**} Case Type Categories are defined in the 2017 Virginia Judicial Workload Assessment

Fluvanna

January 2025 thru April 2025 Filings (Compared to January 2024 thru April 2024)

District: 16 FIPS: 065



Filings by Division & Code

rilligs by Divisio	on & code					
Division	Case Type Description	Code	Summary	Change	% Change	Absolute Change
Adult	Show Cause	SC	50	▼	-31.5%	-23
Aduit	Other	ОТ	31	▼	-29.5%	-13
	Civil Support	VS	24	▼	-29.4%	-10
	Misdemeanor	CM	23	▼	-41.0%	-16
	Family Abuse - Protective Order	FP	17	\leftrightarrow		-
	Capias	CA	13	A	+44.4%	+4
	Remand Support	RS	11	▼	-21.4%	-3
	Felony	CF	7	▼	-53.3%	-8
	Motion - Protective Order	MP	3	▼	-40.0%	-2
	Non-Family Abuse Protective Order	AP	2	A	+100.0%	+1
	Violation of Protective Order	PV	1	\leftrightarrow		-
	Bond Forfeiture	BF	0	▼	-100.0%	-1
	Total		182	▼	-28.1%	-71
Juvenile	Custody Visitation	CV	140	A	+70.7%	+58
Juvernie	Misdemeanor	DM	12	▼	-42.9%	-9
	Abuse and Neglect	AN	9	A	+80.0%	+4
	Permanency Planning	PH	8	▼	-20.0%	-2
	Remand Custody	RC	8	▼	-33.3%	-4
	Felony	DF	6	A	+500.0%	+5
	Initial Foster Care	IF	6	A	+20.0%	+1
	Show Cause	SC	6	A	-	+6
	Civil Violation	CI	4	A	+300.0%	+3
	Child In Need of Services	CS	3	A	+50.0%	+1
	Family Abuse - Protective Order	FP	3	A	+200.0%	+2
	Motion - Protective Order	MP	3	A	-	+3
	Non-Family Abuse Protective Order	AP	3	▼	-25.0%	-1
	Remand Visitation	RV	3	▼	-75.0%	-9
	Foster Care Review	FC	2	▼	-60.0%	-3
	Temporary Detention Order	TD	2	A	-	+2
	Terminate Parental Rights	TP	2	A	-	+2
	Traffic	T	2	▼	-71.4%	-5
	Truancy	TR	1	▼	-66.7%	-2
	Other	OT	0	▼	-100.0%	-3
	Voluntary Continuing Services and Supp	ort Agreen VA	0	▼	-100.0%	-3
	Total		223	A	26.0%	+46
	GRAND TOTAL		405	▼	-5.8%	-25

Category	Summary	Change	% Change	Absolute Change
Adult Criminal	68	▼	-39.8%	-45
Child Dependency	27		-3.6%	-1
Child in Need of Services/Supervision	4	▼	-20.0%	-1
Custody and Visitation	140	A	+70.7%	+58
Delinquency	24	A	+9.1%	+2
New to Workload Study	4	A	+300.0%	+3
Other	55	A	-35.3%	-30

^{*} Compared to same time period as previous year

^{**} Case Type Categories are defined in the 2017 Virginia Judicial Workload Assessment

The data reported reflect the case management system. The case types reported may not necessitate judicial involvement.

CPSS - JCMS CASELOAD STATISTICS OF THE JUVENILE & DOMESTIC RELATIONS DISTRICT COURTS
January 2025 thru April 2025 Filings (Compared to January 2024 thru April 2024)

FluvannaDistrict: 16 FIPS: 065


GRAND TOTAL	405	•	-5.8%	-25
Traffic	2	▼	-71.4%	-5
Support Traffic	50	A	-15.3%	-9
Protective Orders	31	A	+10.7%	+3

^{*} Compared to same time period as previous year

^{**} Case Type Categories are defined in the 2017 Virginia Judicial Workload Assessment

GoochlandDistrict: 16 FIPS: 075

January 2025 thru April 2025 Filings (Compared to January 2024 thru April 2024)



Filings by Division & Code

Division	Case Type Description	Code	Summary	Change	% Change	Absolute Change
Adult	Misdemeanor	CM	35	A	+40.0%	+10
	Other	ОТ	22	▼	-12.0%	-3
	Civil Support	VS	20	A	+25.0%	+4
	Show Cause	SC	11	▼	-60.7%	-17
	Felony	CF	8	▼	-27.3%	-3
	Family Abuse - Protective Order	FP	5	▼	-54.5%	-6
	Capias	CA	4	A		-
	Violation of Protective Order	PV	3	A	+50.0%	+1
Non-Family Abuse Protective	Non-Family Abuse Protective Order	AP	1	A	_	+1
	Remand Support	RS	1	A	-	+1
	Total		110	▼	-9.8%	-12
Juvenile	Custody Visitation	CV	89	A	+53.4%	+31
Juvernie	Traffic	Т	28	A	+55.6%	+10
	Misdemeanor	DM	21	▼	-43.2%	-16
	Felony	DF	8	\leftrightarrow		-
	Permanency Planning	PH	2	▼	-50.0%	-2
	Foster Care Review	FC	1	A	-	+1
	Other	OT	1	\Leftrightarrow		-
	Paternity	PT	1	A	-	+1
	Status	ST	1	▼	-66.7%	-2
	Truancy	TR	1	A	-	+1
	Abuse and Neglect	AN	0	▼	-100.0%	-1
	Child In Need of Services	CS	0	▼	-100.0%	-1
	Emergency Custody Order	EC	0	▼	-100.0%	-2
		IF	0	▼	-100.0%	-1
	Motion - Protective Order	MP	0	▼	-100.0%	-2
	Non-Family Abuse Protective Order	AP	0	▼	-100.0%	-1
	Remand Custody	RC	0	▼	-100.0%	-2
	Remand Visitation	RV	0	▼	-100.0%	-2
	Special Immigrant Juvenile Status	SI	0	▼	-100.0%	-1
	Voluntary Continuing Services and Suppo	ort Agreen VA	0	▼	-100.0%	-2
	Total		153	A	6.3%	+9
GRAND TOTAL			263	▼	-1.1%	-3

Category	Summary	Change	% Change	Absolute Change
Adult Criminal	56	▼	-9.7%	-6
Child Dependency	3	A	-62.5%	-5
Child in Need of Services/Supervision	1			0
Custody and Visitation	90	A	+55.2%	+32
Delinquency	29	▼	-35.6%	-16
Juvenile Miscellaneous	1	▼	-66.7%	-2
New to Workload Study	0	▼	-100.0%	-1
Other	24	A	-25.0%	-8
Protective Orders	6	A	-57.1%	-8
Support	25	A	+4.2%	+1

^{*} Compared to same time period as previous year

^{**} Case Type Categories are defined in the 2017 Virginia Judicial Workload Assessment

The data reported reflect the case management system. The case types reported may not necessitate judicial involvement.

January 2025 thru April 2025 Filings (Compared to January 2024 thru April 2024)

GoochlandDistrict: 16 FIPS: 075

Traffic	28	A	+55.6%	+10
GRAND TOTAL	263	•	-1.1%	-3

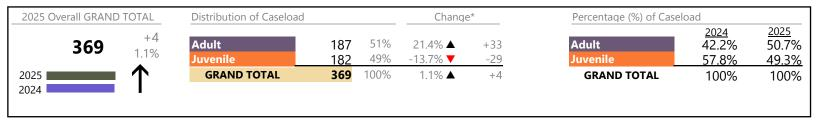
^{*} Compared to same time period as previous year

 $^{^{\}star\star}$ Case Type Categories are defined in the 2017 Virginia Judicial Workload Assessment

January 2025 thru April 2025 Filings (Compared to January 2024 thru April 2024)

Greene

District: 16 FIPS: 079



Filings by Division & Code

Division	Case Type Description	Code	Summary	Change	% Change	Absolute Change
A duit	Civil Support	VS	47	A	+51.6%	+16
Adult	Show Cause	SC	41	A	+10.8%	+4
	Other	ОТ	32	A	+60.0%	+12
	Misdemeanor	CM	26	A	+13.0%	+3
	Family Abuse - Protective Order	FP	16	▼	-11.1%	-2
	Felony	CF	10	A	+25.0%	+2
	Motion - Protective Order	MP	7	A	-	+7
	Capias	CA	5	▼	-58.3%	-7
	Non-Family Abuse Protective Order	AP	2	▼	-50.0%	-2
	Violation of Protective Order	PV	1	\leftrightarrow		
	Total		187	A .	21.4%	+33
Juvenile	Custody Visitation	CV	111	A	+19.4%	+18
Juvernie	Foster Care Review	FC	11	A	+37.5%	+3
	Abuse and Neglect	AN	9	A	+800.0%	+ 8
	Traffic	T	9	▼	-57.1%	-12
	Initial Foster Care	IF	7	A	+600.0%	+(
	Misdemeanor	DM	6	▼	-77.8%	-21
	Permanency Planning	PH	6	A	+50.0%	+2
	Special Immigrant Juvenile Status	SI	3	\leftrightarrow		
	Terminate Parental Rights	TP	3	A	-	+3
	Child at Risk	RI	2	A	-	+2
	Non-Family Abuse Protective Order	AP	2	▼	-83.3%	-1(
	Other	OT	2	A	-	+2
	Relief of Custody	CR	2	A	-	+2
	Temporary Detention Order	TD	2	A	-	+2
	Child In Need of Services	CS	1	▼	-50.0%	- 1
	Emergency Custody Order	EC	1	A	-	+1
	Entrustment	ET	1	\leftrightarrow		
	Paternity	PT	1	\leftrightarrow		
	Remand Custody	RC	1	A	-	+ ′
	Remand Visitation	RV	1	A	-	+1
	Truancy	TR	1	\leftrightarrow		
	Felony	DF	0	▼	-100.0%	-28
	Show Cause	SC	0	▼	-100.0%	-4
	Status	ST	0	▼	-100.0%	-2
	Voluntary Continuing Services and Suppor	t Agreen VA	0		-100.0%	-2
	Total		182	▼	-13.7%	-29
	GRAND TOTAL		369	A	1.1%	+4

Category	Summary	Change	% Change	Absolute Change
Adult Criminal	67	A	+6.3%	+4
Child Dependency	41	A	+141.2%	+24
Child in Need of Services/Supervision	2	▼	-33.3%	-1
Custody and Visitation	112	A	+19.1%	+18
Delinquency	6	▼	-89.8%	-53
Juvenile Miscellaneous	0	▼	-100.0%	-2

^{*} Compared to same time period as previous year

^{**} Case Type Categories are defined in the 2017 Virginia Judicial Workload Assessment

The data reported reflect the case management system. The case types reported may not necessitate judicial involvement.

January 2025 thru April 2025 Filings (Compared to January 2024 thru April 2024)

GreeneDistrict: 16 FIPS: 079

Support Traffic	63	▲	+28.6%	+14
Protective Orders	27 63	A	-20.6% +28.6%	-7 +1/
Other	39	A	+95.0%	+19
New to Workload Study	3	\leftrightarrow		0

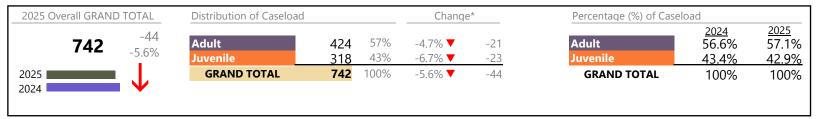
5/12/2025 1:02:01PM

^{*} Compared to same time period as previous year

January 2025 thru April 2025 Filings (Compared to January 2024 thru April 2024)

Louisa

District: 16 FIPS: 109



Filings by Division & Code

Division	Case Type Description	Code	Summary	Change	% Change	Absolute Change
Adult	Show Cause	SC	122	A	+62.7%	+47
Addit	Misdemeanor	CM	86	▼	-36.3%	-49
	Other	OT	81	A	+12.5%	+9
	Civil Support	VS	44	▼	-24.1%	-14
	Capias	CA	32	A	+88.2%	+15
	Felony	CF	26	▼	-39.5%	-17
	Family Abuse - Protective Order	FP	24	A	+14.3%	+3
	Motion - Protective Order	MP	4	▼	-33.3%	-2
	Violation of Protective Order	PV	3	▼	-75.0%	-9
	Remand Support	RS	1	▼	-50.0%	-1
	Restricted License for Non-Support	SL	1	▼	-50.0%	-1
	Non-Family Abuse Protective Order	AP	0		-100.0%	-2
	Total		424	▼	-4.7%	-21
Juvenile	Custody Visitation	CV	187	▼	-19.7%	-46
Javenne	Felony	DF	30	A	+233.3%	+21
	Misdemeanor	DM	27	A	+42.1%	+8
	Traffic	Т	21	▼	-12.5%	-3
	Abuse and Neglect	AN	7	A	+40.0%	+2
	Permanency Planning	PH	6	A	+20.0%	+1
	Motion - Protective Order	MP	5	▼	-16.7%	-1
	Paternity	PT	5	▼	-28.6%	-2
	Child In Need of Services	CS	4	▼	-20.0%	-1
	Temporary Detention Order	TD	4	A	+300.0%	+3
	Terminate Parental Rights	TP	4	A	+100.0%	+2
	Civil Violation	CI	3	A	+50.0%	+ ′
	Foster Care Review	FC	3	▼	-40.0%	-2
	Initial Foster Care	IF	2	\leftrightarrow		
	Other	ОТ	2	A	-	+2
	Remand Custody	RC	2	\Leftrightarrow		
	Remand Visitation	RV	2	\leftrightarrow		
	Capias	CA	1	▼	-66.7%	-2
	Non-Family Abuse Protective Order	AP	1	▼	-75.0%	-3
	Show Cause	SC	1	A	-	+1
	Truancy	TR	1	\Leftrightarrow		
	Emergency Custody Order	EC	0	▼	-100.0%	-1
	Status	ST	0	▼	-100.0%	
	Voluntary Continuing Services and Suppor	rt Agreen VA	0	▼	-100.0%	-2
	Total		318	▼	-6.7%	-23
·	GRAND TOTAL		742	▼	-5.6%	-44

Category	Summary	Change	% Change	Absolute Change
Adult Criminal	194	A	-19.2%	-46
Child Dependency	22	A	+4.8%	+1
Child in Need of Services/Supervision	5	▼	-16.7%	-1
Custody and Visitation	192	▼	-20.0%	-48
Delinquency	59	A	+90.3%	+28

^{*} Compared to same time period as previous year

^{**} Case Type Categories are defined in the 2017 Virginia Judicial Workload Assessment

The data reported reflect the case management system. The case types reported may not necessitate judicial involvement.

CPSS - JCMS CASELOAD STATISTICS OF THE JUVENILE & DOMESTIC January 2025 thru April 2025 Filings (Compared to January 2024 thru April		District: 16	Louisa FIPS: 109	
Juvenile Miscellaneous	0	▼	-100.0%	-1
New to Workload Study	3	A	+50.0%	+1
Other	92	A	+15.0%	+12
Protective Orders	34	▼	-12.8%	-5
Support	120	A	+17.6%	+18
Traffic	21	▼	-12.5%	-3

GRAND TOTAL

742

-5.6%

The data reported reflect the case management system. The case types reported may not necessitate judicial involvement.

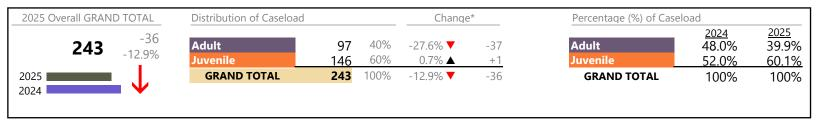
^{*} Compared to same time period as previous year

^{**} Case Type Categories are defined in the 2017 Virginia Judicial Workload Assessment

Madison

January 2025 thru April 2025 Filings (Compared to January 2024 thru April 2024)

District: 16 FIPS: 113



Filings by Division & Code

Division	Case Type Description	Code	Summanı	Chango	% Change	Absolute Change
			Summary	Change 		
Adult	Show Cause	SC	35	<u> </u>	-7.9%	-3
710.01.0	Civil Support	VS	19	<u> </u>	-24.0%	-6
	Misdemeanor	CM	15	<u> </u>	-51.6%	-16
	Other	ОТ	11	_	-8.3%	-1
	Family Abuse - Protective Order	FP	8	V	-20.0%	-2
	Capias	CA	4	A	-	+4
	Felony	CF	3	<u> </u>	-62.5%	-5
	Motion - Protective Order	MP	1	▼	-75.0%	-3
	Restricted License for Non-Support	SL	1	A	-	+1
	Non-Family Abuse Protective Order	AP	0	▼	-100.0%	-3
	Violation of Protective Order	PV	0		-100.0%	-3
	Total		97	▼	-27.6%	-37
Juvenile	Custody Visitation	CV	74	▼	-21.3%	-20
Juvernie	Terminate Parental Rights	TP	20	A	+400.0%	+16
	Permanency Planning	PH	12	▼	-7.7%	-1
	Foster Care Review	FC	8	A	+700.0%	+7
	Initial Foster Care	IF	7	▼	-12.5%	-1
	Abuse and Neglect	AN	6	▼	-33.3%	-3
	Misdemeanor	DM	5	▼	-16.7%	-1
	Relief of Custody	CR	4	A	-	+4
	Paternity	PT	3	A	-	+3
	Voluntary Continuing Services and Suppor	rt Agreen VA	3	A	-	+3
	Motion - Protective Order	MP	2	A	-	+2
	Child In Need of Services	CS	1	\Leftrightarrow		-
	Status	ST	1	\leftrightarrow		-
	Entrustment	ET	0	▼	-100.0%	-3
	Felony	DF	0	▼	-100.0%	-2
	Traffic	Т	0	▼	-100.0%	-3
	Total		146	A	0.7%	+1
	GRAND TOTAL		243	▼	-12.9%	-36

Adult Criminal 28 ▲ -50.0% -28 Child Dependency 60 ▲ +57.9% +27 Child in Need of Services/Supervision 1 ← (0 Custody and Visitation 77 ▲ -18.1% -17 Delinquency 5 ▼ -37.5% -3 Juvenile Miscellaneous 1 ← (0 Other 11 ▼ -8.3% -4 Protective Orders 11 ▲ -35.3% -6 Support 49 ▲ -35.3% -6 Traffic 0 ▼ -100.0% -3					
Child Dependency 60 ▲ +57.9% +27.0% Child in Need of Services/Supervision 1 ↔ Custody and Visitation 77 ▲ -18.1% -17.0% Custody and Visitation 77 ▲ -18.1% -17.0% -17.0% -18.1% -18.1% -18.1% -18.1% -18.1% -18.1% -18.1% -18.1% -18.1% -18.1% -18.1% -18.1% -18.1% -18.1% -18.1% -18.1% -18.1% -18.	Category	Summary	Change	% Change	Absolute Change
Child in Need of Services/Supervision 1 → C Custody and Visitation 77 ▲ -18.1% -17 Delinquency 5 ▼ -37.5% -3 Juvenile Miscellaneous 1 → C Other 11 ▼ -8.3% -7 Protective Orders 11 ▲ -35.3% -6 Support 49 ▲ C Traffic 0 ▼ -100.0% -3	Adult Criminal	28	A	-50.0%	-28
Custody and Visitation 77 ▲ -18.1% -1 Delinquency 5 ▼ -37.5% -3 Juvenile Miscellaneous 1 ♥ 0 Other 11 ▼ -8.3% -4 Protective Orders 11 ▲ -35.3% -6 Support 49 ▲ 0 0 Traffic 0 ▼ -100.0% -3	Child Dependency	60	A	+57.9%	+22
Delinquency 5 ▼ -37.5% -3 Juvenile Miscellaneous 1 → (Other 11 ▼ -8.3% -3 Protective Orders 11 ▲ -35.3% -4 Support 49 ▲ (0 Traffic 0 ▼ -100.0% -3	Child in Need of Services/Supervision	1	\leftrightarrow		0
Juvenile Miscellaneous 1 → (0 Other 11 ▼ -8.3% -7 Protective Orders 11 △ -35.3% -6 Support 49 △ (0 Traffic 0 ▼ -100.0% -3	Custody and Visitation	77	A	-18.1%	-17
Other 11 ▼ -8.3% Protective Orders 11 ▲ -35.3% Support 49 ▲ 0 0 Traffic 0 ▼ -100.0% -3	Delinquency	5	▼	-37.5%	-3
Protective Orders 11 ▲ -35.3% -6 Support 49 ▲ 0 0 Traffic 0 ▼ -100.0% -3	Juvenile Miscellaneous	1	\leftrightarrow		0
Support 49 ▲ 0 Traffic 0 ▼ -100.0% -3	Other	11	▼	-8.3%	-1
Traffic 0 ▼ -100.0% -3	Protective Orders	11	A	-35.3%	-6
	Support	49	A		0
<i>GRAND TOTAL</i> 243 ▼ -12.9% -36	Traffic	0	▼	-100.0%	-3
	GRAND TOTAL	243	▼	-12.9%	-36

^{*} Compared to same time period as previous year

^{**} Case Type Categories are defined in the 2017 Virginia Judicial Workload Assessment

The data reported reflect the case management system. The case types reported may not necessitate judicial involvement.


January 2025 thru April 2025 Filings (Compared to January 2024 thru April 2024)

District: 16 FIPS: 113

January 2025 thru April 2025 Filings (Compared to January 2024 thru April 2024)

Orange

District: 16 FIPS: 137



Filings by Division & Code

Division	Case Type Description	Code	Summary	Change	% Change	Absolute Change
	Civil Support	VS	90	A	+1.1%	+1
Adult	Show Cause	SC	86	-	-23.9%	-27
	Misdemeanor	CM	79	À	+23.4%	+15
	Other	OT	57	₹	+16.3%	+8
	Family Abuse - Protective Order	FP	37	<u> </u>	+12.1%	+4
	Felony	CF	26	_	+160.0%	+16
	Capias	CA	25	<u> </u>	+47.1%	+8
	Motion - Protective Order	MP	5	\Leftrightarrow		-
	Non-Family Abuse Protective Order	AP	5	A	+66.7%	+2
	Restricted License for Non-Support	SL	3	A	_	+3
	Violation of Protective Order	PV	2	\leftrightarrow		-
	Remand Support	RS	1	▼	-75.0%	-3
	Bond Forfeiture	BF	0	▼	-100.0%	-1
	Total		416	A	6.7%	+26
Juvenile	Custody Visitation	CV	212	▼	-17.5%	-45
Javenne	Misdemeanor	DM	20	▼	-4.8%	-1
	Permanency Planning	PH	13	A	+8.3%	+1
	Traffic	T	10	A	+25.0%	+2
	Felony	DF	9	▼	-25.0%	-3
	Voluntary Continuing Services and Support A	•	9	A	+80.0%	+4
	Remand Custody	RC	7	\leftrightarrow		-
	Remand Visitation	RV	7	A	+16.7%	+1
	Status	ST	7	▼	-22.2%	-2
	Foster Care Review	FC	6	▼	-33.3%	-3
	Abuse and Neglect	AN	5	A	+66.7%	+2
	Child In Need of Services	CS	5	▼	-75.0%	-15
	Initial Foster Care	IF	4	A	+33.3%	+1
	Paternity	PT	4	▼	-20.0%	-1
	Truancy	TR	4	▼	-33.3%	-2
	Terminate Parental Rights	TP	2	▼	-85.7%	-12
	Other	OT	1		-75.0%	-3
	Temporary Detention Order	TD	1	_	-50.0%	-1
	Capias	CA	0		-100.0%	-1
	Civil Violation	CI	0		-100.0%	-5
	Emancipation	EP	0		-100.0%	-1
	Emergency Custody Order	EC	0		-100.0%	-1
	Motion - Protective Order	MP	0		-100.0%	-2
	Non-Family Abuse Protective Order	AP	0		-100.0%	-2
	Special Immigrant Juvenile Status Total	SI	0 326	▼	-100.0% - 21.8%	-2 -91
				•		
	GRAND TOTAL		742	▼	-8.1%	-65

Category	Summary	Change	% Change	Absolute Change
Adult Criminal	179	A	+3.5%	+6
Child Dependency	39	A	-15.2%	-7
Child in Need of Services/Supervision	9	▼	-65.4%	-17

^{*} Compared to same time period as previous year

^{**} Case Type Categories are defined in the 2017 Virginia Judicial Workload Assessment

The data reported reflect the case management system. The case types reported may not necessitate judicial involvement.

January 2025 thru April 2025 Filings (Compared to January 2024 thru April 2024)

Orange
District: 16 FIPS: 137

Custody and Visitation	216	▼	-17.6%	-46
Delinquency	29	▼	-14.7%	-5
Juvenile Miscellaneous	7	▼	-30.0%	-3
New to Workload Study	0	▼	-100.0%	-7
Other	74	▼	+1.4%	+1
Protective Orders	47	▼	+4.4%	+2
Support	132	A	+7.3%	+9
Traffic	10	A	+25.0%	+2
GRAND TOTAL	742	▼	-8.1%	-65

5/12/2025 1:02:01PM


^{*} Compared to same time period as previous year

 $^{^{\}star\star}$ Case Type Categories are defined in the 2017 Virginia Judicial Workload Assessment

Arlington at: 17 FIPS: 013

January 2025 thru April 2025 Filings (Compared to January 2024 thru April 2024)

District: 17



Filings by Division & Code

Division	Case Type Description	Code	Summary	Change	% Change	Absolute Change
Adult	Misdemeanor	CM	206	A	+40.1%	+59
Adult	Civil Support	VS	163	A	+10.1%	+15
	Show Cause	SC	131	A	+57.8%	+48
	Other	OT	112	▼	+21.7%	+20
	Felony	CF	87	A	+19.2%	+14
	Capias	CA	61	A	+79.4%	+27
	Family Abuse - Protective Order	FP	42	▼	-4.5%	-2
	Motion - Protective Order	MP	7	A	+40.0%	+2
	Non-Family Abuse Protective Order	AP	5	A	+25.0%	+1
	Restricted License for Non-Support	SL	5	A	-	+5
	Protective Order	PC	2	A	-	+2
	Violation Family Abuse Protective Order	PS	1	A	-	+1
	Violation of Protective Order	PV	0		-100.0%	-1
	Total		822	A	30.3%	+191
Juvenile	Custody Visitation	CV	331	A	+17.8%	+50
Javeille	Misdemeanor	DM	143	A	+17.2%	+21
	Felony	DF	96	▼	-14.3%	-16
	Civil Violation	CI	57	▼	-21.9%	-16
	Special Immigrant Juvenile Status	SI	49	A	+2,350.0%	+47
	Status	ST	46	▼	-9.8%	-5
	Abuse and Neglect	AN	34	▼	-8.1%	-3
	Traffic	T	30	A	+15.4%	+4
	Child In Need of Services	CS	28	A	+16.7%	+4
	Paternity	PT	28	A	+40.0%	+8
	Show Cause	SC	19	▼	-51.3%	-20
	Truancy	TR	16	▼	-50.0%	-16
	Permanency Planning	PH	15	▼	-37.5%	-9
	Foster Care Review	FC	12	A	+20.0%	+2
	Initial Foster Care	IF	10	A	+25.0%	+2
	Motion - Protective Order	MP	3	A	+200.0%	+2
	Non-Family Abuse Protective Order	AP	3	▼	-85.0%	-17
	Voluntary Continuing Services and Support	: Agreen VA	3	A	+50.0%	+1
	Protective Order	PC	2	A	-	+2
	Terminate Parental Rights	TP	2	▼	-77.8%	-7
	Capias	CA	1	▼	-80.0%	-4
	Other	ОТ	11	A	-	+1
	Emergency Custody Order	EC	0	▼	-100.0%	-1
	Entrustment	ET	0	▼	-100.0%	-4
	Family Abuse - Protective Order	FP	0	▼	-100.0%	-1
	Mental Commitment	MC	0	▼	-100.0%	-1
	Relief of Custody	CR	0	▼	-100.0%	-1
	Temporary Detention Order	TD	0		-100.0%	-1
	Total		929	A	2.4%	+22
	GRAND TOTAL		1,751	A	13.8%	+213

5/12/2025 1:02:01PM

^{*} Compared to same time period as previous year

^{**} Case Type Categories are defined in the 2017 Virginia Judicial Workload Assessment

January 2025 thru April 2025 Filings (Compared to January 2024 thru April 2024)

ArlingtonDistrict: 17 FIPS: 013

Filings by Major Case Category**				
Category	Summary	Change	% Change	Absolute Change
Adult Criminal	422	A	+37.9%	+116
Child Dependency	76	▼	-20.0%	-19
Child in Need of Services/Supervision	52	\leftrightarrow	-16.1%	-10
Custody and Visitation	359	A	+19.3%	+58
Delinquency	253	A	-7.0%	-19
Juvenile Miscellaneous	46	▼	-9.8%	-5
New to Workload Study	106	A	+41.3%	+31
Other	113	A	+18.9%	+18
Protective Orders	60	A	-20.0%	-15
Support	234	A	+30.0%	+54
Traffic	30	A	+15.4%	+4
GRAND TOTAL	1,751	A	13.8%	+213


^{*} Compared to same time period as previous year

 $^{^{\}star\star}$ Case Type Categories are defined in the 2017 Virginia Judicial Workload Assessment

Falls Church

January 2025 thru April 2025 Filings (Compared to January 2024 thru April 2024)

District: 17 FIPS: 610



Filings by Division & Code

Division	Case Type Description	Code	Summary	Change	% Change	Absolute Change
Adult	Misdemeanor	CM	7	A	+133.3%	+4
Aduit	Other	ОТ	5	A	+25.0%	+1
	Civil Support	VS	2	\Leftrightarrow		-
	Family Abuse - Protective Order	FP	1	\Leftrightarrow		-
	Capias	CA	0	▼	-100.0%	-1
	Show Cause	SC	0	▼	-100.0%	-1
	Total		15	A	25.0%	+3
Juvenile	Custody Visitation	CV	7	A	+250.0%	+5
Juvernie	Misdemeanor	DM	4	▼	-50.0%	-4
	Felony	DF	3	A	+50.0%	+1
	Status	ST	2	A	+100.0%	+1
	Traffic	Т	2	▼	-66.7%	-4
	Abuse and Neglect	AN	1	A	-	+1
	Child In Need of Services	CS	0	▼	-100.0%	-1
	Special Immigrant Juvenile Status	SI	0		-100.0%	-1
	Total		19	▼	-9.5%	-2
	GRAND TOTAL		34	A	3.0%	+1

Category	Summary	Change	% Change	Absolute Change
Adult Criminal	7	▼	+40.0%	+2
Child Dependency	1	A	-	+1
Child in Need of Services/Supervision	0	▼	-100.0%	-1
Custody and Visitation	7	A	+250.0%	+5
Delinquency	7	\leftrightarrow	-30.0%	-3
Juvenile Miscellaneous	2	A	+100.0%	+1
New to Workload Study	0	▼	-100.0%	-1
Other	5	A	+25.0%	+1
Protective Orders	1	\leftrightarrow		0
Support	2	\leftrightarrow		0
Traffic	2	▼	-66.7%	-4
GRAND TOTAL	34	A	3.0%	+1

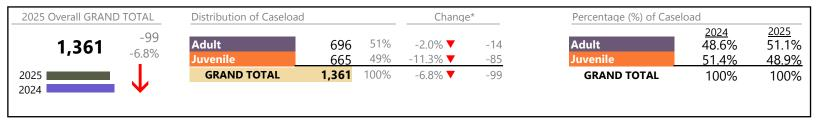
^{*} Compared to same time period as previous year

^{**} Case Type Categories are defined in the 2017 Virginia Judicial Workload Assessment

Alexandria

January 2025 thru April 2025 Filings (Compared to January 2024 thru April 2024)

District: 18 FIPS: 510



Filings by Division & Code

Division	Case Type Description	Code	Summary	Change	% Change	Absolute Change
Adult	Misdemeanor	CM	177	▼	-3.8%	-7
Addit	Civil Support	VS	161	A	+8.1%	+12
	Other	OT	157	▼	-7.1%	-12
	Felony	CF	49	\leftrightarrow		-
	Family Abuse - Protective Order	FP	44	▼	-26.7%	-16
	Show Cause	SC	40	A	+8.1%	+3
	Capias	CA	28	A	-17.6%	-6
	Protective Order	PC	16	A	+45.5%	+5
	Motion - Protective Order	MP	11	A	+120.0%	+6
	Restricted License for Non-Support	SL	5	A	-	+5
	Non-Family Abuse Protective Order	AP	4	A	+300.0%	+3
	Violation of Protective Order	PV	3	\leftrightarrow		-
	Bond Forfeiture	BF	1	▼	-87.5%	-7
	Total		696	▼	-2.0%	-14
Juvenile	Custody Visitation	CV	294	▼	-18.1%	-65
Javenne	Misdemeanor	DM	109	A	+5.8%	+6
	Felony	DF	67	A	+42.6%	+20
	Status	ST	55	▼	-22.5%	-16
	Paternity	PT	35	A	+150.0%	+21
	Truancy	TR	14	A	+40.0%	+4
	Foster Care Review	FC	13	▼	-18.8%	-3
	Traffic	Т	13	▼	-35.0%	-7
	Abuse and Neglect	AN	12	A	+140.0%	+7
	Initial Foster Care	IF	9	▼	-25.0%	-3
	Temporary Detention Order	TD	9	A	+200.0%	+6
	Motion - Protective Order	MP	7	▼	-46.2%	-6
	Permanency Planning	PH	7	▼	-63.2%	-12
	Emergency Custody Order	EC	5	A	+150.0%	+3
	Voluntary Continuing Services and Suppor	t Agreen VA	5	A	+150.0%	+3
	Other	ОТ	3	▼	-50.0%	-3
	Relief of Custody	CR	3	A	+200.0%	+2
	Special Immigrant Juvenile Status	SI	3	▼	-83.3%	-15
	Non-Family Abuse Protective Order	AP	2	▼	-80.0%	-8
	Civil Violation	CI	0	▼	-100.0%	-4
	Family Abuse - Protective Order	FP	0	▼	-100.0%	-2
	Show Cause	SC	0	▼	-100.0%	-7
	Terminate Parental Rights	TP	0	▼	-100.0%	-6
	Total		665	▼	-11.3%	-85
	GRAND TOTAL		1,361	▼	-6.8%	-99

Category	Summary	Change	% Change	Absolute Change
Adult Criminal	296	▼	-5.4%	-17
Child Dependency	49	A	-19.7%	-12
Child in Need of Services/Supervision	14	A	+40.0%	+4
Custody and Visitation	329	A	-11.8%	-44
Delinquency	176	▼	+12.1%	+19

^{*} Compared to same time period as previous year

^{**} Case Type Categories are defined in the 2017 Virginia Judicial Workload Assessment

The data reported reflect the case management system. The case types reported may not necessitate judicial involvement.

CPSS - JCMS CASELOAD STATISTICS OF THE JUVENILE & DOMESTIC RELATIONS DISTRICT COURTS
January 2025 thru April 2025 Filings (Compared to January 2024 thru April 2024)

Alexandria District: 18 FIPS: 510

		<u> </u>		
Juvenile Miscellaneous	55	▼	-22.5%	-16
New to Workload Study	3	▼	-86.4%	-19
Other	174	A	-3.3%	-6
Protective Orders	68	A	-25.3%	-23
Support	184	A	+13.6%	+22
Traffic	13	▼	-35.0%	-7
GRAND TOTAL	1,361	▼	-6.8%	-99

1,361

^{*} Compared to same time period as previous year

^{**} Case Type Categories are defined in the 2017 Virginia Judicial Workload Assessment

January 2025 thru April 2025 Filings (Compared to January 2024 thru April 2024)

Fairfax District: 19 FIPS: 059

2025 Overall GRAND TOTAL Distribution of Caseload Change* Percentage (%) of Caseload 2025 <u>2024</u> -290 47% Adult 47.3% 7,949 Adult 3,760 -4.6% **T** -182 47.8% -3.5% 53% -2.5% **T** -108 Juvenile 52.2% Juvenile 4,189 52.7% 7,949 2025 **GRAND TOTAL** 100% -3.5% **T** -290 **GRAND TOTAL** 100% 100% 2024

Filings by Division & Code

Division	Case Type Description	Code	Summary	Change	% Change	Absolute Change
Adult	Misdemeanor	CM	984	▼	-7.8%	-83
Addit	Civil Support	VS	763	A	+12.0%	+82
	Other	ОТ	595	▼	-19.8%	-147
	Show Cause	SC	452	A	+14.1%	+56
	Felony	CF	371	▼	-19.9%	-92
	Family Abuse - Protective Order	FP	341	▼	-6.6%	-24
	Capias	CA	189	A	+17.4%	+28
	Remand Support	RS	27	A	+22.7%	+5
	Non-Family Abuse Protective Order	AP	19	▼	-5.0%	-1
	Protective Order	PC	15	▼	-28.6%	-6
	Violation of Protective Order	PV	3	\leftrightarrow		-
	Violation Family Abuse Protective Order	PS	1	\Leftrightarrow		-
	Total		3,760	▼	-4.6%	-182
Juvenile	Custody Visitation	CV	1,763	▼	-0.6%	-10
Javenne	Misdemeanor	DM	487	▼	-9.3%	-50
	Status	ST	466	A	-27.5%	-177
	Traffic	T	433	A	+40.6%	+125
	Special Immigrant Juvenile Status	SI	284	A	+111.9%	+150
	Felony	DF	225	▼	-20.8%	-59
	Permanency Planning	PH	81	A	+24.6%	+16
	Temporary Detention Order	TD	77	A	+2.7%	+2
	Show Cause	SC	52	▼	+2.0%	+1
	Foster Care Review	FC	48	A	+29.7%	+11
	Abuse and Neglect	AN	46	▼	-16.4%	-9
	Terminate Parental Rights	TP	38	A	+90.0%	+18
	Paternity	PT	35	▼	-52.1%	-38
	Remand Custody	RC	29	A	+16.0%	+4
	Remand Visitation	RV	29	A	+16.0%	+4
	Voluntary Continuing Services and Support	Agreen VA	21	A	+162.5%	+13
	Initial Foster Care	IF	17	▼	-39.3%	-11
	Capias	CA	13	▼	-73.5%	-36
	Emergency Custody Order	EC	10	A	+11.1%	+1
	Non-Family Abuse Protective Order	AP	10	▼	-73.0%	-27
	Truancy	TR	10	▼	-28.6%	-4
	Civil Violation	CI	6	▼	-77.8%	-21
	Family Abuse - Protective Order	FP	4	A	+300.0%	+3
	Motion - Protective Order	MP	2	▼	-50.0%	-2
	Juvenile Support	JS	1	A	-	+1
	Protective Order	PC	1	\Leftrightarrow		_
	Relief of Custody	CR	1	A	_	+1
	Child In Need of Services	CS	0	▼	-100.0%	-5
	Emancipation	EP	0	▼	-100.0%	-1
	Entrustment	ET	Ő	· ▼	-100.0%	-2
	Other	OT	0	▼	-100.0%	-6
	Total		4,189	▼	-2.5%	-108
	GRAND TOTAL		7,949	▼	-3.5%	-290

^{*} Compared to same time period as previous year

^{**} Case Type Categories are defined in the 2017 Virginia Judicial Workload Assessment

January 2025 thru April 2025 Filings (Compared to January 2024 thru April 2024)

Fairfax
District: 19 FIPS: 059


Filings by Major Case Category**				
Category	Summary	Change	% Change	Absolute Change
Adult Criminal	1,715	▼	-10.0%	-191
Child Dependency	252	A	+17.2%	+37
Child in Need of Services/Supervision	11	▼	-47.6%	-10
Custody and Visitation	1,799	▼	-2.9%	-53
Delinquency	776	▼	-15.1%	-138
Juvenile Miscellaneous	466	A	-27.6%	-178
New to Workload Study	290	A	+80.1%	+129
Other	767	▼	-15.2%	-137
Protective Orders	376	A	-11.9%	-51
Support	1,064	A	+20.0%	+177
Traffic	433	A	+40.6%	+125
GRAND TOTAL	7,949		-3.5%	-290

^{*} Compared to same time period as previous year

^{**} Case Type Categories are defined in the 2017 Virginia Judicial Workload Assessment

January 2025 thru April 2025 Filings (Compared to January 2024 thru April 2024)

Fauquier
District: 20 FIPS: 061



Filings by Division & Code

Division	Case Type Description	Code	Summary	Change	% Change	Absolute Change
Adult	Civil Support	VS	75	▼	-8.5%	
Aduit	Misdemeanor	CM	66	▼	-8.3%	-
	Show Cause	SC	62	▼	-17.3%	-1
	Other	OT	35	A	-12.5%	-
	Family Abuse - Protective Order	FP	26	▼	-23.5%	
	Felony	CF	15	\leftrightarrow		
	Capias	CA	12	▼	-40.0%	-
	Remand Support	RS	10	▼	-9.1%	-
	Motion - Protective Order	MP	8	\leftrightarrow		
	Violation of Protective Order	PV	4	A	-	+-
	Non-Family Abuse Protective Order	AP	1	A	-	+
	Protective Order	PC	0	▼	-100.0%	=
	Total		314	▼	-12.3%	-4
luvenile	Custody Visitation	CV	261	▼	-19.4%	-63
uveille	Misdemeanor	DM	63	▼	-4.5%	-
	Traffic	T	37	▼	-32.7%	-1
	Remand Visitation	RV	16	A	+33.3%	+
	Remand Custody	RC	15	A	+15.4%	+
	Abuse and Neglect	AN	14	▼	-12.5%	-
	Foster Care Review	FC	14	A	+27.3%	+
	Felony	DF	5	▼	-37.5%	-
	Paternity	PT	5	A	+150.0%	+
	Permanency Planning	PH	5	A	+150.0%	+
	Entrustment	ET	4	A	+33.3%	+
	Motion - Protective Order	MP	4	▼	-20.0%	-
	Terminate Parental Rights	TP	4	▼	-20.0%	-
	Truancy	TR	4	A	+100.0%	+
	Civil Violation	CI	3	A	+50.0%	+
	Temporary Detention Order	TD	3	A	+200.0%	+
	Family Abuse - Protective Order	FP	2	A	-	+
	Show Cause	SC	2	A	-	+
	Initial Foster Care	IF	1	▼	-75.0%	-
	Status	ST	1	▼	-66.7%	-
	Voluntary Continuing Services and Support	t Agreen VA	1	▼	-66.7%	-
	Child at Risk	RI	0	▼	-100.0%	
	Child In Need of Services	CS	0	▼	-100.0%	-
	Non-Family Abuse Protective Order	AP	0	▼	-100.0%	-
	Relief of Custody	CR	0	▼	-100.0%	-
	Total		464	▼	-15.9%	-88
	GRAND TOTAL		778	▼	-14.5%	-132

Category	Summary	Change	% Change	Absolute Change
Adult Criminal	133	A	-15.8%	-25
Child Dependency	43	▼	-15.7%	-8
Child in Need of Services/Supervision	5	A	-28.6%	-2
Custody and Visitation	266	A	-18.4%	-60

^{*} Compared to same time period as previous year

^{**} Case Type Categories are defined in the 2017 Virginia Judicial Workload Assessment

The data reported reflect the case management system. The case types reported may not necessitate judicial involvement.

CPSS - JCMS CASELOAD STATISTICS OF THE JUVENILE & DOMESTIC RELATIONS DISTRICT COURT
January 2025 thru April 2025 Filings (Compared to January 2024 thru April 2024)

Fauquier District: 20 FIPS: 061

Delinquency	69	A	-6.8%	-5
Juvenile Miscellaneous	1	▼	-66.7%	-2
New to Workload Study	3	A	+50.0%	+1
Other	79	A	+2.6%	+2
Protective Orders	41	A	-18.0%	-9
Support	101	▼	-5.6%	-6
Traffic	37	▼	-32.7%	-18
GRAND TOTAL	778	▼	-14.5%	-132

The data reported reflect the case management system. The case types reported may not necessitate judicial involvement.

^{*} Compared to same time period as previous year

^{**} Case Type Categories are defined in the 2017 Virginia Judicial Workload Assessment

Loudoun District: 20 FIPS: 107

January 2025 thru April 2025 Filings (Compared to January 2024 thru April 2024)

2024 48.2% 2025 45.7%



Filings by Division & Code

	Civil Violation Total	CI		▼	-100.0% - 2.6%	-1 -31
	Voluntary Continuing Services and Support	rt Agreen VA	1	A	100.00/	+1
	Other	ОТ	1	_	_	+1
	Entrustment	ET	<u> </u>	•		+2
	Initial Foster Care Relief of Custody	IF CR	2	•	-75.0%	-6 +2
	Family Abuse - Protective Order	FP	3	_	7E 00/	+3 -6
	Non-Family Abuse Protective Order	AP	4	A	+33.3%	+1
	Motion - Protective Order	MP	4	V	-33.3%	-2
	Emergency Custody Order	EC	4		-33.3%	-2
	Terminate Parental Rights	TP	5	V	-72.2%	-13
	Status	ST	6	▼	-53.8%	-7
	Paternity	PT	6	▼	-33.3%	-3
	Child In Need of Services	CS	6	A	+50.0%	+2
	Show Cause	SC	7	A	-22.2%	-2
	Capias	CA	8	A	+300.0%	+6
	Temporary Detention Order	TD	9	▼	-47.1%	-8
	Foster Care Review	FC	10	\leftrightarrow		-
	Permanency Planning	PH	12	\Leftrightarrow	1 30.0 /6	-
	Abuse and Neglect	AN	12	A	+50.0%	+0
	Remand Visitation	RV	19	A	+300.0%	+15
	Remand Custody Truancy	TR	25 20	A	+127.3% +300.0%	+14
	Special Immigrant Juvenile Status	SI RC	40	A	+127.3%	+40 +14
	Mental Commitment	MC	44	A	+528.6%	+37
	Felony	DF	46	V	-28.1%	-18
	Traffic	Т	156	▼	-14.8%	-27
Javenne	Misdemeanor	DM	188	▼	-3.6%	-7
Juvenile	Custody Visitation	CV	508	▼	-12.1%	-70
	Total		966	▼	-11.9%	-131
	Restricted License for Non-Support	SL	0	▼	-100.0%	-1
	Non-Family Abuse Protective Order	AP	5	A	+400.0%	+4
	Violation of Protective Order	PV	7	▼	-12.5%	-1
	Motion - Protective Order	MP	10	▼	-41.2%	-7
	Remand Support	RS	12	<u> </u>	+33.3%	+3
	Capias	CA	45		-26.2%	-16
	Family Abuse - Protective Order	FP	97	•	-10.2%	-11
	Felony	CF	113		+8.7%	+9
	Civil Support Other	VS OT	166 135	*	-8.8% -23.3%	-16 -41
	Show Cause	SC	181	<u> </u>	+8.4%	+14
Adult	Misdemeanor	CM	195	V	-25.9%	-68
Division	Case Type Description	Code	Summary	Change	% Change	Absolute Change

^{*} Compared to same time period as previous year

^{**} Case Type Categories are defined in the 2017 Virginia Judicial Workload Assessment

January 2025 thru April 2025 Filings (Compared to January 2024 thru April 2024)

Loudoun District: 20 FIPS: 107

Filings by Major Case Category**				
Category	Summary	Change	% Change	Absolute Change
Adult Criminal	472	▼	-13.7%	-75
Child Dependency	45	A	-19.6%	-11
Child in Need of Services/Supervision	27	A	+200.0%	+18
Custody and Visitation	514	▼	-12.4%	-73
Delinquency	248	A	-8.1%	-22
Juvenile Miscellaneous	6	▼	-53.8%	-7
New to Workload Study	40	A	+3,900.0%	+39
Other	249	A	+5.1%	+12
Protective Orders	123	A	-8.9%	-12
Support	235	▼	-1.7%	-4
Traffic	156	▼	-14.8%	-27
GRAND TOTAL	2,115	▼	-7.1%	-162

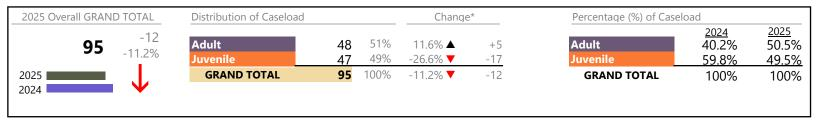
^{*} Compared to same time period as previous year

^{**} Case Type Categories are defined in the 2017 Virginia Judicial Workload Assessment

January 2025 thru April 2025 Filings (Compared to January 2024 thru April 2024)

Rappahannock

District: 20 FIPS: 157



Filings by Division & Code

Division	Case Type Description	Code	Summary	Change	% Change	Absolute Change
Adult	Misdemeanor	CM	11	A	+37.5%	+3
Aduit	Other	ОТ	9	A	+12.5%	+1
	Civil Support	VS	8	▼	-11.1%	-1
	Show Cause	SC	8	A	+100.0%	+4
	Family Abuse - Protective Order	FP	5	A	+66.7%	+2
	Felony	CF	5	▼	-28.6%	-2
	Capias	CA	1	A	-	+1
	Motion - Protective Order	MP	1	\leftrightarrow		-
	Remand Support	RS	0	▼	-100.0%	-3
	Total		48	A	11.6%	+5
Juvenile	Custody Visitation	CV	21	▼	-30.0%	-9
Juvernie	Misdemeanor	DM	9	A	+12.5%	+1
	Traffic	T	8	▼	-38.5%	-5
	Remand Visitation	RV	4	▼	-33.3%	-2
	Foster Care Review	FC	2	A	-	+2
	Paternity	PT	1	A	-	+1
	Permanency Planning	PH	1	A	-	+1
	Show Cause	SC	1	A	-	+1
	Initial Foster Care	IF	0	▼	-100.0%	-1
	Remand Custody	RC	0	▼	-100.0%	-6
	Total		47	▼	-26.6%	-17
	GRAND TOTAL		95	▼	-11.2%	-12

Category	Summary	Change	% Change	Absolute Change
Adult Criminal	24	A	+41.2%	+7
Child Dependency	3	A	+200.0%	+2
Child in Need of Services/Supervision	1	A	-	+1
Custody and Visitation	22	A	-26.7%	-8
Delinquency	9	A	+12.5%	+1
Other	13	▼	-43.5%	-10
Protective Orders	6	A	+50.0%	+2
Support	9	▼	-18.2%	-2
Traffic	8	▼	-38.5%	-5
GRAND TOTAL	95	V	-11.2%	-12

^{*} Compared to same time period as previous year

^{**} Case Type Categories are defined in the 2017 Virginia Judicial Workload Assessment

January 2025 thru April 2025 Filings (Compared to January 2024 thru April 2024)

District: 21 FIPS: 089

2025 Overall GRAND TOTAL Distribution of Caseload Change* Percentage (%) of Caseload 2025 <u>2024</u> -41 Adult 51% 51.4% 1,305 Adult 671 1.8% ▲ +12 49.0% -3.0% 49% -7.7% **▼** -53 51.0% Juvenile 634 Juvenile <u>48.6%</u> 2025 **GRAND TOTAL** 1,305 100% -3.0% **T** -41 **GRAND TOTAL** 100% 100% 2024

Filings by Division & Code

Division	Case Type Description	Code	Summary	Change	% Change	Absolute Change
	Show Cause		185		+86.9%	
Adult	Civil Support	SC VS		A	+86.9% -23.3%	+86 -47
	Misdemeanor	CM	155	· ·	-23.3%	-47
			110	*	-12.7%	
	Other	OT FP	69			-27
	Family Abuse - Protective Order		46	_	+17.9%	+7
	Felony	CF	45	<u> </u>	+40.6%	+13
	Capias	CA	37		-5.1% -16.7%	-2
	Motion - Protective Order	MP	10	V		-2
	Non-Family Abuse Protective Order	AP	5	A	+25.0%	+1
	Violation of Protective Order	PV	4		+300.0%	+3
	Protective Order	PC	2	▼	-50.0%	-2
	Remand Support	RS	2	<u> </u>	+100.0%	+1
	Restricted License for Non-Support	SL	1	▼	-66.7%	-2
	Bond Forfeiture	BF	0	•	-100.0%	-1
	Total		671		1.8%	+12
Juvenile	Custody Visitation	CV	390	▼	-14.5%	-66
	Misdemeanor	DM	48	A	+45.5%	+15
	Abuse and Neglect	AN	23	▼	-30.3%	-10
	Foster Care Review	FC	22	▼	-21.4%	-6
	Status	ST	22	▼	-15.4%	-4
	Permanency Planning	PH	21	A	+16.7%	+3
	Felony	DF	17	A	+240.0%	+12
	Paternity	PT	17	▼	-15.0%	-3
	Terminate Parental Rights	TP	17	A	+325.0%	+13
	Temporary Detention Order	TD	11	A	+10.0%	+1
	Initial Foster Care	IF	9	▼	-18.2%	-2
	Traffic	T	8	▼	-70.4%	-19
	Remand Custody	RC	6	A	+100.0%	+3
	Remand Visitation	RV	6	A	+100.0%	+3
	Relief of Custody	CR	5	A	+400.0%	+4
	Emergency Custody Order	EC	2	A	+100.0%	+1
	Motion - Protective Order	MP	2	A	-	+2
	Non-Family Abuse Protective Order	AP	2	A	-	+2
	Other	OT	2	A	-	+2
	Capias	CA	1	▼	-50.0%	-1
	Child In Need of Services	CS	1	\leftrightarrow		_
	Entrustment	ET	1	A	-	+1
	Truancy	TR	1	A	-	+1
	Emancipation	EP	0	▼	-100.0%	-1
	Mental Commitment	MC	Ő	▼	-100.0%	-1
	Special Immigrant Juvenile Status	SI	Õ	V	-100.0%	-3
	Total		634	▼	-7.7%	-53
	GRAND TOTAL		1,305		-3.0%	-41
	ONAITO TOTAL		1,303		-3.070	-41

^{*} Compared to same time period as previous year

^{**} Case Type Categories are defined in the 2017 Virginia Judicial Workload Assessment

January 2025 thru April 2025 Filings (Compared to January 2024 thru April 2024)

Henry
District: 21 FIPS: 089

Filings by Major Case Category**				
Category	Summary	Change	% Change	Absolute Change
Adult Criminal	242	A	-7.6%	-20
Child Dependency	98	A	+3.2%	+3
Child in Need of Services/Supervision	2	A	+100.0%	+1
Custody and Visitation	407	▼	-14.5%	-69
Delinquency	66	A	+65.0%	+26
Juvenile Miscellaneous	23	A	-14.8%	-4
New to Workload Study	0	▼	-100.0%	-3
Other	97	A	-15.7%	-18
Protective Orders	65	A	+18.2%	+10
Support	297	A	+21.2%	+52
Traffic	8	▼	-70.4%	-19
GRAND TOTAL	1,305		-3.0%	-41

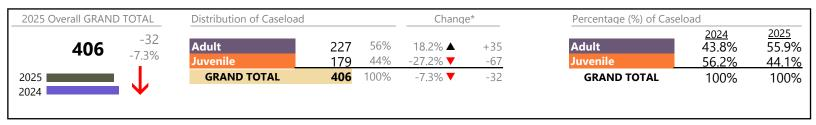
^{*} Compared to same time period as previous year

^{**} Case Type Categories are defined in the 2017 Virginia Judicial Workload Assessment

Martinsville

January 2025 thru April 2025 Filings (Compared to January 2024 thru April 2024)

District: 21 FIPS: 690



Filings by Division & Code

95 27 2101010						
Division	Case Type Description	Code	Summary	Change	% Change	Absolute Change
Adult	Show Cause	SC	89	A	+89.4%	+42
Addit	Civil Support	VS	38	▼	-37.7%	-23
	Misdemeanor	CM	33	▼	-2.9%	-1
	Other	OT	23	\leftrightarrow		-
	Felony	CF	18	A	+80.0%	+8
	Capias	CA	11	A	+57.1%	+4
	Family Abuse - Protective Order	FP	7	A	+75.0%	+3
	Motion - Protective Order	MP	5	A	+150.0%	+3
	Protective Order	PC	1	\leftrightarrow		-
	Restricted License for Non-Support	SL	1	A	-	+1
	Violation of Protective Order	PV	1	▼	-66.7%	-2
	Total		227	A	18.2%	+35
Juvenile	Custody Visitation	CV	117	▼	-23.0%	-35
Javenne	Misdemeanor	DM	14	▼	-41.7%	-10
	Abuse and Neglect	AN	9	A	+800.0%	+8
	Traffic	T	8	\Leftrightarrow		-
	Felony	DF	7	▼	-53.3%	-8
	Capias	CA	4	A	+300.0%	+3
	Emergency Custody Order	EC	4	A	+33.3%	+1
	Paternity	PT	3	▼	-62.5%	-5
	Temporary Detention Order	TD	3	▼	-40.0%	-2
	Child In Need of Services	CS	2	A	-	+2
	Foster Care Review	FC	2	A	+100.0%	+1
	Permanency Planning	PH	2	▼	-71.4%	-5
	Initial Foster Care	IF	1	\Leftrightarrow		-
	Non-Family Abuse Protective Order	AP	1	A	_	+1
	Truancy	TR	1	▼	-83.3%	-5
	Voluntary Continuing Services and Suppor	t Agreen VA	1	A	-	+1
	Child at Risk	RI	0	▼	-100.0%	-7
	Motion - Protective Order	MP	0	▼	-100.0%	-3
	Relief of Custody	CR	0	▼	-100.0%	-1
	Remand Custody	RC	0	▼	-100.0%	-1
	Remand Visitation	RV	0	▼	-100.0%	-1
	Status	ST	0	▼	-100.0%	-1
	Total		179	▼	-27.2%	-67
	GRAND TOTAL		406	▼	-7.3%	-32

· · · · · · · · · · · · · · · · · · ·				
Category	Summary	Change	% Change	Absolute Change
Adult Criminal	97	A	+16.9%	+14
Child Dependency	15	A	-16.7%	-3
Child in Need of Services/Supervision	3	A	-50.0%	-3
Custody and Visitation	120	▼	-25.0%	-40
Delinquency	25	A	-37.5%	-15
Juvenile Miscellaneous	0	▼	-100.0%	-1
Other	30	▼	-9.1%	-3

^{*} Compared to same time period as previous year

^{**} Case Type Categories are defined in the 2017 Virginia Judicial Workload Assessment

The data reported reflect the case management system. The case types reported may not necessitate judicial involvement.

CPSS - JCMS CASELOAD STATISTICS OF THE JUVENILE & DOMESTIC RELATIONS DISTRICT COURTS	Martinsville			
January 2025 thru April 2025 Filings (Compared to January 2024 thru April 2024)	District: 21	FIPS: 690		

Protective Orders	13	A	+44.4%	+4
Support	95	A	+18.8%	+15
Support Traffic	8	\leftrightarrow		0
GRAND TOTAL	406	▼	-7.3%	-32


^{*} Compared to same time period as previous year

^{**} Case Type Categories are defined in the 2017 Virginia Judicial Workload Assessment

January 2025 thru April 2025 Filings (Compared to January 2024 thru April 2024)

Patrick

District: 21 FIPS: 141



Filings by Division & Code

Division	Case Type Description	Code	Summary	Change	% Change	Absolute Change
Adult	Civil Support	VS	53	A	+20.5%	+ (
Addit	Misdemeanor	CM	48	A	+9.1%	+4
	Show Cause	SC	44	A	+33.3%	+1
	Other	ОТ	17	A	+13.3%	+
	Family Abuse - Protective Order	FP	16	A	+6.7%	+
	Felony	CF	11	▼	-60.7%	-1
	Capias	CA	6	A	+200.0%	+
	Motion - Protective Order	MP	3	▼	-57.1%	-
	Remand Support	RS	2	\Leftrightarrow		
	Restricted License for Non-Support	SL	1	A	-	+
	Violation Family Abuse Protective Order	PS	1	A	-	+
	Non-Family Abuse Protective Order	AP	0	▼	-100.0%	-
	Total		202	A	5.8%	+1
Juvenile	Custody Visitation	CV	153	▼	-11.6%	-2
Javenne	Permanency Planning	PH	19	▼	-9.5%	-
	Abuse and Neglect	AN	15	▼	-64.3%	-2
	Misdemeanor	DM	11	A	+120.0%	+
	Traffic	Т	8	A	+33.3%	+
	Paternity	PT	7	\Leftrightarrow		
	Terminate Parental Rights	TP	4	▼	-66.7%	-
	Emergency Custody Order	EC	3	A	+200.0%	+
	Remand Custody	RC	3	▼	-57.1%	-
	Remand Visitation	RV	3	▼	-57.1%	-
	Status	ST	3	A	-	+
	Temporary Detention Order	TD	3	A	+200.0%	+
	Family Abuse - Protective Order	FP	2	A	-	+
	Felony	DF	2	A	+100.0%	+
	Relief of Custody	CR	2	A	-	+
	Voluntary Continuing Services and Support	Agreen VA	2	\leftrightarrow		
	Entrustment	ET	1	A	-	+
	Motion - Protective Order	MP	1	▼	-66.7%	-
	Non-Family Abuse Protective Order	AP	1	\Leftrightarrow		
	Show Cause	SC	1	A	-	+
	Capias	CA	0	▼	-100.0%	-
	Child In Need of Services	CS	0	▼	-100.0%	-
	Foster Care Review	FC	0	▼	-100.0%	-1
	Initial Foster Care	IF	0	▼	-100.0%	-
	Total		244	▼	-21.0%	-6!
	GRAND TOTAL		446	▼	-10.8%	-54

Category	Summary	Change	% Change	Absolute Change
Adult Criminal	77	A	-23.0%	-23
Child Dependency	43	A	-54.7%	-52
Child in Need of Services/Supervision	0	▼	-100.0%	-1
Custody and Visitation	160	▼	-11.1%	-20
Delinquency	14	A	+100.0%	+7

^{*} Compared to same time period as previous year

^{**} Case Type Categories are defined in the 2017 Virginia Judicial Workload Assessment

The data reported reflect the case management system. The case types reported may not necessitate judicial involvement.

CPSS - JCMS CASELOAD STATISTICS OF THE JUVENILE & DOMESTIC RELATIONS DISTRICT COURTS
January 2025 thru April 2025 Filings (Compared to January 2024 thru April 2024)

District: 21 FIPS: 141

Patrick

Juvenile Miscellaneous	3	A	-	+3
Other	31	A	-6.1%	-2
Protective Orders	23	A	-14.8%	-4
Support	87	A	+70.6%	+36
Traffic	8	A	+33.3%	+2
GRAND TOTAL	446	▼	-10.8%	-54

5/12/2025 1:02:01PM

^{*} Compared to same time period as previous year

^{**} Case Type Categories are defined in the 2017 Virginia Judicial Workload Assessment

January 2025 thru April 2025 Filings (Compared to January 2024 thru April 2024)

Danville District: 22 FIPS: 590

2025 Overall GRAND TOTAL Distribution of Caseload Change* Percentage (%) of Caseload 2025 70.6% <u>2024</u> +145 Adult 71% 1,393 Adult 983 22.9% 🔺 +183 64.1% 11.6% 29% -8.5% **T** -38 35.9% Juvenile 410 Juvenile <u> 29.4%</u> **GRAND TOTAL GRAND TOTAL** 1,393 2025 100% 11.6% ▲ +145100% 100% 2024

Filings by Division & Code

Division	Case Type Description	Code	Summary	Change	% Change	Absolute Change
Adult	Show Cause	SC	236	A	+114.5%	+126
Addit	Misdemeanor	CM	229	A	+4.6%	+10
	Other	OT	181	A	+4.0%	+ 7
	Civil Support	VS	111	A	+2.8%	+3
	Capias	CA	110	▼	-1.8%	-2
	Family Abuse - Protective Order	FP	59	A	+126.9%	+33
	Felony	CF	47	A	+11.9%	+ [
	Non-Family Abuse Protective Order	AP	6	A	+20.0%	+ ′
	Restricted License for Non-Support	SL	2	A	-	+2
	Motion - Protective Order	MP	1	▼	-50.0%	
	Violation of Protective Order	PV	1	▼	-50.0%	-1
	Total		983	A .	22.9%	+183
Juvenile	Custody Visitation	CV	149	▼	-29.0%	-61
Javenne	Truancy	TR	75	A	+70.5%	+31
	Misdemeanor	DM	55	▼	-30.4%	-24
	Felony	DF	30	▼	-25.0%	-10
	Status	ST	26	A	+36.8%	+7
	Permanency Planning	PH	12	\Leftrightarrow		
	Paternity	PT	10	A	+66.7%	+4
	Traffic	T	9	A	+12.5%	+ 1
	Initial Foster Care	IF	8	A	+100.0%	+4
	Terminate Parental Rights	TP	6	A	+50.0%	+2
	Foster Care Review	FC	5	A	+66.7%	+2
	Other	OT	5	A	-	+ 5
	Child In Need of Services	CS	4	A	+100.0%	+2
	Family Abuse - Protective Order	FP	4	A	-	+4
	Mental Commitment	MC	4	A	+300.0%	+3
	Abuse and Neglect	AN	3	A	+50.0%	+1
	Non-Family Abuse Protective Order	AP	2	▼	-60.0%	-3
	Temporary Detention Order	TD	2	▼	-33.3%	-1
	Special Immigrant Juvenile Status	SI	1	A	-	+ 1
	Civil Violation	CI	0	▼	-100.0%	-3
	Emancipation	EP	0	▼	-100.0%	-1
	Emergency Custody Order	EC	0	▼	-100.0%	-1
	Entrustment	ET	0	▼	-100.0%	-1
	Total		410	▼	-8.5%	-38
	GRAND TOTAL		1,393	A	11.6%	+145

Filings by Major Case Category**

Category	Summary	Change	% Change	Absolute Change
Adult Criminal	488	▼	+3.8%	+18
Child Dependency	34	A	+30.8%	+8
Child in Need of Services/Supervision	79	A	+71.7%	+33
Custody and Visitation	159	A	-26.4%	-57
Delinquency	85	▼	-28.6%	-34
Juvenile Miscellaneous	26	A	+30.0%	+6
New to Workload Study	1	A	-66.7%	-2

^{*} Compared to same time period as previous year

^{**} Case Type Categories are defined in the 2017 Virginia Judicial Workload Assessment

The data reported reflect the case management system. The case types reported may not necessitate judicial involvement.

CPSS - JCMS CASELOAD STATISTICS OF THE JUVENILE & DOMESTIC RELATIONS DISTRICT COUR
--

January 2025 thru April 2025 Filings (Compared to January 2024 thru April 2024)

Danville District: 22 FIPS: 590

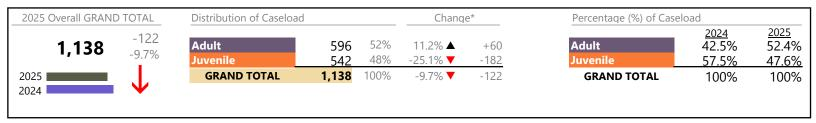
GRAND TOTAL	1,393		11.6%	+145
Traffic	9	A	+12.5%	+1
Support	248	A	+101.6%	+125
Protective Orders	72	A	+89.5%	+34
Other	192	A	+7.3%	+13

^{*} Compared to same time period as previous year

^{**} Case Type Categories are defined in the 2017 Virginia Judicial Workload Assessment

January 2025 thru April 2025 Filings (Compared to January 2024 thru April 2024)

Franklin County
District: 22 FIPS: 067



Filings by Division & Code

Division	Case Type Description	Code	Summary	Change	% Change	Absolute Change
Adult	Civil Support	VS	141	A	+16.5%	+20
Addit	Misdemeanor	CM	130	▼	-10.3%	-15
	Show Cause	SC	91	A	+18.2%	+14
Felony	Other	OT	88	A	+2.3%	+2
	Felony	CF	68	A	+300.0%	+51
	Family Abuse - Protective Order	FP	33	▼	-34.0%	-17
	Capias	CA	20	A	+66.7%	+8
	Non-Family Abuse Protective Order	AP	11	▼	-45.0%	-9
	Motion - Protective Order	MP	7	A	+133.3%	+4
	Violation of Protective Order	PV	6	A	+100.0%	+3
	Restricted License for Non-Support	SL	1	A	-	+1
	Remand Support	RS	0	▼	-100.0%	-2
	Total		596	A	11.2%	+60
Juvenile	Custody Visitation	CV	288	▼	-22.8%	-85
Juvernie	Misdemeanor	DM	72	▼	-33.3%	-36
	Abuse and Neglect	AN	30	▼	-49.2%	-29
	Felony	DF	28	A	+100.0%	+14
	Motion - Protective Order	MP	20	▼	-20.0%	-5
	Permanency Planning	PH	18	\leftrightarrow		-
	Status	ST	15	A	-21.1%	-4
	Traffic	T	15	A	+25.0%	+3
	Initial Foster Care	IF	12	A	+20.0%	+2
	Foster Care Review	FC	11	▼	-35.3%	-6
	Child In Need of Services	CS	6	▼	-40.0%	-4
	Non-Family Abuse Protective Order	AP	4	A	+100.0%	+2
	Entrustment	ET	3	A	_	+3
	Paternity	PT	3	\Leftrightarrow		-
	Truancy	TR	3	▼	-75.0%	-9
	Remand Custody	RC	2	▼	-85.7%	-12
	Remand Visitation	RV	2	▼	-87.5%	-14
	Restoration of Parental Rights	RR	2	A	-	+2
	Terminate Parental Rights	TP	2	▼	-50.0%	-2
	Voluntary Continuing Services and Suppor	t Agreen VA	2	A	_	+2
	Civil Violation	CI	1	A	-	+1
Emergency Custody Order Mental Commitment Temporary Detention Order		EC	1	A	-	+1
	MC	1	A	-	+1	
	TD	1	A	-	+1	
	Capias	CA	Ö	▼	-100.0%	-1
	Relief of Custody	CR	0	▼	-100.0%	-6
	Special Immigrant Juvenile Status	SI	Õ	V	-100.0%	-1
	Total		542	▼	-25.1%	-182
	GRAND TOTAL		1,138	▼	-9.7%	-122

Category	Summary	Change	% Change	Absolute Change
Adult Criminal	252	A	+21.7%	+45
Child Dependency	78	A	-31.6%	-36

^{*} Compared to same time period as previous year

^{**} Case Type Categories are defined in the 2017 Virginia Judicial Workload Assessment

The data reported reflect the case management system. The case types reported may not necessitate judicial involvement.

CPSS - JCMS CASELOAD STATISTICS OF THE JUVENILE & DOMESTIC RELATIONS DISTRICT COURTS January 2025 thru April 2025 Filings (Compared to January 2024 thru April 2024)			Franklin County District: 22 FIPS: 067		
Child in Need of Services/Supervision	9	~	-59.1%	-13	
Custody and Visitation	291	▼	-22.6%	-85	
Delinquency	100	▼	-18.7%	-23	
Juvenile Miscellaneous	15	A	-21.1%	-4	
New to Workload Study	1	A		0	
Other	97	A	-17.8%	-21	
Protective Orders	75	A	-25.0%	-25	
Support	205	A	+22.0%	+37	
Traffic	15	A	+25.0%	+3	

1,138

-9.7%

GRAND TOTAL

The data reported reflect the case management system. The case types reported may not necessitate judicial involvement.

^{*} Compared to same time period as previous year

^{**} Case Type Categories are defined in the 2017 Virginia Judicial Workload Assessment

January 2025 thru April 2025 Filings (Compared to January 2024 thru April 2024)

PittsylvaniaDistrict: 22 FIPS: 143

2025 Overall GRAND TOTAL Distribution of Caseload Change* Percentage (%) of Caseload 2025 -129 47% Adult 47.0% 1,187 Adult 558 -10.9% **▼** 47.6% -9.8% 53% -8.8% **T** -61 Juvenile 629 Juvenile 52.4% 53.0% **GRAND TOTAL** 1,187 100% -9.8% **T** -129 **GRAND TOTAL** 100% 100% 2024

Filings by Division & Code

Division	Case Type Description	Code	Summary	Change	% Change	Absolute Change
A d 4	Civil Support	VS	137	▼	-26.7%	-50
Adult	Misdemeanor	CM	118	▼	-20.3%	-30
	Show Cause	SC	118	A	+10.3%	+11
	Other	ОТ	85	▼	-14.1%	-14
	Family Abuse - Protective Order	FP	46	A	+9.5%	+4
	Capias	CA	19	▼	-9.5%	-2
	Felony	CF	18	A	+80.0%	+8
	Violation of Protective Order	PV	6	A	+500.0%	+5
	Motion - Protective Order	MP	5	\leftrightarrow		-
	Non-Family Abuse Protective Order	AP	5	A	+66.7%	+2
	Restricted License for Non-Support	SL	1	A	-	+1
	Remand Support	RS	0	▼	-100.0%	-1
	Violation Family Abuse Protective Order	PS	0	▼	-100.0%	-2
	Total		558	▼	-10.9%	-68
Juvenile	Custody Visitation	CV	385	▼	-20.6%	-100
Juvernie	Misdemeanor	DM	49	A	+48.5%	+16
	Permanency Planning	PH	30	A	+172.7%	+19
	Abuse and Neglect	AN	23	▼	-11.5%	-3
	Child In Need of Services	CS	18	A	+28.6%	+4
	Foster Care Review	FC	15		+50.0%	+5
	Traffic	T	15	▼	-6.3%	-1
	Felony	DF	11	A	+37.5%	+3
	Non-Family Abuse Protective Order	AP	11	A	+175.0%	+7
	Truancy	TR	11	A	+57.1%	+4
	Child at Risk	RI	10	▼	-41.2%	-7
	Status	ST	8	A	+166.7%	+5
	Voluntary Continuing Services and Suppor	t Agreen VA	8	▼	-20.0%	-2
	Initial Foster Care	IF	6	▼	-53.8%	-7
	Paternity	PT	6	▼	-60.0%	-9
	Terminate Parental Rights	TP	6	\leftrightarrow		-
	Temporary Detention Order	TD	4	▼	-20.0%	-1
	Relief of Custody	CR	3	A	+50.0%	+1
	Remand Custody	RC	3	A	-	+3
Other		RV	3	A	-	+3
		CA	2	A	-	+2
	Emergency Custody Order	EC	1	\leftrightarrow		-
		OT	1	A	-	+1
	Civil Violation	CI	0	▼	-100.0%	-1
	Emancipation	EP	0		-100.0%	-1
	Motion - Protective Order	MP	0		-100.0%	-2
	Total		629	▼	-8.8%	-61
	GRAND TOTAL		1,187	▼	-9.8%	-129

Category	Summary	Change	% Change	Absolute Change
Adult Criminal	221	A	-20.8%	-58
Child Dependency	101	A	+6.3%	+6

^{*} Compared to same time period as previous year

^{**} Case Type Categories are defined in the 2017 Virginia Judicial Workload Assessment

The data reported reflect the case management system. The case types reported may not necessitate judicial involvement.

January 2025 thru April 2025 Filings (Compared to January 2024 thru April 2024)

PittsylvaniaDistrict: 22 FIPS: 143

Child in Need of Services/Supervision	29	A	+38.1%	+8
Custody and Visitation	391	▼	-21.8%	-109
Delinquency	62	A	+51.2%	+21
Juvenile Miscellaneous	8	A	+100.0%	+4
New to Workload Study	0	▼	-100.0%	-1
Other	97	A	-8.5%	-9
Protective Orders	67	A	+19.6%	+11
Support	196	A	-0.5%	-1
Traffic	15	▼	-6.3%	-1
GRAND TOTAL	1,187	▼	-9.8%	-129


^{*} Compared to same time period as previous year

^{**} Case Type Categories are defined in the 2017 Virginia Judicial Workload Assessment

Roanoke

January 2025 thru April 2025 Filings (Compared to January 2024 thru April 2024)

District: 23 FIPS: 770



Filings by Division & Code

Felony Non-Fam Violation Motion - Capias Remand Restricte Criminal Protectiv Custody Misdeme Permane Truancy Abuse ar Foster Ca Felony Traffic Special Ir Terminat Status Tempora Initial For Motion - Mental C Non-Fam Paternity Voluntar Child In N	ause pport Abuse - Protective Order mily Abuse Protective Order n of Protective Order - Protective Order	CM SC VS OT FP CF AP PV	389 358 290 225 148 73 18	A Y A A	+7.8% +111.8% -8.2% -20.5% +0.7%	+28 +189 -26 -58
Civil Sup Other Family Al Felony Non-Fam Violation Motion - Capias Remand Restricte Criminal Protectiv Juvenile Custody Misdeme Permane Truancy Abuse an Foster Ca Felony Traffic Special In Terminat Status Tempora Initial Fost Motion - Mental Control Non-Fam Paternity Voluntary Child In Memory Child In Memory Remand Entrustme Relief of	Abuse - Protective Order mily Abuse Protective Order n of Protective Order - Protective Order	VS OT FP CF AP	290 225 148 73	*	-8.2% -20.5% +0.7%	-26 -58
Other Family Al Felony Non-Fam Violation Motion - Capias Remand Restricted Criminal Protectiv Juvenile Custody Misdeme Permane Truancy Abuse ar Foster Ca Felony Traffic Special Ir Terminat Status Tempora Initial Fost Motion - Mental Control Non-Fam Paternity Voluntary Child In Memory Remand Entrustmers Relief of	Abuse - Protective Order mily Abuse Protective Order n of Protective Order - Protective Order	OT FP CF AP	225 148 73	*	-20.5% +0.7%	-58
Family Al Felony Non-Fam Violation Motion - Capias Remand Restricter Criminal Protectiv Juvenile Custody Misdeme Permane Truancy Abuse ar Foster Ca Felony Traffic Special In Terminat Status Tempora Initial Form Motion - Mental Control Non-Fam Paternity Voluntary Child In Memory Emergen Remand Entrustm Relief of	mily Abuse Protective Order n of Protective Order - Protective Order	FP CF AP	148 73		+0.7%	
Felony Non-Fam Violation Motion - Capias Remand Restricter Criminal Protectiv Custody Misdeme Permane Truancy Abuse ar Foster Ca Felony Traffic Special Ir Terminat Status Tempora Initial For Motion - Mental C Non-Fam Paternity Voluntar Child In I Emergen Remand Entrustm Relief of	mily Abuse Protective Order n of Protective Order - Protective Order	CF AP	73			
Non-Fam Violation Motion - Capias Remand Restricter Criminal Protectiv Custody Misdeme Permane Truancy Abuse ar Foster Ca Felony Traffic Special Ir Terminat Status Tempora Initial For Motion - Mental C Non-Fam Paternity Voluntar Child In I Emergen Remand Entrustm Relief of	n of Protective Order - Protective Order	AP		A	. 20 40/	+1
Violation Motion - Capias Remand Restricte Criminal Protectiv Custody Misdeme Permane Truancy Abuse ar Foster Ca Felony Traffic Special Ir Terminat Status Tempora Initial For Motion - Mental C Non-Fam Paternity Voluntar Child In I Emergen Remand Entrustm Relief of	n of Protective Order - Protective Order		18		+28.1%	+16
Motion - Capias Remand Restricte Criminal Protectiv Custody Misdeme Permane Truancy Abuse ar Foster Ca Felony Traffic Special Ir Terminat Status Tempora Initial For Motion - Mental C Non-Fam Paternity Voluntar Child In I Emergen Remand Entrustm Relief of	- Protective Order	PV		A	+125.0%	+10
Capias Remand Restricte Criminal Protectiv Custody Misdeme Permane Truancy Abuse ar Foster Ca Felony Traffic Special Ir Terminat Status Tempora Initial For Motion - Mental C Non-Fam Paternity Voluntan Child In I Emergen Remand Entrustm Relief of			16	A	+45.5%	+5
Remand Restricte Criminal Protectiv Custody Misdeme Permane Truancy Abuse ar Foster Ca Felony Traffic Special Ir Terminat Status Tempora Initial For Motion - Mental C Non-Fam Paternity Voluntar Child In I Emergen Remand Entrustm Relief of		MP	14	▼	-36.4%	-8
Restricter Criminal Protectiv Custody Misdeme Permane Truancy Abuse ar Foster Ca Felony Traffic Special Ir Terminat Status Tempora Initial For Motion - Mental C Non-Fam Paternity Voluntar Child In I Emergen Remand Entrustm Relief of		CA	5	▼	-54.5%	-6
Criminal Protective Custody Misdemen Permane Truancy Abuse and Foster Carelony Traffic Special Interminate Status Tempora Initial Form Motion - Mental Control Mon-Fam Paternity Voluntary Child In Memergen Remand Entrustmen Relief of		RS	3	▼	-70.0%	-7
Juvenile Custody Misdeme Permane Truancy Abuse ar Foster Ca Felony Traffic Special Ir Terminat Status Tempora Initial For Motion - Mental C Non-Fam Paternity Voluntar Child In I Emergen Remand Entrustm Relief of	ed License for Non-Support	SL	2	A	+100.0%	+1
Juvenile Custody Misdeme Permane Truancy Abuse ar Foster Ca Felony Traffic Special Ir Terminat Status Tempora Initial For Motion - Mental C Non-Fam Paternity Voluntar Child In I Emergen Remand Entrustm Relief of		CS	1	A	-	+1
Misdeme Permane Truancy Abuse ar Foster Ca Felony Traffic Special Ir Terminat Status Tempora Initial Fost Motion - Mental Control Mon-Fam Paternity Voluntary Child In It Emergen Remand Entrustm Relief of		PC	1		-	+1
Misdement Permane Truancy Abuse and Foster Carle In Terminat Status Tempora Initial Foster Carle Motion - Mental Control Mon-Fam Paternity Voluntary Child In International Entrustment Relief of	Total		1,543		10.5%	+147
Permane Permane Truancy Abuse ar Foster Ca Felony Traffic Special Ir Terminat Status Tempora Initial For Motion - Mental C Non-Fam Paternity Voluntar Child In I Emergen Remand Entrustm Relief of	/ Visitation	CV	1,032	A	+7.7%	+74
Truancy Abuse ar Foster Ca Felony Traffic Special Ir Terminat Status Tempora Initial For Motion - Mental C Non-Fam Paternity Voluntar Child In I Emergen Remand Entrustm Relief of		DM	162	A	+21.8%	+29
Abuse ar Foster Ca Felony Traffic Special Ir Terminat Status Tempora Initial For Motion - Mental C Non-Fam Paternity Voluntar Child In I Emergen Remand Entrustm Relief of	ency Planning	PH	85	A	+9.0%	+7
Foster Ca Felony Traffic Special Ir Terminat Status Tempora Initial For Motion - Mental C Non-Fam Paternity Voluntan Child In I Emergen Remand Entrustm Relief of		TR	84	A	+27.3%	+18
Felony Traffic Special Ir Terminat Status Tempora Initial For Motion - Mental C Non-Fam Paternity Voluntan Child In I Emergen Remand Entrustm Relief of		AN	60	▼	-40.0%	-40
Traffic Special Ir Terminat Status Tempora Initial For Motion - Mental C Non-Fam Paternity Voluntan Child In I Emergen Remand Entrustm Relief of	Care Review	FC	48	•	-11.1%	-6
Special Ir Terminat Status Tempora Initial For Motion - Mental C Non-Fam Paternity Voluntan Child In I Emergen Remand Entrustm Relief of		DF	44	<u> </u>	+193.3%	+29
Terminat Status Tempora Initial For Motion - Mental C Non-Fam Paternity Voluntan Child In I Emergen Remand Entrustm Relief of		T	40	.	-23.1%	-12
Status Tempora Initial For Motion - Mental C Non-Fam Paternity Voluntan Child In I Emergen Remand Entrustm Relief of	Immigrant Juvenile Status	SI	39		+44.4%	+12
Tempora Initial For Motion - Mental C Non-Fam Paternity Voluntar Child In I Emergen Remand Entrustm Relief of	ate Parental Rights	TP	37	· ·	-22.9%	-11
Initial Form Motion - Mental C Non-Fam Paternity Voluntar Child In I Emergen Remand Entrustm Relief of	D : :: 0 !	ST	35	<u> </u>	+52.2%	+12
Motion - Mental C Non-Fam Paternity Voluntar Child In I Emergen Remand Entrustm Relief of	ary Detention Order	TD	33		-32.7%	-16
Mental C Non-Fam Paternity Voluntan Child In I Emergen Remand Entrustm Relief of		IF	32		-15.8%	-6
Non-Fam Paternity Voluntan Child In I Emergen Remand Entrustm Relief of	- Protective Order	MP	19	_	-26.9%	-7
Paternity Voluntar Child In I Emergen Remand Entrustm Relief of		MC	16	V	-36.0%	-9
Voluntan Child In I Emergen Remand Entrustm Relief of	mily Abuse Protective Order	AP	13	_	+44.4%	+4
Child In N Emergen Remand Entrustm Relief of		PT	13	V	-13.3%	-2
Emergen Remand Entrustm Relief of	ry Continuing Services and Support	_	8 7	▲	+166.7%	+5
Remand Entrustm Relief of		CS EC		▼	-46.2%	-6
Entrustm Relief of	ncy Custody Order	RC	7 7		-46.2% -56.3%	-9
Relief of		ET	-	Ă	+100.0%	+3
		CR	6	-	-70.0%	-14
Kemanu	•	RV	6 5	¥	-64.3%	-9
Capias	Visitation	CA	2	<u> </u>	-33.3%	-1
Other		OT	2	X	-33.370	+2
Emancipa	aation	EP	1	1		+1
Civil Viol		CI	0	-	-100.0%	-1
	Abuse - Protective Order	FP	0	¥	-100.0%	-3
	tion of Parental Rights	RR	0	· ·	-100.0%	-5 -1
	ed Operators License	RL	0	· ·	-100.0%	-1 -1
Nestricte	Total	IXL	1,843	A	2.3%	+42
			3,386	A	5.9%	+189

^{*} Compared to same time period as previous year

^{**} Case Type Categories are defined in the 2017 Virginia Judicial Workload Assessment

The data reported reflect the case management system. The case types reported may not necessitate judicial involvement.

January 2025 thru April 2025 Filings (Compared to January 2024 thru April 2024)

Roanoke
District: 23 FIPS: 770

Filings by Major Case Category**				
Category	Summary	Change	% Change	Absolute Change
Adult Criminal	589	A	+9.5%	+51
Child Dependency	282	A	-18.0%	-62
Child in Need of Services/Supervision	91	A	+24.7%	+18
Custody and Visitation	1,045	▼	+7.4%	+72
Delinquency	208	A	+37.7%	+57
Juvenile Miscellaneous	38	A	+65.2%	+15
New to Workload Study	39	▼	+39.3%	+11
Other	296	▼	-28.0%	-115
Protective Orders	212	A	-1.4%	-3
Support	546	A	+40.7%	+158
Traffic	40	▼	-24.5%	-13
GRAND TOTAL	3,386	A	5.9%	+189

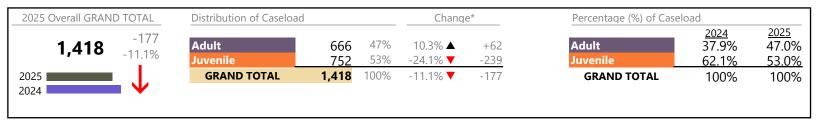
^{*} Compared to same time period as previous year

 $^{^{\}star\star}$ Case Type Categories are defined in the 2017 Virginia Judicial Workload Assessment

January 2025 thru April 2025 Filings (Compared to January 2024 thru April 2024)

Roanoke County

District: 23 FIPS: 161



Filings by Division & Code

Division	Case Type Description	Code	Summary	Change	% Change	Absolute Change
Adult	Show Cause	SC	164	A	+69.1%	+67
Addit	Misdemeanor	CM	151	A	+19.8%	+25
	Civil Support	VS	142	▼	-9.6%	-15
	Other	OT	94	▼	-3.1%	-3
	Family Abuse - Protective Order	FP	55	▼	-16.7%	-11
	Felony	CF	27	A	+12.5%	+3
	Capias	CA	16	A	+60.0%	+6
	Remand Support	RS	10	A	+100.0%	+5
	Non-Family Abuse Protective Order	AP	4	▼	-66.7%	-8
	Motion - Protective Order	MP	2	▼	-75.0%	-6
	Protective Order	PC	1	A	-	+1
	Restricted License for Non-Support	SL	0	▼	-100.0%	-1
	Violation of Protective Order	PV	0	▼	-100.0%	-1
	Total		666	A	10.3%	+62
Juvenile	Custody Visitation	CV	383	▼	-26.5%	-138
Javenne	Misdemeanor	DM	77	▼	-20.6%	-20
	Traffic	Т	58	▼	-3.3%	-2
	Abuse and Neglect	AN	54	A	+8.0%	+4
	Permanency Planning	PH	35	▼	-23.9%	-11
	Truancy	TR	28	A	+154.5%	+17
	Foster Care Review	FC	21	A	+23.5%	+4
	Felony	DF	13	▼	-53.6%	-15
	Voluntary Continuing Services and Support Agreen	r VA	11	▼	-21.4%	-3
	Initial Foster Care	IF	9	▼	-47.1%	-8
	Terminate Parental Rights	TP	9	▼	-55.0%	-11
	Child In Need of Services	CS	8	▼	-11.1%	-1
	Motion - Protective Order	MP	7	▼	-36.4%	-4
	Status	ST	7	▼	-88.1%	-52
	Temporary Detention Order	TD	7	A	+75.0%	+3
	Remand Custody	RC	6	A	+20.0%	+1
	Non-Family Abuse Protective Order	AP	4	▼	-33.3%	-2
	Relief of Custody	CR	4	A	+33.3%	+1
	Entrustment	ET	3	A	-	+3
	Civil Violation	CI	2	▼	-33.3%	-1
	Special Immigrant Juvenile Status	SI	2	A	+100.0%	+1
	Capias	CA	1	A	-	+1
	Emergency Custody Order	EC	1	A	-	+1
	Paternity	PT	1	▼	-88.9%	-8
	Remand Visitation	RV	1	A		+1
	Total		752	▼	-24.1%	-239
GRAND TOTAL			1,418	▼	-11.1%	-177

Category	Summary	Change	% Change	Absolute Change
Adult Criminal	282	A	+31.2%	+67
Child Dependency	146	A	-12.6%	-21
Child in Need of Services/Supervision	36	A	+80.0%	+16

^{*} Compared to same time period as previous year

^{**} Case Type Categories are defined in the 2017 Virginia Judicial Workload Assessment

The data reported reflect the case management system. The case types reported may not necessitate judicial involvement.

CPSS - JCMS CASELOAD STATISTICS OF THE JUVENILE & DOMESTIC RELATIONS DISTRICT COURTS January 2025 thru April 2025 Filings (Compared to January 2024 thru April 2024)

Roanoke	County
District: 23	FIPS: 16

Custody and Visitation	384	▼	-27.5%	-146
Delinquency	91	A	-27.2%	-34
Juvenile Miscellaneous	7	▼	-88.1%	-52
New to Workload Study	4			0
Other	119	A	+7.2%	+8
Protective Orders	72	▼	-30.1%	-31
Support	219	▼	+9.0%	+18
Traffic	58	▼	-3.3%	-2
GRAND TOTAL	1,418	▼	-11.1%	-177

The data reported reflect the case management system. The case types reported may not necessitate judicial involvement.

^{*} Compared to same time period as previous year

 $^{^{\}star\star}$ Case Type Categories are defined in the 2017 Virginia Judicial Workload Assessment

January 2025 thru April 2025 Filings (Compared to January 2024 thru April 2024)

District: 23 FIPS: 775

Salem

2025 Overall GRAND TOTAL Distribution of Caseload Change* Percentage (%) of Caseload <u>2024</u> 37.4% 2025 +7 38% Adult **595** Adult 229 4.1% ▲ +9 38.5% 1.2% Juvenile 62% -0.5% **T** <u> 366</u> Juvenile 62.6% 61.5% **GRAND TOTAL** 2025 **GRAND TOTAL 595** 100% 1.2% ▲ 100% 100% 2024

Filings by Division & Code

Division	Case Type Description	Code	Summary	Change	% Change	Absolute Change
Adult	Civil Support	VS	48	▼	-12.7%	-7
Adult	Misdemeanor	CM	48	▼	-5.9%	-3
	Show Cause	SC	41	A	+32.3%	+10
	Other	ОТ	39	A	+34.5%	+10
	Family Abuse - Protective Order	FP	22	A	+22.2%	+4
	Capias	CA	10	▼	-33.3%	-5
	Remand Support	RS	9	A	+125.0%	+5
	Felony	CF	8	▼	-38.5%	-5
	Motion - Protective Order	MP	3	\Leftrightarrow		-
	Non-Family Abuse Protective Order	AP	1	A	-	+1
	Violation of Protective Order	PV	0	▼	-100.0%	-1
	Total		229	A	4.1%	+9
Juvenile	Custody Visitation	CV	131	▼	-14.9%	-23
Javenne	Misdemeanor	DM	61	A	+13.0%	+7
	Abuse and Neglect	AN	25	A	+19.0%	+4
	Traffic	T	24	▼	-27.3%	-9
	Felony	DF	22	A	+22.2%	+4
	Remand Custody	RC	20	A	+233.3%	+14
	Remand Visitation	RV	20	A	+233.3%	+14
	Permanency Planning	PH	15	A	+275.0%	+11
	Status	ST	15	▼	-6.3%	-1
	Foster Care Review	FC	10	▼	-28.6%	-4
	Motion - Protective Order	MP	6	▼	-14.3%	-1
	Temporary Detention Order	TD	5	A	+25.0%	+1
	Initial Foster Care	IF	4	▼	-50.0%	-4
	Terminate Parental Rights	TP	4	A	-	+4
	Voluntary Continuing Services and Supp		4	\leftrightarrow		-
	Child In Need of Services	CS	0	▼	-100.0%	-1
	Emergency Custody Order	EC	0	▼	-100.0%	-1
	Mental Commitment	MC	0	▼	-100.0%	-14
	Paternity	PT	0	▼	-100.0%	-1
	Relief of Custody	CR	0	▼	-100.0%	-2
	Total		366	▼	-0.5%	-2
	GRAND TOTAL		595	A	1.2%	+7

Category	Summary	Change	% Change	Absolute Change
Adult Criminal	86	▼	-18.1%	-19
Child Dependency	62	A	+17.0%	+9
Child in Need of Services/Supervision	0	▼	-100.0%	-1
Custody and Visitation	131	▼	-15.5%	-24
Delinquency	83	A	+15.3%	+11
Juvenile Miscellaneous	15	▼	-6.3%	-1
Other	93	A	+45.3%	+29
Protective Orders	32	A	+14.3%	+4
Support	69	A	+13.1%	+8

^{*} Compared to same time period as previous year

^{**} Case Type Categories are defined in the 2017 Virginia Judicial Workload Assessment

January 2025 thru April 2025 Filings (Compared to January 2024 thru April 2024)

Salem
District: 23 FIPS: 775

 Traffic
 24
 ▼
 -27.3%
 -9

 GRAND TOTAL
 595
 ▲
 1.2%
 +7

* Compared to same time period as previous year

** Case Type Categories are defined in the 2017 Virginia Judicial Workload Assessment

The data reported reflect the case management system. The case types reported may not necessitate judicial involvement.

Amherst

January 2025 thru April 2025 Filings (Compared to January 2024 thru April 2024)

District: 24 FIPS: 009



Filings by Division & Code

Division	Case Type Description	Code	Summary	Change	% Change	Absolute Change
Adult	Civil Support	VS	75	A	+7.1%	+5
Adult	Show Cause	SC	65	A	+1.6%	+1
	Misdemeanor	CM	60	▼	-25.0%	-2(
	Other	OT	55	▼	-16.7%	-11
	Felony	CF	46	A	+58.6%	+17
	Family Abuse - Protective Order	FP	33	▼	-15.4%	-(
	Capias	CA	9	A	+28.6%	+2
	Motion - Protective Order	MP	7	▼	-12.5%	-1
	Remand Support	RS	3	\leftrightarrow		
	Violation of Protective Order	PV	2	▼	-60.0%	-3
	Non-Family Abuse Protective Order	AP	0	▼	-100.0%	-3
	Total		355	▼	-5.1%	-19
Juvenile	Custody Visitation	CV	202	▼	-13.3%	-31
Juvernie	Misdemeanor	DM	33	A	+26.9%	+7
	Traffic	T	28	A	+27.3%	+6
	Truancy	TR	14	▼	-41.7%	-10
	Paternity	PT	13	A	+44.4%	+4
	Abuse and Neglect	AN	12	▼	-20.0%	-3
	Child In Need of Services	CS	9	A	+80.0%	+4
	Remand Custody	RC	7	A	+133.3%	+4
	Remand Visitation	RV	7	A	+133.3%	+4
	Status	ST	7	A	+133.3%	+4
	Foster Care Review	FC	5	▼	-28.6%	-2
	Felony	DF	4	\leftrightarrow		
	Permanency Planning	PH	3	▼	-50.0%	-3
	Terminate Parental Rights	TP	3	A	-	+3
	Entrustment	ET	2	▼	-60.0%	-3
	Initial Foster Care	IF	2	▼	-33.3%	-1
	Motion - Protective Order	MP	2	▼	-33.3%	-1
	Other	OT	2	A	-	+2
	Emancipation	EP	1	A	-	+1
	Non-Family Abuse Protective Order	AP	1	▼	-75.0%	-3
	Relief of Custody	CR	1	A	-	+1
	Temporary Detention Order	TD	1	▼	-87.5%	-7
	Voluntary Continuing Services and Support	Agreen VA	1	\Leftrightarrow		-
	Special Immigrant Juvenile Status	SI	0		-100.0%	-1
	Total		360	▼	-6.5%	-25
	GRAND TOTAL		715	▼	-5.8%	-44

Category	Summary	Change	% Change	Absolute Change
Adult Criminal	146	▼	-10.4%	-17
Child Dependency	29		-21.6%	-8
Child in Need of Services/Supervision	23	A	-20.7%	-6
Custody and Visitation	215	A	-11.2%	-27
Delinquency	37	A	+23.3%	+7
Juvenile Miscellaneous	8	A	+166.7%	+5

^{*} Compared to same time period as previous year

^{**} Case Type Categories are defined in the 2017 Virginia Judicial Workload Assessment

The data reported reflect the case management system. The case types reported may not necessitate judicial involvement.

January 2025 thru April 2025 Filings (Compared to January 2024 thru April 2024)

Amherst
District: 24 FIPS: 009


New to Workload Study	0	▼	-100.0%	-1
Other	75	A	-9.6%	-8
Protective Orders	43	▼	-24.6%	-14
Support	111	A	+20.7%	+19
Traffic	28	A	+27.3%	+6
GRAND TOTAL	715	▼	-5.8%	-44

^{*} Compared to same time period as previous year

 $^{^{\}star\star}$ Case Type Categories are defined in the 2017 Virginia Judicial Workload Assessment

BedfordDistrict: 24 FIPS: 019

January 2025 thru April 2025 Filings (Compared to January 2024 thru April 2024)



Filings by Division & Code

Division	Case Type Description	Code	Summary	Change	% Change	Absolute Change
Adult	Show Cause	SC	190	A	+90.0%	+90
Adult	Misdemeanor	CM	165	A	+13.0%	+19
	Civil Support	VS	162	A	+1.3%	+2
	Other	OT	144	A	+89.5%	+68
	Family Abuse - Protective Order	FP	54	A	+3.8%	+2
	Felony	CF	37	A	+12.1%	+4
	Capias	CA	27	A	+28.6%	+6
	Remand Support	RS	18	A	+28.6%	+4
	Motion - Protective Order	MP	16	▼	-44.8%	-13
	Violation of Protective Order	PV	5	▼	-58.3%	-7
	Non-Family Abuse Protective Order	AP	3	A	+50.0%	+1
	Restricted License for Non-Support	SL	2	A	+100.0%	+1
	Protective Order	PC	1	A	_	+1
	Violation Family Abuse Protective Order	PS	0	▼	-100.0%	-1
	Total		824	A	27.4%	+177
Juvenile	Custody Visitation	CV	498	A	+4.4%	+21
Juvenne	Abuse and Neglect	AN	62	A	+158.3%	+38
	Truancy	TR	38	▼	-39.7%	-25
	Remand Custody	RC	30	A	+50.0%	+10
	Remand Visitation	RV	30	A	+66.7%	+12
	Status	ST	25	A	-24.2%	-8
	Entrustment	ET	23	A	+130.0%	+13
	Permanency Planning	PH	22	▼	-8.3%	-2
	Terminate Parental Rights	TP	21	A	+75.0%	+9
	Foster Care Review	FC	20	▼	-35.5%	-11
	Traffic	Т	19	\Leftrightarrow		-
	Motion - Protective Order	MP	16	A	+45.5%	+5
	Misdemeanor	DM	13	▼	-51.9%	-14
	Voluntary Continuing Services and Support Agreem		10	A	+25.0%	+2
	Paternity	PT	9	▼	-25.0%	-3
	Child In Need of Services	CS	7	▼	-30.0%	-3
	Initial Foster Care	IF	7	A	+16.7%	+1
	Temporary Detention Order	TD	5	A	+25.0%	+1
	Felony	DF	3	▼	-57.1%	-4
	Non-Family Abuse Protective Order	AP	2	▼	-84.6%	-11
	Show Cause	SC	2	A	+100.0%	+1
	Special Immigrant Juvenile Status	SI	1	<u> </u>	-	+1
	Emancipation	EP	0	▼	-100.0%	-1
	Emergency Custody Order	EC	0	▼	-100.0%	-1
	Juvenile Support	JS	0	▼	-100.0%	-1
	Other	OT	0	▼	-100.0%	-2
	Relief of Custody	CR	0		-100.0%	-5
	Total		863	A	2.7%	+23
	GRAND TOTAL		1,687	A	13.4%	+200

^{*} Compared to same time period as previous year

^{**} Case Type Categories are defined in the 2017 Virginia Judicial Workload Assessment

January 2025 thru April 2025 Filings (Compared to January 2024 thru April 2024)

BedfordDistrict: 24 FIPS: 019


Filings by Major Case Category**				
Category	Summary	Change	% Change	Absolute Change
Adult Criminal	340	A	+25.9%	+70
Child Dependency	165	A	+37.5%	+45
Child in Need of Services/Supervision	45	▼	-38.4%	-28
Custody and Visitation	507	▼	+3.7%	+18
Delinquency	18	▼	-48.6%	-17
Juvenile Miscellaneous	25	▼	-26.5%	-9
New to Workload Study	1	A	-	+1
Other	227	A	+68.1%	+92
Protective Orders	91	▼	-15.0%	-16
Support	249	A	+21.5%	+44
Traffic	19	\leftrightarrow		0
GRAND TOTAL	1,687	A	13.4%	+200

^{*} Compared to same time period as previous year

^{**} Case Type Categories are defined in the 2017 Virginia Judicial Workload Assessment

January 2025 thru April 2025 Filings (Compared to January 2024 thru April 2024)

Campbell District: 24 FIPS: 031



Filings by Division & Code

Division	Case Type Description	Code	Summary	Change	% Change	Absolute Change
	Civil Support	VS	134		-8.2%	-12
Adult	Show Cause	SC	111	<u> </u>	+16.8%	+16
	Misdemeanor	CM	101		+53.0%	+35
	Other	ОТ	63	_	-19.2%	-15
	Family Abuse - Protective Order	FP	59	<u> </u>	+31.1%	+14
	Felony	CF	31	_	+34.8%	3+
	Capias	CA	26	_	+18.2%	+4
	Non-Family Abuse Protective Order	AP	3	<u> </u>	+200.0%	+2
	Motion - Protective Order	MP	2	-	-60.0%	-3
	Remand Support	RS	2	Å	-	+2
	Violation of Protective Order	PV	1		_	+1
	Total		533	<u> </u>	10.8%	+52
luvonilo	Custody Visitation	CV	319	▼	-15.6%	-59
Juvenile	Terminate Parental Rights	TP	37	A	_	+37
	Misdemeanor	DM	27	▼	-44.9%	-22
	Abuse and Neglect	AN	21	▼	-16.0%	-2
	Status	ST	21	A	+75.0%	+9
	Traffic	Т	19	▼	-34.5%	-1(
	Felony	DF	17	A	+88.9%	+8
	Truancy	TR	17	\leftrightarrow		
	Foster Care Review	FC	16	A	+23.1%	+3
	Remand Visitation	RV	14	A	-	+14
	Remand Custody	RC	13	A	_	+13
	Permanency Planning	PH	11	A	+10.0%	+1
	Paternity	PT	9	A	+80.0%	+4
	Initial Foster Care	IF	5	▼	-50.0%	-5
	Motion - Protective Order	MP	5	▼	-16.7%	-1
	Temporary Detention Order	TD	4	A	+33.3%	+1
	Child In Need of Services	CS	2	▼	-75.0%	-6
	Special Immigrant Juvenile Status	SI	2	A	+100.0%	+
	Civil Violation	CI	1	A	-	+1
	Non-Family Abuse Protective Order	AP	1	▼	-83.3%	_ [
	Other	ОТ	1	\Leftrightarrow		
	Emergency Custody Order	EC	Ö	▼	-100.0%	-1
	Voluntary Continuing Services and Suppor	t Agreen VA	Ŏ	▼	-100.0%	-1
	Total		562	▼	-3.8%	-22
	GRAND TOTAL		1,095	A	2.8%	+30

Category	Summary	Change	% Change	Absolute Change
Adult Criminal	218	A	+21.8%	+39
Child Dependency	90	A	+52.5%	+31
Child in Need of Services/Supervision	19	▼	-24.0%	-6
Custody and Visitation	328	A	-14.4%	-55
Delinquency	44	A	-24.1%	-14
Juvenile Miscellaneous	21	A	+75.0%	+9
New to Workload Study	3	A	+200.0%	+2

^{*} Compared to same time period as previous year

^{**} Case Type Categories are defined in the 2017 Virginia Judicial Workload Assessment

The data reported reflect the case management system. The case types reported may not necessitate judicial involvement.

CPSS - JCMS CASELOAD STATISTICS OF THE JUVENILE & DOMESTIC RELATIONS DISTRICT COURTS January 2025 thru April 2025 Filings (Compared to January 2024 thru April 2024)			Campbell District: 24 FIPS: 031		
Other	97 70	A	+16.9%	+14	
Protective Orders	70		+11.1%	+ /	
Support	186	A	+7.5%	+13	
Traffic	19	▼	-34.5%	-10	

1,095

GRAND TOTAL

5/12/2025 1:02:01PM


+30

2.8%

^{**} Case Type Categories are defined in the 2017 Virginia Judicial Workload Assessment * Compared to same time period as previous year

January 2025 thru April 2025 Filings (Compared to January 2024 thru April 2024)

Lynchburg District: 24 FIPS: 680



Filings by Division & Code

Tillings by Divisio	ii a couc					
Division	Case Type Description	Code	Summary	Change	% Change	Absolute Change
Adult	Misdemeanor	CM	292	▼	-12.0%	-40
Addit	Show Cause	SC	270	A	+28.6%	+60
	Other	OT	204	A	-1.9%	-4
	Civil Support	VS	167	▼	-14.4%	-28
	Felony	CF	104	A	+3.0%	+3
	Family Abuse - Protective Order	FP	61	▼	-29.1%	-25
	Capias	CA	57	▼	+32.6%	+14
	Motion - Protective Order	MP	19	▼	-13.6%	-3
	Non-Family Abuse Protective Order	AP	7	A	+133.3%	+4
	Remand Support	RS	4	\leftrightarrow		-
	Restricted License for Non-Support	SL	3		+50.0%	+1
	Total		1,188		-1.5%	-18
Juvenile	Custody Visitation	CV	423	▼	-9.6%	-45
Javenne	Terminate Parental Rights	TP	117	A	+72.1%	+49
	Misdemeanor	DM	84	▼	-38.2%	-52
	Abuse and Neglect	AN	78	A	+69.6%	+32
	Foster Care Review	FC	59	▼	-3.3%	-2
	Permanency Planning	PH	58	A	+34.9%	+15
	Entrustment	ET	45	A	+32.4%	+11
	Felony	DF	38	A	+123.5%	+21
	Traffic	Т	30	A	+3.4%	+1
	Paternity	PT	27	A	+8.0%	+2
	Truancy	TR	24	▼	-36.8%	-14
	Initial Foster Care	IF	18	▼	-40.0%	-12
	Emergency Custody Order	EC	17	A	+13.3%	+2
	Child In Need of Services	CS	16	▼	-5.9%	-1
	Mental Commitment	MC	15	▼	-34.8%	-8
	Temporary Detention Order	TD	14	A	+40.0%	+4
	Child at Risk	RI	11	▼	-31.3%	-5
	Non-Family Abuse Protective Order	AP	6	\leftrightarrow		-
	Status	ST	6	A	+50.0%	+2
	Motion - Protective Order	MP	5	▼	-28.6%	-2
	Special Immigrant Juvenile Status	SI	5	\leftrightarrow		-
	Other	ОТ	3	\leftrightarrow		-
	Remand Custody	RC	3	_	-57.1%	-4
	Voluntary Continuing Services and Suppo		3	▼	-62.5%	-5
	Civil Violation	CI	1	A	-	+1
	Protective Order	PC	0	▼	-100.0%	-1
	Remand Visitation	RV	0	<u> </u>	-100.0%	-4
	Total		1,106	▼	-1.3%	-15

Category	Summary	Change	% Change	Absolute Change
Adult Criminal	608	A	-3.6%	-23
Child Dependency	389	A	+27.1%	+83
Child in Need of Services/Supervision	40	▼	-27.3%	-15

^{*} Compared to same time period as previous year

^{**} Case Type Categories are defined in the 2017 Virginia Judicial Workload Assessment

The data reported reflect the case management system. The case types reported may not necessitate judicial involvement.

January 2025 thru April 2025 Filings (Compared to January 2024 thru April 2024)

Lynchburg District: 24 FIPS: 680

Custody and Visitation	450	▼	-8.7%	-43
Delinquency	122	▼	-20.8%	-32
Juvenile Miscellaneous	6	A	+50.0%	+2
New to Workload Study	6	A	+20.0%	+1
Other	260	A	-5.1%	-14
Protective Orders	98	A	-21.0%	-26
Support	285	A	+13.1%	+33
Traffic	30	A	+3.4%	+1
GRAND TOTAL	2,294	▼	-1.4%	-33

^{*} Compared to same time period as previous year

^{**} Case Type Categories are defined in the 2017 Virginia Judicial Workload Assessment

January 2025 thru April 2025 Filings (Compared to January 2024 thru April 2024)

Nelson

District: 24 FIPS: 125



Filings by Division & Code

- Illings by Divisio						
Division	Case Type Description	Code	Summary	Change	% Change	Absolute Change
Adult	Misdemeanor	CM	68	▼	-53.1%	-77
Addit	Show Cause	SC	32	A	-8.6%	-3
	Other	ОТ	21	▼	-4.5%	-1
	Capias	CA	10	▼	-9.1%	-1
	Family Abuse - Protective Order	FP	8	A	+33.3%	+2
	Civil Support	VS	7	▼	-74.1%	-20
	Felony	CF	5	▼	-16.7%	-1
	Protective Order	PC	3	A	-	+3
	Remand Support	RS	1	A	-	+1
	Violation of Protective Order	PV	1	▼	-50.0%	-1
	Motion - Protective Order	MP	0	▼	-100.0%	-4
	Non-Family Abuse Protective Order	AP	0	▼	-100.0%	-2
	Total		156	▼	-40.0%	-104
Juvenile	Custody Visitation	CV	64		-23.8%	-20
Juvenne	Abuse and Neglect	AN	12	A	+300.0%	+9
	Misdemeanor	DM	12	▼	-42.9%	-9
	Truancy	TR	10	A	+11.1%	+1
	Foster Care Review	FC	9	A	+80.0%	+4
	Child In Need of Services	CS	3	A	+200.0%	+2
	Felony	DF	3	▼	-76.9%	-10
	Initial Foster Care	IF	3	A	+200.0%	+2
	Traffic	Т	3	▼	-57.1%	-4
	Permanency Planning	PH	2	▼	-60.0%	-3
	Remand Custody	RC	2	A	-	+2
	Child at Risk	RI	1	▼	-66.7%	-2
	Temporary Detention Order	TD	1	\Leftrightarrow		-
	Civil Violation	CI	0	▼	-100.0%	-2
	Entrustment	ET	0	▼	-100.0%	-2
	Mental Commitment	MC	0	▼	-100.0%	-1
	Motion - Protective Order	MP	0	▼	-100.0%	-4
	Other	OT	0	▼	-100.0%	-1
	Paternity	PT	0	▼	-100.0%	-2
	Status	ST	0	▼	-100.0%	-6
	Terminate Parental Rights	TP	0	▼	-100.0%	-4
	Total		125	▼	-28.6%	-50
	GRAND TOTAL		281	▼	-35.4%	-154

Category	Summary	Change	% Change	Absolute Change
Adult Criminal	103	A	-45.8%	-87
Child Dependency	27	A	+17.4%	+4
Child in Need of Services/Supervision	13	A	+30.0%	+3
Custody and Visitation	64	▼	-25.6%	-22
Delinquency	15	▼	-55.9%	-19
Juvenile Miscellaneous	0	▼	-100.0%	-6
New to Workload Study	0	▼	-100.0%	-2

^{*} Compared to same time period as previous year

^{**} Case Type Categories are defined in the 2017 Virginia Judicial Workload Assessment

CPSS - JCMS CASELOAD STATISTICS OF THE JUVENILE & De January 2025 thru April 2025 Filings (Compared to January 2024		ICT COURTS	District: 24	Nelson FIPS: 125
Other	25	A		0
Protective Orders	8	▼	-50.0%	-8
Support	23	A	-36.1%	-13
Traffic	3	▼	-57.1%	-4

GRAND TOTAL


281

5/12/2025 1:02:01PM

^{*} Compared to same time period as previous year

January 2025 thru April 2025 Filings (Compared to January 2024 thru April 2024)

AlleghanyDistrict: 25 FIPS: 005



Filings by Division & Code

Misdemeanor							
Author	Division	Case Type Description	Code	Summary	Change	% Change	Absolute Change
Clivil Support	Adult	Misdemeanor	CM	88	A	+11.4%	+9
Show Cause Other OT 52	Adult	Civil Support	VS	55	A	+22.2%	+10
Felony		Show Cause	SC		A	+10.2%	+5
Family Abuse - Protective Order		Other	ОТ	52	A	-3.7%	-2
Capias		Felony	CF	22	▼	-29.0%	-9
Violation of Protective Order PV 6 A +50.0%		Family Abuse - Protective Order	FP	17	▼	-10.5%	-2
Remand Support RS		Capias	CA	11	▼		-1
Motion - Protective Order MP 3		Violation of Protective Order	PV	6	A	+50.0%	+2
Non-Family Abuse Protective Order Restricted License for Non-Support SL 1		Remand Support	RS	4	▼	-20.0%	-1
Restricted License for Non-Support PC 0 V -100.0%		Motion - Protective Order	MP	3	A	+50.0%	+1
Protective Order		Non-Family Abuse Protective Order	AP		A	-	+2
Total 315		Restricted License for Non-Support	SL	1	\Leftrightarrow		-
Juvenile Custody Visitation CV 117 ▲ +3.5% Abuse and Neglect AN 43 ▲		Protective Order	PC	0	▼	-100.0%	-1
Abuse and Neglect Traffic T T 25 A +38.9% Truancy TR 22 A +266.7% Motion - Protective Order MP 16 A +300.0% Foster Care Review FC 11 A Misdemeanor DM 10 V -47.4% Initial Foster Care Permanency Planning PH 8 A +700.0% Remand Custody RC 8 Remand Visitation RV 8 Remand Visitation RV 8 Remand Visitation RV 8 Remand Visitation RV 8 Remand Visitation Felony Show Cause SC 6 A Status ST 5 V -79.2% Temporary Detention Order Child In Need of Services Emergency Custody Order RC 3 Child In Need of Services Emergency Custody Order RC 3 Child In Need of Services FE C 3 Felony Non-Family Abuse Protective Order PF 0T 2 Paternity PT 1 Relief of Custody Civil Violation Emancipation FR 0 V -100.0% Emancipation FR 0 V -100.0% Family Abuse Protective Order FP 1 A Family Abuse - Protective Order FP 1 A FAMILY ABUSE FROM A FAMILY ABUSE FROM A FAMILY ABUSE FROM A FAMILY ABUSE FROM A FAMILY ABUSE FROM A FAMILY ABUSE FROM A FAMILY ABUSE FROM A FAMILY ABUSE FROM A FAMILY ABUSE F				315	A	4.3%	+13
Abuse and Neglect	luvenile		CV		A	+3.5%	+4
Truancy TR 22 ▲ +266.7% Motion - Protective Order MP 16 ▲ +300.0% Foster Care Review FC 11 ▲ - Misdemeanor DM 10 ▼ -47.4% Initial Foster Care IF 8 ▲ +700.0% Permanency Planning PH 8 ▲ +100.0% Remand Custody RC 8 ▲ +14.3% Remand Visitation RV 8 ▲ - - Felony DF 7 ▲ +133.3% - Show Cause SC 6 ▲ - - Status ST 5 ▼ -79.2% - Temporary Detention Order TD 5 ▲ +25.0% - Child In Need of Services CS 4 ▲ - - Emergency Custody Order EC 3 → - Non-Family Abuse Protective Order AP 2 ▼ -66.7% Other OT 2 ▼ -50.0% Entrustment<	Javenne		AN		A	-	+43
Motion - Protective Order MP 16 ▲ +300.0% Foster Care Review FC 11 ▲ - Misdemeanor DM 10 ▼ -47.4% Initial Foster Care IF 8 ▲ +700.0% Permanency Planning PH 8 ▲ +100.0% Remand Custody RC 8 ▲ +14.3% Remand Visitation RV 8 ▲ - Felony DF 7 ▲ +133.3% Show Cause SC 6 ▲ - Status ST 5 ▼ -79.2% Temporary Detention Order TD 5 ▲ +25.0% Child In Need of Services CS 4 ▲ - Emergency Custody Order EC 3 → Non-Family Abuse Protective Order AP 2 ▼ -66.7% Other OT 2 ▼ -50.0% Entrustment ET 1 ▲ - Family Abuse - Protective Order FP 1 ▲ - Pat			Т		A		+7
Foster Care Review FC		Truancy	TR		A	+266.7%	+16
Misdemeanor		Motion - Protective Order	MP		A	+300.0%	+12
Initial Foster Care		Foster Care Review	FC		A	-	+11
Permanency Planning PH 8 ▲ +100.0% Remand Custody RC 8 ▲ +14.3% Remand Visitation RV 8 ▲ Felony DF 7 ▲ +133.3% Show Cause SC 6 ▲ Status ST 5 ▼ -79.2% Temporary Detention Order TD 5 ▲ +25.0% Child In Need of Services CS 4 ▲ - Emergency Custody Order EC 3 ↔ Non-Family Abuse Protective Order AP 2 ▼ -66.7% Other OT 2 ▼ -50.0% Entrustment ET 1 ▲ - Family Abuse - Protective Order FP 1 ▲ - Paternity PT 1 → - Relief of Custody CR 1 → Civil Violation CI O		Misdemeanor	DM		▼		-9
Remand Custody RC 8 ▲ +14.3% Remand Visitation RV 8 ▲ Felony DF 7 ▲ +133.3% Show Cause SC 6 ▲ Status ST 5 ▼ -79.2% Temporary Detention Order TD 5 ▲ +25.0% Child In Need of Services CS 4 ▲ - Emergency Custody Order EC 3 ↔ Non-Family Abuse Protective Order AP 2 ▼ -66.7% Other OT 2 ▼ -50.0% Entrustment ET 1 ▲ - Family Abuse - Protective Order FP 1 ▲ - Paternity PT 1 → - Relief of Custody CR 1 → Civil Violation CI 0 ▼ -100.0% Emancipation EP 0 ▼ -100.0%			IF	8	A		+7
Remand Visitation RV 8 ▲			PH	8	A		+4
Felony			RC		A	+14.3%	+1
Show Cause SC 6 ▲ - Status ST 5 ▼ -79.2% Temporary Detention Order TD 5 ▲ +25.0% Child In Need of Services CS 4 ▲ - Emergency Custody Order EC 3 → - Non-Family Abuse Protective Order AP 2 ▼ -66.7% Other OT 2 ▼ -50.0% Entrustment ET 1 ▲ - Family Abuse - Protective Order FP 1 ▲ - Paternity PT 1 → - Relief of Custody CR 1 → - Civil Violation CI 0 ▼ -100.0% Emancipation EP 0 ▼ -100.0%		Remand Visitation	RV	8	A	-	+8
Status ST 5 ▼ -79.2% Temporary Detention Order TD 5 ▲ +25.0% Child In Need of Services CS 4 ▲ - Emergency Custody Order EC 3 → - Non-Family Abuse Protective Order AP 2 ▼ -66.7% Other OT 2 ▼ -50.0% Entrustment ET 1 ▲ - Family Abuse - Protective Order FP 1 ▲ - Paternity PT 1 → - Relief of Custody CR 1 → -100.0% Civil Violation CI 0 ▼ -100.0% Emancipation EP 0 ▼ -100.0%			DF	7	A	+133.3%	+4
Temporary Detention Order TD 5 ▲ +25.0% Child In Need of Services CS 4 ▲ - Emergency Custody Order EC 3 ⇔ Non-Family Abuse Protective Order AP 2 ▼ -66.7% Other OT 2 ▼ -50.0% Entrustment ET 1 ▲ - Family Abuse - Protective Order FP 1 ▲ - Paternity PT 1 ♦ - Relief of Custody CR 1 ♦ Civil Violation CI 0 ▼ -100.0% Emancipation EP 0 ▼ -100.0%		Show Cause	SC	6	A	-	+6
Child In Need of Services CS 4 ▲ - Emergency Custody Order EC 3 ⇔ Non-Family Abuse Protective Order AP 2 ▼ -66.7% Other OT 2 ▼ -50.0% Entrustment ET 1 ▲ - Family Abuse - Protective Order FP 1 ▲ - Paternity PT 1 ↔ - Relief of Custody CR 1 ↔ Civil Violation CI 0 ▼ -100.0% Emancipation EP 0 ▼ -100.0%		Status	ST	5	▼	-79.2%	-19
Emergency Custody Order EC 3 ← 66.7% — 66.7% Other AP 2 ▼ -66.7% — 66.7% — 60.7% — 7.00% Other OT 2 ▼ -50.0% Entrustment ET 1 ▲ — - Family Abuse - Protective Order FP 1 ▲ — - Paternity PT 1 ⊕ — Relief of Custody CR 1 ⊕ — Civil Violation CI 0 ▼ — 100.0% Emancipation EP 0 ▼ — 100.0%			TD	5	A	+25.0%	+1
Non-Family Abuse Protective Order AP 2 ▼ -66.7% Other OT 2 ▼ -50.0% Entrustment ET 1 ▲ - Family Abuse - Protective Order FP 1 ▲ - Paternity PT 1 → - Relief of Custody CR 1 → -100.0% Civil Violation CI 0 ▼ -100.0% Emancipation EP 0 ▼ -100.0%			CS	4	A	-	+4
Other OT 2 ▼ -50.0% Entrustment ET 1 ▲ - Family Abuse - Protective Order FP 1 ▲ - Paternity PT 1 ↔ Relief of Custody CR 1 ↔ Civil Violation CI 0 ▼ -100.0% Emancipation EP 0 ▼ -100.0%			EC	3	\leftrightarrow		-
Entrustment ET 1 ▲ - Family Abuse - Protective Order FP 1 ▲ - Paternity PT 1 ↔ Relief of Custody CR 1 ↔ Civil Violation CI 0 ▼ -100.0% Emancipation EP 0 ▼ -100.0%		Non-Family Abuse Protective Order	AP	2	▼		-4
Family Abuse - Protective Order FP 1 ▲ - Paternity PT 1 ↔ Relief of Custody CR 1 ↔ Civil Violation CI 0 ▼ -100.0% Emancipation EP 0 ▼ -100.0%		Other	ОТ	2	▼	-50.0%	-2
Paternity PT 1 ← ☐			ET	1	A	-	+1
Relief of Custody CR 1 ⇔ Civil Violation CI 0 ▼ -100.0% Emancipation EP 0 ▼ -100.0%		Family Abuse - Protective Order	FP	1	A	-	+1
Civil Violation CI 0 ▼ -100.0% Emancipation EP 0 ▼ -100.0%		Paternity	PT	1	\leftrightarrow		-
Emancipation EP 0 ▼ -100.0%		Relief of Custody	CR	1	\leftrightarrow		-
		Civil Violation	CI	0	▼	-100.0%	-1
Total 311 A 42.7%		Emancipation	EP	0	▼	-100.0%	-1
10tal 314 - 42.170		Total		314	A	42.7%	+94
GRAND TOTAL 629 ▲ 20.5%		GRAND TOTAL		629	A	20.5%	+107

Category	Summary	Change	% Change	Absolute Change
Adult Criminal	150	▼	-6.3%	-10
Child Dependency	72	A	+1,100.0%	+66
Child in Need of Services/Supervision	27	A	+350.0%	+21

^{*} Compared to same time period as previous year

^{**} Case Type Categories are defined in the 2017 Virginia Judicial Workload Assessment

The data reported reflect the case management system. The case types reported may not necessitate judicial involvement.

January 2025 thru April 2025 Filings (Compared to January 2024 thru April 2024)

AlleghanyDistrict: 25 FIPS: 005

Custody and Visitation	118	A	+3.5%	+4
Delinquency	22			0
Juvenile Miscellaneous	5	▼	-80.0%	-20
New to Workload Study	0	▼	-100.0%	-1
Other	82	A	+6.5%	+5
Protective Orders	41	A	+32.3%	+10
Support	87	A	+40.3%	+25
Traffic	25	A	+38.9%	+7
GRAND TOTAL	629	A	20.5%	+107

^{*} Compared to same time period as previous year

 $^{^{\}star\star}$ Case Type Categories are defined in the 2017 Virginia Judicial Workload Assessment

January 2025 thru April 2025 Filings (Compared to January 2024 thru April 2024)

Augusta
District: 25 FIPS: 015

2025 Overall GRAND TOTAL Distribution of Caseload Change* Percentage (%) of Caseload <u>2024</u> 47.3% 2025 -52 50% Adult Adult 1,361 684 2.2% 🛦 +15 50.3% Juvenile 50% -9.0% **T** -67 677 Juvenile 52.7% <u>49.7%</u> 2025 **GRAND TOTAL** 1,361 100% -3.7% **T** -52 **GRAND TOTAL** 100% 100% 2024

Filings by Division & Code

Division	Case Type Description	Code	Summary	Change	% Change	Absolute Change
Adult	Show Cause	SC	185	A	+49.2%	+61
Adult	Civil Support	VS	132	▼	-0.8%	-1
	Misdemeanor	CM	123	▼	-10.2%	-14
	Other	OT	70	▼	-23.9%	-22
	Family Abuse - Protective Order	FP	57	A	+39.0%	+16
	Capias	CA	43	\Leftrightarrow		-
	Felony	CF	40	▼	-28.6%	-16
	Remand Support	RS	17	▼	-19.0%	-4
	Motion - Protective Order	MP	8	▼	-42.9%	-6
	Restricted License for Non-Support	SL	4	A	+300.0%	+3
	Non-Family Abuse Protective Order	AP	2	▼	-71.4%	-5
	Violation of Protective Order	PV	2	A	-	+2
	Protective Order	PC	1		-	+1
	Total		684		2.2%	+15
Juvenile	Custody Visitation	CV	315	▼	-12.5%	-45
Javenne	Misdemeanor	DM	69	▼	-21.6%	-19
	Traffic	Т	58	A	+93.3%	+28
	Abuse and Neglect	AN	31	▼	-24.4%	-10
	Foster Care Review	FC	28	A	+7.7%	+2
	Remand Custody	RC	27	▼	-10.0%	-3
	Remand Visitation	RV	27	▼	-10.0%	-3
	Initial Foster Care	IF	17	A	+240.0%	+12
	Temporary Detention Order	TD	16	_	+14.3%	+2
	Emergency Custody Order	EC	13		-13.3%	-2
	Truancy	TR	12	▼	-52.0%	-13
	Motion - Protective Order	MP	11	A	+37.5%	+3
	Permanency Planning	PH	11		+10.0%	+1
	Felony	DF	8	V	-69.2%	-18
	Voluntary Continuing Services and Suppo	•	7	A	+40.0%	+2
	Terminate Parental Rights	TP	6	A	+20.0%	+1
	Paternity	PT	4	↔	22.20/	-
	Status	ST	4		-33.3%	-2
	Child In Need of Services	CS	3		-25.0%	-1
	Civil Violation	CI	2	V	-60.0%	-3
	Non-Family Abuse Protective Order	AP	2	<u> </u>	+100.0%	+1
	Show Cause	SC	2	A	-	+2
	Family Abuse - Protective Order	FP	1	↔	F0 00/	-
	Other	ОТ	1	Y	-50.0%	-1
	Restricted Operators License	RL	1	A	-	+1
	Special Immigrant Juvenile Status	SI	1	⇔	400.00	-
	Emancipation	EP	0	▼	-100.0%	-1
	Restoration of Parental Rights	RR	0	<u> </u>	-100.0% - 9.0 %	-1
	Total		677			-67
	GRAND TOTAL		1,361	▼	-3.7%	-52

^{*} Compared to same time period as previous year

^{**} Case Type Categories are defined in the 2017 Virginia Judicial Workload Assessment

January 2025 thru April 2025 Filings (Compared to January 2024 thru April 2024)

Augusta
District: 25 FIPS: 015

Filings by Major Case Category**				
Category	Summary	Change	% Change	Absolute Change
Adult Criminal	287	A	-1.4%	-4
Child Dependency	100	A	+8.7%	+8
Child in Need of Services/Supervision	15	▼	-48.3%	-14
Custody and Visitation	319	▼	-12.4%	-45
Delinquency	79	A	-30.7%	-35
Juvenile Miscellaneous	4	▼	-50.0%	-4
New to Workload Study	3	▼	-50.0%	-3
Other	171	▼	-16.2%	-33
Protective Orders	81	A	+12.5%	+9
Support	243	A	+19.7%	+40
Traffic	59	A	+96.7%	+29
GRAND TOTAL	1,361	▼	-3.7%	-52


^{*} Compared to same time period as previous year

^{**} Case Type Categories are defined in the 2017 Virginia Judicial Workload Assessment

January 2025 thru April 2025 Filings (Compared to January 2024 thru April 2024)

Bath

District: 25 FIPS: 017



Filings by Division & Code

Division	Case Type Description	Code	Summary	Change	% Change	Absolute Change
Adult	Felony	CF	21	A	+2,000.0%	+20
Adult	Other	ОТ	9	A	+28.6%	+2
	Misdemeanor	CM	6	A	+20.0%	+1
	Civil Support	VS	5	▼	-16.7%	-1
	Family Abuse - Protective Order	FP	3	\leftrightarrow		-
	Show Cause	SC	2	A	+100.0%	+1
	Capias	CA	1	A		_
	Motion - Protective Order	MP	1	\leftrightarrow		-
	Total		48	A	92.0%	+23
Juvenile	Custody Visitation	CV	20	A	+25.0%	+4
Juvernie	Misdemeanor	DM	12	A	-	+12
	Abuse and Neglect	AN	5	A	-	+5
	Traffic	T	4	A	+300.0%	+3
	Initial Foster Care	IF	1	A	-	+1
	Remand Custody	RC	1	A	-	+1
	Show Cause	SC	1	A	-	+1
	Emergency Custody Order	EC	0	▼	-100.0%	-1
	Total		44	A	144.4%	+26
	GRAND TOTAL		92	A	114.0%	+49

Category	Summary	Change	% Change	Absolute Change
Adult Criminal	27	A	+285.7%	+20
Child Dependency	6	A	-	+6
Child in Need of Services/Supervision	1	A	-	+1
Custody and Visitation	20	A	+25.0%	+4
Delinquency	12	A	-	+12
Other	10	A	+25.0%	+2
Protective Orders	4	\leftrightarrow		0
Support	8	A	+14.3%	+1
Traffic	4	A	+300.0%	+3
GRAND TOTAL	92	A	114.0%	+49


^{*} Compared to same time period as previous year

^{**} Case Type Categories are defined in the 2017 Virginia Judicial Workload Assessment

Botetourt trict: 25 FIPS: 023

January 2025 thru April 2025 Filings (Compared to January 2024 thru April 2024)

District: 25



Filings by Division & Code

Division	Case Type Description	Code	Summary	Change	% Change	Absolute Change
Adult	Other	ОТ	63	A	+65.8%	+25
Aduit	Misdemeanor	CM	48	A	+26.3%	+10
	Civil Support	VS	38	\Leftrightarrow		-
	Show Cause	SC	38	A	+245.5%	+27
	Family Abuse - Protective Order	FP	26	A	+160.0%	+16
	Felony	CF	11	▼	-38.9%	-7
	Capias	CA	6	A	+100.0%	+3
	Motion - Protective Order	MP	6	\leftrightarrow		-
	Non-Family Abuse Protective Order	AP	6	\Leftrightarrow		-
	Remand Support	RS	6	▼	-50.0%	-6
	Protective Order	PC	1	A	-	+1
	Total		249	A	38.3%	+69
Juvenile	Custody Visitation	CV	85	▼	-2.3%	-2
Juvernie	Misdemeanor	DM	37	A	+117.6%	+20
	Remand Custody	RC	17	▼	-48.5%	-16
	Remand Visitation	RV	17	▼	-46.9%	-15
	Traffic	T	16	▼	-54.3%	-19
	Truancy	TR	7	A	+133.3%	+4
	Abuse and Neglect	AN	6	▼	-14.3%	-1
	Felony	DF	4	A	+100.0%	+2
	Motion - Protective Order	MP	3	\Leftrightarrow		-
	Non-Family Abuse Protective Order	AP	3	A	-	+3
	Permanency Planning	PH	3	A	+200.0%	+2
	Foster Care Review	FC	2	\Leftrightarrow		-
	Terminate Parental Rights	TP	2	A	-	+2
	Child In Need of Services	CS	1	▼	-80.0%	-4
Emergenc Special Im Family Ab Initial Fost	Civil Violation	CI	1	▼	-50.0%	-1
	Emergency Custody Order	EC	1	▼	-80.0%	-4
	Special Immigrant Juvenile Status	SI	1	A	-	+1
	Family Abuse - Protective Order	FP	0	▼	-100.0%	-3
	Initial Foster Care	IF	0	▼	-100.0%	-1
	Mental Commitment	MC	0	▼	-100.0%	-1
	Temporary Detention Order	TD	0	▼	-100.0%	-1
	Total		206	▼	-14.2%	-34

Filings by Major Case Category**

Category	Summary	Change	% Change	Absolute Change
Adult Criminal	74	A	+8.8%	+6
Child Dependency	13	A	+18.2%	+2
Child in Need of Services/Supervision	8	A		0
Custody and Visitation	85	▼	-2.3%	-2
Delinquency	41	A	+115.8%	+22
New to Workload Study	2	A		0
Other	104	▼	-14.8%	-18
Protective Orders	44	A	+57.1%	+16

^{*} Compared to same time period as previous year

5/12/2025 1:02:01PM

^{**} Case Type Categories are defined in the 2017 Virginia Judicial Workload Assessment

The data reported reflect the case management system. The case types reported may not necessitate judicial involvement.

January 2025 thru April 2025 Filings (Compared to January 2024 thru April 2024)

BotetourtDistrict: 25 FIPS: 023

Support	68	A	+70.0%	+28
Traffic	16		-54.3%	-19
GRAND TOTAL	455	A	8.3%	+35


^{*} Compared to same time period as previous year

 $^{^{\}star\star}$ Case Type Categories are defined in the 2017 Virginia Judicial Workload Assessment

Buena Vista

January 2025 thru April 2025 Filings (Compared to January 2024 thru April 2024)

District: 25 FIPS: 530



Filings by Division & Code

- Initigo by Divisio	on a code					
Division	Case Type Description	Code	Summary	Change	% Change	Absolute Change
Adult	Other	ОТ	28	A	+86.7%	+13
Aduit	Show Cause	SC	25	A	+78.6%	+11
	Civil Support	VS	24	▼	-4.0%	-1
	Misdemeanor	CM	24	▼	-7.7%	-2
	Felony	CF	10	A	+11.1%	+1
	Family Abuse - Protective Order	FP	9	\leftrightarrow		-
	Capias	CA	7	A	-	+7
	Motion - Protective Order	MP	1	A	-	+1
	Non-Family Abuse Protective Order	AP	1	A	-	+1
	Remand Support	RS	0	▼	-100.0%	-1
	Total		129	A	30.3%	+30
Juvenile	Custody Visitation	CV	47	A	+67.9%	+19
Javenne	Paternity	PT	9	A	-	+9
	Motion - Protective Order	MP	8	A	+100.0%	+4
	Child In Need of Services	CS	5	\leftrightarrow		-
	Permanency Planning	PH	5	▼	-54.5%	-6
	Misdemeanor	DM	4	▼	-50.0%	-4
	Foster Care Review	FC	3	A	+50.0%	+1
	Abuse and Neglect	AN	2	▼	-77.8%	-7
	Felony	DF	2	\leftrightarrow		-
	Terminate Parental Rights	TP	2	A	-	+2
	Truancy	TR	2	▼	-80.0%	-8
	Initial Foster Care	IF	1	▼	-50.0%	-1
	Non-Family Abuse Protective Order	AP	1	A	-	+1
	Protective Order	PC	1	A	-	+1
	Remand Custody	RC	1	▼	-80.0%	-4
	Status	ST	1	A	-50.0%	-1
	Remand Visitation	RV	0	▼	-100.0%	-2
	Traffic	Т	0	▼	-100.0%	-3
	Voluntary Continuing Services and Suppo	ort Agreen VA	0		-100.0%	-1
	Total		94		0.0%	0
	GRAND TOTAL		223	A	15.5%	+30

Summary	Change	% Change	Absolute Change
43	A	+4.9%	+2
13	A	-48.0%	-12
7	▼	-53.3%	-8
56	A	+100.0%	+28
7	A	-30.0%	-3
1	A	-50.0%	-1
29	A	+26.1%	+6
20	A	+53.8%	+7
47	A	+42.4%	+14
0	▼	-100.0%	-3
	43 13 7 56 7 1 29 20	43	43

^{*} Compared to same time period as previous year

^{**} Case Type Categories are defined in the 2017 Virginia Judicial Workload Assessment

The data reported reflect the case management system. The case types reported may not necessitate judicial involvement.

January 2025 thru April 2025 Filings (Compared to January 2024 thru April 2024)

Buena VistaDistrict: 25 FIPS: 530

GRAND TOTAL 223 ▲ 15.5% +30

* Compared to same time period as previous year

** Case Type Categories are defined in the 2017 Virginia Judicial Workload Assessment

The data reported reflect the case management system. The case types reported may not necessitate judicial involvement.

January 2025 thru April 2025 Filings (Compared to January 2024 thru April 2024)

Craig
District: 25 FIPS: 045

2025 Overall GRAND TOTAL Distribution of Caseload Change* Percentage (%) of Caseload 2025 +14Adult 28% 28.4% 88 Adult 25 -43.2% **▼** -19 59.5% 18.9% 72% 110.0% +33 40.5% Juvenile Juvenile 71.6% 2025 **GRAND TOTAL** 88 100% 18.9% ▲ +14 **GRAND TOTAL** 100% 100% 2024

Filings by Division & Code

Division	Case Type Description	Code	Summary	Change	% Change	Absolute Change
Adult	Misdemeanor	CM	6	▼	-25.0%	-2
Adult	Civil Support	VS	5	▼	-61.5%	-8
	Non-Family Abuse Protective Order	AP	4	A	+300.0%	+3
	Other	ОТ	4	A	-33.3%	-2
	Show Cause	SC	3	▼	-62.5%	-5
	Motion - Protective Order	MP	2	A	+100.0%	+1
	Protective Order	PC	1	A	-	+1
	Felony	CF	0	<u> </u>	-100.0%	-7
	Total		25	▼	-43.2%	-19
Juvenile	Custody Visitation	CV	44	A	+300.0%	+33
Juvernie	Permanency Planning	PH	5	A	-	+5
	Abuse and Neglect	AN	4	A	+300.0%	+3
	Misdemeanor	DM	4	▼	-20.0%	-1
	Truancy	TR	3	A	+200.0%	+2
	Foster Care Review	FC	1	A	-	+1
	Initial Foster Care	IF	1	▼	-66.7%	-2
	Traffic	T	1	▼	-75.0%	-3
	Felony	DF	0	▼	-100.0%	-1
	Remand Custody	RC	0	▼	-100.0%	-1
	Remand Visitation	RV	0	▼	-100.0%	-1
	Temporary Detention Order	TD	0	▼	-100.0%	-1
	Terminate Parental Rights	TP	0	▼	-100.0%	-1
	Total		63	A	110.0%	+33
	GRAND TOTAL		88	A	18.9%	+14


Category	Summary	Change	% Change	Absolute Change
Adult Criminal	7	A	-65.0%	-13
Child Dependency	11	A	+120.0%	+6
Child in Need of Services/Supervision	3	A	+200.0%	+2
Custody and Visitation	44	A	+300.0%	+33
Delinquency	4	▼	-33.3%	-2
Other	4	▼	-55.6%	-5
Protective Orders	6	A	+200.0%	+4
Support	8	▼	-50.0%	-8
Traffic	1	▼	-75.0%	-3
GRAND TOTAL	88	A	18.9%	+14

^{*} Compared to same time period as previous year

^{**} Case Type Categories are defined in the 2017 Virginia Judicial Workload Assessment

January 2025 thru April 2025 Filings (Compared to January 2024 thru April 2024)

Highland District: 25 FIPS: 091



Filings by Division & Code

Division	Case Type Description	Code	Summary	Change	% Change	Absolute Change
Adult	Felony	CF	91	A	+1,200.0%	+84
Adult	Other	ОТ	2	\leftrightarrow		-
	Show Cause	SC	2	\leftrightarrow		-
	Family Abuse - Protective Order	FP	1	A	-	+1
	Restricted License for Non-Support	SL	1	A	-	+1
	Capias	CA	0	▼	-100.0%	-1
	Civil Support	VS	0	▼	-100.0%	-1
	Misdemeanor	CM	0	▼	-100.0%	-6
	Non-Family Abuse Protective Order	AP	0	▼	-100.0%	-1
	Remand Support	RS	0	▼	-100.0%	-1
	Total		97	A	361.9%	+76
Juvenile	Custody Visitation	CV	9	A	+350.0%	+7
Juvenne	Status	ST	2	A	-	+2
	Traffic	Т	2	A	+100.0%	+1
	Abuse and Neglect	AN	1	A	-	+1
	Felony	DF	1	\leftrightarrow		-
	Initial Foster Care	IF	1	A	-	+1
	Misdemeanor	DM	1	A	-	+1
	Remand Custody	RC	0	▼	-100.0%	-2
	Remand Visitation	RV	0	▼	-100.0%	-2
	Total		17	A	112.5%	+9
	GRAND TOTAL		114	A	293.1%	+85


Category	Summary	Change	% Change	Absolute Change
Adult Criminal	91	A	+506.7%	+76
Child Dependency	2	A	-	+2
Custody and Visitation	9	A	+350.0%	+7
Delinquency	2	A	+100.0%	+1
Juvenile Miscellaneous	2	A	-	+2
Other	2	▼	-71.4%	-5
Protective Orders	1	A		0
Support	3	A	+50.0%	+1
Traffic	2	A	+100.0%	+1
GRAND TOTAL	114		293.1%	+85

^{*} Compared to same time period as previous year

^{**} Case Type Categories are defined in the 2017 Virginia Judicial Workload Assessment

January 2025 thru April 2025 Filings (Compared to January 2024 thru April 2024)

Rockbridge
District: 25 FIPS: 163



Filings by Division & Code

Division	Case Type Description	Code	Summary	Change	% Change	Absolute Change
Adult	Show Cause	SC	87	A	+234.6%	+61
Aduit	Civil Support	VS	42	▼	-19.2%	-10
	Misdemeanor	CM	40	▼ 1	-9.1%	-4
	Felony	CF	39	A	+225.0%	+27
	Other	ОТ	36	▼	-7.7%	-3
	Family Abuse - Protective Order	FP	17	▼	-15.0%	-3
	Capias	CA	10	A	+25.0%	+2
	Motion - Protective Order	MP	6	A	+50.0%	+2
	Remand Support	RS	6	A	+200.0%	+4
	Violation of Protective Order	PV	3	A	+200.0%	+2
	Non-Family Abuse Protective Order	AP	1	▼	-50.0%	-1
	Total		287	A	36.7%	+77
Juvenile	Custody Visitation	CV	100	▼	-32.9%	-49
Juvernie	Misdemeanor	DM	15	▼	-28.6%	-6
	Traffic	T	10	A	+42.9%	+3
	Remand Custody	RC	9	A	-	+9
	Remand Visitation	RV	9	A	-	+9
	Initial Foster Care	IF	6	A	-	+6
	Permanency Planning	PH	6	A	+50.0%	+2
	Abuse and Neglect	AN	5	▼	-44.4%	-4
	Foster Care Review	FC	4	A	+33.3%	+1
	Truancy	TR	4	▼	-42.9%	-3
	Motion - Protective Order	MP	3	\Leftrightarrow		-
	Paternity	PT	2	\leftrightarrow		-
	Child In Need of Services	CS	1	▼	-50.0%	-1
	Felony	DF	1	▼	-66.7%	-2
	Relief of Custody	CR	1	▼	-50.0%	-1
	Temporary Detention Order	TD	1	▼	-50.0%	-1
	Civil Violation	CI	0	▼	-100.0%	-1
	Non-Family Abuse Protective Order	AP	0	▼	-100.0%	-1
	Show Cause	SC	0	▼	-100.0%	-4
	Total		177	▼	-19.5%	-43
	GRAND TOTAL		464	A	7.9%	+34

Category	Summary	Change	% Change	Absolute Change
Adult Criminal	122	A	+54.4%	+43
Child Dependency	22	A	+22.2%	+4
Child in Need of Services/Supervision	5	▼	-44.4%	-4
Custody and Visitation	102	▼	-32.5%	-49
Delinquency	16	▼	-42.9%	-12
New to Workload Study	0	▼	-100.0%	-1
Other	61	A	+41.9%	+18
Protective Orders	27	▼	-10.0%	-3
Support	99	A	+54.7%	+35
Traffic	10	A	+42.9%	+3

^{*} Compared to same time period as previous year

^{**} Case Type Categories are defined in the 2017 Virginia Judicial Workload Assessment

The data reported reflect the case management system. The case types reported may not necessitate judicial involvement.

January 2025 thru April 2025 Filings (Compared to January 2024 thru April 2024)

RockbridgeDistrict: 25 FIPS: 163

GRAND TOTAL 464 ▲ 7.9% +34

* Compared to same time period as previous year


** Case Type Categories are defined in the 2017 Virginia Judicial Workload Assessment

The data reported reflect the case management system. The case types reported may not necessitate judicial involvement.

Staunton

January 2025 thru April 2025 Filings (Compared to January 2024 thru April 2024)

District: 25 FIPS: 790



Filings by Division & Code

Division	Case Type Description	Code	Summary	Change	% Change	Absolute Change
Adult	Show Cause	SC	110	A	+25.0%	+22
Adult	Misdemeanor	CM	85	A	+60.4%	+32
	Civil Support	VS	67	A	+45.7%	+21
	Other	ОТ	57	A	+46.2%	+18
	Felony	CF	28	▼	-75.7%	-87
	Family Abuse - Protective Order	FP	24	\leftrightarrow		
	Capias	CA	23	A	+35.3%	+6
	Motion - Protective Order	MP	6	A	+200.0%	+4
	Remand Support	RS	3	▼	-40.0%	-2
	Violation of Protective Order	PV	2	A	+100.0%	+1
	Non-Family Abuse Protective Order	AP	0	▼	-100.0%	-1
	Restricted License for Non-Support	SL	0	▼	-100.0%	-1
	Total	-	405	A	3.3%	+13
Juvenile	Custody Visitation	CV	126	A	+10.5%	+12
Juvenne	Foster Care Review	FC	31	A	+72.2%	+13
	Misdemeanor	DM	31	▼	-6.1%	-2
	Felony	DF	19	A	+111.1%	+1(
	Mental Commitment	MC	19	▼	-5.0%	-1
	Terminate Parental Rights	TP	15	A	+87.5%	+7
	Traffic	T	14	\leftrightarrow		
	Permanency Planning	PH	8	A	+33.3%	+2
	Abuse and Neglect	AN	6	▼	-73.9%	-17
	Temporary Detention Order	TD	6	A	+100.0%	+3
	Truancy	TR	4	\Leftrightarrow		
	Child In Need of Services	CS	3	▼	-25.0%	-1
	Emergency Custody Order	EC	3	A	+200.0%	+2
	Non-Family Abuse Protective Order	AP	2	A	-	+2
	Paternity	PT	2	▼	-50.0%	-2
	Remand Custody	RC	2	▼	-75.0%	-6
	Remand Visitation	RV	2	▼	-75.0%	-6
	Voluntary Continuing Services and Suppor	t Agreen VA	2	A	+100.0%	+1
	Initial Foster Care	IF	1	▼	-88.9%	-8
	Show Cause	SC	1	A	_	+1
	Status	ST	1	\Leftrightarrow		
	Motion - Protective Order	MP	Ö	▼	-100.0%	-3
	Special Immigrant Juvenile Status	SI	Ô	▼	-100.0%	-2
	Total		298	A	1.7%	+5
	GRAND TOTAL		703		2.6%	+18

Category	Summary	Change	% Change	Absolute Change
Adult Criminal	180	A	-18.6%	-41
Child Dependency	63	A	-3.1%	-2
Child in Need of Services/Supervision	7	▼	-12.5%	-1
Custody and Visitation	128	▼	+8.5%	+10
Delinquency	51	A	+21.4%	+9
Juvenile Miscellaneous	1	\leftrightarrow		0

^{*} Compared to same time period as previous year

^{**} Case Type Categories are defined in the 2017 Virginia Judicial Workload Assessment

The data reported reflect the case management system. The case types reported may not necessitate judicial involvement.

January 2025 thru April 2025 Filings (Compared to January 2024 thru April 2024)

StauntonDistrict: 25 FIPS: 790

GRAND TOTAL	703	A	2.6%	+18
Traffic	14	\leftrightarrow		0
Support	135	▼	+35.0%	+35
Protective Orders	32	A	+6.7%	+2
Other	92	A	+9.5%	+8
New to Workload Study	0	▼	-100.0%	-2


^{*} Compared to same time period as previous year

 $^{^{\}star\star}$ Case Type Categories are defined in the 2017 Virginia Judicial Workload Assessment

Waynesboro

January 2025 thru April 2025 Filings (Compared to January 2024 thru April 2024)

District: 25 FIPS: 820



Filings by Division & Code

Division Case Type Description Code Summary Change % Change Absolute Change Adult							
Addition	Division	Case Type Description	Code	Summary	Change	% Change	Absolute Change
Curl Support	\\ dult	Show Cause	SC	127	A	+19.8%	+21
Misdemeanor	Addit	Civil Support	VS	93	A	+9.4%	+8
Capias		Felony	CF	56	A	+273.3%	+41
Other OT 46 ▼ -4.2% -2 Family Abuse - Protective Order MP 6 — — Motion - Protective Order MP 6 — — Remand Support RS 5 Å +25.0% +1 Non-Family Abuse Protective Order AP 0 ▼ -100.0% -1 Non-Family Abuse Protective Order AP 0 ▼ -100.0% -1 Total 453 Å 18.0% +69 Juvenile Custody Visitation CV 137 ▼ -2.8% -4 Foster Care Review FC 24 ▼ -4.0% -1 Misdemeanor DM 20 ▼ -31.0% -9 Terminate Parental Rights TP 12 Å +500.0% +10 Remand Custody RC 8 Å +14.3% +1 Remand Visitation RV 8 Å +14.3% +1 F		Misdemeanor	CM	55	A	+17.0%	+8
Family Abuse - Protective Order		Capias	CA	47	A	+20.5%	+8
Motion - Protective Order Remand Support RS 5		Other	ОТ	46	▼	-4.2%	-2
Remand Support RS S S A +25.0% +1 Restricted License for Non-Support SL 1 Y -50.0% -1 Non-Family Abuse Protective Order AP 0 Y -100.0% -2 Violation of Protective Order PV 0 Y -100.0% -1 Total 453 A 18.0% +69 Ususday Visitation CV 137 Y -2.8% -4 Foster Care Review FC 24 Y -4.0% -1 Femand Custody RC 8 A +14.3% +1 Remand Custody RC 8 A +14.3% +1 Remand Usitation RV 8 A +14.3% +1 Felony DF 7 Y -30.0% -3 Abuse and Neglect AN 6 Y -14.3% -1 Permanency Planning PH 6 Y -51.0% -4 Felony Traffic T 4 Y -50.0% -4 Truancy TR 4 Y -50.0% -4 Voluntary Continuing Services and Support Agreen VA 4 Y -50.0% -4 Voluntary Continuing Services and Support Agreen VA 4 Y -50.0% -7 Foster Care IF 2 Y -50.0% -7 Initial Foster Care IF 2 Y -50.0% -2 Patemity PT 2 A +100.0% +1 Status ST 2 A -1 +1 Child In Need of Services CS 1 Y -50.0% -1 Femangency Custody Order EC 1 A - +1 Non-Family Abuse Protective Order FP 1 A - +1 Non-Family Abuse Protective Order AP 1 Y -66.7% -2		Family Abuse - Protective Order	FP	17	▼	-41.4%	-12
Restricted License for Non-Support SL 1		Motion - Protective Order	MP	6	\leftrightarrow		-
Non-Family Abuse Protective Order		Remand Support	RS	5	A	+25.0%	+1
Violation of Protective Order		Restricted License for Non-Support	SL	1	▼	-50.0%	-1
Violation of Protective Order		Non-Family Abuse Protective Order	AP	0	▼	-100.0%	-2
Custody Visitation			PV		▼	-100.0%	-1
Foster Care Review Misdemeanor DM DM DO Terminate Parental Rights Foliable Remand Custody Remand Custody Remand Visitation RV Remand Visitation RV Remand Visitation RV Remand Visitation RV Remand Visitation RV Remand Visitation RV Remand Visitation RV RV Remand Visitation RV Remand Visitation RV Remand Visitation RV Remand Visitation RV Remand Visitation RV Remand Visitation RV Remand Visitation RV Remand Visitation RV Remand Visitation RV RV Remand Visitation RV RV Remand Visitation RV RV Remand Visitation RV RV RV Remand Visitation RV RV RV RV RV RV RV RV RV RV RV RV RV		Total		453	A	18.0%	+69
Misdemeanor	luvonilo	Custody Visitation	CV	137	▼	-2.8%	-4
Terminate Parental Rights TP 12	Juvernie	Foster Care Review	FC	24	▼	-4.0%	-1
Terminate Parental Rights TP 12		Misdemeanor	DM	20	▼	-31.0%	-9
Remand Custody RC 8		Terminate Parental Rights	TP		A	+500.0%	+10
Remand Visitation RV 8		Remand Custody	RC		A	+14.3%	+1
Felony		Remand Visitation	RV		A	+14.3%	+1
Permanency Planning PH 6 ▼ -57.1% -8 Traffic T 4 ▼ -50.0% -4 Truancy TR 4 ▼ -50.0% -4 Voluntary Continuing Services and Support Agreen VA 4 ⊕ -50.0% -4 Motion - Protective Order MP 3 ⊕ - Show Cause SC 3 ⊕ - Temporary Detention Order TD 3 ▼ -70.0% -7 Initial Foster Care IF 2 ▼ -50.0% -7 Initial Foster Care IF 2 ▼ -50.0% -7 Paternity PT 2 ▲ +100.0% +1 Status ST 2 ▲ +100.0% +1 Status ST 2 ▲ -50.0% -1 Emergency Custody Order EC 1 ▲ - +1 Emergency Custody Order FP 1 ▲ - -4 Non-Family Abuse - Protective Order AP		Felony	DF		▼	-30.0%	-3
Permanency Planning PH 6 ▼ -57.1% -8 Traffic T 4 ▼ -50.0% -4 Truancy TR 4 ▼ -50.0% -4 Voluntary Continuing Services and Support Agreen VA 4 Φ -50.0% -4 Motion - Protective Order MP 3 Φ - Show Cause SC 3 Φ - Temporary Detention Order TD 3 ▼ -70.0% -7 Initial Foster Care IF 2 ▼ -50.0% -7 Initial Foster Care IF 2 ▼ -50.0% -7 Paternity PT 2 A +100.0% +1 Status ST 2 A - +2 Child In Need of Services CS 1 ▼ -50.0% -1 Emergency Custody Order EC 1 A - +1 Family Abuse - Protective Order A		Abuse and Neglect	AN	6	▼	-14.3%	-1
Traffic T 4 ▼ -50.0% -4 Truancy TR 4 ▼ -50.0% -4 Voluntary Continuing Services and Support Agreen VA 4 ⊕ - Motion - Protective Order MP 3 ⊕ - Show Cause SC 3 ⊕ - Temporary Detention Order TD 3 ▼ -70.0% -7 Initial Foster Care IF 2 ▼ -50.0% -2 Paternity PT 2 ▲ +100.0% +1 Status ST 2 ▲ - +2 Child In Need of Services CS 1 ▼ -50.0% -1 Emergency Custody Order EC 1 A - +1 Family Abuse - Protective Order FP 1 A - -4 Non-Family Abuse Protective Order AP 1 ▼ -66.7% -2 Total 259 ▼ -10.1% -29			PH		▼	-57.1%	-8
Voluntary Continuing Services and Support Agreen VA 4 ← - Motion - Protective Order MP 3 ← - Show Cause SC 3 ← - - Temporary Detention Order TD 3 ▼ -70.0% -7 Initial Foster Care IF 2 ▼ -50.0% -2 Paternity PT 2 A +100.0% +1 Status ST 2 A +100.0% +1 Status ST 2 A -50.0% -1 Emergency Custody Order EC 1 A - +1 Family Abuse - Protective Order FP 1 A - +1 Non-Family Abuse Protective Order AP 1 ▼ -66.7% -2 Total 259 ▼ -10.1% -29			Т		▼	-50.0%	-4
Voluntary Continuing Services and Support Agreen VA 4 → - Motion - Protective Order MP 3 → - Show Cause SC 3 → - - Temporary Detention Order TD 3 ▼ -70.0% -7 Initial Foster Care IF 2 ▼ -50.0% -2 Paternity PT 2 A +100.0% +1 Status ST 2 A - +2 Child In Need of Services CS 1 ▼ -50.0% -1 Emergency Custody Order EC 1 A - +1 Family Abuse - Protective Order FP 1 A - +1 Non-Family Abuse Protective Order AP 1 ▼ -66.7% -2 Total 259 ▼ -10.1% -29		Truancy	TR	4	▼	-50.0%	-4
Motion - Protective Order MP 3 → - Show Cause SC 3 → - Temporary Detention Order TD 3 ▼ -70.0% -7 Initial Foster Care IF 2 ▼ -50.0% -2 Paternity PT 2 ▲ +100.0% +1 Status ST 2 ▲ - +2 Child In Need of Services CS 1 ▼ -50.0% -1 Emergency Custody Order EC 1 ▲ - +1 Family Abuse - Protective Order FP 1 ▲ - +1 Non-Family Abuse Protective Order AP 1 ▼ -66.7% -2 Total 259 ▼ -10.1% -29			t Agreen VA	4	\leftrightarrow		-
Show Cause SC 3 → -70.0% -7 Temporary Detention Order TD 3 ▼ -70.0% -7 Initial Foster Care IF 2 ▼ -50.0% -2 Paternity PT 2 ▲ +100.0% +1 Status ST 2 ▲ - +2 Child In Need of Services CS 1 ▼ -50.0% -1 Emergency Custody Order EC 1 ▲ - +1 Family Abuse - Protective Order FP 1 ▲ - +1 Non-Family Abuse Protective Order AP 1 ▼ -66.7% -2 Total 259 ▼ -10.1% -29		Motion - Protective Order	MP	3	\leftrightarrow		-
Temporary Detention Order TD 3 ▼ -70.0% -7 Initial Foster Care IF 2 ▼ -50.0% -2 Paternity PT 2 ▲ +100.0% +1 Status ST 2 ▲ - +2 Child In Need of Services CS 1 ▼ -50.0% -1 Emergency Custody Order EC 1 ▲ - +1 Family Abuse - Protective Order FP 1 ▲ - +1 Non-Family Abuse Protective Order AP 1 ▼ -66.7% -2 Total 259 ▼ -10.1% -29		Show Cause	SC		\Leftrightarrow		-
Initial Foster Care		Temporary Detention Order	TD		▼	-70.0%	-7
Paternity PT 2 ▲ +100.0% +1 Status ST 2 ▲ - +2 Child In Need of Services CS 1 ▼ -50.0% -1 Emergency Custody Order EC 1 ▲ - +1 Family Abuse - Protective Order FP 1 ▲ - +1 Non-Family Abuse Protective Order AP 1 ▼ -66.7% -2 Total 259 ▼ -10.1% -29		. ,	IF		▼	-50.0%	-2
Status ST 2 ▲ - +2 Child In Need of Services CS 1 ▼ -50.0% -1 Emergency Custody Order EC 1 ▲ - +1 Family Abuse - Protective Order FP 1 ▲ - +1 Non-Family Abuse Protective Order AP 1 ▼ -66.7% -2 Total 259 ▼ -10.1% -29		Paternity	PT		A	+100.0%	
Child In Need of Services CS 1 ▼ -50.0% -1 Emergency Custody Order EC 1 ▲ - +1 Family Abuse - Protective Order FP 1 ▲ - +1 Non-Family Abuse Protective Order AP 1 ▼ -66.7% -2 Total 259 ▼ -10.1% -29		•	ST		A	-	+2
Emergency Custody Order EC 1 ▲ - +1 Family Abuse - Protective Order FP 1 ▲ - +1 Non-Family Abuse Protective Order AP 1 ▼ -66.7% -2 Total 259 ▼ -10.1% -29		Child In Need of Services	CS	1	▼	-50.0%	
Family Abuse - Protective Order FP 1 ▲ - +1 Non-Family Abuse Protective Order AP 1 ▼ -66.7% -2 Total 259 ▼ -10.1% -29				1	A	_	+1
Non-Family Abuse Protective Order AP 1 ▼ -66.7% -2 Total 259 ▼ -10.1% -29				1	A	-	
Total 259 ▼ -10.1% -29			AP	1	▼	-66.7%	
GRAND TOTAL 712 ▲ 6.0% +40			-	259	▼		
		GRAND TOTAL		712	A	6.0%	+40

Category	Summary	Change	% Change	Absolute Change
Category	Summary	Change	70 Change	Absolute Change
Adult Criminal	208	A	+37.7%	+57
Child Dependency	54	A	-3.6%	-2
Child in Need of Services/Supervision	5	▼	-50.0%	-5
Custody and Visitation	139	A	-2.1%	-3
Delinquency	30	▼	-28.6%	-12
Juvenile Miscellaneous	2	A	-	+2
Other	71	_	-6.6%	-5

^{*} Compared to same time period as previous year

^{**} Case Type Categories are defined in the 2017 Virginia Judicial Workload Assessment

The data reported reflect the case management system. The case types reported may not necessitate judicial involvement.

CPSS - JCMS CASELOAD STATISTICS OF THE JUVENILE & DOMESTIC RELATIONS DISTRICT COURTS
January 2025 thru April 2025 Filings (Compared to January 2024 thru April 2024)

WaynesboroDistrict: 25 FIPS: 820

Protective Orders	28	A	-34.9%	-15
Support	171	▼	+18.8%	+27
Traffic	4	▼	-50.0%	-4
GRAND TOTAL	712	A	6.0%	+40


^{*} Compared to same time period as previous year

^{**} Case Type Categories are defined in the 2017 Virginia Judicial Workload Assessment

January 2025 thru April 2025 Filings (Compared to January 2024 thru April 2024)

Clarke

District: 26 FIPS: 043



Filings by Division & Code

Division	Case Type Description	Code	Summary	Change	% Change	Absolute Change
Adult	Civil Support	VS	16	A	+23.1%	+3
Addit	Misdemeanor	CM	15	\Leftrightarrow		-
	Show Cause	SC	15			-
	Family Abuse - Protective Order	FP	13	A	+333.3%	+10
	Felony	CF	10	A	+900.0%	+9
	Other	ОТ	6	▼	-33.3%	-3
	Remand Support	RS	3	A	-	+3
	Capias	CA	1	▼	-50.0%	-1
	Motion - Protective Order	MP	1	▼	-75.0%	-3
	Non-Family Abuse Protective Order	AP	0	▼	-100.0%	-1
	Total		80	A	27.0%	+17
Juvenile	Custody Visitation	CV	47	▼	-11.3%	-6
Javenne	Misdemeanor	DM	18	A	+260.0%	+13
	Traffic	Т	8	A	+166.7%	+5
	Paternity	PT	7	A	+133.3%	+4
	Remand Custody	RC	7	A	-	+7
	Remand Visitation	RV	7	A	-	+7
	Emergency Custody Order	EC	5	A	+400.0%	+4
	Felony	DF	4	A	+300.0%	+3
	Foster Care Review	FC	3	A	-	+3
	Temporary Detention Order	TD	3	A	+200.0%	+2
	Motion - Protective Order	MP	2	\Leftrightarrow		-
	Special Immigrant Juvenile Status	SI	2	A	_	+2
	Terminate Parental Rights	TP	2	A	_	+2
	Permanency Planning	PH	1	▼	-66.7%	-2
	Status	ST	1	▼	-80.0%	-4
	Truancy	TR	1	\leftrightarrow		-
	Voluntary Continuing Services and Suppor	t Agreen VA	1	A	-	+1
	Abuse and Neglect	AN	0	▼	-100.0%	-1
	Civil Violation	CI	Õ	▼	-100.0%	-4
	Entrustment	ET	0	▼	-100.0%	-1
	Initial Foster Care	IF	Õ	▼	-100.0%	-2
	Non-Family Abuse Protective Order	AP	Ö	▼	-100.0%	-1
	Other	ОТ	Ö	▼	-100.0%	-1
	Show Cause	SC	ő	▼	-100.0%	-1
	Total	-	119	A	33.7%	+30
	GRAND TOTAL		199	A	30.9%	+47

Filings by Major Case Category**

Category	Summary	Change	% Change	Absolute Change
Adult Criminal	31	A	+6.9%	+2
Child Dependency	7			0
Child in Need of Services/Supervision	1	\leftrightarrow		0
Custody and Visitation	54	A	-3.6%	-2
Delinquency	22	A	+214.3%	+15
Juvenile Miscellaneous	1	▼	-80.0%	-4
New to Workload Study	2	A	-50.0%	-2

^{*} Compared to same time period as previous year

^{**} Case Type Categories are defined in the 2017 Virginia Judicial Workload Assessment

The data reported reflect the case management system. The case types reported may not necessitate judicial involvement.

January 2025 thru April 2025 Filings (Compared to January 2024 thru April 2024)			Clarke FIPS: 043	
Other	31	+158.3%	+19	
Protective Orders	16	+45.5%	+5	
Support	26 ▲	+52.9%	+9	
Traffic	8	+166.7%	+5	
GRAND TOTAL	199	30.9%	+47	


The data reported reflect the case management system. The case types reported may not necessitate judicial involvement.

^{*} Compared to same time period as previous year

^{**} Case Type Categories are defined in the 2017 Virginia Judicial Workload Assessment

January 2025 thru April 2025 Filings (Compared to January 2024 thru April 2024)

Frederick
District: 26 FIPS: 069



Filings by Division & Code

Division	Case Type Description	Code	Summary	Change	% Change	Absolute Change
Adult	Civil Support	VS	129	A	+0.8%	+1
Addit	Misdemeanor	CM	100	▼	-29.1%	-41
	Other	OT	95	A	+10.5%	+9
	Show Cause	SC	89	A	-17.6%	-19
	Family Abuse - Protective Order	FP	51	A	+21.4%	+9
	Felony	CF	38	A	+22.6%	+7
	Capias	CA	25	A	+47.1%	+8
	Remand Support	RS	12	A	+9.1%	+1
	Non-Family Abuse Protective Order	AP	7	A	+250.0%	+5
	Violation of Protective Order	PV	6	A	-	+6
	Protective Order	PC	5	A	-	+5
	Motion - Protective Order	MP	3		-50.0%	-3
	Total		560	▼	-2.1%	-12
Juvenile	Custody Visitation	CV	453	▼	-7.7%	-38
Javenne	Misdemeanor	DM	67	A	+4.7%	+3
	Traffic	Т	41	A	+2.5%	+1
	Felony	DF	35	A	+94.4%	+17
	Remand Custody	RC	22	A	+22.2%	+4
	Remand Visitation	RV	22	A	+22.2%	+4
	Non-Family Abuse Protective Order	AP	17	A	+466.7%	+14
	Paternity	PT	17	\leftrightarrow		-
	Foster Care Review	FC	16	A	+45.5%	+5
	Special Immigrant Juvenile Status	SI	13	A	+85.7%	+6
	Truancy	TR	13	A	+18.2%	+2
	Abuse and Neglect	AN	11	A	+83.3%	+5
	Status	ST	10	▼	-9.1%	-1
	Other	ОТ	7	A	+600.0%	+6
	Permanency Planning	PH	7	\leftrightarrow		-
	Temporary Detention Order	TD	5	A	+25.0%	+1
	Initial Foster Care	IF	4	▼	-33.3%	-2
	Motion - Protective Order	MP	4	▼	-33.3%	-2
	Emergency Custody Order	EC	3	▼	-25.0%	-1
	Terminate Parental Rights	TP	2	\leftrightarrow		-
	Civil Violation	CI	1	\leftrightarrow		-
	Emancipation	EP	1	A	-	+1
	Family Abuse - Protective Order	FP	1	A	-	+1
	Voluntary Continuing Services and Suppo		1	\leftrightarrow		-
	Child In Need of Services	CS	0	▼	-100.0%	-1
	Show Cause	SC	0	▼	-100.0%	-1
	Total		773	A	3.2%	+24
	GRAND TOTAL		1,333	A	0.9%	+12

Category	Summary	Change	% Change	Absolute Change
Adult Criminal	233	A	-16.5%	-46
Child Dependency	41	A	+24.2%	+8
Child in Need of Services/Supervision	13	▼	+8.3%	+1

^{*} Compared to same time period as previous year

^{**} Case Type Categories are defined in the 2017 Virginia Judicial Workload Assessment

The data reported reflect the case management system. The case types reported may not necessitate judicial involvement.

January 2025 thru April 2025 Filings (Compared to January 2024 thru April 2024)

FrederickDistrict: 26 FIPS: 069

Custody and Visitation	470	▼	-7.5%	-38
Delinquency	102	▼	+22.9%	+19
Juvenile Miscellaneous	11	A		0
New to Workload Study	14	A	+75.0%	+6
Other	166	A	+16.9%	+24
Protective Orders	83	A	+40.7%	+24
Support	159	A	+8.9%	+13
Traffic	41	A	+2.5%	+1
GRAND TOTAL	1,333	A	0.9%	+12

^{*} Compared to same time period as previous year

^{**} Case Type Categories are defined in the 2017 Virginia Judicial Workload Assessment

January 2025 thru April 2025 Filings (Compared to January 2024 thru April 2024)

Page District: 26 FIPS: 139

2025 Overall GRAND TOTAL Distribution of Caseload Change* Percentage (%) of Caseload <u>2024</u> 49.3% 2025 +72 Adult Adult 42% 242 -3.2% **▼** 41.8% 14.2% Juvenile 58% 31.1% ▲ +80 58.2% 337 Juvenile 50.7% **GRAND TOTAL GRAND TOTAL** 2025 579 100% 14.2% +72 100% 100%

Filings by Division & Code

2024

Case Type Description	Code	Summary	Change	% Change	Absolute Change
Civil Support	VS	55	A	+27.9%	+12
Show Cause	SC	44	A	+15.8%	+6
Felony	CF	39	A	+34.5%	+10
Misdemeanor	CM	35	▼	-28.6%	-14
Other	ОТ		▼	-29.3%	-12
Family Abuse - Protective Order	FP	24	▼	-22.6%	-7
Capias	CA	9	▼	-30.8%	-4
Motion - Protective Order	MP	5	\leftrightarrow		-
Non-Family Abuse Protective Order	AP	2	A	+100.0%	+1
Total		242	▼	-3.2%	-8
Custody Visitation	CV	226	A	+45.8%	+71
Traffic	T	23	A	+21.1%	+4
Misdemeanor	DM	18	▼	-10.0%	-2
Permanency Planning	PH	15	A	+25.0%	+3
Status	ST	15	▼	-16.7%	-3
Abuse and Neglect	AN	11	A	+266.7%	+8
Show Cause	SC	6	\Leftrightarrow		-
Paternity	PT	4	A	+300.0%	+3
Initial Foster Care	IF	3	A	+50.0%	+1
Truancy	TR	3	\Leftrightarrow		-
Capias	CA	2	▼	-50.0%	-2
Foster Care Review	FC	2	▼	-33.3%	-1
Non-Family Abuse Protective Order	AP	2	\leftrightarrow		-
Special Immigrant Juvenile Status	SI	2	A	-	+2
Terminate Parental Rights	TP	2	\leftrightarrow		-
	Agreen VA	2	A	+100.0%	+1
Child at Risk	RI	1	A	-	+1
Child In Need of Services	CS	0	▼	-100.0%	-3
Felony	DF	0	▼	-100.0%	-1
Motion - Protective Order	MP	Ō	▼	-100.0%	-2
Total		337	A	31.1%	+80
	Case Type Description Civil Support Show Cause Felony Misdemeanor Other Family Abuse - Protective Order Capias Motion - Protective Order Non-Family Abuse Protective Order Total Custody Visitation Traffic Misdemeanor Permanency Planning Status Abuse and Neglect Show Cause Paternity Initial Foster Care Truancy Capias Foster Care Review Non-Family Abuse Protective Order Special Immigrant Juvenile Status Terminate Parental Rights Voluntary Continuing Services and Support Child at Risk Child In Need of Services Felony Motion - Protective Order	Code Civil Support Show Cause SC Felony Misdemeanor Other Other Capias CA Motion - Protective Order Total Custody Visitation Traffic T Misdemeanor DM Permanency Planning Status ST Abuse and Neglect Show Cause Paternity Initial Foster Care Truancy Capias CA Foster Care Review Non-Family Abuse Protective Order Truancy Capias CA Non-Family Abuse SC Paternity Status ST TR Capias CA Foster Care Review Non-Family Abuse Protective Order Special Immigrant Juvenile Status SI Terminate Parental Rights Voluntary Continuing Services and Support Agreem VA Child at Risk Child In Need of Services Felony Motion - Protective Order MP	Case Type Description Civil Support Show Cause SC 44 Felony CF 39 Misdemeanor CM 35 Other OT 29 Family Abuse - Protective Order FP CA Ap Motion - Protective Order Total Custody Visitation CV Casias CA Traffic T Custody Visitation CV Custody Visitation T Custody Visitation CV Custody Visitation CV Custody Visitation CV Custody Visitation T Custody Visitation CV Custody Visitation CV Custody Visitation T Custody Visitation CV Custody Visitation CV Custody Visitation T Custody Visitation T Custody Visitation T Custody Visitation CV Custody Visitation CV Custody Visitation Custody Visitation T Custody Visitation Custody Visitation T Custody Visitation Custody Visitation T Custody Visitation Custody Visitation Custody Visitation T Custody Visitation Custody Visitation Custody Visitation Custody Visitation T Custody Visitation Custody Visi	Case Type Description Code Summary Change Civil Support VS S5 A Show Cause SC 44 A Felony CF 39 A Misdemeanor CM 35 V Other OT 29 Family Abuse - Protective Order Capias CA Motion - Protective Order MP So Non-Family Abuse Protective Order AP Custody Visitation CV Custody Visitation CV Custody Visitation CV Custody Visitation CV Custody Visitation DM 18 V Permanency Planning PH 15 A Status ST 15 A Status ST 15 Show Cause SC 6 Paternity PT 4 A Initial Foster Care IF 3 A Truancy TR 3 Truancy TR 3 Truancy TR 3 Truancy TR 3 Terminate Parental Rights TP 20 CS CS O V V Child at Risk RI TI O TO TO TO TO TO TO TO TO	Case Type Description Code Summary Change % Change Civil Support VS 55 Å +27.9% Show Cause SC 44 Å +15.8% Felony CF 39 Å +34.5% Misdemeanor CM 35 ▼ -28.6% Other OT 29 ▼ -29.3% Family Abuse - Protective Order FP 24 ▼ -22.6% Capias CA 9 ▼ -30.8% Motion - Protective Order MP 5 Φ Non-Family Abuse Protective Order MP 5 Φ Motion - Protective Order MP 5 Φ Non-Family Abuse Protective Order AP 2 A +100.0% Total Z42 ▼ -32.8% * +100.0% Lustody Visitation CV 226 A +45.8% * +100.0% Traffic T 23 A +21.1%

Category	Summary	Change	% Change	Absolute Change
Adult Criminal	114	▼	-2.6%	-3
Child Dependency	36	A	+56.5%	+13
Child in Need of Services/Supervision	3	▼	-50.0%	-3
Custody and Visitation	230	A	+47.4%	+74
Delinquency	26	▼	-16.1%	-5
Juvenile Miscellaneous	15	▼	-16.7%	-3
New to Workload Study	2	A	-	+2
Other	29	▼	-29.3%	-12
Protective Orders	33	▼	-19.5%	-8
Support	68	A	+23.6%	+13
Traffic	23	A	+21.1%	+4

^{*} Compared to same time period as previous year

^{**} Case Type Categories are defined in the 2017 Virginia Judicial Workload Assessment

January 2025 thru April 2025 Filings (Compared to January 2024 thru April 2024)

Page District: 26 FIPS: 139

GRAND TOTAL 579 ▲ 14.2% +72

* Compared to same time period as previous year

** Case Type Categories are defined in the 2017 Virginia Judicial Workload Assessment

The data reported reflect the case management system. The case types reported may not necessitate judicial involvement.

January 2025 thru April 2025 Filings (Compared to January 2024 thru April 2024)

RockinghamDistrict: 26 FIPS: 165

2025 Overall GRAND TOTAL Distribution of Caseload Change* Percentage (%) of Caseload 2024 42.2% 2025 +279 44% 2,378 Adult 1,052 18.9% ▲ +167Adult 44.2% 13.3% 56% 9.2% ▲ 55.8% Juvenile 1,326 +112 Juvenile 57.8% **GRAND TOTAL** 2,378 100% 13.3% ▲ +279 **GRAND TOTAL** 100% 100% 2024

Filings by Division & Code

Division	Case Type Description	Code	Summary	Change	% Change	Absolute Change
Adult	Show Cause	SC	228	A	+23.9%	+44
Aduit	Misdemeanor	CM	207	A	+35.3%	+54
	Civil Support	VS	189	A	+8.6%	+15
	Other	OT	135	A	+21.6%	+24
	Felony	CF	115	A	+13.9%	+14
	Family Abuse - Protective Order	FP	87	▼	-7.4%	-7
	Capias	CA	60		+53.8%	+21
		MP	10	▼	-23.1%	-3
	Non-Family Abuse Protective Order	AP	6	A	+20.0%	+1
	Violation of Protective Order	PV	6	▼	-14.3%	-1
	Remand Support	RS	5	A	+25.0%	+1
	Violation Family Abuse Protective Order	PS	2	A	-	+2
	Protective Order	PC	1	A	-	+1
	Restricted License for Non-Support	SL	1	A	-	+1
	Total		1,052	A	18.9%	+167
Juvenile	Custody Visitation	CV	545	A	+7.9%	+40
Juvernie		DM	146	▼	-7.0%	-11
	Traffic	Т	133	A	+34.3%	+34
	Abuse and Neglect	AN	120	A	+46.3%	+38
	Permanency Planning	PH	50	▼	-3.8%	-2
	Special Immigrant Juvenile Status	SI	33	A	+266.7%	+24
	Initial Foster Care	IF	32	A	+18.5%	+5
	Motion - Protective Order	MP	31	▼	-20.5%	-8
	Foster Care Review	FC	28	A	+21.7%	+5
	Paternity	PT	23	A	+4.5%	+1
	Truancy	TR	23	A	+21.1%	+4
	Remand Custody	RC	21	A	+162.5%	+13
	Remand Visitation	RV	21	A	+162.5%	+13
	Felony	DF	18	▼	-69.5%	-41
	Terminate Parental Rights	TP	18	▼	-5.3%	-1
	Entrustment	ET	17	▼	-10.5%	-2
	Civil Violation	CI	9	A	+50.0%	+3
	Show Cause	SC	9	▼	-10.0%	-1
	Temporary Detention Order	TD	9	A	+200.0%	+6
	Non-Family Abuse Protective Order	AP	8	▼	-52.9%	-9
	Child In Need of Services	CS	6	▼	-14.3%	-1
	Relief of Custody	CR	6	A	+200.0%	+4
	Capias	CA	5	A	+66.7%	+2
	Voluntary Continuing Services and Support Agreem	VA	5	A	+25.0%	+1
	Emergency Custody Order	EC	4	A	+100.0%	+2
	Status	ST	3	A	-66.7%	-6
	Emancipation	EP	1	A	-	+1
	Family Abuse - Protective Order	FP	1	\leftrightarrow		-
	Other	OT	1	▼	-50.0%	-1
	Mental Commitment	MC	0	▼	-100.0%	-1
	Total		1,326	A	9.2%	+112
	GRAND TOTAL		2,378	A	13.3%	+279

The data reported reflect the case management system. The case types reported may not necessitate judicial involvement.

^{*} Compared to same time period as previous year

^{**} Case Type Categories are defined in the 2017 Virginia Judicial Workload Assessment

January 2025 thru April 2025 Filings (Compared to January 2024 thru April 2024)

RockinghamDistrict: 26 FIPS: 165


Filings by Major Case Category**				
Category	Summary	Change	% Change	Absolute Change
Adult Criminal	471	A	+26.6%	+99
Child Dependency	276	A	+21.1%	+48
Child in Need of Services/Supervision	30	▼	+7.1%	+2
Custody and Visitation	568	A	+7.8%	+41
Delinquency	177	▼	-22.0%	-50
Juvenile Miscellaneous	4	A	-55.6%	-5
New to Workload Study	42	A	+180.0%	+27
Other	196	A	+41.0%	+57
Protective Orders	143	▼	-15.4%	-26
Support	338	A	+18.2%	+52
Traffic	133	A	+34.3%	+34
GRAND TOTAL	2,378	A	13.3%	+279

^{*} Compared to same time period as previous year

 $^{^{\}star\star}$ Case Type Categories are defined in the 2017 Virginia Judicial Workload Assessment

Shenandoah District: 26 FIPS: 171

January 2025 thru April 2025 Filings (Compared to January 2024 thru April 2024)



Filings by Division & Code

Division	Case Type Description	Code	Summary	Change	% Change	Absolute Change
A 1 14	Misdemeanor	CM	83	A	+69.4%	+34
Adult	Show Cause	SC	78	▼	+9.9%	+7
	Civil Support	VS	62	· ·	-29.5%	-26
	Other	ОТ	57	<u>.</u>	+11.8%	+6
	Family Abuse - Protective Order	FP	30		-3.2%	-1
	Felony	CF	25	<u> </u>	-52.8%	-28
	Capias	CA	16	<u>▼</u>	-23.8%	-5
	Motion - Protective Order	MP	4	▼	-33.3%	-2
	Non-Family Abuse Protective Order	AP	4	\leftrightarrow	33,070	_
	Remand Support	RS	4	•	+100.0%	+2
	Restricted License for Non-Support	SL	2	_	+100.0%	+1
	Violation of Protective Order	PV	2	_	-	+2
	Emergency Custody Order	EC	0	_	-100.0%	-1
	Total		367	▼	-2.9%	-11
Juvenile	Custody Visitation	CV	241	▼	-26.7%	-88
Juvenne	Misdemeanor	DM	67	A	+45.7%	+21
	Show Cause	SC	18	▼	-10.0%	-2
	Traffic	T	17	A	+30.8%	+4
	Motion - Protective Order	MP	16	A	+433.3%	+13
	Status	ST	15	A	-11.8%	-2
	Remand Custody	RC	10	A	+233.3%	+7
	Remand Visitation	RV	10	A	+233.3%	+7
	Felony	DF	9	▼	-35.7%	-5
	Initial Foster Care	IF	9	A	+350.0%	+7
	Abuse and Neglect	AN	8	A	+100.0%	+4
	Truancy	TR	8	▼	-52.9%	-9
	Paternity	PT	7	A	+16.7%	+1
	Child In Need of Services	CS	6	▼	-64.7%	-11
	Foster Care Review	FC	4	A	+100.0%	+2
	Emergency Custody Order	EC	2	\Leftrightarrow		-
	Permanency Planning	PH	2	▼	-86.7%	-13
	Special Immigrant Juvenile Status	SI	2	▼	-33.3%	-1
	Voluntary Continuing Services and Suppor	rt Agreen VA	2	A	_	+2
	Civil Violation	CI	1	A	-	+1
	Temporary Detention Order	TD	1	\leftrightarrow		-
	Emancipation	EP	0	▼	-100.0%	-1
	Entrustment	ET	0	▼	-100.0%	-2
	Non-Family Abuse Protective Order	AP	0	▼	-100.0%	-5
	Relief of Custody	CR	Ö	▼	-100.0%	-2
	Total		455	▼	-13.7%	-72
	GRAND TOTAL		822	▼	-9.2%	-83

Category	Summary	Change	% Change	Absolute Change
Adult Criminal	194	A	+6.6%	+12
Child Dependency	25	A	-7.4%	-2
Child in Need of Services/Supervision	15	▼	-65.9%	-29

^{*} Compared to same time period as previous year

^{**} Case Type Categories are defined in the 2017 Virginia Judicial Workload Assessment

The data reported reflect the case management system. The case types reported may not necessitate judicial involvement.

January 2025 thru April 2025 Filings (Compared to January 2024 thru April 2024)

ShenandoahDistrict: 26 FIPS: 171

Custody and Visitation	248	▼	-26.0%	-87
Delinquency	93	A	+32.9%	+23
Juvenile Miscellaneous	15	▼	-16.7%	-3
New to Workload Study	3	A		0
Other	84	A	+33.3%	+21
Protective Orders	54	A	+10.2%	+5
Support	74	_	-26.7%	-27
Traffic	17	A	+30.8%	+4
GRAND TOTAL	822	▼	-9.2%	-83


^{*} Compared to same time period as previous year

 $^{^{\}star\star}$ Case Type Categories are defined in the 2017 Virginia Judicial Workload Assessment

January 2025 thru April 2025 Filings (Compared to January 2024 thru April 2024)

Warren

District: 26 FIPS: 187



Filings by Division & Code

Division	Case Type Description	Code	Summary	Change	% Change	Absolute Change
Adult	Show Cause	SC	169	A	+244.9%	+120
Addit	Civil Support	VS	74	▼	-8.6%	-7
	Felony	CF	74	A	+45.1%	+23
	Misdemeanor	CM	68	▼	-15.0%	-12
	Other	OT	44	▼	-25.4%	-15
	Capias	CA	27	A	+58.8%	+10
	Family Abuse - Protective Order	FP	21	▼	-22.2%	-6
	Motion - Protective Order	MP	4	▼	-20.0%	-1
	Remand Support	RS	4	▼	-50.0%	-4
	Non-Family Abuse Protective Order	AP	3	▼	-25.0%	-1
	Bond Forfeiture	BF	1	A	-	+1
	Restricted License for Non-Support	SL	1	\leftrightarrow		-
	Violation of Protective Order	PV	0	▼	-100.0%	-1
	Total		490	A	27.9%	+107
Juvenile	Custody Visitation	CV	275	A	+13.2%	+32
Javenne	Misdemeanor	DM	47	▼	-55.7%	-59
	Permanency Planning	PH	29	A	+31.8%	+7
	Terminate Parental Rights	TP	26	A	+333.3%	+20
	Traffic	T	23	A	+9.5%	+2
	Show Cause	SC	17	A	+142.9%	+10
	Foster Care Review	FC	12	A	+20.0%	+2
	Felony	DF	11	A	+175.0%	+7
	Paternity	PT	10	▼	-16.7%	-2
	Remand Custody	RC	9	▼	-59.1%	-13
	Remand Visitation	RV	9	▼	-59.1%	-13
	Abuse and Neglect	AN	7	A	+16.7%	+1
	Truancy	TR	6	▼	-71.4%	-15
	Initial Foster Care	IF	3	▼	-70.0%	-7
	Child In Need of Services	CS	2	▼	-71.4%	-5
	Special Immigrant Juvenile Status	SI	2	A	_	+2
	Civil Violation	CI	1	▼	-50.0%	-1
	Motion - Protective Order	MP	1	\leftrightarrow		-
	Status	ST	1	▼	-96.9%	-31
	Temporary Detention Order	TD	1	▼	-50.0%	-1
	Emergency Custody Order	EC	0	▼	-100.0%	-3
	Non-Family Abuse Protective Order	AP	0	▼	-100.0%	-6
	Voluntary Continuing Services and Suppor	t Agreen VA	Ö	▼	-100.0%	-1
	Total		492	▼	-13.1%	-74
	GRAND TOTAL		982	A	3.5%	+33

Category	Summary	Change	% Change	Absolute Change
Adult Criminal	305	A	+72.3%	+128
Child Dependency	77	A	+40.0%	+22
Child in Need of Services/Supervision	8	▼	-71.4%	-20
Custody and Visitation	285	▼	+11.8%	+30
Delinquency	75	A	-35.9%	-42

^{*} Compared to same time period as previous year

^{**} Case Type Categories are defined in the 2017 Virginia Judicial Workload Assessment

The data reported reflect the case management system. The case types reported may not necessitate judicial involvement.

January 2025 thru April 2025 Filings (Compared to January 2024 thru April 2024)

Warren
District: 26 FIPS: 187

District: 26 FIPS: 187

GRAND TOTAL	982		3.5%	+33
Traffic	23	A	+9.5%	+2
Support	109	A	+5.8%	+6
Protective Orders	29	▼	-32.6%	-14
Other	67	▼	-42.2%	-49
New to Workload Study	3	A	+50.0%	+1
Juvenile Miscellaneous	1	•	-96.9%	-31

5/12/2025 1:02:01PM

^{*} Compared to same time period as previous year

 $^{^{\}star\star}$ Case Type Categories are defined in the 2017 Virginia Judicial Workload Assessment

Winchester

FIPS: 840

District: 26

January 2025 thru April 2025 Filings (Compared to January 2024 thru April 2024)

2025 Overall GRAND TOTAL Distribution of Caseload Change* Percentage (%) of Caseload 2025 <u>2024</u> -33 Adult Adult 46% 45.9% 328 -5.7% **▼** -20 46.6% -4.4% Juvenile 54% -3.3% **T** -13 386 Juvenile 53.4% <u>54.1%</u> **GRAND TOTAL** 2025 714 100% -4.4% **T** -33 **GRAND TOTAL** 100% 100% 2024

Filings by Division & Code

Division	Case Type Description	Code	Summary	Change	% Change	Absolute Change
Adult	Misdemeanor	CM	85	▼	-18.3%	-19
Addit	Other	OT	64	▼	-3.0%	-2
	Show Cause	SC	52	A	+15.6%	+ 7
	Civil Support	VS	44	▼	-15.4%	3-
	Capias	CA	24	A	+41.2%	+ 7
	Family Abuse - Protective Order	FP	20	A	+42.9%	+6
	Felony	CF	20	▼	-23.1%	-6
	Protective Order	PC	11	A	+57.1%	+4
	Motion - Protective Order	MP	4	\leftrightarrow		-
	Violation of Protective Order	PV	3	▼	-62.5%	-5
	Non-Family Abuse Protective Order	AP	1	A	-	+1
	Remand Support	RS	0		-100.0%	-5
	Total		328	▼	-5.7%	-20
Juvenile	Custody Visitation	CV	163	▼	-14.7%	-28
Javenne	Misdemeanor	DM	70	A	+16.7%	+10
	Status	ST	26	A	+116.7%	+14
	Motion - Protective Order	MP	25	A	+400.0%	+20
	Special Immigrant Juvenile Status	SI	16	A	+166.7%	+10
	Foster Care Review	FC	13	A	+18.2%	+2
	Felony	DF	12	A	+20.0%	+2
	Abuse and Neglect	AN	10	▼	-44.4%	3-
	Permanency Planning	PH	8	▼	-11.1%	-1
	Emergency Custody Order	EC	6	A	+100.0%	+3
	Entrustment	ET	6	A	-	+6
	Traffic	T	6	▼	-73.9%	-17
	Initial Foster Care	IF	4	▼	-33.3%	-2
	Non-Family Abuse Protective Order	AP	4	A	+100.0%	+2
	Paternity	PT	4	\leftrightarrow		-
	Terminate Parental Rights	TP	4	▼	-33.3%	-2
	Truancy	TR	3	▼	-70.0%	- 7
	Temporary Detention Order	TD	2	▼	-50.0%	-2
	Civil Violation	CI	1	▼	-80.0%	-4
	Family Abuse - Protective Order	FP	1	A	-	+1
	Mental Commitment	MC	1	A	-	+1
	Other	OT	1	▼	-50.0%	-1
	Child In Need of Services	CS	0	▼	-100.0%	-1
	Remand Custody	RC	0	▼	-100.0%	-4
	Remand Visitation	RV	0	▼	-100.0%	-4
	Show Cause	SC	0	▼	-100.0%	-1
	Voluntary Continuing Services and Support	Agreen VA	0	▼	-100.0%	-2
	Total		386	▼	-3.3%	-13
	GRAND TOTAL		714	▼	-4.4%	-33

Filings by Major Case Category**

Category	Summary	Change	% Change	Absolute Change
Adult Criminal	182	▼	-8.5%	-17
Child Dependency	45	A	-13.5%	-7

^{*} Compared to same time period as previous year

5/12/2025 1:02:01PM

^{**} Case Type Categories are defined in the 2017 Virginia Judicial Workload Assessment

The data reported reflect the case management system. The case types reported may not necessitate judicial involvement.

January 2025 thru April 2025 Filings (Compared to January 2024 thru April 2024)

Winchester
District: 26 FIPS: 840

Child in Need of Services/Supervision	3	▼	-72.7%	-8
Custody and Visitation	167	▼	-14.4%	-28
Delinquency	82	▼	+15.5%	+11
Juvenile Miscellaneous	26	A	+116.7%	+14
New to Workload Study	17	A	+54.5%	+6
Other	74	A	-15.9%	-14
Protective Orders	55	A	+120.0%	+30
Support	57	A	-5.0%	-3
Traffic	6	▼	-73.9%	-17
GRAND TOTAL	714	▼	-4.4%	-33

The data reported reflect the case management system. The case types reported may not necessitate judicial involvement.

^{*} Compared to same time period as previous year

 $^{^{\}star\star}$ Case Type Categories are defined in the 2017 Virginia Judicial Workload Assessment

January 2025 thru April 2025 Filings (Compared to January 2024 thru April 2024)

Bland District: 27 FIPS: 021

2025 Overall GRAND TOTAL Distribution of Caseload Change* Percentage (%) of Caseload 2025 <u>2024</u> +8 Adult 54% +5 105 Adult 57 9.6% ▲ 53.6% 54.3% 8.2% Juvenile 46% 6.7% ▲ 48 +3 Juvenile 46.4% <u>45.7%</u> 2025 **GRAND TOTAL** 105 100% 8.2% 🔺 +8 **GRAND TOTAL** 100% 100% 2024

Filings by Division & Code

Division	Case Type Description	Code	Summary	Change	% Change	Absolute Change
Adult	Felony	CF	19	A	+171.4%	+12
Adult	Show Cause	SC	13	A	+160.0%	+8
	Other	ОТ	9	A	+28.6%	+2
	Misdemeanor	CM	7	▼	-65.0%	-13
	Civil Support	VS	5	▼	-37.5%	-3
	Family Abuse - Protective Order	FP	3	\leftrightarrow		-
	Motion - Protective Order	MP	1	A	-	+1
	Bond Forfeiture	BF	0	▼	-100.0%	-1
	Capias	CA	0	▼	-100.0%	-1
	Total		57	A	9.6%	+5
Juvenile	Custody Visitation	CV	36	A	+24.1%	+7
Juvernie	Foster Care Review	FC	3	A	-	+3
	Abuse and Neglect	AN	2	\leftrightarrow		-
	Misdemeanor	DM	2	▼	-60.0%	-3
	Traffic	T	2	\Leftrightarrow		-
	Civil Violation	CI	1	A	-	+1
	Remand Custody	RC	1	A	-	+1
	Voluntary Continuing Services and Supp	port Agreen VA	1	\Leftrightarrow		-
	Permanency Planning	PH	0	▼	-100.0%	-1
	Status	ST	0	▼	-100.0%	-5
	Total		48	A	6.7%	+3
GRAND TOTAL		105	A	8.2%	+8	

Category	Summary	Change	% Change	Absolute Change
Adult Criminal	37	A	+12.1%	+4
Child Dependency	6	A	+50.0%	+2
Custody and Visitation	36	A	+24.1%	+7
Delinquency	2	▼	-60.0%	-3
Juvenile Miscellaneous	0	▼	-100.0%	-5
New to Workload Study	1	A	-	+1
Other	10	A	+42.9%	+3
Protective Orders	4	A	+33.3%	+1
Support	7	A	-22.2%	-2
Traffic	2	\leftrightarrow		0
GRAND TOTAL	105	A	8.2%	+8


^{*} Compared to same time period as previous year

^{**} Case Type Categories are defined in the 2017 Virginia Judicial Workload Assessment

January 2025 thru April 2025 Filings (Compared to January 2024 thru April 2024)

Carroll

District: 27 FIPS: 035



Filings by Division & Code

Division	Case Type Description	Code	Summary	Change	% Change	Absolute Change
Adult	Misdemeanor	CM	72	A	+100.0%	+36
Adult	Show Cause	SC	70	A	+89.2%	+33
	Civil Support	VS	48	A	+26.3%	+10
	Other	OT	42	A	+110.0%	+22
	Family Abuse - Protective Order	FP	26	A	+18.2%	+4
	Felony	CF	25	A	+47.1%	+8
	Capias	CA	22	A	+120.0%	+12
	Motion - Protective Order	MP	5	A	-	+5
	Violation of Protective Order	PV	4	A	+100.0%	+2
	Remand Support	RS	2	A	+100.0%	+1
	Non-Family Abuse Protective Order	AP	1	\leftrightarrow		-
	Restricted License for Non-Support	SL	1	A	-	+1
	Total		318	A	72.8%	+134
Juvenile	Custody Visitation	CV	169	▼	-12.9%	-25
Juvernie	Traffic	T	14	▼	-26.3%	-5
	Misdemeanor	DM	11	▼	-56.0%	-14
	Motion - Protective Order	MP	11	A	+266.7%	+8
	Foster Care Review	FC	10	A	+42.9%	+3
	Abuse and Neglect	AN	7	▼	-75.9%	-22
	Permanency Planning	PH	6	▼	-45.5%	-5
	Initial Foster Care	IF	4	▼	-20.0%	-1
	Non-Family Abuse Protective Order	AP	4	A	-	+4
	Truancy	TR	4	A	+100.0%	+2
	Felony	DF	3	▼	-40.0%	-2
	Remand Custody	RC	3	A	+200.0%	+2
	Remand Visitation	RV	3	A	+200.0%	+2
	Status	ST	3	▼	-78.6%	-11
	Temporary Detention Order	TD	2	A	+100.0%	+1
	Voluntary Continuing Services and Support	t Agreen VA	2	▼	-33.3%	-1
	Child In Need of Services	CS	1	A	-	+1
	Paternity	PT	1	▼	-80.0%	-4
	Emergency Custody Order	EC	0	▼	-100.0%	-1
	Relief of Custody	CR	0	▼	-100.0%	-6
	Terminate Parental Rights	TP	0	▼	-100.0%	-2
	Total		258	▼	-22.8%	-76
	GRAND TOTAL		576	A	11.2%	+58

Category	Summary	Change	% Change	Absolute Change
Adult Criminal	166	A	+82.4%	+75
Child Dependency	29	▼	-54.0%	-34
Child in Need of Services/Supervision	5	A	+150.0%	+3
Custody and Visitation	170	▼	-14.6%	-29
Delinquency	14	▼	-53.3%	-16
Juvenile Miscellaneous	3	▼	-78.6%	-11
Other	52	A	+108.0%	+27

^{*} Compared to same time period as previous year

^{**} Case Type Categories are defined in the 2017 Virginia Judicial Workload Assessment

January 2025 thru April 2025 Filings (Compared to January 2024 th		TRICT COURTS	District: 27	Carroll FIPS: 035	
Protective Orders	47	A	+80.8%	+21	
Support	76	A	+55.1%	+27	
Traffic	14	▼	-26.3%	-5	
GRAND TOTAL	576	A	11.2%	+58	

The data reported reflect the case management system. The case types reported may not necessitate judicial involvement.

^{*} Compared to same time period as previous year

^{**} Case Type Categories are defined in the 2017 Virginia Judicial Workload Assessment

January 2025 thru April 2025 Filings (Compared to January 2024 thru April 2024)

Floyd
District: 27 FIPS: 063

2025 Overall GRAND TOTAL Distribution of Caseload Change* Percentage (%) of Caseload <u>2024</u> 35.7% 2025 +57Adult 46% 45.5% 301 Adult 137 57.5% ▲ +50 23.4% +7 54% 4.5% ▲ 54.5% Juvenile 164 Juvenile 64.3% 2025 **GRAND TOTAL** 301 100% 23.4% 🔺 +57 **GRAND TOTAL** 100% 100% 2024

Filings by Division & Code

Division	Case Type Description	Code	Summary	Change	% Change	Absolute Change
Adult	Misdemeanor	CM	34	A	+88.9%	+16
Adult	Civil Support	VS	31	A	+55.0%	+11
	Show Cause	SC	25	A	+47.1%	+8
	Other	OT	20	▼	+42.9%	+6
	Family Abuse - Protective Order	FP	11	A	+120.0%	+6
	Felony	CF	8	A	-	+8
	Remand Support	RS	4	▼	-33.3%	-2
	Motion - Protective Order	MP	3	▼	-57.1%	-4
	Non-Family Abuse Protective Order	AP	1	A	-	+1
	Total		137	A	57.5%	+50
Juvenile	Custody Visitation	CV	106	A	+35.9%	+28
Juvernie	Remand Custody	RC	10	▼	-23.1%	-3
	Remand Visitation	RV	10	▼	-23.1%	-3
	Traffic	T	7	▼	-56.3%	-9
	Foster Care Review	FC	5	A	+25.0%	+1
	Abuse and Neglect	AN	4	▼	-33.3%	-2
	Misdemeanor	DM	4	\leftrightarrow		-
	Paternity	PT	4	A	+300.0%	+3
	Permanency Planning	PH	4	▼	-20.0%	-1
	Initial Foster Care	IF	3	A	-	+3
	Motion - Protective Order	MP	3	▼	-40.0%	-2
	Non-Family Abuse Protective Order	AP	1	A	-	+1
	Other	OT	1	A	-	+1
	Temporary Detention Order	TD	1	A	-	+1
	Terminate Parental Rights	TP	1	▼	-87.5%	-7
	Emergency Custody Order	EC	0	▼	-100.0%	-1
	Status	ST	0	<u> </u>	-100.0%	-3
	Total		164	A	4.5%	+7
	GRAND TOTAL		301	A	23.4%	+57

Traffic	7	▼	-56.3%	-9
Support	45	A	+60.7%	+17
Protective Orders	19	A	+11.8%	+2
Other	46	A	-2.1%	-1
Juvenile Miscellaneous	0	▼	-100.0%	-3
Delinquency	4	\leftrightarrow		0
Custody and Visitation	110	A	+39.2%	+31
Child Dependency	17	_	-26.1%	-6
Adult Criminal	53	A	+96.3%	+26
Category	Summary	Change	% Change	Absolute Change

^{*} Compared to same time period as previous year

^{**} Case Type Categories are defined in the 2017 Virginia Judicial Workload Assessment

January 2025 thru April 2025 Filings (Compared to January 2024 thru April 2024)

Galax District: 27 FIPS: 640

2025 Overall GRAND TOTAL Distribution of Caseload Change* Percentage (%) of Caseload <u>2024</u> 37.8% 2025 +6 Adult Adult 39% 6.6% ▲ 247 97 +6 39.3% 2.5% 61% 0.0% 62.2% Juvenile 150 0 Juvenile 60.7% **GRAND TOTAL GRAND TOTAL** 2025 247 100% 2.5% +6 100% 100% 2024

Filings by Division & Code

Division	Case Type Description	Code	Summary	Change	% Change	Absolute Change
Adult	Show Cause	SC	26	A	+271.4%	+19
Adult	Misdemeanor	CM	20	A	+17.6%	+3
	Other	ОТ	19	▼	-32.1%	-9
	Civil Support	VS	15	▼	-16.7%	-3
	Felony	CF	6	▼	-40.0%	-4
	Family Abuse - Protective Order	FP	5	A	+150.0%	+3
	Capias	CA	3	\leftrightarrow		-
	Non-Family Abuse Protective Order	AP	2	A	-	+2
	Protective Order	PC	1	A	-	+1
	Motion - Protective Order	MP	0	▼	-100.0%	-2
	Violation of Protective Order	PV	0	▼	-100.0%	-4
	Total		97	A	6.6%	+6
Juvenile	Custody Visitation	CV	73	A	+30.4%	+17
Juvenne	Misdemeanor	DM	18	A	+50.0%	+6
	Traffic	T	17	A	+325.0%	+13
	Motion - Protective Order	MP	7	▼	-22.2%	-2
	Non-Family Abuse Protective Order	AP	5	A	+150.0%	+3
	Foster Care Review	FC	4	▼	-20.0%	-1
	Terminate Parental Rights	TP	4	▼	-75.0%	-12
	Child In Need of Services	CS	3	\leftrightarrow		-
	Initial Foster Care	IF	3	▼	-25.0%	-1
	Permanency Planning	PH	3	▼	-81.3%	-13
	Abuse and Neglect	AN	2	▼	-87.5%	-14
	Civil Violation	CI	2	A	-	+2
	Felony	DF	2	A	-	+2
	Paternity	PT	2	\leftrightarrow		-
	Show Cause	SC	2	A	-	+2
	Temporary Detention Order	TD	1	▼	-50.0%	-1
	Truancy	TR	1	A	-	+1
	Voluntary Continuing Services and Support	rt Agreen VA	11	▼	-66.7%	-2
	Total		150		0.0%	0
	GRAND TOTAL		247		2.5%	+6

Category	Summary	Change	% Change	Absolute Change
Adult Criminal	40	A		0
Child Dependency	17	▼	-71.7%	-43
Child in Need of Services/Supervision	5	A	+66.7%	+2
Custody and Visitation	75	A	+29.3%	+17
Delinquency	21	A	+75.0%	+9
New to Workload Study	2	A	-	+2
Other	20	▼	-33.3%	-10
Protective Orders	19	A	+26.7%	+4
Support	31	A	+63.2%	+12
Traffic	17	A	+325.0%	+13

^{*} Compared to same time period as previous year

^{**} Case Type Categories are defined in the 2017 Virginia Judicial Workload Assessment

January 2025 thru April 2025 Filings (Compared to January 2024 thru April 2024)

GalaxDistrict: 27 FIPS: 640

+6

GRAND TOTAL 247 ▲ 2.5%

* Compared to same time period as previous year


** Case Type Categories are defined in the 2017 Virginia Judicial Workload Assessment

The data reported reflect the case management system. The case types reported may not necessitate judicial involvement.

January 2025 thru April 2025 Filings (Compared to January 2024 thru April 2024)

Giles

District: 27 FIPS: 071



Filings by Division & Code

Division	Case Type Description	Code	Summary	Change	% Change	Absolute Change
A -114	Show Cause	SC	43	<u> </u>	-21.8%	-12
Adult	Civil Support	VS	40	A	+11.1%	+4
	Misdemeanor	CM	29	A	+3.6%	+1
	Other	ОТ	23	▼	-4.2%	-1
	Family Abuse - Protective Order	FP	20	A	+33.3%	+5
	Felony	CF	6	A	+50.0%	+2
	Capias	CA	5	▼	-50.0%	-5
	Motion - Protective Order	MP	4	A	-	+4
	Violation of Protective Order	PV	3	▼	-40.0%	-2
	Non-Family Abuse Protective Order	AP	2	\leftrightarrow		-
	Bond Forfeiture	BF	1	A	-	+1
	Remand Support	RS	1	\leftrightarrow		-
	Total		177	▼	-1.7%	-3
Juvenile	Custody Visitation	CV	175	▼	-29.7%	-74
Juvernie	Abuse and Neglect	AN	14	A	+600.0%	+12
	Traffic	Т	12	A	+300.0%	+9
	Misdemeanor	DM	9	\leftrightarrow		-
	Foster Care Review	FC	8	A	+60.0%	+3
	Motion - Protective Order	MP	4	▼	-50.0%	-4
	Remand Custody	RC	4	A	+33.3%	+1
	Remand Visitation	RV	4	A	+33.3%	+1
	Paternity	PT	3	\leftrightarrow		-
	Truancy	TR	3	\leftrightarrow		-
	Initial Foster Care	IF	2	A	+100.0%	+1
	Permanency Planning	PH	2	▼	-66.7%	-4
	Show Cause	SC	2	A	-	+2
	Temporary Detention Order	TD	2	▼	-50.0%	-2
	Voluntary Continuing Services and Suppor	t Agreen VA	2	A	+100.0%	+1
	Emergency Custody Order	EC	1	A	-	+1
	Juvenile Support	JS	1	A	-	+1
	Non-Family Abuse Protective Order	AP	1	▼	-75.0%	-3
	Terminate Parental Rights	TP	1	▼	-75.0%	-3
	Child In Need of Services	CS	0	▼	-100.0%	-3
	Entrustment	ET	0	▼	-100.0%	-2
	Felony	DF	0	▼	-100.0%	-11
	Other	ОТ	0	▼	-100.0%	-3
	Relief of Custody	CR	0	▼	-100.0%	-3
	Total		250	▼	-24.2%	-80
	GRAND TOTAL		427	▼	-16.3%	-83

Category	Summary	Change	% Change	Absolute Change
Adult Criminal	58	A	-31.0%	-26
Child Dependency	29	A	+20.8%	+5
Child in Need of Services/Supervision	3	▼	-50.0%	-3
Custody and Visitation	178	▼	-29.4%	-74
Delinquency	11	A	-45.0%	-9

^{*} Compared to same time period as previous year

^{**} Case Type Categories are defined in the 2017 Virginia Judicial Workload Assessment

The data reported reflect the case management system. The case types reported may not necessitate judicial involvement.

January 2025 thru April 2025 Filings (Compared to January 2024 thru April 2024)

District: 27 FIPS: 071

Giles

Juvenile Miscellaneous	0	▼	-100.0%	-1
Other	35	_	-5.4%	-2
Protective Orders	31	A	+6.9%	+2
Support	70	A	+29.6%	+16
Traffic	12	A	+300.0%	+9
GRAND TOTAL	427	▼	-16.3%	-83

^{*} Compared to same time period as previous year

 $^{^{\}star\star}$ Case Type Categories are defined in the 2017 Virginia Judicial Workload Assessment

January 2025 thru April 2025 Filings (Compared to January 2024 thru April 2024)

Grayson

District: 27 FIPS: 077

2025 Overall GRAND	TOTAL	Distribution of Caseload	d		Change	e*	Percentage (%) of Case	load	
312	+12	Adult Juvenile	157 155	50% 50%	7.5% ▲ 0.6% ▲	+11	Adult Juvenile	<u>2024</u> 48.7% 51.3%	2025 50.3% 49.7%
2025	\uparrow	GRAND TOTAL	312	100%	4.0% ▲	+12	GRAND TOTAL	100%	100%
2024	-								

Filings by Division & Code

rilligs by Divisio						
Division	Case Type Description	Code	Summary	Change	% Change	Absolute Change
Adult	Misdemeanor	CM	41	A	+2.5%	+1
Addit	Show Cause	SC	26	A		-
	Civil Support	VS	22	▼	-4.3%	-1
	Family Abuse - Protective Order	FP	20	A	+185.7%	+13
	Other	ОТ	20	▼	-23.1%	-6
	Felony	CF	16	A	+77.8%	+7
	Capias	CA	5	▼	-54.5%	-6
	Motion - Protective Order	MP	4	A	+300.0%	+3
	Non-Family Abuse Protective Order	AP	2	A	-	+2
	Remand Support	RS	1	▼	-50.0%	-1
	Violation Family Abuse Protective Order	PS	0	▼	-100.0%	-1
	Total		157	A	7.5%	+11
Juvenile	Custody Visitation	CV	127	A	+21.0%	+22
Juvenne	Permanency Planning	PH	6	A	+50.0%	+2
	Traffic	Т	5	A	+400.0%	+4
	Terminate Parental Rights	TP	4	A	+300.0%	+3
	Felony	DF	2	▼	-66.7%	-4
	Foster Care Review	FC	2	▼	-71.4%	-5
	Misdemeanor	DM	2	▼	-71.4%	-5
	Temporary Detention Order	TD	2	A	+100.0%	+1
	Emergency Custody Order	EC	1	A	-	+1
	Relief of Custody	CR	1	A	-	+1
	Remand Custody	RC	1	A	-	+1
	Remand Visitation	RV	1	\leftrightarrow		-
	Voluntary Continuing Services and Support	Agreen VA	1	A	-	+1
	Abuse and Neglect	AN	0	▼	-100.0%	-6
	Child In Need of Services	CS	0	▼	-100.0%	-1
	Civil Violation	CI	0	▼	-100.0%	-1
	Family Abuse - Protective Order	FP	0	▼	-100.0%	-1
	Initial Foster Care	IF	Ő	▼	-100.0%	-7
	Motion - Protective Order	MP	0	▼	-100.0%	-1
	Non-Family Abuse Protective Order	AP	0	▼	-100.0%	-2
	Paternity	PT	0	▼	-100.0%	-1
	Status	ST	Ö	▼	-100.0%	-1
	Total		155	A	0.6%	+1
	GRAND TOTAL		312	A	4.0%	+12

Category	Summary	Change	% Change	Absolute Change
Adult Criminal	71	▼	-9.0%	-7
Child Dependency	14		-44.0%	-11
Child in Need of Services/Supervision	0	▼	-100.0%	-1
Custody and Visitation	127	▼	+19.8%	+21
Delinquency	4	▼	-69.2%	-9
Juvenile Miscellaneous	0	▼	-100.0%	-1
New to Workload Study	0	▼	-100.0%	-1

^{*} Compared to same time period as previous year

^{**} Case Type Categories are defined in the 2017 Virginia Judicial Workload Assessment

CPSS - JCMS CASELOAD STATISTICS OF THE JUVENILE & DOMESTIC RELATIONS DISTRICT COURTS
--

January 2025 thru April 2025 Filings (Compared to January 2024 thru April 2024)

GraysonDistrict: 27 FIPS: 077

Other	26	A	-13.3%	-4
Protective Orders	26	A	+116.7%	+14
Support	39	A	+21.9%	+7
Traffic	5	A	+400.0%	+4
GRAND TOTAL	312	A	4.0%	+12


^{*} Compared to same time period as previous year

^{**} Case Type Categories are defined in the 2017 Virginia Judicial Workload Assessment

January 2025 thru April 2025 Filings (Compared to January 2024 thru April 2024)

Montgomery

District: 27 FIPS: 121



Filings by Division & Code

Division	Case Type Description	Code	Summary	Change	% Change	Absolute Change
Adult	Misdemeanor	CM	221	A	+33.1%	+5
Addit	Show Cause	SC	135	A	+21.6%	+24
	Other	OT	124	A	-3.1%	-4
	Civil Support	VS	113	A	+18.9%	+18
	Felony	CF	89	A	+34.8%	+23
	Remand Support	RS	73	A	+1,360.0%	+68
	Family Abuse - Protective Order	FP	65	A	+25.0%	+13
	Violation of Protective Order	PV	16	A	+1,500.0%	+15
	Motion - Protective Order	MP	15	A	+275.0%	+11
	Capias	CA	11	▼	-38.9%	- 7
	Protective Order	PC	1	A	-	+1
	Restricted License for Non-Support	SL	1	A	-	+1
	Non-Family Abuse Protective Order	AP	0		-100.0%	-7
	Total		864	A	32.3%	+211
luvenile	Custody Visitation	CV	381	A	+34.2%	+97
aveille	Remand Custody	RC	119	A	+750.0%	+105
	Misdemeanor	DM	64	▼	-3.0%	-2
	Remand Visitation	RV	57	A	+5,600.0%	+56
	Motion - Protective Order	MP	30	A	+66.7%	+12
	Traffic	Т	24	▼	-22.6%	-7
	Abuse and Neglect	AN	16	▼	-40.7%	-11
	Paternity	PT	16	A	+1,500.0%	+15
	Felony	DF	10	▼	-75.0%	-30
	Temporary Detention Order	TD	10	A	+66.7%	+4
	Status	ST	8	A	+60.0%	+3
	Terminate Parental Rights	TP	7	A	-	+ 7
	Initial Foster Care	IF	6	A	+200.0%	+4
	Permanency Planning	PH	5	A	-	+5
	Foster Care Review	FC	4	A	+300.0%	+3
	Child In Need of Services	CS	3	▼	-40.0%	-2
	Non-Family Abuse Protective Order	AP	3	▼	-66.7%	-6
	Other	OT	3	\leftrightarrow		
	Special Immigrant Juvenile Status	SI	3	A	+50.0%	+1
	Truancy	TR	3	▼	-80.0%	-12
	Civil Violation	CI	2	▼	-50.0%	-2
	Family Abuse - Protective Order	FP	2	A	-	+2
	Emergency Custody Order	EC	1	▼	-50.0%	-1
	Relief of Custody	CR	0	▼	-100.0%	-1
	Show Cause	SC	0	▼	-100.0%	-4
	Voluntary Continuing Services and Suppor	t Agreen VA	0	▼	-100.0%	-2
	Total		777	A	43.1%	+234
	GRAND TOTAL		1,641	A	37.2%	+445

Category	Summary	Change	% Change	Absolute Change
Adult Criminal	384	A	+15.0%	+50
Child Dependency	38	A	+15.2%	+5

^{*} Compared to same time period as previous year

^{**} Case Type Categories are defined in the 2017 Virginia Judicial Workload Assessment

The data reported reflect the case management system. The case types reported may not necessitate judicial involvement.

January 2025 thru April 2025 Filings (Compared to January 2024 thru April 2024)

MontgomeryDistrict: 27 FIPS: 121

Child in Need of Services/Supervision	6	▼	-70.0%	-14
Custody and Visitation	397	A	+39.3%	+112
Delinquency	74	▼	-32.7%	-36
Juvenile Miscellaneous	8	A	+60.0%	+3
New to Workload Study	5	\leftrightarrow	-16.7%	-1
Other	387	A	+143.4%	+228
Protective Orders	115	A	+27.8%	+25
Support	203	A	+65.0%	+80
Traffic	24	▼	-22.6%	-7
GRAND TOTAL	1,641	A	37.2%	+445

^{*} Compared to same time period as previous year

^{**} Case Type Categories are defined in the 2017 Virginia Judicial Workload Assessment

January 2025 thru April 2025 Filings (Compared to January 2024 thru April 2024)

Pulaski
District: 27 FIPS: 155

2025 Overall GRAND TOTAL Distribution of Caseload Change* Percentage (%) of Caseload 2025 57.7% <u>2024</u> 52.9% +30 Adult 58% Adult 503 13.0% ▲ +58 871 3.6% Juvenile 42% -7.1% **▼** -28 47.1% 368 Juvenile 42.3% **GRAND TOTAL GRAND TOTAL** 2025 871 100% 3.6% ▲ +30 100% 100% 2024

Filings by Division & Code

Division	Case Type Description	Code	Summary	Change	% Change	Absolute Change
Adult	Show Cause	SC	123	A	+46.4%	+39
Addit	Civil Support	VS	98	A	+1.0%	+1
	Felony	CF	73	A	+204.2%	+49
	Other	OT	70	▼	-19.5%	-17
	Misdemeanor	CM	55	▼	-36.8%	-32
	Family Abuse - Protective Order	FP	42	A	+16.7%	+6
	Capias	CA	26	A	+62.5%	+10
	Motion - Protective Order	MP	10	A	+100.0%	+5
	Violation of Protective Order	PV	4	▼	-50.0%	-4
	Non-Family Abuse Protective Order	AP	2	A	+100.0%	+1
	Total		503	A	13.0%	+58
Juvenile	Custody Visitation	CV	244	▼	-9.6%	-26
Javenne	Misdemeanor	DM	35	A	+29.6%	+8
	Truancy	TR	10	A	+11.1%	+1
	Paternity	PT	9	A	+80.0%	+4
	Terminate Parental Rights	TP	8	A	+60.0%	+3
	Traffic	Т	8	▼	-38.5%	-5
	Abuse and Neglect	AN	7	▼	-22.2%	-2
	Permanency Planning	PH	7	▼	-41.7%	-5
	Initial Foster Care	IF	6	A	+20.0%	+1
	Child In Need of Services	CS	5	A	+150.0%	+3
	Show Cause	SC	5	A	-	+5
	Felony	DF	4	▼	-20.0%	-1
	Foster Care Review	FC	4	\Leftrightarrow		-
	Voluntary Continuing Services and Suppo	rt Agreen VA	4	A	+100.0%	+2
	Motion - Protective Order	MP	3	▼	-75.0%	-9
	Emergency Custody Order	EC	2	\Leftrightarrow		-
	Non-Family Abuse Protective Order	AP	2	▼	-50.0%	-2
	Other	OT	2	A	-	+2
	Capias	CA	1	\Leftrightarrow		-
	Child at Risk	RI	1	▼	-80.0%	-4
	Temporary Detention Order	TD	1	▼	-50.0%	-1
	Civil Violation	CI	0	▼	-100.0%	-1
	Status	ST	0	▼	-100.0%	-1
	Total		368	▼	-7.1%	-28
	GRAND TOTAL		871	A	3.6%	+30

Summary	Change	% Change	Absolute Change
209	A	+11.8%	+22
37		-11.9%	-5
15	A	+36.4%	+4
253	A	-8.0%	-22
45	A	+36.4%	+12
0	▼	-100.0%	-1
0	▼	-100.0%	-1
	209 37 15 253	209	209

^{*} Compared to same time period as previous year

^{**} Case Type Categories are defined in the 2017 Virginia Judicial Workload Assessment

January 2025 thru April 2025 Filings (Compared to January 2024 th				FIPS: 155
Other	75	A	-17.6%	-16
Protective Orders	59	A	+1.7%	+1
Support	170	A	+31.8%	+41
Traffic	8	▼	-38.5%	-5
GRAND TOTAL	871	A	3.6%	+30

The data reported reflect the case management system. The case types reported may not necessitate judicial involvement.

^{*} Compared to same time period as previous year

^{**} Case Type Categories are defined in the 2017 Virginia Judicial Workload Assessment

January 2025 thru April 2025 Filings (Compared to January 2024 thru April 2024)

Radford
District: 27 FIPS: 750

2025 Overall GRAND TOTAL Distribution of Caseload Change* Percentage (%) of Caseload 2024 45.1% 2025 +30 40% Adult Adult 394 157 -4.3% **T** 39.8% 8.2% Juvenile 60% 18.5% ▲ +37 54.9% 60.2% 237 Juvenile **GRAND TOTAL GRAND TOTAL** 2025 394 100% 8.2% 🔺 +30 100% 100% 2024

Filings by Division & Code

Division Case Type Description Code Summary Change % Change Adult Civil Support VS 38 ▲ +26.7% Misdemeanor CM 32 ▼ -27.3% Show Cause SC 29 ▲ +26.1% Other OT 23 ▼ -42.5% Felony CF 9 ▲ +12.5% Family Abuse - Protective Order FP 6 ▼ -53.8% Capias CA 5 A - Motion - Protective Order MP 5 A +150.0% Remand Support RS 5 A +150.0% Violation of Protective Order PV 4 A +300.0%	+8 -12 +6 -17 +1 -7 +5 +3 +3 +1
Addition Misdemeanor CM 32 ▼ -27.3% Show Cause SC 29 ▲ +26.1% Other OT 23 ▼ -42.5% Felony CF 9 ▲ +12.5% Family Abuse - Protective Order FP 6 ▼ -53.8% Capias CA 5 ▲ - Motion - Protective Order MP 5 ▲ +150.0% Remand Support RS 5 ▲ +150.0%	-12 +6 -17 +1 -7 +5 +3 +3 +3
Addit Misdemeanor CM 32 ▼ -27.3% Show Cause SC 29 ▲ +26.1% Other OT 23 ▼ -42.5% Felony CF 9 ▲ +12.5% Family Abuse - Protective Order FP 6 ▼ -53.8% Capias CA 5 ▲ - Motion - Protective Order MP 5 ▲ +150.0% Remand Support RS 5 ▲ +150.0%	+6 -17 +1 -7 +5 +3 +3 +3
Show Cause SC 29 ▲ +26.1% Other OT 23 ▼ -42.5% Felony CF 9 ▲ +12.5% Family Abuse - Protective Order FP 6 ▼ -53.8% Capias CA 5 ▲ - Motion - Protective Order MP 5 ▲ +150.0% Remand Support RS 5 ▲ +150.0%	-17 +1 -7 +5 +3 +3 +3
Felony CF 9 ▲ +12.5% Family Abuse - Protective Order FP 6 ▼ -53.8% Capias CA 5 ▲ - Motion - Protective Order MP 5 ▲ +150.0% Remand Support RS 5 ▲ +150.0%	+1 -7 +5 +3 +3 +3
Family Abuse - Protective Order FP 6 ▼ -53.8% Capias CA 5 ▲ - Motion - Protective Order MP 5 ▲ +150.0% Remand Support RS 5 ▲ +150.0%	-7 +5 +3 +3 +3
Capias CA 5 ▲ - Motion - Protective Order MP 5 ▲ +150.0% Remand Support RS 5 ▲ +150.0%	+5 +3 +3 +3
Motion - Protective Order MP 5 ▲ +150.0% Remand Support RS 5 ▲ +150.0%	+3 +3 +3 +1
Remand Support	+3 +3 +1
	+3 +1
Violation of Protective Order PV 4 +300.0%	+1
Violation of Frotective Order 4 4 1500.070	
Non-Family Abuse Protective Order AP 1	-1
Restricted License for Non-Support SL 0 ▼ -100.0%	
Total 157 ▼ -4.3%	-7
Juvenile Custody Visitation CV 91 -32.6%	-44
1 elony 53 = +1,000.776	+50
Misdemeanor	+41
Status ST 16 ▲ +1,500.0%	+15
Abuse and Neglect AN 7 -41.7%	-5
Traffic T 7 +75.0%	+3
Permanency Planning PH 4 +100.0%	+2
Remand Custody RC 3 ▼ -40.0%	-2
Remand Visitation RV 3 +200.0%	+2
Civil Violation CI 2 ↔	-
Foster Care Review FC 1 ▼ -66.7%	-2
Paternity PT 1 ▼ -66.7%	-2
Truancy TR 1 ▼ -50.0%	-1
Emergency Custody Order EC 0 ▼ -100.0%	-3
Entrustment ET 0 ▼ -100.0%	-1
Initial Foster Care IF 0 ▼ -100.0%	-3
Motion - Protective Order MP 0 ▼ -100.0%	-1
Relief of Custody CR 0 ▼ -100.0%	-2
Temporary Detention Order TD 0 ▼ -100.0%	-7
Terminate Parental Rights TP 0 ▼ -100.0%	-2
Voluntary Continuing Services and Support Agreen VA 0 ▼ -100.0%	-1
Total 237 ▲ 18.5%	+37
GRAND TOTAL 394 ▲ 8.2%	+30

Category	Summary	Change	% Change	Absolute Change
Adult Criminal	63	A	-11.3%	-8
Child Dependency	12	▼	-53.8%	-14
Child in Need of Services/Supervision	1	▼	-50.0%	-1
Custody and Visitation	92	▼	-33.3%	-46
Delinquency	101	A	+910.0%	+91
Juvenile Miscellaneous	16	A	+1,500.0%	+15
New to Workload Study	2	\leftrightarrow		0
-				

^{*} Compared to same time period as previous year

^{**} Case Type Categories are defined in the 2017 Virginia Judicial Workload Assessment

CPSS - JCMS CASELOAD STATISTICS OF THE JUVENILE & DOMESTIC RELATIONS DISTRICT COURT

January 2025 thru April 2025 Filings (Compared to January 2024 thru April 2024)

RadfordDistrict: 27 FIPS: 750

Other	34	A	-41.4%	-24
Protective Orders	12	A	-25.0%	-4
Support	54	A	+50.0%	+18
Traffic	7	A	+75.0%	+3
GRAND TOTAL	394	A	8.2%	+30

^{*} Compared to same time period as previous year

^{**} Case Type Categories are defined in the 2017 Virginia Judicial Workload Assessment

January 2025 thru April 2025 Filings (Compared to January 2024 thru April 2024)

Wythe District: 27 FIPS: 197

2025 Overall GRAND TOTAL Distribution of Caseload Change* Percentage (%) of Caseload 2025 <u>2024</u> 52% Adult Adult -8 51.9% 377 -2.1% **T** 47.4% -10.5% 48% -18.0% **T** -77 Juvenile 350 Juvenile 52.6% <u>48.1%</u> **GRAND TOTAL** 2025 727 100% -10.5% **▼** -85 **GRAND TOTAL** 100% 100% 2024

Filings by Division & Code

Division	Case Type Description	Code	Summary	Change	% Change	Absolute Change
A -114	Misdemeanor	CM	84	•	+5.0%	+4
Adult	Other	ОТ	77	▼	-9.4%	-8
	Civil Support	VS	63	▼	-20.3%	-16
	Show Cause	SC	60	A	+7.1%	+4
	Felony	CF	39	A	+11.4%	+4
	Family Abuse - Protective Order	FP	34	A	+17.2%	+5
	Motion - Protective Order	MP	7	A	+133.3%	+4
	Non-Family Abuse Protective Order	AP	5	A	+150.0%	+3
	Capias	CA	4	▼	-50.0%	-4
	Violation of Protective Order	PV	3	▼	-40.0%	-2
	Remand Support	RS	1	V	-66.7%	-2
	Total		377	▼	-2.1%	-8
Juvenile	Custody Visitation	CV	231	▼	-3.3%	-8
Juvenne	Misdemeanor	DM	33	▼	-10.8%	-4
	Abuse and Neglect	AN	16	▼	-27.3%	-6
	Traffic	T	12	▼	-25.0%	-4
	Foster Care Review	FC	9	▼	-55.0%	-11
	Status	ST	7	▼	-65.0%	-13
	Temporary Detention Order	TD	7	A	+133.3%	+4
	Truancy	TR	7	A	+75.0%	+3
	Initial Foster Care	IF	6	A	+100.0%	+3
	Show Cause	SC	6	A	+500.0%	+5
	Non-Family Abuse Protective Order	AP	4	A	+300.0%	+3
	Paternity	PT	4	▼	-20.0%	-1
	Emergency Custody Order	EC	2	A	+100.0%	+1
	Motion - Protective Order	MP	2	▼	-50.0%	-2
	Remand Custody	RC	2	▼	-71.4%	-5
	Other	OT	1	A	-	+1
	Permanency Planning	PH	1	▼	-88.9%	-8
	Child In Need of Services	CS	0	▼	-100.0%	-2
	Felony	DF	0	▼	-100.0%	-23
	Relief of Custody	CR	0	▼	-100.0%	-1
	Restoration of Parental Rights	RR	0	▼	-100.0%	-1
	Terminate Parental Rights	TP	0	▼	-100.0%	-7
	Voluntary Continuing Services and Suppor	rt Agreen VA	0	▼	-100.0%	-1
	Total		350	▼	-18.0%	-77
	GRAND TOTAL		727	▼	-10.5%	-85

Category	Summary	Change	% Change	Absolute Change
Adult Criminal	157	▼	-4.8%	-8
Child Dependency	32	▼	-49.2%	-31
Child in Need of Services/Supervision	7	\blacksquare		0
Custody and Visitation	235	▼	-3.7%	-9
Delinquency	39	A	-35.0%	-21
Juvenile Miscellaneous	7	▼	-65.0%	-13
Other	90	A	-10.0%	-10

^{*} Compared to same time period as previous year

^{**} Case Type Categories are defined in the 2017 Virginia Judicial Workload Assessment

The data reported reflect the case management system. The case types reported may not necessitate judicial involvement.

January 2025 thru April 2025 Filings (Compared to January 2024 th		ISTRICT COURTS	District: 27	Wythe FIPS: 197
Protective Orders Support	52 96	A	+33.3% -2.0%	+13 -2
Traffic	12	▼	-25.0%	-4
GRAND TOTAL	727	▼	-10.5%	-85

The data reported reflect the case management system. The case types reported may not necessitate judicial involvement.

^{*} Compared to same time period as previous year

^{**} Case Type Categories are defined in the 2017 Virginia Judicial Workload Assessment

January 2025 thru April 2025 Filings (Compared to January 2024 thru April 2024)

Bristol

District: 28 FIPS: 520 2025 Overall GRAND TOTAL Distribution of Caseload Change* Percentage (%) of Caseload



Filings by Division & Code

Timigs by Divisio						
Division	Case Type Description	Code	Summary	Change	% Change	Absolute Change
Adult	Misdemeanor	CM	117	▼	-4.9%	-6
Addit	Other	ОТ	53	▼	-3.6%	-2
	Felony	CF	49	A	+250.0%	+35
	Show Cause	SC	49	A	+16.7%	+7
	Capias	CA	48	A	+108.7%	+25
	Civil Support	VS	39	A	+18.2%	+6
	Family Abuse - Protective Order	FP	30	A	+66.7%	+12
	Violation of Protective Order	PV	9	A	+125.0%	+5
	Motion - Protective Order	MP	4	A	+100.0%	+2
	Remand Support	RS	3	▼	-70.0%	-7
	Non-Family Abuse Protective Order	AP	2	A	-	+2
	Protective Order	PC	0	▼	-100.0%	-1
	Total		403	A	24.0%	+78
Juvenile	Custody Visitation	CV	107	▼	-26.7%	-39
Juvernie	Status	ST	47	A	+34.3%	+12
	Misdemeanor	DM	39	A	+85.7%	+18
	Traffic	Т	22	A	+83.3%	+10
	Foster Care Review	FC	15	▼	-6.3%	-1
	Abuse and Neglect	AN	14	A	+133.3%	+8
	Permanency Planning	PH	12	▼	-25.0%	-4
	Initial Foster Care	IF	9	A	+12.5%	+1
	Paternity	PT	8	A	+14.3%	+1
	Felony	DF	4	▼	-63.6%	-7
	Remand Custody	RC	4	▼	-76.5%	-13
	Remand Visitation	RV	4	▼	-76.5%	-13
	Terminate Parental Rights	TP	4	A	+100.0%	+2
	Mental Commitment	MC	2	A	-	+2
	Non-Family Abuse Protective Order	AP	2	A	-	+2
	Other	ОТ	1	A	-	+1
	Temporary Detention Order	TD	1	A	-	+1
	Truancy	TR	1	▼	-80.0%	-4
	Voluntary Continuing Services and Suppor	t Agreen VA	1	▼	-75.0%	-3
	Capias	CA	0	▼	-100.0%	-1
	Civil Violation	CI	0	▼	-100.0%	-2
	Entrustment	ET	0	▼	-100.0%	-1
	Total	<u> </u>	297	▼	-9.2%	-30
	GRAND TOTAL		700	A	7.4%	+48

Category	Summary	Change	% Change	Absolute Change
Adult Criminal	245	A	+31.0%	+58
Child Dependency	55	A	+3.8%	+2
Child in Need of Services/Supervision	1	▼	-80.0%	-4
Custody and Visitation	115	▼	-24.8%	-38
Delinquency	43	▼	+30.3%	+10
Juvenile Miscellaneous	47	A	+34.3%	+12
New to Workload Study	0	▼	-100.0%	-2

^{*} Compared to same time period as previous year

^{**} Case Type Categories are defined in the 2017 Virginia Judicial Workload Assessment

The data reported reflect the case management system. The case types reported may not necessitate judicial involvement.

January 2025 thru April 2025 Filings (Compared to January 2024 thru April 2024)				Bristol FIPS: 520	
Other	68	A	-31.3%	-31	
Protective Orders	38	A	+90.0%	+18	
Support	66	A	+24.5%	+13	
Traffic	22	A	+83.3%	+10	
GRAND TOTAL	700	A	7.4%	+48	

The data reported reflect the case management system. The case types reported may not necessitate judicial involvement.

^{*} Compared to same time period as previous year

^{**} Case Type Categories are defined in the 2017 Virginia Judicial Workload Assessment

January 2025 thru April 2025 Filings (Compared to January 2024 thru April 2024)

Smyth
District: 28 FIPS: 173

2025 Overall GRAND TOTAL Distribution of Caseload Change* Percentage (%) of Caseload <u>2024</u> 52.6% 2025 -70 55% 54.9% Adult Adult 1,078 592 -2.0% **▼** -12 Juvenile 45% -10.7% **▼** -58 486 Juvenile 47.4% <u>45.1%</u> **GRAND TOTAL GRAND TOTAL** 2025 1,078 100% -6.1% **T** -70 100% 100% 2024

Filings by Division & Code

Division	Case Type Description	Code	Summary	Change	% Change	Absolute Change
Adult	Show Cause	SC	184	▼	-14.0%	-30
Addit	Misdemeanor	CM	93	▼	-24.4%	-30
	Other	OT	86	▼	-4.4%	-4
	Civil Support	VS	81	A	+3.8%	+3
	Capias	CA	53	A	+26.2%	+11
	Felony	CF	43	A	+65.4%	+17
	Family Abuse - Protective Order	FP	27	A	+50.0%	+9
	Violation of Protective Order	PV	13	A	+333.3%	+10
	Remand Support	RS	5	A	+25.0%	+1
	Motion - Protective Order	MP	3	▼	-40.0%	-2
	Non-Family Abuse Protective Order	AP	3	A	+200.0%	+2
	Restricted License for Non-Support	SL	1_		-	+1
	Total		592	▼	-2.0%	-12
Juvenile	Custody Visitation	CV	290	A	+14.6%	+37
Juvernie	Status	ST	41	▼	-25.5%	-14
	Misdemeanor	DM	26	▼	-71.1%	-64
	Abuse and Neglect	AN	21	A	+600.0%	+18
	Foster Care Review	FC	18	\Leftrightarrow		-
	Traffic	Т	15	▼	-25.0%	-5
	Motion - Protective Order	MP	13	▼	-18.8%	-3
	Paternity	PT	11	▼	-21.4%	-3
	Remand Custody	RC	10	A	+100.0%	+5
	Remand Visitation	RV	10	A	+100.0%	+5
	Permanency Planning	PH	6	▼	-76.0%	-19
	Emergency Custody Order	EC	5	A	+150.0%	+3
	Felony	DF	4	▼	-83.3%	-20
	Initial Foster Care	IF	4	A	-	+4
	Show Cause	SC	4	A	+33.3%	+1
	Temporary Detention Order	TD	3	▼	-25.0%	-1
	Relief of Custody	CR	2	A	+100.0%	+1
	Truancy	TR	2	▼	-50.0%	-2
	Terminate Parental Rights	TP	1	A	-	+1
	Child In Need of Services	CS	0	▼	-100.0%	-1
	Non-Family Abuse Protective Order	AP	0	▼	-100.0%	-1
	Total		486	▼	-10.7%	-58
	GRAND TOTAL		1,078	▼	-6.1%	-70

Category	Summary	Change	% Change	Absolute Change
Adult Criminal	342	A	-7.6%	-28
Child Dependency	52	A	+10.6%	+5
Child in Need of Services/Supervision	2	▼	-60.0%	-3
Custody and Visitation	301	▼	+12.7%	+34
Delinquency	34	▼	-70.9%	-83
Juvenile Miscellaneous	41	▼	-25.5%	-14
Other	119	A	+8.2%	+9

^{*} Compared to same time period as previous year

^{**} Case Type Categories are defined in the 2017 Virginia Judicial Workload Assessment

CPSS - JCMS CASELOAD STATISTICS OF THE JUVENILE & DOMESTIC RELATIONS DISTRICT COURTS January 2025 thru April 2025 Filings (Compared to January 2024 thru April 2024)				Smyth FIPS: 173
Protective Orders Support	46 126	A	+12.2% +8.6%	+5 +10
Traffic	15	▼	-25.0%	-5
GRAND TOTAL	1,078	▼	-6.1%	-70

The data reported reflect the case management system. The case types reported may not necessitate judicial involvement.

^{*} Compared to same time period as previous year

^{**} Case Type Categories are defined in the 2017 Virginia Judicial Workload Assessment

Washington
District: 28 FIPS: 191

January 2025 thru April 2025 Filings (Compared to January 2024 thru April 2024)

2025 Overall GRAND TOTAL Distribution of Caseload Change* Percentage (%) of Caseload 2025 <u>2024</u> +60 51% 50.9% 1,166 Adult 594 1.7% ▲ +10 Adult 52.8% 5.4% Juvenile 49% 9.6% ▲ +50 47.2% 572 Juvenile <u>49.1%</u> 2025 **GRAND TOTAL** 1,166 100% 5.4% ▲ +60**GRAND TOTAL** 100% 100% 2024

Filings by Division & Code

Division	Case Type Description	Code	Summary	Change	% Change	Absolute Change
Adult	Misdemeanor	CM	135	▼	-15.1%	-24
Adult	Other	ОТ	106	A	+9.3%	+9
	Show Cause	SC	93	A	+78.8%	+41
	Felony	CF	80	▼	-17.5%	-17
	Civil Support	VS	75	A	+13.6%	+9
	Family Abuse - Protective Order	FP	45	A	+7.1%	+3
	Capias	CA	33	▼	+17.9%	+5
	Motion - Protective Order	MP	14	A	+40.0%	+4
	Violation of Protective Order	PV	8	▼	-63.6%	-14
	Protective Order	PC	2	\leftrightarrow		-
	Remand Support	RS	2	▼	-60.0%	-3
	Violation Family Abuse Protective Order	PS	1	A	-	+1
	Bond Forfeiture	BF	0	▼	-100.0%	-3
	Restricted License for Non-Support	SL	0	▼	-100.0%	-1
	Total		594	A	1.7%	+10
Juvenile	Custody Visitation	CV	319	A	+15.2%	+42
Javenne	Misdemeanor	DM	35	A	+169.2%	+22
	Permanency Planning	PH	31	▼	-24.4%	-10
	Foster Care Review	FC	28	A	+3.7%	+1
	Status	ST	28	A	+33.3%	+7
	Traffic	Т	26	A	+85.7%	+12
	Remand Custody	RC	20	A	+81.8%	+9
	Remand Visitation	RV	20	A	+53.8%	+7
	Abuse and Neglect	AN	16	A	+6.7%	+1
	Felony	DF	13	▼	-35.0%	-7
	Initial Foster Care	IF	8	▼	-46.7%	-7
	Paternity	PT	6	▼	-45.5%	-5
	Non-Family Abuse Protective Order	AP	3	\leftrightarrow		-
	Other	ОТ	3	A	+200.0%	+2
	Family Abuse - Protective Order	FP	2		-	+2
	Motion - Protective Order	MP	2	▼	-60.0%	-3
	Relief of Custody	CR	2	<u> </u>	+100.0%	+1
	Temporary Detention Order	TD	2		-50.0%	-2
	Terminate Parental Rights	TP	2	▼	-83.3%	-10
	Truancy	TR	2	▼	-77.8%	-7
	Child In Need of Services	CS	1	↔	50.00/	-
	Civil Violation	CI	1	▼	-50.0%	-1
	Emergency Custody Order	EC	1	<u> </u>	-50.0%	-1
	Voluntary Continuing Services and Support	ı Agreen VA		Y	-75.0%	-3 +50
	Total		572		9.6%	+50
	GRAND TOTAL		1,166	A	5.4%	+60

Filings by Major Case Category**

Category	Summary	Change	% Change	Absolute Change
Adult Criminal	299	A	-14.6%	-51
Child Dependency	88	▼	-23.5%	-27
Child in Need of Services/Supervision	3	▼	-70.0%	-7

^{*} Compared to same time period as previous year

5/12/2025 1:02:01PM

^{**} Case Type Categories are defined in the 2017 Virginia Judicial Workload Assessment

The data reported reflect the case management system. The case types reported may not necessitate judicial involvement.

January 2025 thru April 2025 Filings (Compared to January 2024 thru April 2024)

WashingtonDistrict: 28 FIPS: 191

Custody and Visitation	325	▼	+12.8%	+37
Delinquency	48	A	+45.5%	+15
Juvenile Miscellaneous	28	A	+33.3%	+7
New to Workload Study	1	▼	-50.0%	-1
Other	154	A	+15.8%	+21
Protective Orders	66	A	+10.0%	+6
Support	128	A	+60.0%	+48
Traffic	26	A	+85.7%	+12
GRAND TOTAL	1,166	A	5.4%	+60

^{*} Compared to same time period as previous year

^{**} Case Type Categories are defined in the 2017 Virginia Judicial Workload Assessment

Buchanan

FIPS: 027

District: 29

January 2025 thru April 2025 Filings (Compared to January 2024 thru April 2024)

2025 Overall GRAND TOTAL Distribution of Caseload Change* Percentage (%) of Caseload 2025 <u>2024</u> -197 Adult 46% 395 Adult 182 -34.5% **▼** -96 47.0% 46.1% -33.3% 54% -32.2% **T** -101 53.0% 53.9% Juvenile 213 Juvenile **GRAND TOTAL** 2025 395 100% -33.3% **T** -197 **GRAND TOTAL** 100% 100% 2024

Filings by Division & Code

Division	Case Type Description	Code	Summary	Change	% Change	Absolute Change
Adult	Show Cause	SC	39	▼	-51.3%	-41
Adult	Misdemeanor	CM	38	A	+58.3%	+14
	Other	OT	38	▼	-59.6%	-56
	Civil Support	VS	18	▼	-37.9%	-11
	Felony	CF	15	A	+66.7%	+6
	Family Abuse - Protective Order	FP	14	A	+16.7%	+2
	Capias	CA	12	▼	-52.0%	-13
	Non-Family Abuse Protective Order	AP	3	A	+200.0%	+2
	Motion - Protective Order	MP	2	\Leftrightarrow		-
	Remand Support	RS	1	\Leftrightarrow		-
	Restricted License for Non-Support	SL	1	\leftrightarrow		-
	Violation of Protective Order	PV	1	A	-	+1
	Total		182	▼	-34.5%	-96
Juvenile	Custody Visitation	CV	121	▼	-16.6%	-24
Juvernie	Foster Care Review	FC	14	A	+100.0%	+7
	Permanency Planning	PH	14	▼	-51.7%	-15
	Child at Risk	RI	12	▼	-36.8%	-7
	Motion - Protective Order	MP	10	A	-	+10
	Truancy	TR	10	▼	-56.5%	-13
	Abuse and Neglect	AN	4	▼	-66.7%	-8
	Traffic	Т	4	▼	-50.0%	-4
	Terminate Parental Rights	TP	3	▼	-85.7%	-18
	Emergency Custody Order	EC	2	A	-	+2
	Initial Foster Care	IF	2	▼	-81.8%	-9
	Paternity	PT	2	\leftrightarrow		-
	Remand Custody	RC	2	A	+100.0%	+1
	Remand Visitation	RV	2	A	+100.0%	+1
	Status	ST	2			-
	Voluntary Continuing Services and Support Agreen	r VA	2	\leftrightarrow		-
	Child In Need of Services	CS	1	▼	-75.0%	-3
	Emancipation	EP	1	\leftrightarrow		-
	Non-Family Abuse Protective Order	AP	1	A	-	+1
	Other	OT	1	A	-	+1
	Relief of Custody	CR	1	▼	-50.0%	-1
	Show Cause	SC	1	A	-	+1
	Temporary Detention Order	TD	1	A	_	+1
	Capias	CA	0	▼	-100.0%	-1
	Civil Violation	CI	0	▼	-100.0%	-2
	Entrustment	ET	Õ	▼	-100.0%	-10
	Felony	DF	Ŏ	▼	-100.0%	-2
	Misdemeanor	DM	Õ	V	-100.0%	-9
	Total		213	▼	-32.2%	-101
	GRAND TOTAL		395	▼	-33.3%	-197

5/12/2025 1:02:01PM

^{*} Compared to same time period as previous year

^{**} Case Type Categories are defined in the 2017 Virginia Judicial Workload Assessment

January 2025 thru April 2025 Filings (Compared to January 2024 thru April 2024)

BuchananDistrict: 29 FIPS: 027

Filings by Major Case Category**							
Category	Summary	Change	% Change	Absolute Change			
Adult Criminal	87	A	-31.0%	-39			
Child Dependency	52	▼	-54.0%	-61			
Child in Need of Services/Supervision	11	▼	-59.3%	-16			
Custody and Visitation	123	▼	-16.3%	-24			
Delinquency	1	A	-91.7%	-11			
Juvenile Miscellaneous	3	A		0			
New to Workload Study	0	▼	-100.0%	-2			
Other	47	A	-51.5%	-50			
Protective Orders	30	A	+100.0%	+15			
Support	37	A	-11.9%	-5			
Traffic	4	▼	-50.0%	-4			
GRAND TOTAL	395	▼	-33.3%	-197			

^{*} Compared to same time period as previous year

^{**} Case Type Categories are defined in the 2017 Virginia Judicial Workload Assessment

Dickenson District: 29 FIPS: 051

January 2025 thru April 2025 Filings (Compared to January 2024 thru April 2024)

2025 Overall GRAND TOTAL Distribution of Caseload Change* Percentage (%) of Caseload <u>2024</u> 39.1% 2025 -12 Adult Adult 43% 336 145 6.6% ▲ +9 43.2% -3.4% Juvenile 57% -9.9% **T** -21 60.9% 191 Juvenile 56.8% **GRAND TOTAL GRAND TOTAL** 2025 336 100% -3.4% **T** -12 100% 100% 2024

Filings by Division & Code

Division	Case Type Description	Code	Summary	Change	% Change	Absolute Change
Adult	Misdemeanor	CM	34	A	+36.0%	+9
	Other	ОТ	30	A	+7.1%	+2
	Show Cause	SC	28	A	+27.3%	+6
	Civil Support	VS	20	▼	-28.6%	-8
	Family Abuse - Protective Order	FP	14	A	+27.3%	+3
	Capias	CA	7	▼	-58.8%	-10
	Felony	CF	7	A	+250.0%	+5
	Motion - Protective Order	MP	4	A	+100.0%	+2
	Non-Family Abuse Protective Order	AP	1	A	-	+1
	Remand Support	RS	0	▼	-100.0%	-1
	Total		145	A	6.6%	+9
Juvenile	Custody Visitation	CV	123	▼	-14.0%	-20
Javenne	Child at Risk	RI	12	A	+500.0%	+10
	Misdemeanor	DM	12	▼	-40.0%	-8
	Abuse and Neglect	AN	8	A	+300.0%	+6
	Truancy	TR	8	A	+14.3%	+1
	Permanency Planning	PH	6	▼	-40.0%	-4
	Child In Need of Services	CS	5	A	+400.0%	+4
	Initial Foster Care	IF	4	A	+100.0%	+2
	Non-Family Abuse Protective Order	AP	3	A	-	+3
	Foster Care Review	FC	2	\leftrightarrow		-
	Temporary Detention Order	TD	2	A	-	+2
	Traffic	Т	2	A	_	+2
	Felony	DF	1	▼	-80.0%	-4
	Motion - Protective Order	MP	1	\leftrightarrow		-
	Relief of Custody	CR	1	A	_	+1
	Status	ST	1	▼	-80.0%	-4
	Entrustment	ET	0	▼	-100.0%	-4
	Other	ОТ	0	▼	-100.0%	-1
	Paternity	PT	0	▼	-100.0%	-2
	Show Cause	SC	0	▼	-100.0%	-1
	Terminate Parental Rights	TP	0	▼	-100.0%	-2
	Voluntary Continuing Services and Suppo	ort Agreen VA	0		-100.0%	-2
	Total		191	▼	-9.9%	-21
	GRAND TOTAL		336	▼	-3.4%	-12

Filings by Major Case Category**

Category	Summary	Change	% Change	Absolute Change
Adult Criminal	63	A	+6.8%	+4
Child Dependency	33	A	+26.9%	+7
Child in Need of Services/Supervision	13	A	+62.5%	+5
Custody and Visitation	123	▼	-15.2%	-22
Delinquency	13	▼	-50.0%	-13
Juvenile Miscellaneous	1	▼	-80.0%	-4
Other	32	A	+6.7%	+2
Protective Orders	23	A	+64.3%	+9

^{*} Compared to same time period as previous year

^{**} Case Type Categories are defined in the 2017 Virginia Judicial Workload Assessment

The data reported reflect the case management system. The case types reported may not necessitate judicial involvement.

January 2025 thru April 2025 Filings (Compared to January 2024 thru April 2024)

DickensonDistrict: 29 FIPS: 051

Support	33	A	-5.7%	-2
Traffic	2		-	+2
GRAND TOTAL	336	▼	-3.4%	-12

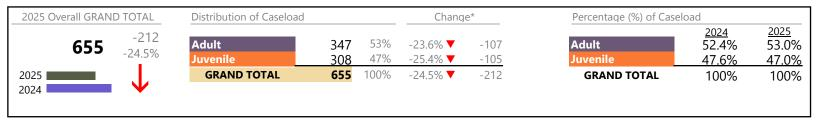
^{*} Compared to same time period as previous year

 $^{^{\}star\star}$ Case Type Categories are defined in the 2017 Virginia Judicial Workload Assessment

January 2025 thru April 2025 Filings (Compared to January 2024 thru April 2024)

Russell

District: 29 FIPS: 167



Filings by Division & Code

Custody Visitation	Division	Case Type Description	Code	Summary	Change	% Change	Absolute Change
Misdemeanor	۸dult	Show Cause	SC	125	A		-9
Civil Support	Addit	Other	OT	53	▼		-22
Felony			CM	40	▼	-59.6%	-59
Felony		Civil Support	VS	34	▼	-15.0%	-6
Family Abuse - Protective Order		Felony	CF	30	\leftrightarrow		-
Motion - Protective Order		Capias	CA	26	A	+13.0%	+3
Remand Support RS 7		Family Abuse - Protective Order	FP	17	▼	-29.2%	-7
Violation of Protective Order PV 3 V -40,0%		Motion - Protective Order	MP	10	A	+25.0%	+2
Bond Forfeiture BF 1		Remand Support	RS		▼	-22.2%	-2
Bond Forfeiture		Violation of Protective Order	PV	3	▼	-40.0%	-2
Total S47 Y -23.6%		Bond Forfeiture	BF		▼	-83.3%	-5
Divenile Custody Visitation CV		Non-Family Abuse Protective Order	AP	1	\leftrightarrow		-
Permanency Planning PH 31 Foster Care Review FC 27 A +58.8% Abuse and Neglect AN 20 A +33.3% Initial Foster Care IF 18 A +200.0% Remand Custody RC 13 A +18.2% Misdemeanor DM 10 Y -79.2% Remand Visitation RV 10 Y -9.1% Truancy TR 8 Felony DF 7 A +75.0% Motion - Protective Order MP 5 Y -37.5% Paternity PT 4 A +100.0% Terminate Parental Rights TP 4 Y -73.3% Show Cause SC 3 A +200.0% Voluntary Continuing Services and Support Agreem VA 2 A - Child In Need of Services Status ST 1 A Emergency Custody Order EC 0 Y -100.0% Mental Commitment MC 0 Y -100.0% Mental Commitment MC 0 Y -100.0% Non-Family Abuse Protective Order AP 0 Y -100.0% Relief of Custody CR 0 Y -100.0% Relief of Custody CR 0 Y -100.0% Relief of Custody CR 0 Y -100.0% Relief of Custody CR 0 Y -100.0% Total 308 Y -25.4%			•	347	▼	-23.6%	-107
Fellolar Palling Foster Care Review FC 27	luvonilo	Custody Visitation	CV	140	▼	-19.5%	-34
Abuse and Neglect IP	Juvernie	Permanency Planning	PH	31	\Leftrightarrow		-
Initial Foster Care		Foster Care Review	FC	27	A	+58.8%	+10
Initial Foster Care IF		Abuse and Neglect	AN	20	A	+33.3%	+5
Remand Custody RC 13		Initial Foster Care	IF		A	+200.0%	+12
Misdemeanor DM 10 ▼ -79.2% Remand Visitation RV 10 ▼ -9.1% Truancy TR 8 ♥ Felony DF 7 Å +75.0% Motion - Protective Order MP 5 ▼ -37.5% Paternity PT 4 Å +100.0% Terminate Parental Rights TP 4 ▼ -84.6% Traffic T 4 ▼ -73.3% Show Cause SC 3 Å +200.0% Voluntary Continuing Services and Support Agreen VA 2 Å -200.0% Voluntary Continuing Services and Support Agreen VA 2 Å -66.7% Status ST 1 ▼ -66.7% Status ST 1 ▼ -66.7% Status ST 1 ▼ -100.0% Emergency Custody Order EC 0 ▼ -100.0% Entrustment ET 0 ▼ -100.0% Mental Commitment MC 0 ▼ -100.0% Non-Family Abuse Protective Order AP 0 ▼ -100.0% Other OT <		Remand Custody	RC		A	+18.2%	+2
Remand Visitation RV 10 ▼ -9.1% Truancy TR 8 ⊕ Felony DF 7 ▲ +75.0% Motion - Protective Order MP 5 ▼ -37.5% Paternity PT 4 ▲ +100.0% Terminate Parental Rights TP 4 ▼ -84.6% Traffic T 4 ▼ -73.3% Show Cause SC 3 ▲ +200.0% Voluntary Continuing Services and Support Agreer VA 2 ▲ - Child In Need of Services CS 1 ▼ -66.7% Status ST 1 A - Emergency Custody Order EC 0 ▼ -100.0% Entrustment ET 0 ▼ -100.0% Mental Commitment MC 0 ▼ -100.0% Non-Family Abuse Protective Order AP 0 ▼ -100.0% Other OT 0 ▼ -100.0% Relief of Custody CR </td <td></td> <td>Misdemeanor</td> <td>DM</td> <td></td> <td>▼</td> <td>-79.2%</td> <td>-38</td>		Misdemeanor	DM		▼	-79.2%	-38
Truancy TR 8 Felony DF 7 ▲ +75.0% Motion - Protective Order MP 5 ▼ -37.5% Paternity PT 4 ♣ +100.0% Terminate Parental Rights TP 4 ▼ -84.6% Traffic T 4 ▼ -73.3% Show Cause SC 3 ▲ +200.0% Voluntary Continuing Services and Support Agreen VA 2 ▲ - Child In Need of Services CS 1 ▼ -66.7% Status ST 1 ▲ - Emergency Custody Order EC 0 ▼ -100.0% Entrustment ET 0 ▼ -100.0% Mental Commitment MC 0 ▼ -100.0% Non-Family Abuse Protective Order AP 0 ▼ -100.0% Other OT 0 ▼ -100.0% Relief of Custody CR 0 ▼ -100.0% Temporary Detention Order TD 0 ▼ -100.0% Total 308		Remand Visitation	RV		▼	-9.1%	-1
Felony Motion - Protective Order MP 5 ▼ -37.5% Paternity PT 4 ▲ +100.0% Terminate Parental Rights TP 4 ▼ -84.6% Traffic T 4 ▼ -73.3% Show Cause SC 3 ▲ +200.0% Voluntary Continuing Services and Support Agreer VA 2 ▲ - Child In Need of Services CS 1 ▼ -66.7% Status ST 1 ▲ - Emergency Custody Order EC 0 ▼ -100.0% Entrustment ET 0 ▼ -100.0% Mental Commitment MC 0 ▼ -100.0% Non-Family Abuse Protective Order AP 0 ▼ -100.0% Other OT 0 ▼ -100.0% Relief of Custody CR 0 ▼ -100.0% Total 308 ▼ -25.4%		Truancy	TR		\leftrightarrow		-
Motion - Protective Order MP 5 ▼ -37.5% Paternity PT 4 ▲ +100.0% Terminate Parental Rights TP 4 ▼ -84.6% Traffic T 4 ▼ -73.3% Show Cause SC 3 ▲ +200.0% Voluntary Continuing Services and Support Agreen VA 2 ▲ - - Child In Need of Services CS 1 ▼ -66.7% Status ST 1 ▲ - - Emergency Custody Order EC 0 ▼ -100.0% - Entrustment ET 0 ▼ -100.0% - Mental Commitment MC 0 ▼ -100.0% - Non-Family Abuse Protective Order AP 0 ▼ -100.0% - Other OT 0 ▼ -100.0% - - Relief of Custody CR 0 ▼ -100.0% - - - - - - - - - - - -		•	DF		A	+75.0%	+3
Paternity PT 4 ▲ +100.0% Terminate Parental Rights TP 4 ▼ -84.6% Traffic T 4 ▼ -73.3% Show Cause SC 3 ▲ +200.0% Voluntary Continuing Services and Support Agreen VA 2 ▲ - - Child In Need of Services CS 1 ▼ -66.7% Status ST 1 ▲ - - Emergency Custody Order EC 0 ▼ -100.0% -100.0% Entrustment ET 0 ▼ -100.0% -100.0% Mental Commitment MC 0 ▼ -100.0% -100.0% Non-Family Abuse Protective Order AP 0 ▼ -100.0% -100.0% Other OT 0 ▼ -100.0% -100.0% Relief of Custody CR 0 ▼ -100.0% Temporary Detention Order TD 0 ▼ -100.0% Total 308 ▼ -25.4%		•	MP		▼		-3
Terminate Parental Rights TP 4 ▼ -84.6% Traffic T 4 ▼ -73.3% Show Cause SC 3 ▲ +200.0% Voluntary Continuing Services and Support Agreen VA 2 ▲ - Child In Need of Services CS 1 ▼ -66.7% Status ST 1 ▲ - Emergency Custody Order EC 0 ▼ -100.0% Entrustment ET 0 ▼ -100.0% Mental Commitment MC 0 ▼ -100.0% Non-Family Abuse Protective Order AP 0 ▼ -100.0% Other OT 0 ▼ -100.0% Relief of Custody CR 0 ▼ -100.0% Temporary Detention Order TD 0 ▼ -100.0% Total 308 ▼ -25.4%			PT		A		+2
Traffic T 4 ▼ -73.3% Show Cause SC 3 ▲ +200.0% Voluntary Continuing Services and Support Agreen VA 2 ▲ - Child In Need of Services CS 1 ▼ -66.7% Status ST 1 ▲ - Emergency Custody Order EC 0 ▼ -100.0% Entrustment ET 0 ▼ -100.0% Mental Commitment MC 0 ▼ -100.0% Non-Family Abuse Protective Order AP 0 ▼ -100.0% Other OT 0 ▼ -100.0% Relief of Custody CR 0 ▼ -100.0% Temporary Detention Order TD 0 ▼ -100.0% Total 308 ▼ -25.4%			TP		▼		-22
Show Cause			Т	· ·	▼		-11
Voluntary Continuing Services and Support Agreem VA 2 ▲ - Child In Need of Services CS 1 ▼ -66.7% Status ST 1 ▲ - Emergency Custody Order EC 0 ▼ -100.0% Entrustment ET 0 ▼ -100.0% Mental Commitment MC 0 ▼ -100.0% Non-Family Abuse Protective Order AP 0 ▼ -100.0% Other OT 0 ▼ -100.0% Relief of Custody CR 0 ▼ -100.0% Temporary Detention Order TD 0 ▼ -100.0% Total 308 ▼ -25.4%		Show Cause	SC		A		+2
Child In Need of Services CS 1 ▼ -66.7% Status ST 1 ▲ - Emergency Custody Order EC 0 ▼ -100.0% Entrustment ET 0 ▼ -100.0% Mental Commitment MC 0 ▼ -100.0% Non-Family Abuse Protective Order AP 0 ▼ -100.0% Other OT 0 ▼ -100.0% Relief of Custody CR 0 ▼ -100.0% Temporary Detention Order TD 0 ▼ -100.0% Total 308 ▼ -25.4%		Voluntary Continuing Services and Support	t Agreen VA		A	-	+2
Status ST 1 ▲ - Emergency Custody Order EC 0 ▼ -100.0% Entrustment ET 0 ▼ -100.0% Mental Commitment MC 0 ▼ -100.0% Non-Family Abuse Protective Order AP 0 ▼ -100.0% Other OT 0 ▼ -100.0% Relief of Custody CR 0 ▼ -100.0% Temporary Detention Order TD 0 ▼ -100.0% Total 308 ▼ -25.4%			•	1	▼	-66.7%	-2
Emergency Custody Order				1	A	-	+1
Entrustment ET 0 ▼ -100.0% Mental Commitment MC 0 ▼ -100.0% Non-Family Abuse Protective Order AP 0 ▼ -100.0% Other OT 0 ▼ -100.0% Relief of Custody CR 0 ▼ -100.0% Temporary Detention Order TD 0 ▼ -100.0% Total 308 ▼ -25.4%			EC	Ò	<u></u>	-100.0%	-2
Mental Commitment MC 0 ▼ -100.0% Non-Family Abuse Protective Order AP 0 ▼ -100.0% Other OT 0 ▼ -100.0% Relief of Custody CR 0 ▼ -100.0% Temporary Detention Order TD 0 ▼ -100.0% Total 308 ▼ -25.4%					▼		-19
Non-Family Abuse Protective Order AP 0 ▼ -100.0% Other OT 0 ▼ -100.0% Relief of Custody CR 0 ▼ -100.0% Temporary Detention Order TD 0 ▼ -100.0% Total 308 ▼ -25.4%					V		-1
Other OT 0 ▼ -100.0% Relief of Custody CR 0 ▼ -100.0% Temporary Detention Order TD 0 ▼ -100.0% Total 308 ▼ -25.4%					•		-1
Relief of Custody CR 0 ▼ -100.0% Temporary Detention Order TD 0 ▼ -100.0% Total 308 ▼ -25.4%				~			-2
Temporary Detention Order TD 0 ▼ -100.0% Total 308 ▼ -25.4%							-6
Total 308 ▼ -25.4%							-2
					<u> </u>		-105
		GRAND TOTAL		655	▼	-24.5%	-212

Category	Summary	Change	% Change	Absolute Change
Adult Criminal	167	▼	-35.5%	-92
Child Dependency	102	A	-15.0%	-18
Child in Need of Services/Supervision	9	▼	-18.2%	-2
Custody and Visitation	144	_	-18.2%	-32

^{*} Compared to same time period as previous year

^{**} Case Type Categories are defined in the 2017 Virginia Judicial Workload Assessment

The data reported reflect the case management system. The case types reported may not necessitate judicial involvement.

CPSS - JCMS CASELOAD STATISTICS OF THE JUVENILE & DOMESTIC RELATIONS DISTRICT COURTS January 2025 thru April 2025 Filings (Compared to January 2024 thru April 2024)			District:	Russell 29 FIPS: 167
Delinquency Juvenile Miscellaneous	20	<u> </u>	-62.3%	-33 +1
Other	83	<u>−</u>	-26.5%	-30
Protective Orders	33	▼	-21.4%	-9
Support	92	A	+17.9%	+14
Traffic	4	▼	-73.3%	-11
GRAND TOTAL	655	▼	-24.5%	-212

The data reported reflect the case management system. The case types reported may not necessitate judicial involvement.


^{*} Compared to same time period as previous year

^{**} Case Type Categories are defined in the 2017 Virginia Judicial Workload Assessment

Tazewell

January 2025 thru April 2025 Filings (Compared to January 2024 thru April 2024)

District: 29 FIPS: 185



Filings by Division & Code

Adult							
Misdemeanor	Division	Case Type Description	Code	Summary	Change	% Change	Absolute Change
Misothrearior	Adult	Show Cause	SC		A		
Civil Support	Addit	Misdemeanor	CM		A		
Felony		Other	OT	109	▼		-17
Family Abuse - Protective Order		Civil Support	VS	63	▼		-4
Capias Motion - Protective Order MP 5			CF		A		
Motion - Protective Order MP 5		Family Abuse - Protective Order	FP	27	▼	-30.8%	
Non-Family Abuse Protective Order AP 3		Capias	CA	24	▼	-17.2%	-5
Remand Support RS 3 3 4		Motion - Protective Order	MP	5	\leftrightarrow		-
Restricted License for Non-Support St. O Y -100.0% -1 Total 520		Non-Family Abuse Protective Order	AP	3	▼	-40.0%	-2
Restricted License for Non-Support St. Description Total Total S20		Remand Support	RS	3	\leftrightarrow		-
Custody Visitation		Restricted License for Non-Support	SL		▼	-100.0%	-1
Abuse and Neglect AN 34		Total		520	A	5.9%	+29
Abuse and Neglect AN 34	luvenile		CV	235	▼		
Misdemeanor DM 25	Juvernie		AN	34	A		+16
Traffic T 24 ▲ +71.4% +10 Remand Custody RC 16 ▼ -15.8% -3 Other OT 15 ▲ +650.0% +13 Truancy TR 14 ▲ +40.0% +4 Initial Foster Care IF 10 ▼ -9.1% -1 Felony DF 8 ▲ +166.7% +5 Permanency Planning PH 8 ▼ -42.9% -6 Entrustment ET 6 ▲ - -46 Foster Care Review FC 5 ▼ -64.3% -9 Non-Family Abuse Protective Order AP 4 A +300.0% +3 Show Cause SC 4 H +300.0% +3 Show Cause SC 4 H +300.0% +3 Show Cause SC 4 H -33.3% -1 Creminate Parental Rights <		Motion - Protective Order	MP	28	A	+3.7%	+1
Remand Custody		Misdemeanor	DM	25	A	+25.0%	+5
Other OT 15 ▲ +650.0% +13 Truancy TR 14 ▲ +40.0% +4 Initial Foster Care IF 10 ▼ -9.1% -1 Felony DF 8 ▲ ★ 1-6 -1 Permanency Planning PH 8 ▼ -42.9% -6 -6 Entrustment ET 6 ▲ - +6 -6 -6 -4 - -6 -6 -6 -4 - -6 -6 -7 -6 -6 -4 - -6 -6 -7 -6 -6 -4 - -6 -6 -7 -4 -6 -6 -3 -7 -6 -6 -4 - -6 -6 -4 -7 -6 -6 -4 -7 -6 -6 -4 -4 -4 -4 -9 -9 -6 -6 -8 -9 -4		Traffic	T	24	A	+71.4%	+10
Truancy TR 14 ▲ +40.0% +4 Initial Foster Care IF 10 ▼ -9.1% -1 Felony DF 8 ▲ +166.7% +5 Permanency Planning PH 8 ▼ -42.9% -6 Entrustment ET 6 ▲ +6 +6 Foster Care Review FC 5 ▼ -64.3% -9 Non-Family Abuse Protective Order AP 4 ▲ +300.0% +3 Show Cause SC 4 ⊕ -64.3% -9 Non-Family Abuse Protective Order AP 4 ▲ +300.0% +3 Show Cause SC 4 ⊕ -64.3% -9 Non-Family Abuse Protective Order AP 4 ▲ +300.0% +3 Relief of Custody CR 2 ▼ -33.3% -1 Voluntary Continuing Services and Support Agreen VA 3 A +3 Relief of Custody CR 2 ▼ -33.3% -1 Child In Need of Services CS 1 ▼ -75.0% -3 Emergency C		Remand Custody	RC	16	▼	-15.8%	-3
Initial Foster Care		Other	OT	15	A	+650.0%	+13
Felony		Truancy	TR	14	A	+40.0%	+4
Permanency Planning PH 8 ▼ -42.9% -6 Entrustment ET 6 ▲ - +6 Foster Care Review FC 5 ▼ -64.3% -9 Non-Family Abuse Protective Order AP 4 ▲ +300.0% +3 Show Cause SC 4 ⊕ - -4 Terminate Parental Rights TP 3 ⊕ - - +3 Voluntary Continuing Services and Support Agreen VA 3 ▲ - - +3 Relief of Custody CR 2 ▼ -33.3% -1 Child In Need of Services CS 1 ▼ -75.0% -3 Emergency Custody Order EC 1 ♥ -75.0% -3 Emergency Custody Order EC 1 ▼ -80.0% -4 Protective Order PC 1 ▼ -80.0% -4 Protective Order PC 1 ▼ -66.7% -2 Child at Risk RI 0 ▼ -100.0% -1		Initial Foster Care	IF	10	▼	-9.1%	-1
Permanency Planning		Felony	DF	8	A	+166.7%	+5
Entrustment ET 6		Permanency Planning	PH		▼	-42.9%	-6
Foster Care Review		Entrustment	ET	6	A	-	+6
Non-Family Abuse Protective Order AP 4 ▲ +300.0% +3 Show Cause SC 4 ↔ - Terminate Parental Rights TP 3 ↔ - +3 Voluntary Continuing Services and Support Agreem VA 3 ▲ - +3 Relief of Custody CR 2 ▼ -33.3% -1 Child In Need of Services CS 1 ▼ -75.0% -3 Emergency Custody Order EC 1 ↔ - -3 Emergency Custody Order EC 1 ▼ -80.0% -4 Protective Order PT 1 ▼ -80.0% -4 Protective Order PC 1 ▲ - +1 Temporary Detention Order TD 1 ▼ -66.7% -2 Child at Risk RI 0 ▼ -100.0% -2 Status ST 0 ▼ -100.0% -14 Total 449 ▼ -8.6% -42		Foster Care Review	FC		▼	-64.3%	-9
Show Cause SC 4 → - Terminate Parental Rights TP 3 → - Voluntary Continuing Services and Support Agreem VA 3 ▲ - +3 Relief of Custody CR 2 ▼ -33.3% -1 Child In Need of Services CS 1 ▼ -75.0% -3 Emergency Custody Order EC 1 → - -3 Emergency Custody Order PT 1 ▼ -80.0% -4 Protective Order PC 1 ▲ - +1 Temporary Detention Order TD 1 ▼ -66.7% -2 Child at Risk RI 0 ▼ -100.0% -2 Status ST 0 ▼ -100.0% -14 Total 449 ▼ -8.6% -42		Non-Family Abuse Protective Order	AP		A	+300.0%	
Voluntary Continuing Services and Support Agreen VA 3 ▲ - +3 Relief of Custody CR 2 ▼ -33.3% -1 Child In Need of Services CS 1 ▼ -75.0% -3 Emergency Custody Order EC 1 ⊕ -75.0% -3 Paternity PT 1 ▼ -80.0% -4 Protective Order PC 1 ▲ - +1 Temporary Detention Order TD 1 ▼ -66.7% -2 Child at Risk RI 0 ▼ -100.0% -2 Status ST 0 ▼ -100.0% -14 Total Total 449 ▼ -8.6% -42			SC	4	\leftrightarrow		-
Voluntary Continuing Services and Support Agreen VA 3 ▲ - +3 Relief of Custody CR 2 ▼ -33.3% -1 Child In Need of Services CS 1 ▼ -75.0% -3 Emergency Custody Order EC 1 ⊕ -75.0% -3 Paternity PT 1 ▼ -80.0% -4 Protective Order PC 1 ▲ - +1 Temporary Detention Order TD 1 ▼ -66.7% -2 Child at Risk RI 0 ▼ -100.0% -2 Status ST 0 ▼ -100.0% -14 Total Total 449 ▼ -8.6% -42		Terminate Parental Rights	TP	3	\leftrightarrow		-
Relief of Custody CR 2 ▼ -33.3% -1 Child In Need of Services CS 1 ▼ -75.0% -3 Emergency Custody Order EC 1 ⊕ - - Paternity PT 1 ▼ -80.0% -4 Protective Order PC 1 ▲ - +1 Temporary Detention Order TD 1 ▼ -66.7% -2 Child at Risk RI 0 ▼ -100.0% -2 Status ST 0 ▼ -100.0% -14 Total 449 ▼ -8.6% -42			n VA		A	_	+3
Child In Need of Services CS 1 ▼ -75.0% -3 Emergency Custody Order EC 1 → - - Paternity PT 1 ▼ -80.0% -4 Protective Order PC 1 ▲ - +1 Temporary Detention Order TD 1 ▼ -66.7% -2 Child at Risk RI 0 ▼ -100.0% -2 Status ST 0 ▼ -100.0% -14 Total 449 ▼ -8.6% -42					▼	-33.3%	-1
Paternity PT 1 ▼ -80.0% -4 Protective Order PC 1 ▲ - +1 Temporary Detention Order TD 1 ▼ -66.7% -2 Child at Risk RI 0 ▼ -100.0% -2 Status ST 0 ▼ -100.0% -14 Total 449 ▼ -8.6% -42		Child In Need of Services	CS	1	▼	-75.0%	-3
Paternity PT 1 ▼ -80.0% -4 Protective Order PC 1 ▲ - +1 Temporary Detention Order TD 1 ▼ -66.7% -2 Child at Risk RI 0 ▼ -100.0% -2 Status ST 0 ▼ -100.0% -14 Total 449 ▼ -8.6% -42		Emergency Custody Order	EC	1	\Leftrightarrow		-
Protective Order PC 1 ▲ - +1 Temporary Detention Order TD 1 ▼ -66.7% -2 Child at Risk RI 0 ▼ -100.0% -2 Status ST 0 ▼ -100.0% -14 Total 449 ▼ -8.6% -42			PT	1	▼	-80.0%	-4
Temporary Detention Order TD 1 ▼ -66.7% -2 Child at Risk RI 0 ▼ -100.0% -2 Status ST 0 ▼ -100.0% -14 Total 449 ▼ -8.6% -42			PC	1	A	-	+1
Child at Risk RI 0 ▼ -100.0% -2 Status ST 0 ▼ -100.0% -14 Total 449 ▼ -8.6% -42			TD	1	▼	-66.7%	
Status ST 0 ▼ -100.0% -14 Total 449 ▼ -8.6% -42			RI	0	▼		
Total 449 ▼ -8.6% -42					▼		
GRAND TOTAL 969 ▼ -1 3% -13				449	▼		
		GRAND TOTAL		969	▼	-1.3%	-13

Category	Summary	Change	% Change	Absolute Change
Adult Criminal	253	A	+18.2%	+39
Child Dependency	71	A	+9.2%	+6
Child in Need of Services/Supervision	15	▼	+7.1%	+1
Custody and Visitation	236	▼	-22.4%	-68
Delinquency	38	A	+40.7%	+11

^{*} Compared to same time period as previous year

^{**} Case Type Categories are defined in the 2017 Virginia Judicial Workload Assessment

The data reported reflect the case management system. The case types reported may not necessitate judicial involvement.

January 2025 thru April 2025 Filings (Compared to January 2024 thru April 2024)

Tazewell District: 29 FIPS: 185

Juvenile Miscellaneous	0	▼	-100.0%	-14
Other	145	_	-5.8%	-9
Protective Orders	67	_	-13.0%	-10
Support	120	▼	+21.2%	+21
Traffic	24	A	+71.4%	+10
GRAND TOTAL	969	▼	-1.3%	-13

^{*} Compared to same time period as previous year

 $^{^{\}star\star}$ Case Type Categories are defined in the 2017 Virginia Judicial Workload Assessment

January 2025 thru April 2025 Filings (Compared to January 2024 thru April 2024)

District: 30 FIPS: 105

Lee

2025 Overall GRAND TOTAL Distribution of Caseload Change* Percentage (%) of Caseload 2024 43.1% 2025 +106 50% Adult Adult 38.4% ▲ 644 321 49.8% 19.7% Juvenile 50% 5.6% ▲ +17 56.9% 50.2% 323 Juvenile **GRAND TOTAL** 2025 | 644 100% 19.7% 🔺 +106 **GRAND TOTAL** 100% 100% 2024

Filings by Division & Code

Division		C1-			0/ 61-	Alexal to Cla
Division	Case Type Description	Code	J	Change	% Change	Absolute Change
Adult	Other	OT	85	A	+32.8%	+21
	Show Cause	SC	81	A	+76.1%	+35
	Misdemeanor	CM	45	A	+7.1%	+3
	Civil Support	VS	31	A	+29.2%	+7
	Felony	CF	27	A	+440.0%	+22
	Family Abuse - Protective Order	FP	25	A	+47.1%	+8
	Capias	CA	19	▼	-20.8%	-5
	Motion - Protective Order	MP	5	A	+150.0%	+3
	Non-Family Abuse Protective Order	AP	2	\leftrightarrow		-
	Remand Support	RS	1	▼	-80.0%	-4
	Restricted License for Non-Support	SL	0	▼	-100.0%	-1
	Total		321	A	38.4%	+89
Juvenile	Custody Visitation	CV	189	A	+75.0%	+81
Juvenne	Permanency Planning	PH	24	\leftrightarrow		-
	Truancy	TR	22	A	+83.3%	+10
	Terminate Parental Rights	TP	19	A	+46.2%	+6
	Foster Care Review	FC	13	▼	-50.0%	-13
	Misdemeanor	DM	12	▼	-40.0%	-8
	Abuse and Neglect	AN	11	▼	-67.6%	-23
	Initial Foster Care	IF	6	▼	-53.8%	-7
	Child In Need of Services	CS	4	A	+300.0%	+3
	Remand Custody	RC	4	▼	-33.3%	-2
	Show Cause	SC	4	A	+100.0%	+2
	Entrustment	ET	3	▼	-25.0%	-1
	Traffic	Т	3	▼	-89.3%	-25
	Felony	DF	2	A	+100.0%	+1
	Remand Visitation	RV	2	A	_	+2
	Capias	CA	1	A	-	+1
	Emergency Custody Order	EC	1	A	_	+1
	Juvenile Support	JS	1	A	_	+1
	Other	ОТ	1	\leftrightarrow		-
	Paternity	PT	1	▼	-75.0%	-3
	Non-Family Abuse Protective Order	AP	0	▼	-100.0%	-4
	Relief of Custody	CR	Ő	▼	-100.0%	-3
	Status	ST	0	▼	-100.0%	-1
	Voluntary Continuing Services and Suppo	rt Agreen VA	0	· · · · · · · · · · · · · · · · · · ·	-100.0%	-1
	Total	<u> </u>	323	A	5.6%	+17
	GRAND TOTAL		644	A	19.7%	+106

Category	Summary	Change	% Change	Absolute Change
Adult Criminal	111	A	+22.0%	+20
Child Dependency	76	▼	-35.6%	-42
Child in Need of Services/Supervision	28	A	+115.4%	+15
Custody and Visitation	191	A	+70.5%	+79
Delinquency	16	A	-30.4%	-7
Juvenile Miscellaneous	0	▼	-100.0%	-1

^{*} Compared to same time period as previous year

^{**} Case Type Categories are defined in the 2017 Virginia Judicial Workload Assessment

The data reported reflect the case management system. The case types reported may not necessitate judicial involvement.

January 2025 thru April 2025 Filings (Compared to January 2024 thru April 2024)

District: 30 FIPS: 105

Lee

Other	94	A	+23.7%	+18
Protective Orders	32	A	+28.0%	+7
Support	93	A	+82.4%	+42
Traffic	3	▼	-89.3%	-25
GRAND TOTAL	644	A	19.7%	+106


^{*} Compared to same time period as previous year

^{**} Case Type Categories are defined in the 2017 Virginia Judicial Workload Assessment

January 2025 thru April 2025 Filings (Compared to January 2024 thru April 2024)

Scott

District: 30 FIPS: 169



Filings by Division & Code

Division	Case Type Description	Code	Summary	Change	% Change	Absolute Change
Adult	Misdemeanor	CM	49	A	+19.5%	+8
Aduit	Other	ОТ	39	▼	-17.0%	-8
	Show Cause	SC	36	A	+111.8%	+19
	Family Abuse - Protective Order	FP	20	A	+100.0%	+10
	Civil Support	VS	15	▼	-46.4%	-13
	Capias	CA	13	A	+8.3%	+1
	Felony	CF	13	▼	-35.0%	-7
	Non-Family Abuse Protective Order	AP	7	A	+600.0%	+6
	Motion - Protective Order	MP	6	A	+50.0%	+2
	Restricted License for Non-Support	SL	1	A	-	+1
	Remand Support	RS	0	▼	-100.0%	-4
	Total		199	A	8.2%	+15
Juvenile	Custody Visitation	CV	93	▼	-2.1%	-2
Juvenne	Misdemeanor	DM	24	▼	-78.0%	-85
	Traffic	Т	14	▼	-48.1%	-13
	Permanency Planning	PH	10	A	+11.1%	+1
	Terminate Parental Rights	TP	9	▼	-10.0%	-1
	Truancy	TR	8	▼	-20.0%	-2
	Abuse and Neglect	AN	6	\leftrightarrow		-
	Entrustment	ET	4	A	-	+4
	Non-Family Abuse Protective Order	AP	4	A	+100.0%	+2
	Foster Care Review	FC	3	▼	-76.9%	-10
	Emergency Custody Order	EC	2	A	-	+2
	Remand Custody	RC	2	▼	-66.7%	-4
	Remand Visitation	RV	2	▼	-66.7%	-4
	Child In Need of Services	CS	1	▼	-80.0%	-4
	Civil Violation	CI	1	\Leftrightarrow		-
	Felony	DF	1	▼	-66.7%	-2
	Paternity	PT	1	▼	-50.0%	-1
	Voluntary Continuing Services and Suppo	ort Agreen VA	1	\Leftrightarrow		-
	Capias	CA	0	▼	-100.0%	-2
	Initial Foster Care	IF	0	▼	-100.0%	-5
	Show Cause	SC	0	▼	-100.0%	-1
	Total		186	▼	-40.6%	-127
	GRAND TOTAL		385	▼	-22.5%	-112

Category	Summary	Change	% Change	Absolute Change
Adult Criminal	87	A	+4.8%	+4
Child Dependency	33	A	-25.0%	-11
Child in Need of Services/Supervision	9	▼	-40.0%	-6
Custody and Visitation	94	▼	-4.1%	-4
Delinquency	25	▼	-78.1%	-89
New to Workload Study	1	\Leftrightarrow		0
Other	45	A	-28.6%	-18
Protective Orders	37	A	+117.6%	+20

^{*} Compared to same time period as previous year

^{**} Case Type Categories are defined in the 2017 Virginia Judicial Workload Assessment

January 2025 thru April 2025 Filings (Compared to January 2024 thru April 2024)

Scott District: 30 FIPS: 169

Support	40	A	+14.3%	+5
Traffic	14	▼	-48.1%	-13
GRAND TOTAL	385	▼	-22.5%	-112

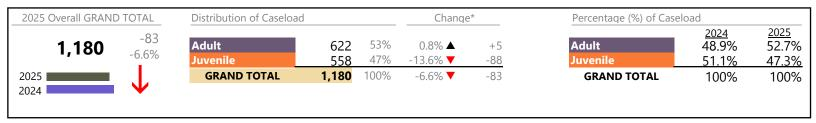
^{*} Compared to same time period as previous year

 $^{^{\}star\star}$ Case Type Categories are defined in the 2017 Virginia Judicial Workload Assessment

January 2025 thru April 2025 Filings (Compared to January 2024 thru April 2024)

Wise

District: 30 FIPS: 195



Filings by Division & Code

95 27 2111310						
Division	Case Type Description	Code	Summary	Change	% Change	Absolute Change
Adult	Misdemeanor	CM	181	A	+37.1%	+49
Adult	Other	ОТ	149	▼	+3.5%	+5
	Show Cause	SC	107	A	+75.4%	+46
	Civil Support	VS	57	▼	-24.0%	-18
	Felony	CF	47	▼	-41.3%	-33
	Family Abuse - Protective Order	FP	45	▼	-44.4%	-36
	Capias	CA	22	▼	-12.0%	-3
	Non-Family Abuse Protective Order	AP	6	▼	-25.0%	-2
	Motion - Protective Order	MP	5	▼	-50.0%	-5
	Remand Support	RS	2	A	_	+2
	Restricted License for Non-Support	SL	1	\leftrightarrow		-
	Total	-	622	A	0.8%	+5
Juvenile	Custody Visitation	CV	359	▼	-9.6%	-38
Juvernie	Abuse and Neglect	AN	30	A	+57.9%	+11
	Misdemeanor	DM	29	▼	-35.6%	-16
	Permanency Planning	PH	26	\leftrightarrow		-
	Foster Care Review	FC	21	▼	-12.5%	-3
	Initial Foster Care	IF	15	A	+36.4%	+4
	Child at Risk	RI	12	A	+50.0%	+4
	Truancy	TR	10	▼	-65.5%	-19
	Entrustment	ET	9	A	-	+9
	Felony	DF	8	▼	-50.0%	-8
	Traffic	T	8	▼	-27.3%	-3
	Non-Family Abuse Protective Order	AP	7	▼	-12.5%	-1
	Terminate Parental Rights	TP	6	▼	-80.0%	-24
	Other	OT	4	A	_	+4
	Relief of Custody	CR	4	\Leftrightarrow		-
	Status	ST	4	▼	-42.9%	-3
	Show Cause	SC	2	▼	-33.3%	-1
	Special Immigrant Juvenile Status	SI	2	A	_	+2
	Child In Need of Services	CS	1	▼	-80.0%	-4
	Voluntary Continuing Services and Suppor	rt Agreen VA	1	A	-	+1
	Capias	CA	0	▼	-100.0%	-2
	Remand Visitation	RV	Ŏ	▼	-100.0%	-1
	Total		558	▼	-13.6%	-88
	GRAND TOTAL		1,180	▼	-6.6%	-83

· ·····go, · · · · · · · · · · · · · · · · ·				
Category	Summary	Change	% Change	Absolute Change
Adult Criminal	289	▼	+5.5%	+15
Child Dependency	124	A	+1.6%	+2
Child in Need of Services/Supervision	11	▼	-67.6%	-23
Custody and Visitation	359	▼	-9.6%	-38
Delinquency	39	▼	-40.9%	-27
Juvenile Miscellaneous	4	▼	-42.9%	-3
New to Workload Study	2	A	-	+2

^{*} Compared to same time period as previous year

^{**} Case Type Categories are defined in the 2017 Virginia Judicial Workload Assessment

CPSS - JCMS CASELOAD STATISTICS OF THE JUVENILE January 2025 thru April 2025 Filings (Compared to January	District: 30	Wise FIPS: 195		
Other	155	A	+6.9%	+10
Protective Orders	63	▼	-41.1%	-44
Support	126	A	+26.0%	+26
Traffic	8	▼	-27.3%	-3

GRAND TOTAL

1,180

The data reported reflect the case management system. The case types reported may not necessitate judicial involvement.

-83

-6.6%


^{*} Compared to same time period as previous year

^{**} Case Type Categories are defined in the 2017 Virginia Judicial Workload Assessment

Prince William

January 2025 thru April 2025 Filings (Compared to January 2024 thru April 2024)

District: 31 FIPS: 153



Filings by Division & Code

Division	Case Type Description	Code	Summary	Change	% Change	Absolute Change
Adult	Misdemeanor	CM	868	▼	-5.2%	-48
Addit	Other	OT	631	▼	+1.3%	+8
	Civil Support	VS	432	▼	-24.3%	-139
	Show Cause	SC	428	▼	+0.7%	+3
	Felony	CF	262	A	+3.1%	+8
	Capias	CA	255	A	+9.4%	+22
	Family Abuse - Protective Order	FP	215	▼	-3.2%	-7
	Remand Support	RS	24	A	+4.3%	+1
	Protective Order	PC	18	A	+63.6%	+7
	Non-Family Abuse Protective Order	AP	17	▼	-39.3%	-11
	Motion - Protective Order	MP	15	▼	-16.7%	-3
	Violation of Protective Order	PV	8	A	+14.3%	+1
	Restricted License for Non-Support	SL	0		-100.0%	-2
	Total		3,173	▼	-4.8%	-160
Juvenile	Custody Visitation	CV	1,326	▼	-10.8%	-160
Juvernie	Misdemeanor	DM	553	▼	-3.0%	-17
	Traffic	Т	315	▼	-5.7%	-19
	Felony	DF	188	A	+18.2%	+29
	Abuse and Neglect	AN	64	A	+48.8%	+21
	Truancy	TR	56	▼	-11.1%	-7
	Status	ST	41	▼	-31.7%	-19
	Remand Custody	RC	39	A	+11.4%	+4
	Motion - Protective Order	MP	38	▼	-32.1%	-18
	Permanency Planning	PH	37	A	+5.7%	+2
	Foster Care Review	FC	36	A	+50.0%	+12
	Remand Visitation	RV	30	▼	-11.8%	-4
	Child In Need of Services	CS	21	A	+23.5%	+4
	Non-Family Abuse Protective Order	AP	19	▼	-63.5%	-33
	Initial Foster Care	IF	18	A	+28.6%	+4
	Terminate Parental Rights	TP	17	▼	-29.2%	-7
	Paternity	PT	15	▼	-40.0%	-10
	Voluntary Continuing Services and Suppor	_	7	A	+40.0%	+2
	Mental Commitment	MC	4	A	+33.3%	+1
	Temporary Detention Order	TD	3	\leftrightarrow		-
	Child at Risk	RI	2	A	+100.0%	+1
	Family Abuse - Protective Order	FP	1	▼	-75.0%	-3
	Relief of Custody	CR	1	A	-	+1
	Emancipation	EP	0	▼	-100.0%	-1
	Juvenile Support	JS	0	▼	-100.0%	-1
	Other	ОТ	0	▼	-100.0%	-3
	Show Cause	SC	0	▼	-100.0%	-4
	Violation Family Abuse Protective Order	PS	0		-100.0%	-2
	Total		2,831	V	-7.4%	-227
	GRAND TOTAL		6,004	▼	-6.1%	-387

^{*} Compared to same time period as previous year

^{**} Case Type Categories are defined in the 2017 Virginia Judicial Workload Assessment

January 2025 thru April 2025 Filings (Compared to January 2024 thru April 2024)

Prince William
District: 31 FIPS: 153

Filings by Major Case Category**				
Category	Summary	Change	% Change	Absolute Change
Adult Criminal	1,719	A	+0.3%	+5
Child Dependency	182	A	+24.7%	+36
Child in Need of Services/Supervision	77	▼	-8.3%	-7
Custody and Visitation	1,341	▼	-11.3%	-170
Delinquency	741	▼	+1.4%	+10
Juvenile Miscellaneous	41	▼	-32.8%	-20
Other	731	▼	+1.0%	+7
Protective Orders	305	▼	-19.7%	-75
Support	552	▼	-21.8%	-154
Traffic	315	▼	-5.7%	-19
GRAND TOTAL	6,004	▼	-6.1%	-387


^{*} Compared to same time period as previous year

 $^{^{\}star\star}$ Case Type Categories are defined in the 2017 Virginia Judicial Workload Assessment

Accomack

January 2025 thru April 2025 Filings (Compared to January 2024 thru April 2024)

District: 32 FIPS: 001



Filings by Division & Code

% Change -5.2% +30.0% +34.1% +68.8% +100.0% -10.0%	Absolute Change -4 +15 +14 +22 +10 -2
+30.0% +34.1% +68.8% +100.0%	+15 +14 +22 +10
+34.1% +68.8% +100.0%	+14 +22 +10
+68.8% +100.0%	+22 +10
+100.0%	+10
-10.0%	-2
	-
-	+3
-	+1
-50.0%	-1
-100.0%	-2
23.1%	+56
+10.1%	+16
	-2
	-1
-50.0%	-8
+40.0%	+2
-12.5%	-1
	-
+100.0%	+2
-57.1%	-4
	-
	-
-40.0%	-2
+100.0%	+1
-	+1
-100.0%	-2
-100.0%	-2
-100.0%	-1
-100.0%	-7
-100.0%	-5
-100.0%	-6
-6.7%	-19
7.0%	+37
	-100.0% 23.1% +10.1% -6.7% -5.0% -50.0% +40.0% -12.5% +100.0% -57.1% -40.0% -100.0% -100.0% -100.0% -100.0% -100.0% -100.0% -100.0% -100.0% -100.0% -100.0% -100.0% -100.0% -100.0%

Category	Summary	Change	% Change	Absolute Change
Adult Criminal	128	A	+4.9%	+6
Child Dependency	21	A		0
Child in Need of Services/Supervision	7	▼	-12.5%	-1
Custody and Visitation	177	A	+9.9%	+16
Delinquency	36	▼	-21.7%	-10
Juvenile Miscellaneous	3	A	-40.0%	-2
New to Workload Study	1	A	-	+1
Other	58	▼	-9.4%	-6
Protective Orders	21	A	-16.0%	-4

^{*} Compared to same time period as previous year

^{**} Case Type Categories are defined in the 2017 Virginia Judicial Workload Assessment

The data reported reflect the case management system. The case types reported may not necessitate judicial involvement.

January 2025 thru April 2025 Filings (Compared to January 2024 thru April 2024)

Accomack
District: 32 FIPS: 001

GRAND TOTAL	564	A	7.0%	+37
Traffic	19	▼	-5.0%	-1
Support	93	A	+69.1%	+38
	0.0			


^{*} Compared to same time period as previous year

 $^{^{\}star\star}$ Case Type Categories are defined in the 2017 Virginia Judicial Workload Assessment

Northampton

January 2025 thru April 2025 Filings (Compared to January 2024 thru April 2024)

District: 32 FIPS: 131



Filings by Division & Code

Division	Case Type Description	Code	Summary	Change	% Change	Absolute Change
Adult	Misdemeanor	CM	41	▼	-2.4%	-1
Addit	Other	OT	20	▼	-31.0%	-9
	Civil Support	VS	17	A	+30.8%	+4
	Show Cause	SC	16	A	+6.7%	+1
	Family Abuse - Protective Order	FP	8	▼	-33.3%	-4
	Capias	CA	3	A	+50.0%	+1
	Felony	CF	2	▼	-89.5%	-17
	Remand Support	RS	1	A	-	+1
	Motion - Protective Order	MP	0	▼	-100.0%	-1
	Total		108	▼	-18.8%	-25
Juvenile	Custody Visitation	CV	43	▼	-31.7%	-20
Juvernie	Misdemeanor	DM	17	▼	-52.8%	-19
	Traffic	Т	11	\leftrightarrow		-
	Truancy	TR	11	A	+266.7%	+8
	Remand Custody	RC	4	A	-	+4
	Remand Visitation	RV	4	A	-	+4
	Child In Need of Services	CS	2	A	+100.0%	+1
	Felony	DF	2	▼	-33.3%	-1
	Status	ST	2	A	+100.0%	+1
	Permanency Planning	PH	1	A	-	+1
	Abuse and Neglect	AN	0	▼	-100.0%	-11
	Mental Commitment	MC	0	▼	-100.0%	-1
	Temporary Detention Order	TD	0	▼	-100.0%	-1
	Total		97	▼	-26.0%	-34
	GRAND TOTAL		205	▼	-22.3%	-59

Category	Summary	Change	% Change	Absolute Change
Adult Criminal	54	▼	-25.0%	-18
Child Dependency	1	A	-90.9%	-10
Child in Need of Services/Supervision	13	A	+225.0%	+9
Custody and Visitation	43	▼	-31.7%	-20
Delinquency	19	▼	-51.3%	-20
Juvenile Miscellaneous	2	A	+100.0%	+1
Other	29	_	-6.5%	-2
Protective Orders	8	▼	-38.5%	-5
Support	25	A	+31.6%	+6
Traffic	11	\leftrightarrow		0
GRAND TOTAL	205	▼	-22.3%	-59

^{*} Compared to same time period as previous year

^{**} Case Type Categories are defined in the 2017 Virginia Judicial Workload Assessment