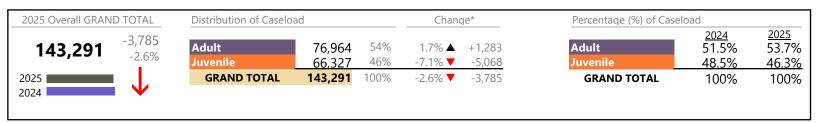
Virginia

January 2025 thru April 2025 Dispositions (Compared to January 2024 thru April 2024)



Dispositions by Division & Code

Division	Case Type Description	Code	Summary	Change	% Change	Absolute Change
Adult	Misdemeanor	CM	17,105	▼	-1.0%	-173
Addit	Show Cause	SC	14,912	A	+16.0%	+2,053
	Civil Support	VS	13,400	▼	-3.5%	-491
	Other	ОТ	12,114	▼	-4.6%	-578
	Capias	CA	5,931	A	+20.7%	+1,019
	Family Abuse - Protective Order	FP	5,427	▼	-1.2%	-65
	Felony	CF	5,339	▼	-3.4%	-188
	Remand Support	RS	968	▼	-23.3%	-294
		MP	743	▼	-0.7%	-5
	Non-Family Abuse Protective Order	AP	422	▼	-13.9%	-68
	Violation of Protective Order	PV	389	A	+19.0%	+62
	Protective Order	PC	93	A	+25.7%	+19
	Restricted License for Non-Support	SL	77	A	+28.3%	+17
	Violation Family Abuse Protective Order	PS	20	▼	-4.8%	-1
	Bond Forfeiture	BF	14	▼	-56.3%	-18
	Criminal Support	CS	6	•	-33.3%	-3
	Emergency Custody Order	EC	4	<u> </u>	+33.3%	+1
	Emergency Substantial Risk Order	SR	0		-100.0%	-1
		MC	0	<u> </u>	-100.0%	-1
	Return of Desposit (Bondsman)	RD	0	•	-100.0%	-2
	Total		76,964	<u> </u>	1.7%	+1,283
Juvenile	Custody Visitation	CV	36,159	V	-8.4%	-3,337
		DM	7,294	A	+1.6%	+114
	Traffic	T	3,505	A	+0.2%	+8
	Felony	DF	2,820	<u> </u>	+1.0%	+29
	<u> </u>	AN	1,623	▼	-6.2%	-107
	Status	ST	1,518	<u> </u>	-20.9%	-400
	Permanency Planning	PH	1,439	*	-1.8%	-27
	Remand Custody	RC	1,434	•	-17.2%	-297
	Foster Care Review	FC	1,328	*	-0.7%	-10
	Remand Visitation	RV	1,230		-22.7% -18.1%	-362
	Paternity	PT TR	1,020	*	-10.1%	-226 -95
	Truancy Special Immigrant Juvenile Status	SI	779	*	+59.0%	+284
	Initial Foster Care	IF	765 667	—	-7.1%	-51
	Terminate Parental Rights	TP	639		-7.1% -4.9%	-33
	Show Cause	SC	585	× ×	+5.6%	+31
		MP	542	—	-13.8%	-87
	Temporary Detention Order	TD	469	· ·	-6.9%	-35
	Non-Family Abuse Protective Order	AP	443	¥	-27.0%	-164
	Child In Need of Services	CS	407	Ť	-4.7%	-20
		MC	313	,	+0.6%	+2
	Civil Violation	CI	259	-	-19.1%	-61
	Voluntary Continuing Services and Support Agreen		237	À	+6.3%	+14
	Emergency Custody Order	EC	190	-	-21.8%	-53
	Other	OT	153	<u> </u>	-31.7%	-71
	Entrustment	ET	133	À	+5.6%	+7
	Capias	CA	117	-	-23.5%	-36
	Relief of Custody	CR	101	<u> </u>	-23.3%	-40
				· ·	-34.2%	-38
	(nin at risk					
	Child at Risk Family Abuse - Protective Order	RI FP	73 59	¥	-34.2% -9.2%	-6

^{*} Compared to same time period as previous year

^{**} Case Type Categories are defined in the 2017 Virginia Judicial Workload Assessment

The data reported reflect the case management system. The case types reported may not necessitate judicial involvement.

+0.2%

-2.6%

-3,785

Virginia

January 2025 thru April 2025 Dispositions (Compared to January 2024 thru April 2024)

GRAND TOTAL

Pro Re Juvernite Pro Re Juvernite Re Qu	nancipation otective Order storation of Parental Rights venile Support olation Family Abuse Protective Order stricted Operators License ualified Residential Treatment	EP PC RR JS PS RL	Summary 12 6 3 2	Change ✓ A ✓ ✓ ✓ ✓ ✓ ✓ ✓ ✓ ✓ ✓ ✓	% Change -7.7% +200.0% - -60.0%	Absolute Change -1 +4
Pro Re Juvernite Pro Re Juvernite Re Qu	otective Order storation of Parental Rights venile Support olation Family Abuse Protective Order stricted Operators License ualified Residential Treatment	PC RR JS PS	6	V A V A	+200.0%	
Pro Re Juvernite Pro Re Juvernite Re Qu	otective Order storation of Parental Rights venile Support olation Family Abuse Protective Order stricted Operators License ualified Residential Treatment	RR JS PS	3	A V	-	+4
Juv Vic Re Qu	venile Support Dlation Family Abuse Protective Order stricted Operators License ualified Residential Treatment	JS PS		▲ ▼	-60.0%	
Vic Re Qu	plation Family Abuse Protective Order stricted Operators License ualified Residential Treatment	PS	2	₩	-60.0%	+3
Re. Qu	stricted Operators License ualified Residential Treatment		2	\Leftrightarrow		-3
Qu	ualified Residential Treatment	RL				-
			1	\leftrightarrow		-
Vic		QR	0	▼	-100.0%	-3
	olation of Protective Order	PV	0		-100.0%	-1
	Total		66,327	▼	-7.1%	-5,068
	GRAND TOTAL			▼	-2.6%	-3,785
Dispositions by Major Category			Summary	Change	% Change	Absolute Change
					9	Absolute Change
Adult Criminal			36,548	▼	+1.9%	+697
				V	+1.9%	,
Adult Criminal Child Dependency Child in Need of Se	ervices/Supervision		36,548 6,240 1,263	▼ ▼		+697
Child Dependency	•		6,240	¥ ¥ ¥	-4.4%	+697 -288
Child Dependency Child in Need of Se	•		6,240 1,263	*	-4.4% -7.9%	+697 -288 -108
Child Dependency Child in Need of Se Custody and Visitat	tion		6,240 1,263 37,182	*	-4.4% -7.9% -8.8%	+697 -288 -108 -3,570
Child Dependency Child in Need of Se Custody and Visitat Delinquency	eous		6,240 1,263 37,182 10,744	*	-4.4% -7.9% -8.8% +1.3%	+697 -288 -108 -3,570 +141
Child Dependency Child in Need of Se Custody and Visitat Delinquency Juvenile Miscellane	eous		6,240 1,263 37,182 10,744 1,533	¥ ¥ •	-4.4% -7.9% -8.8% +1.3% -20.9%	+697 -288 -108 -3,570 +141 -404
Child Dependency Child in Need of Se Custody and Visitat Delinquency Juvenile Miscellane New to Workload S	eous		6,240 1,263 37,182 10,744 1,533 1,024	¥ ¥ •	-4.4% -7.9% -8.8% +1.3% -20.9% +27.7%	+697 -288 -108 -3,570 +141 -404 +222
Adult Criminal			36,548	•	+1.9%	

3,506

143,291

The data reported reflect the case management system. The case types reported may not necessitate judicial involvement.

Traffic

 $[\]ensuremath{^{*}}$ Compared to same time period as previous year

^{**} Case Type Categories are defined in the 2017 Virginia Judicial Workload Assessment

Chesapeake

January 2025 thru April 2025 Dispositions (Compared to January 2024 thru April 2024)

District: 1 FIPS: 550



Dispositions by Division & Code

Division	Case Type Description	Code	Summary	Change	% Change	Absolute Change
Adult	Misdemeanor	CM	589	▼	-8.1%	-52
Aduit	Show Cause	SC	562	A	+8.9%	+46
	Civil Support	VS	454	▼	-12.9%	-67
	Other	OT	389	▼	-7.6%	-32
	Capias	CA	185	▼	+1.1%	+2
	Family Abuse - Protective Order	FP	178	A	+2.9%	+5
	Remand Support	RS	143	_ ▼	-13.3%	-22
	Felony	CF	139	▼	-41.4%	-98
	Non-Family Abuse Protective Order	AP	48	A	+14.3%	+6
	Motion - Protective Order	MP	21	_	+5.0%	+1
	Violation of Protective Order	PV	3	\leftrightarrow	1 3.0 70	
	Restricted License for Non-Support	SL	1	▼	-50.0%	-1
	Violation Family Abuse Protective Order	PS	0	,	-100.0%	-9
		F3		<u> </u>	-7.5%	-221
	Total		2,712			
Juvenile	Custody Visitation	CV	1,327	▼	-14.0%	-216
	Misdemeanor	DM	138	A	+5.3%	+7
	Remand Custody	RC	116	▼	-20.0%	-29
	Felony	DF	109	A	+5.8%	+6
	Remand Visitation	RV	56	▼	-37.8%	-34
	Traffic	T	43	A	+22.9%	+8
	Non-Family Abuse Protective Order	AP	35	▼	-5.4%	-2
	Paternity	PT	31	A	+6.9%	+2
	Truancy	TR	29	▼	-27.5%	-11
	Foster Care Review	FC	11	▼	-15.4%	-2
	Abuse and Neglect	AN	10	▼	-9.1%	-1
	Other	OT	9	▼	-52.6%	-10
	Motion - Protective Order	MP	7	\Leftrightarrow		-
	Special Immigrant Juvenile Status	SI	7	A	+250.0%	+5
	Relief of Custody	CR	5	A	+25.0%	+1
	Emergency Custody Order	EC	4	▼	-33.3%	-2
	Initial Foster Care	IF	4	\leftrightarrow		_
	Terminate Parental Rights	TP	4	▼	-50.0%	-4
	Child In Need of Services	CS	3	· · · · · · · · · · · · · · · · · · ·	-50.0%	-3
	Show Cause	SC	3	· ▼	-84.2%	-16
	Status	ST	3	<u> </u>	+50.0%	+1
	Temporary Detention Order	TD	3	_	-40.0%	-2
	Permanency Planning	PH	2	· ·	-83.3%	-10
	Emancipation	EP	1	•	-	+1
	Entrustment	ET	1	7		+1
	Family Abuse - Protective Order	FP	1		_	+1
	Mental Commitment	MC	1	-	-83.3%	
	Voluntary Continuing Services and Support		1	Ž		-5
	, , , , , , , , , , , , , , , , , , , ,		I		-66.7%	-2
	Civil Violation	CI	4.004	▼	-100.0%	-3
	Total		1,964		-14.0%	-319
	GRAND TOTAL		4,676	▼	-10.4%	-540

^{*} Compared to same time period as previous year

^{**} Case Type Categories are defined in the 2017 Virginia Judicial Workload Assessment

The data reported reflect the case management system. The case types reported may not necessitate judicial involvement.

January 2025 thru April 2025 Dispositions (Compared to January 2024 thru April 2024)

ChesapeakeDistrict: 1 FIPS: 550

Dispositions by Major Case Category**				
Category	Summary	Change	% Change	Absolute Change
Adult Criminal	1,299	▼	-8.3%	-117
Child Dependency	38	A	-30.9%	-17
Child in Need of Services/Supervision	32	▼	-33.3%	-16
Custody and Visitation	1,358	▼	-13.6%	-214
Delinquency	250	▼	-0.4%	-1
Juvenile Miscellaneous	4	A	+100.0%	+2
New to Workload Study	7	A	+40.0%	+2
Other	721	▼	-15.9%	-136
Protective Orders	290	A	+3.9%	+11
Support	634	▼	-8.9%	-62
Traffic	43	A	+22.9%	+8
GRAND TOTAL	4.676	▼	-10.4%	-540

^{*} Compared to same time period as previous year

^{**} Case Type Categories are defined in the 2017 Virginia Judicial Workload Assessment

January 2025 thru April 2025 Dispositions (Compared to January 2024 thru April 2024)

Virginia Beach
District: 2 FIPS: 810



Dispositions by Division & Code

Division	Case Type Description	Code	Summary	Change	% Change	Absolute Change
A al 14	Show Cause	SC	906	A	+7.6%	+64
Adult	Misdemeanor	CM	835	▼	-23.0%	-249
	Civil Support	VS	805	▼	-13.3%	-123
	Other	OT	679	A	-3.7%	-26
	Family Abuse - Protective Order	FP	312	A	+2.3%	+7
	Capias	CA	297	▼	+21.7%	+53
	Felony	CF	156	▼	-33.6%	-79
	Remand Support	RS	156	▼	-65.9%	-301
		MP	35	▼	-37.5%	-21
	Non-Family Abuse Protective Order	AP	29	A	+31.8%	+7
	Violation of Protective Order	PV	20	A	+53.8%	+7
	Restricted License for Non-Support	SL	4	A	+100.0%	+2
	Bond Forfeiture	BF	1	▼	-75.0%	-3
	Violation Family Abuse Protective Order	PS	1	A	-	+1
		MC	0	▼	-100.0%	-1
	Total	-	4,236	▼	-13.5%	-662
Juvenile	Custody Visitation	CV	1,840	▼	-23.7%	-570
Juvernie		DM	335	▼	-6.4%	-23
	Remand Visitation	RV	211	▼	-67.0%	-428
	Remand Custody	RC	208	▼	-68.1%	-445
	Felony	DF	171	A	+31.5%	+41
	Traffic	Т	159	▼	-4.2%	-7
	Abuse and Neglect	AN	117	A	+12.5%	+13
	Motion - Protective Order	MP	104	▼	-12.6%	-15
	Permanency Planning	PH	57	A	+9.6%	+5
	Foster Care Review	FC	55	A	+1.9%	+1
	Non-Family Abuse Protective Order	AP	48	A	+20.0%	+8
	Show Cause	SC	36	A	+28.6%	+8
	Initial Foster Care	IF	34	A	+61.9%	+13
	Paternity	PT	33	▼	-41.1%	-23
	Status	ST	27	A	-27.0%	-10
	Terminate Parental Rights	TP	18	A	+12.5%	+2
	Special Immigrant Juvenile Status	SI	13	A	+225.0%	+9
	Child In Need of Services	CS	12	A	+140.0%	+7
	Other	OT	8	A	+33.3%	+2
	Truancy	TR	8	▼	-61.9%	-13
	Voluntary Continuing Services and Support Agreen	VA	8	A	+700.0%	+7
	Civil Violation	CI	7	▼	-53.3%	-8
	Capias	CA	6	A	+50.0%	+2
	Relief of Custody	CR	6	A	+200.0%	+4
	Family Abuse - Protective Order	FP	5	A	+150.0%	+3
	Emancipation	EP	4	A	+100.0%	+2
	Mental Commitment	MC	3	A	-	+3
	Temporary Detention Order	TD	1	\leftrightarrow		-
	Entrustment	ET	0	▼	-100.0%	-1
	Total		3,534	▼	-28.6%	-1,413
	GRAND TOTAL		7,770	▼	-21.1%	-2,075

^{*} Compared to same time period as previous year

^{**} Case Type Categories are defined in the 2017 Virginia Judicial Workload Assessment

The data reported reflect the case management system. The case types reported may not necessitate judicial involvement.

January 2025 thru April 2025 Dispositions (Compared to January 2024 thru April 2024)

Virginia Beach
District: 2 FIPS: 810

Dispositions by Major Case Category**				
Category	Summary	Change	% Change	Absolute Change
Adult Criminal	1,935	A	-12.0%	-263
Child Dependency	295	A	+17.5%	+44
Child in Need of Services/Supervision	31	A	-16.2%	-6
Custody and Visitation	1,873	▼	-24.0%	-593
Delinquency	537	A	+5.5%	+28
Juvenile Miscellaneous	31	A	-20.5%	-8
New to Workload Study	20	A	+5.3%	+1
Other	1,266	A	-48.6%	-1,196
Protective Orders	533	A	-2.0%	-11
Support	1,090	A	-5.5%	-64
Traffic	159	▼	-4.2%	-7
GRAND TOTAL	7,770	▼	-21.1%	-2,075

^{*} Compared to same time period as previous year

^{**} Case Type Categories are defined in the 2017 Virginia Judicial Workload Assessment

Portsmouth

FIPS: 740

District: 3

January 2025 thru April 2025 Dispositions (Compared to January 2024 thru April 2024)

2025 Overall GRAND TOTAL Distribution of Caseload Change* Percentage (%) of Caseload 2025 <u>2024</u> -348 Adult 65% Adult 64.7% 1,917 -5.6% **T** -113 61.3% -10.5% Juvenile 35% -18.4% **T** -235 38.7% 35.3% 1,044 Juvenile **GRAND TOTAL GRAND TOTAL** 2025 2,961 100% -10.5% **T** -348 100% 100% 2024

Dispositions by Division & Code

Division	Case Type Description	Code	Summary	Change	% Change	Absolute Change
A -114	Show Cause	SC	446	•	-5.1%	-24
Adult	Misdemeanor	CM	407	<u></u>	-0.5%	-2
	Other	OT	344	A	+9.9%	+31
	Civil Support	VS	293	▼	-26.0%	-103
	Capias	CA	178	A	+11.3%	+18
	Family Abuse - Protective Order	FP	106	A	+2.9%	+3
	Felony	CF	92	A	+1.1%	+1
	Remand Support	RS	20	▼	-35.5%	-11
	Motion - Protective Order	MP	17	A	+13.3%	+2
	Non-Family Abuse Protective Order	AP	11	▼	-68.6%	-24
	Violation of Protective Order	PV	2	\leftrightarrow		-
	Criminal Support	CS	1	A	-	+1
	Bond Forfeiture	BF	0	▼	-100.0%	-1
	Restricted License for Non-Support	SL	0	▼	-100.0%	-4
·	Total		1,917	▼	-5.6%	-113
Juvenile	Custody Visitation	CV	745	▼	-19.3%	-178
Juvenne	Misdemeanor	DM	70	▼	-17.6%	-15
	Felony	DF	47	A	+4.4%	+2
	Paternity	PT	30	▼	-34.8%	-16
	Remand Custody	RC	29	▼	-21.6%	-8
	Remand Visitation	RV	29	▼	-21.6%	-8
	Status	ST	15	▼	-11.8%	-2
	Initial Foster Care	IF	10	A	+233.3%	+7
	Abuse and Neglect	AN	9	A	+125.0%	+5
	Traffic	Т	9	▼	-50.0%	-9
	Foster Care Review	FC	8	A	+33.3%	+2
	Permanency Planning	PH	7	\leftrightarrow		-
	Child In Need of Services	CS	5	A	-	+5
	Emergency Custody Order	EC	5	▼	-16.7%	-1
	Non-Family Abuse Protective Order	AP	5	▼	-72.2%	-13
	Family Abuse - Protective Order	FP	4	▼	-42.9%	-3
	Show Cause	SC	4	\leftrightarrow		-
	Temporary Detention Order	TD	4	A	+33.3%	+1
	Voluntary Continuing Services and Support Agreen		3	A	+50.0%	+1
	Mental Commitment	MC	2	\leftrightarrow		-
	Special Immigrant Juvenile Status	SI	2	A	-	+2
	Civil Violation	CI	1	▼	-80.0%	-4
	Other	OT	1	A	-	+1
	Motion - Protective Order	MP	0	▼	-100.0%	-2
	Terminate Parental Rights	TP	0	<u> </u>	-100.0%	-2
	Total		1,044	V	-18.4%	-235
	GRAND TOTAL		2,961	▼	-10.5%	-348

Dispositions by Major Case Category**

Category	Summary	Change	% Change	Absolute Change
Adult Criminal	943	▼	-5.7%	-57
Child Dependency	37	A	+54.2%	+13

^{*} Compared to same time period as previous year

5/12/2025 1:04:29PM

^{**} Case Type Categories are defined in the 2017 Virginia Judicial Workload Assessment

The data reported reflect the case management system. The case types reported may not necessitate judicial involvement.

CPSS - JC	MS CASELOAD	STATISTICS OF TH	E JUVENILE & DOMESTIC REL	ATIONS DISTRICT COURTS
-----------	-------------	------------------	---------------------------	------------------------

January 2025 thru April 2025 Dispositions (Compared to January 2024 thru April 2024)

Portsmouth				
District: 3	FIPS: 740			

GRAND TOTAL	2,961	▼	-10.5%	-348
Traffic	9	▼	-50.0%	-9
Support	476	A	-10.7%	-57
Protective Orders	143	▼	-20.6%	-37
Other	434	A	+1.2%	+5
New to Workload Study	3	A	-40.0%	-2
Juvenile Miscellaneous	15	▼	-11.8%	-2
Delinquency	121	▼	-9.7%	-13
Custody and Visitation	775	▼	-20.0%	-194
Child in Need of Services/Supervision	5	•	-	+5


^{*} Compared to same time period as previous year

^{**} Case Type Categories are defined in the 2017 Virginia Judicial Workload Assessment

Norfolk

January 2025 thru April 2025 Dispositions (Compared to January 2024 thru April 2024)

District: 4 FIPS: 710



Dispositions by Division & Code

Division	Case Type Description	Code	Summary	Change	% Change	Absolute Change
Adult	Misdemeanor	CM	937	A	+2.1%	+19
Adult	Other	ОТ	863	A	+23.1%	+162
	Civil Support	VS	582	▼	-6.4%	-40
	Show Cause	SC	522	A	+4.2%	+21
	Capias	CA	297	A	+11.2%	+30
	Felony	CF	223	A	+16.8%	+32
	Family Abuse - Protective Order	FP	209	▼	-1.4%	-3
	Remand Support	RS	21	▼	-8.7%	-2
	Motion - Protective Order	MP	17	▼	-5.6%	-1
	Violation of Protective Order	PV	10	A	+233.3%	+7
	Non-Family Abuse Protective Order	AP	8	▼	-52.9%	-9
	Protective Order	PC	3	▼	-72.7%	-8
	Violation Family Abuse Protective Order	PS	0		-100.0%	-1
	Total		3,692	A	5.9%	+207
Juvenile	Custody Visitation	CV	1,268	▼	-2.5%	-33
Juvenne	Misdemeanor	DM	159	▼	-8.1%	-14
	Abuse and Neglect	AN	121	A	+9.0%	+10
	Felony	DF	80	▼	-33.3%	-40
	Mental Commitment	MC	78	A	+34.5%	+20
	Permanency Planning	PH	72	A	+4.3%	+3
	Status	ST	58	A	+26.1%	+12
	Foster Care Review	FC	56	▼	-8.2%	-5
	Initial Foster Care	IF	51	A	+82.1%	+23
	Paternity	PT	35	▼	-31.4%	-16
	Show Cause	SC	32	A	+45.5%	+10
	Remand Custody	RC	28	▼	-20.0%	-7
	Remand Visitation	RV	27	▼	-22.9%	-8
	Other	OT	24	▼	-35.1%	-13
	Traffic	T	22	▼	-18.5%	-5
	Child In Need of Services	CS	15	A	+15.4%	+2
	Motion - Protective Order	MP	15	▼	-16.7%	-3
	Non-Family Abuse Protective Order	AP	14	▼	-78.5%	-51
	Temporary Detention Order	TD	12	A	+100.0%	+6
	Emergency Custody Order	EC	11	▼	-45.0%	-9
	Terminate Parental Rights	TP	11	▼	-69.4%	-25
	Relief of Custody	CR	8	▼	-33.3%	-4
	Special Immigrant Juvenile Status	SI	6	A	-	+6
	Voluntary Continuing Services and Supp	ort Agreen VA	4	A	+100.0%	+2
	Family Abuse - Protective Order	FP	3	\leftrightarrow		-
	Truancy	TR	2	A	+100.0%	+1
	Capias	CA	1	A	_	+1
	Emancipation	EP	1		_	+1
	Total		2,214	▼	-5.8%	-136
	GRAND TOTAL		5,906	A	1.2%	+71

^{*} Compared to same time period as previous year

^{**} Case Type Categories are defined in the 2017 Virginia Judicial Workload Assessment

The data reported reflect the case management system. The case types reported may not necessitate judicial involvement.

January 2025 thru April 2025 Dispositions (Compared to January 2024 thru April 2024)

Norfolk
District: 4 FIPS: 710


Dispositions by Major Case Category**				
Category	Summary	Change	% Change	Absolute Change
Adult Criminal	1,740	A	+2.5%	+43
Child Dependency	323	A	+1.3%	+4
Child in Need of Services/Supervision	42	A	+75.0%	+18
Custody and Visitation	1,303	▼	-3.6%	-49
Delinquency	247	A	-19.0%	-58
Juvenile Miscellaneous	59	A	+28.3%	+13
New to Workload Study	6	A	-	+6
Other	1,064	A	+16.3%	+149
Protective Orders	266	▼	-20.1%	-67
Support	834	A	+2.1%	+17
Traffic	22	▼	-18.5%	-5
GRAND TOTAL	5.906		1.2%	+71

^{*} Compared to same time period as previous year

^{**} Case Type Categories are defined in the 2017 Virginia Judicial Workload Assessment

January 2025 thru April 2025 Dispositions (Compared to January 2024 thru April 2024)

Franklin City
District: 5 FIPS: 620



Dispositions by Division & Code

· ·						
Division	Case Type Description	Code	Summary	Change	% Change	Absolute Change
Adult	Civil Support	VS	42	A	+100.0%	+21
Aduit	Show Cause	SC	35	A	+75.0%	+15
	Misdemeanor	CM	27	▼	-37.2%	-16
	Other	OT	25	A	-47.9%	-23
	Capias	CA	21	A	+162.5%	+13
	Family Abuse - Protective Order	FP	10	A	+42.9%	+3
	Felony	CF	5	▼	-50.0%	-5
	Non-Family Abuse Protective Order	AP	0	▼	-100.0%	-1
	Remand Support	RS	0	▼	-100.0%	-2
	Total		165	A	3.1%	+5
Juvenile	Custody Visitation	CV	61	▼	-18.7%	-14
Juvernie	Misdemeanor	DM	26	A	+116.7%	+14
	Felony	DF	14	A	+55.6%	+5
	Terminate Parental Rights	TP	10	A	+400.0%	+8
	Permanency Planning	PH	8	A	+166.7%	+5
	Status	ST	8	A	+700.0%	+7
	Voluntary Continuing Services and Suppo	ort Agreen VA	4	A	+300.0%	+3
	Non-Family Abuse Protective Order	AP	3	\leftrightarrow		-
	Temporary Detention Order	TD	3	A	+50.0%	+1
	Truancy	TR	3	\Leftrightarrow		-
	Emergency Custody Order	EC	2	\leftrightarrow		-
	Foster Care Review	FC	2	▼	-66.7%	-4
	Show Cause	SC	2	A	-	+2
	Traffic	T	2	\leftrightarrow		-
	Child In Need of Services	CS	1	A	-	+1
	Civil Violation	CI	1	A	-	+1
	Paternity	PT	1	\leftrightarrow		-
	Abuse and Neglect	AN	0	▼	-100.0%	-2
	Other	OT	0	▼	-100.0%	-1
	Relief of Custody	CR	0	▼	-100.0%	-1
	Remand Custody	RC	0	▼	-100.0%	-3
	Remand Visitation	RV	0		-100.0%	-3
	Total		151	A	14.4%	+19
	GRAND TOTAL		316	A	8.2%	+24

Dispositions by Major Case Category**

Category	Summary	Change	% Change	Absolute Change
Adult Criminal	68	A	-11.7%	-9
Child Dependency	24	A	+60.0%	+9
Child in Need of Services/Supervision	5	A	+66.7%	+2
Custody and Visitation	62	▼	-18.4%	-14
Delinquency	41	A	+95.2%	+20
Juvenile Miscellaneous	8	A	+700.0%	+7
New to Workload Study	1	A	-	+1
Other	30	A	-50.8%	-31
Protective Orders	13	▼	+18.2%	+2

^{*} Compared to same time period as previous year

^{**} Case Type Categories are defined in the 2017 Virginia Judicial Workload Assessment

The data reported reflect the case management system. The case types reported may not necessitate judicial involvement.

January 2025 thru April 2025 Dispositions (Compared to January 2024 thru April 2024)

Franklin City
District: 5 FIPS: 620

Support	62	A	+148.0%	+37
Traffic	2	\leftrightarrow		0
GRAND TOTAL	316	A	8.2%	+24

^{*} Compared to same time period as previous year

^{**} Case Type Categories are defined in the 2017 Virginia Judicial Workload Assessment

January 2025 thru April 2025 Dispositions (Compared to January 2024 thru April 2024)

Isle of WightDistrict: 5 FIPS: 093

2025 Overall GRAND TOTAL Distribution of Caseload Change* Percentage (%) of Caseload <u>2024</u> 55.9% 2025 +35 55% Adult Adult 3.2% ▲ 656 358 54.6% 5.6% Juvenile 45% 8.8% +24 44.1% <u>45.4%</u> 298 Juvenile **GRAND TOTAL GRAND TOTAL** 2025 656 100% 5.6% ▲ +35 100% 100% 2024

Dispositions by Division & Code

Di tata	Contraction and the contraction of the contraction	Code			07.01	
Division	Case Type Description	Code	Summary	Change	% Change	Absolute Change
Adult	Show Cause	SC	91		+24.7%	+18
	Misdemeanor	CM	63	<u> </u>	-20.3%	-16
	Civil Support	VS	61	▼	-3.2%	-2
	Other	OT	42		-2.3%	-1
	Family Abuse - Protective Order	FP	34	▼	-5.6%	-2
	Capias	CA	31	A	+82.4%	+14
	Felony	CF	20		+5.3%	+1
	Remand Support	RS	5	▼	-16.7%	-1
	Motion - Protective Order	MP	3	▼	-62.5%	-5
	Non-Family Abuse Protective Order	AP	3	A	+50.0%	+1
	Violation of Protective Order	PV	2	A	-	+2
	Protective Order	PC	1	A	-	+1
	Restricted License for Non-Support	SL	1	A	-	+1
	Violation Family Abuse Protective Order	PS	1	\leftrightarrow		-
	Total		358	A	3.2%	+11
Juvenile	Custody Visitation	CV	183	▼	-4.2%	-8
Javenne	Misdemeanor	DM	32	A	+113.3%	+17
	Traffic	T	23	A	+64.3%	+9
	Remand Custody	RC	10	A	+11.1%	+1
	Remand Visitation	RV	10	A	+11.1%	+1
	Felony	DF	7	A	+40.0%	+2
	Abuse and Neglect	AN	4	A	-	+4
	Paternity	PT	4	▼	-50.0%	-4
	Show Cause	SC	4	A	+300.0%	+3
	Status	ST	4	A	+300.0%	+3
	Truancy	TR	4	\leftrightarrow		-
	Foster Care Review	FC	3	\leftrightarrow		-
	Capias	CA	2	A	-	+2
	Initial Foster Care	IF	2	A	+100.0%	+1
	Permanency Planning	PH	2	\Leftrightarrow		_
	Temporary Detention Order	TD	2	A	+100.0%	+1
	Child In Need of Services	CS	1	A	-	+1
	Emergency Custody Order	EC	1	▼	-50.0%	-1
	Relief of Custody	CR	Ö	▼	-100.0%	-1
	Terminate Parental Rights	TP	0	<u>▼</u>	-100.0%	-4
	Voluntary Continuing Services and Support		0	<u>.</u>	-100.0%	-3
	Total	. <u> </u>	298	<u> </u>	8.8%	+24
	CRAND TOTAL				F (0/	
	GRAND TOTAL		656	A	5.6%	+35

Dispositions by Major Case Category**

Category	Summary	Change	% Change	Absolute Change
Adult Criminal	180	A	+5.9%	+10
Child Dependency	11	A	-21.4%	-3
Child in Need of Services/Supervision	5	A	+25.0%	+1
Custody and Visitation	187	▼	-6.0%	-12
Delinquency	45	A	+114.3%	+24
Juvenile Miscellaneous	4	A	+300.0%	+3

^{*} Compared to same time period as previous year

^{**} Case Type Categories are defined in the 2017 Virginia Judicial Workload Assessment

The data reported reflect the case management system. The case types reported may not necessitate judicial involvement.

January 2025 thru April 2025 Dispositions (Compared to January 2024 thru April 2024)

Isle of WightDistrict: 5 FIPS: 093

Other	70	A		0
Protective Orders	40	▼	-13.0%	-6
Support	91	A	+11.0%	+9
Traffic	23	A	+64.3%	+9
GRAND TOTAL	656	A	5.6%	+35

^{*} Compared to same time period as previous year

^{**} Case Type Categories are defined in the 2017 Virginia Judicial Workload Assessment

January 2025 thru April 2025 Dispositions (Compared to January 2024 thru April 2024)

Southampton District: 5 FIPS: 175

2025 Overall GRAND TOTAL Distribution of Caseload Change* Percentage (%) of Caseload <u>2024</u> 54.7% 2025 +39 48% Adult Adult 47.5% 324 154 -1.3% **T** 13.7% Juvenile 52% 31.8% ▲ +41 45.3% 52.5% 170 Juvenile **GRAND TOTAL GRAND TOTAL** 2025 324 100% 13.7% 🔺 +39 100% 100% 2024

Dispositions by Division & Code

Division	Case Type Description	Code	Summary	Change	% Change	Absolute Change
Adult	Misdemeanor	CM	38	A	+15.2%	+5
Addit	Civil Support	VS	32	A	+23.1%	+6
	Other	OT	28	\leftrightarrow		-
	Show Cause	SC	24	▼	-17.2%	-5
	Capias	CA	9	\blacksquare		-
	Remand Support	RS	8	▼	-11.1%	-1
	Family Abuse - Protective Order	FP	7	▼	-46.2%	-6
	Felony	CF	6	A	+200.0%	+4
	Motion - Protective Order	MP	1	▼	-50.0%	-1
	Non-Family Abuse Protective Order	AP	1	▼	-50.0%	-1
	Violation of Protective Order	PV	0	▼	-100.0%	-3
	Total		154	▼	-1.3%	-2
Juvenile	Custody Visitation	CV	96	A	+47.7%	+31
Javenne	Misdemeanor	DM	15	A	+50.0%	+5
	Traffic	T	15	A	+36.4%	+4
	Remand Custody	RC	9	▼	-35.7%	-5
	Remand Visitation	RV	9	▼	-35.7%	-5
	Felony	DF	6	A	+200.0%	+4
	Paternity	PT	4	A	+300.0%	+3
	Emergency Custody Order	EC	3	A	+50.0%	+1
	Temporary Detention Order	TD	3	▼	-25.0%	-1
	Motion - Protective Order	MP	2	A	-	+2
	Child In Need of Services	CS	1	A	-	+1
	Foster Care Review	FC	1	A	-	+1
	Non-Family Abuse Protective Order	AP	1	▼	-50.0%	-1
	Permanency Planning	PH	1	\Leftrightarrow		-
	Show Cause	SC	1	A	-	+1
	Status	ST	1	A	-	+1
	Truancy	TR	1	A	-	+1
	Voluntary Continuing Services and Suppo	rt Agreen VA	1	A	-	+1
	Abuse and Neglect	AN	0	▼	-100.0%	-1
	Initial Foster Care	IF	0	▼	-100.0%	-1
	Other	OT	0	▼	-100.0%	-1
	Total		170	A	31.8%	+41
	GRAND TOTAL		324	A	13.7%	+39

Dispositions by Major Case Category**

Category	Summary	Change	% Change	Absolute Change
Adult Criminal	72	A	+12.5%	+8
Child Dependency	3	A		0
Child in Need of Services/Supervision	2	A	-	+2
Custody and Visitation	100	A	+51.5%	+34
Delinquency	22	A	+83.3%	+10
Juvenile Miscellaneous	1	A	-	+1
Other	60	▼	-16.7%	-12
Protective Orders	12	A	-36.8%	-7

^{*} Compared to same time period as previous year

^{**} Case Type Categories are defined in the 2017 Virginia Judicial Workload Assessment

The data reported reflect the case management system. The case types reported may not necessitate judicial involvement.

January 2025 thru April 2025 Dispositions (Compared to January 2024 thru April 2024)

SouthamptonDistrict: 5 FIPS: 175

Support	37	▼	-2.6%	-1
Traffic	15		+36.4%	+4
GRAND TOTAL	324		13.7%	+39

^{*} Compared to same time period as previous year

^{**} Case Type Categories are defined in the 2017 Virginia Judicial Workload Assessment

January 2025 thru April 2025 Dispositions (Compared to January 2024 thru April 2024)

Suffolk

District: 5 FIPS: 800



Dispositions by Division & Code

Division	Case Type Description	Code	Summary	Change	% Change	Absolute Change
Adult	Civil Support	VS	226	▼	-16.3%	-44
Addit	Show Cause	SC	211	A	-19.5%	-51
	Other	ОТ	198	A	+35.6%	+52
	Misdemeanor	CM	187	▼	-9.7%	-20
	Capias	CA	88	A	+37.5%	+24
	Family Abuse - Protective Order	FP	83	A	+3.8%	+3
	Felony	CF	52	▼	-14.8%	-9
	Remand Support	RS	41	A	+17.1%	+6
	Motion - Protective Order	MP	7	▼	-12.5%	-1
	Non-Family Abuse Protective Order	AP	6	A	-	+6
	Restricted License for Non-Support	SL	1	\leftrightarrow		-
	Total		1,100	▼	-3.0%	-34
Juvenile	Custody Visitation	CV	468	▼	-8.9%	-46
Javenne	Misdemeanor	DM	84	▼	-16.0%	-16
	Felony	DF	67	A	+19.6%	+11
	Remand Custody	RC	54	A	+8.0%	+4
	Remand Visitation	RV	54	A	+5.9%	+3
	Status	ST	27	A	+58.8%	+10
	Permanency Planning	PH	16	A	+128.6%	+9
	Traffic	Т	16	▼	-30.4%	-7
	Temporary Detention Order	TD	12	▼	-14.3%	-2
	Paternity	PT	8	▼	-50.0%	-8
	Non-Family Abuse Protective Order	AP	7	▼	-56.3%	-9
	Emergency Custody Order	EC	6	▼	-66.7%	-12
	Foster Care Review	FC	6	▼	-40.0%	-4
	Initial Foster Care	IF	4	▼	-50.0%	-4
	Capias	CA	2	▼	-50.0%	-2
	Other	ОТ	2	▼	-71.4%	-5
	Show Cause	SC	2	▼	-50.0%	-2
	Terminate Parental Rights	TP	2	▼	-66.7%	-4
	Voluntary Continuing Services and Suppor	t Agreen VA	2	A	-	+2
	Abuse and Neglect	AN	1	▼	-83.3%	-5
	Mental Commitment	MC	1	A	_	+1
	Relief of Custody	CR	1	▼	-87.5%	-7
	Total		842	▼	-9.9%	-93
	GRAND TOTAL		1,942	▼	-6.1%	-127

Dispositions by Major Case Category**

Category	Summary	Change	% Change	Absolute Change
Adult Criminal	424	▼	-17.7%	-91
Child Dependency	32	A	-28.9%	-13
Child in Need of Services/Supervision	0	▼	-100.0%	-1
Custody and Visitation	476	▼	-10.2%	-54
Delinquency	155	▼	-4.9%	-8
Juvenile Miscellaneous	27	A	+58.8%	+10
Other	368	A	+14.6%	+47

^{*} Compared to same time period as previous year

^{**} Case Type Categories are defined in the 2017 Virginia Judicial Workload Assessment

The data reported reflect the case management system. The case types reported may not necessitate judicial involvement.

CPSS - JCMS CASELOAD STATISTICS OF THE JUVENILE & DOMESTIC RELATIONS DISTRICT COURTS January 2025 thru April 2025 Dispositions (Compared to January 2024 thru April 2024)			District: 5	Suffolk FIPS: 800
Protective Orders	103	A	-1.0%	-1
Support	341	A	-2.6%	-9
Traffic	16	▼	-30.4%	-7
GRAND TOTAL	1 942		-6.1%	-127

The data reported reflect the case management system. The case types reported may not necessitate judicial involvement.

5/12/2025 1:04:29PM

BrunswickDistrict: 6 FIPS: 025

January 2025 thru April 2025 Dispositions (Compared to January 2024 thru April 2024)



Dispositions by Division & Code

Division						
DIVISION	Case Type Description	Code	Summary	Change	% Change	Absolute Change
Adult	Misdemeanor	CM	38	▼	-34.5%	-20
Adult	Other	ОТ	34	A	+30.8%	+8
	Civil Support	VS	33	A	+50.0%	+11
	Show Cause	SC	33	A	+13.8%	+4
	Capias	CA	24	A	+60.0%	+9
	Felony	CF	13	A	+8.3%	+1
	Family Abuse - Protective Order	FP	7	A	+40.0%	+2
	Motion - Protective Order	MP	2	A	+100.0%	+1
	Remand Support	RS	1	A	-	+1
	Emergency Substantial Risk Order	SR	0	▼	-100.0%	-1
	Non-Family Abuse Protective Order	AP	0	▼	-100.0%	-4
	Total		185	A	6.9%	+12
Juvenile	Custody Visitation	CV	67	A	+1.5%	+1
Javenne	Misdemeanor	DM	28	▼	-3.4%	-1
	Traffic	T	28	A	+64.7%	+11
	Abuse and Neglect	AN	8	▼	-11.1%	-1
	Terminate Parental Rights	TP	5	A	-	+5
	Felony	DF	4	▼	-66.7%	-8
	Show Cause	SC	3	A	+200.0%	+2
	Truancy	TR	3	A	-	+3
	Capias	CA	1	▼	-75.0%	-3
	Child In Need of Services	CS	1	\leftrightarrow		-
	Emergency Custody Order	EC	1	\leftrightarrow		-
	Foster Care Review	FC	1	▼	-50.0%	-1
	Remand Custody	RC	1	A	-	+1
	Civil Violation	CI	0	▼	-100.0%	-2
	Initial Foster Care	IF	0	▼	-100.0%	-2
	Non-Family Abuse Protective Order	AP	0	▼	-100.0%	-5
	Paternity	PT	0	▼	-100.0%	-3
	Permanency Planning	PH	0	▼	-100.0%	-2 - 5
	Total		151	▼	-3.2%	-5
· · · · · · · · · · · · · · · · · · ·						

Dispositions by Major Case Category**

Category	Summary	Change	% Change	Absolute Change
Adult Criminal	73	▼	-23.2%	-22
Child Dependency	14	A	-6.7%	-1
Child in Need of Services/Supervision	4	A	+300.0%	+3
Custody and Visitation	67	▼	-2.9%	-2
Delinquency	36	A	-21.7%	-10
New to Workload Study	0	▼	-100.0%	-3
Other	37	A	+37.0%	+10
Protective Orders	9	▼	-40.0%	-6
Support	68	A	+65.9%	+27
Traffic	28	A	+64.7%	+11

^{*} Compared to same time period as previous year

^{**} Case Type Categories are defined in the 2017 Virginia Judicial Workload Assessment

The data reported reflect the case management system. The case types reported may not necessitate judicial involvement.

January 2025 thru April 2025 Dispositions (Compared to January 2024 thru April 2024)

BrunswickDistrict: 6 FIPS: 025

GRAND TOTAL

336

L


2.1%

+7

^{*} Compared to same time period as previous year

January 2025 thru April 2025 Dispositions (Compared to January 2024 thru April 2024)

EmporiaDistrict: 6 FIPS: 595



Dispositions by Division & Code

<u> </u>						
Division	Case Type Description	Code	Summary	Change	% Change	Absolute Change
∧ dul+	Misdemeanor	CM	36	A	+5.9%	+2
Adult	Show Cause	SC	26	A	-7.1%	-2
	Civil Support	VS	23	A	+53.3%	+8
	Other	OT	20	A	+33.3%	+5
	Capias	CA	16	A	+100.0%	+8
	Felony	CF	10	A	+25.0%	+2
	Family Abuse - Protective Order	FP	8	\leftrightarrow		-
	Motion - Protective Order	MP	0	▼	-100.0%	-2
	Non-Family Abuse Protective Order	AP	0	▼	-100.0%	-1
	Total		139	A	16.8%	+20
Juvenile	Custody Visitation	CV	50	▼	-9.1%	-5
Juvernie	Misdemeanor	DM	19	A	+35.7%	+5
	Abuse and Neglect	AN	7	A	+250.0%	+5
	Felony	DF	7	A	+600.0%	+6
	Foster Care Review	FC	7	A	-	+7
	Family Abuse - Protective Order	FP	4	A	-	+4
	Paternity	PT	4	\Leftrightarrow		-
	Status	ST	3	A	-	+3
	Capias	CA	2	A	-	+2
	Permanency Planning	PH	2	▼	-66.7%	-4
	Traffic	T	2	\Leftrightarrow		-
	Voluntary Continuing Services and Suppo	rt Agreen VA	2	A	+100.0%	+1
	Child In Need of Services	CS	1	A	-	+1
	Initial Foster Care	IF	1	▼	-50.0%	-1
	Show Cause	SC	1	A	-	+1
	Remand Custody	RC	0	▼	-100.0%	-1
	Terminate Parental Rights	TP	0	▼	-100.0%	-2
	Total		112	A	24.4%	+22
	GRAND TOTAL		251	A	20.1%	+42

Dispositions by Major Case Category**

Category	Summary	Change	% Change	Absolute Change
Adult Criminal	71	A	+10.9%	+7
Child Dependency	19	A	+46.2%	+6
Child in Need of Services/Supervision	2	A	-	+2
Custody and Visitation	54	▼	-8.5%	-5
Delinquency	28	A	+86.7%	+13
Juvenile Miscellaneous	3	A	-	+3
Other	20	▼	+25.0%	+4
Protective Orders	12	A	+9.1%	+1
Support	40	A	+37.9%	+11
Traffic	2	\leftrightarrow		0
GRAND TOTAL	251	A	20.1%	+42

^{*} Compared to same time period as previous year

^{**} Case Type Categories are defined in the 2017 Virginia Judicial Workload Assessment

January 2025 thru April 2025 Dispositions (Compared to January 2024 thru April 2024)

GreensvilleDistrict: 6 FIPS: 081

2025 Overall GRAND TOTAL Distribution of Caseload Change* Percentage (%) of Caseload 2025 <u>2024</u> +2050% Adult 26.3% ▲ Adult 50.3% 191 96 +20 44.4% 11.7% Juvenile 50% 0.0% 49.7% 0 Juvenile 55.6% **GRAND TOTAL** 191 **GRAND TOTAL** 2025 100% 11.7% ▲ +20 100% 100% 2024

Dispositions by Division & Code

Division	Case Type Description	Code	Summary	Change	% Change	Absolute Change
Adult	Show Cause	SC	20	A	+100.0%	+10
Addit	Civil Support	VS	19	A	+46.2%	+6
	Misdemeanor	CM	19	▼	-32.1%	-9
	Other	OT	14	A	-6.7%	-1
	Family Abuse - Protective Order	FP	10	A	+100.0%	+5
	Capias	CA	8	A	+700.0%	+7
	Felony	CF	6	A	+50.0%	+2
	Total		96	A	26.3%	+20
Juvenile	Custody Visitation	CV	39	▼	-15.2%	-7
Juvernie	Misdemeanor	DM	15	▼	-6.3%	-1
	Foster Care Review	FC	7	▼	-12.5%	-1
	Temporary Detention Order	TD	7	A	+250.0%	+5
	Traffic	Т	7	A	+40.0%	+2
	Felony	DF	5	▼	-28.6%	-2
	Child at Risk	RI	4	A	-	+4
	Emergency Custody Order	EC	3	A	+50.0%	+1
	Non-Family Abuse Protective Order	AP	3	A	+200.0%	+2
	Show Cause	SC	2	A	-	+2
	Paternity	PT	1	\leftrightarrow		-
	Special Immigrant Juvenile Status	SI	1	A	-	+1
	Truancy	TR	1	\leftrightarrow		-
	Abuse and Neglect	AN	0	▼	-100.0%	-1
	Permanency Planning	PH	0	▼	-100.0%	-1
	Status	ST	0	▼	-100.0%	-4
	Total		95		0.0%	0
	GRAND TOTAL		191	A	11.7%	+20

Dispositions by Major Case Category**

GRAND TOTAL	191	A	11.7%	+20
Traffic		A	+40.0%	+2
Support	29	A	+70.6%	+12
Protective Orders	13	A	+116.7%	+7
Other	24	A	+26.3%	+5
New to Workload Study	1	A	-	+1
Juvenile Miscellaneous	0	▼	-100.0%	-4
Delinquency	21	A	-8.7%	-2
Custody and Visitation	40	▼	-14.9%	-7
Child in Need of Services/Supervision	2	A	+100.0%	+1
Child Dependency	11	A	+10.0%	+1
Adult Criminal	43	A	+10.3%	+4
Category	Summary	Change	% Change	Absolute Change
Category	Summary	Change	% Change	Absolute C


^{*} Compared to same time period as previous year

^{**} Case Type Categories are defined in the 2017 Virginia Judicial Workload Assessment

Hopewell

January 2025 thru April 2025 Dispositions (Compared to January 2024 thru April 2024)

District: 6 FIPS: 670



Dispositions by Division & Code

Division	Case Type Description	Code	Summary	Change	% Change	Absolute Change
A -114	Misdemeanor	CM	167	A	+101.2%	+84
Adult	Show Cause	SC	83	<u> </u>	+5.1%	+4
	Civil Support	VS	72	▼	-11.1%	_ <u>C</u>
	Other	ОТ	62	A	+19.2%	+10
	Capias	CA	38	A	+31.0%	+9
	Family Abuse - Protective Order	FP	37	▼	-21.3%	-10
	Felony	CF	32	A	+33.3%	+8
	Motion - Protective Order	MP	5	▼	-16.7%	-1
	Violation of Protective Order	PV	3	\leftrightarrow		
	Non-Family Abuse Protective Order	AP	2	A	+100.0%	+1
	Bond Forfeiture	BF	0	▼	-100.0%	-1
	Violation Family Abuse Protective Order	PS	0	▼	-100.0%	-1
	Total		501	A	23.1%	+94
Juvenile	Custody Visitation	CV	196	▼	-14.8%	-34
Juvernie	Misdemeanor	DM	27	A	+35.0%	+ 7
	Foster Care Review	FC	20	A	+17.6%	+3
	Traffic	T	15	▼	-34.8%	3-
	Felony	DF	12	A	+9.1%	+1
	Abuse and Neglect	AN	7	▼	-12.5%	-1
	Paternity	PT	5	A	+66.7%	+2
	Show Cause	SC	5	A	+150.0%	+3
	Truancy	TR	5	A	+66.7%	+2
	Emergency Custody Order	EC	4	▼	-20.0%	-1
	Terminate Parental Rights	TP	4	\Leftrightarrow		
	Child In Need of Services	CS	2	A	-	+2
	Permanency Planning	PH	2	▼	-66.7%	-2
	Special Immigrant Juvenile Status	SI	2	A	-	+2
	Initial Foster Care	IF	1	▼	-88.9%	-{
	Other	OT	1	A	-	+ 1
	Relief of Custody	CR	1	▼	-50.0%	-1
	Status	ST	1	\leftrightarrow		
	Temporary Detention Order	TD	1	▼	-75.0%	-3
	Capias	CA	0	▼	-100.0%	-1
	Mental Commitment	MC	0	▼	-100.0%	-3
	Non-Family Abuse Protective Order	AP	0	▼	-100.0%	-4
	Voluntary Continuing Services and Support	Agreen VA	0	▼	-100.0%	-1
	Total		311	▼	-12.9%	-46
	GRAND TOTAL		812	A	6.3%	+48

Dispositions by Major Case Category**

Category	Summary	Change	% Change	Absolute Change
Adult Criminal	288	A	+66.5%	+115
Child Dependency	35	▼	-25.5%	-12
Child in Need of Services/Supervision	8	A	+100.0%	+4
Custody and Visitation	201	A	-13.7%	-32
Delinquency	43	A	+30.3%	+10
Juvenile Miscellaneous	1	\leftrightarrow		0

^{*} Compared to same time period as previous year

^{**} Case Type Categories are defined in the 2017 Virginia Judicial Workload Assessment

The data reported reflect the case management system. The case types reported may not necessitate judicial involvement.

CPSS -	ICMS CASELOA	D STATISTICS OF	F THE ILIVENTIES	DOMESTIC RELA	TIONS DISTRICT COURTS
CF33	CHOIS CHOLLOP	ID STATISTICS OF	L LUE JOAFINITE 9	E DOMESTIC KELA	ITOMS DISTRICT COOKIS

January 2025 thru April 2025 Dispositions (Compared to January 2024 thru April 2024)

Hopewell District: 6 FIPS: 670


New to Workload Study	2	A	-	+2
Other	68	A	+6.3%	+4
Protective Orders	44	▼	-24.1%	-14
Support	107	A	-16.4%	-21
Traffic	15	▼	-34.8%	-8
GRAND TOTAL	812	A	6.3%	+48

^{*} Compared to same time period as previous year

^{**} Case Type Categories are defined in the 2017 Virginia Judicial Workload Assessment

January 2025 thru April 2025 Dispositions (Compared to January 2024 thru April 2024)

Prince GeorgeDistrict: 6 FIPS: 149



Dispositions by Division & Code

Division	Case Type Description	Code	Summary	Change	% Change	Absolute Change
0.1.14	Civil Support	VS	123		+83.6%	+56
Adult	Other	OT	79	<u> </u>	+11.3%	+8
	Show Cause	SC	75	_	+66.7%	+30
	Misdemeanor	CM	48	<u>−</u>	-41.5%	-34
	Family Abuse - Protective Order	FP	35	· ▼	-22.2%	-10
	Capias	CA	31	A	+47.6%	+10
	Felony	CF	29	A	+3.6%	+1
	Non-Family Abuse Protective Order	AP	6	A	+50.0%	+2
	Motion - Protective Order	MP	5	A	+400.0%	+4
	Protective Order	PC	2	A	-	+2
	Remand Support	RS	0	▼	-100.0%	-2
	Total		433	A	18.3%	+67
Juvenile	Custody Visitation	CV	224	▼	-1.3%	-3
Juvenne	Misdemeanor	DM	52	A	+26.8%	+11
	Traffic	T	31	\leftrightarrow		-
	Felony	DF	13	▼	-45.8%	-11
	Non-Family Abuse Protective Order	AP	11	▼	-15.4%	-2
	Show Cause	SC	6	A	+50.0%	+2
	Foster Care Review	FC	5	▼	-16.7%	-1
	Abuse and Neglect	AN	4	A	-	+4
	Civil Violation	CI	3	▼	-57.1%	-4
	Special Immigrant Juvenile Status	SI	2	A	-	+2
	Initial Foster Care	IF	1	A	-	+1
	Paternity	PT	11	A	-	+1
	Capias	CA	0	▼	-100.0%	-1
	Family Abuse - Protective Order	FP	0	▼	-100.0%	-12
	Remand Custody	RC	0	▼	-100.0%	-1
	Remand Visitation	RV	0	<u> </u>	-100.0%	-1
	Total		353		-4.1%	-15
	GRAND TOTAL		786	A	7.1%	+52

Dispositions by Major Case Category**

Category	Summary	Change	% Change	Absolute Change
Adult Criminal	153	A	-8.9%	-15
Child Dependency	10	A	+66.7%	+4
Custody and Visitation	225	A	-0.9%	-2
Delinquency	71	▼	+1.4%	+1
New to Workload Study	5	A	-28.6%	-2
Other	79	A	+5.3%	+4
Protective Orders	57	A	-24.0%	-18
Support	155	A	+106.7%	+80
Traffic	31	\leftrightarrow		0
GRAND TOTAL	786	A	7.1%	+52

^{*} Compared to same time period as previous year

^{**} Case Type Categories are defined in the 2017 Virginia Judicial Workload Assessment

January 2025 thru April 2025 Dispositions (Compared to January 2024 thru April 2024)

Surry
District: 6 FIPS: 181

2025 Overall GRAND TOTAL Distribution of Caseload Change* Percentage (%) of Caseload <u>2024</u> 66.2% 2025 +1564% Adult 15.7% ▲ Adult 92 59 +8 64.1% 19.5% Juvenile 36% 26.9% ▲ +7 33.8% 35.9% Juvenile **GRAND TOTAL GRAND TOTAL** 2025 92 100% 19.5% +15 100% 100% 2024

Dispositions by Division & Code

Division	Case Type Description	Code	Summary	Change	% Change	Absolute Change
Adult	Civil Support	VS	13	▼	-18.8%	-3
Adult	Family Abuse - Protective Order	FP	12	A	+200.0%	+8
	Misdemeanor	CM	12	A	+33.3%	+3
	Other	OT	8	\leftrightarrow	-11.1%	-1
	Felony	CF	7	A	+600.0%	+6
	Show Cause	SC	6	A	+20.0%	+1
	Capias	CA	11	▼	-85.7%	-6
	Total		59	A	15.7%	+8
Juvenile	Custody Visitation	CV	26	A	+18.2%	+4
Juvernie	Traffic	Т	5	A	+400.0%	+4
	Child In Need of Services	CS	1	A	-	+1
	Misdemeanor	DM	1	\leftrightarrow		-
	Foster Care Review	FC	0	▼	-100.0%	-1
	Non-Family Abuse Protective Order	AP	0	▼	-100.0%	-1
	Total		33	A	26.9%	+7
	GRAND TOTAL		92	A	19.5%	+15

Dispositions by Major Case Category**

Category	Summary	Change	% Change	Absolute Change
Adult Criminal	22	A	+57.1%	+8
Child Dependency	0	▼	-100.0%	-1
Child in Need of Services/Supervision	1	A	-	+1
Custody and Visitation	26	A	+18.2%	+4
Delinquency	1	\leftrightarrow		0
Other	8	\leftrightarrow	-11.1%	-1
Protective Orders	12	A	+140.0%	+7
Support	17	▼	-29.2%	-7
Traffic	5	A	+400.0%	+4
GRAND TOTAL	92	A	19.5%	+15

^{*} Compared to same time period as previous year

^{**} Case Type Categories are defined in the 2017 Virginia Judicial Workload Assessment

January 2025 thru April 2025 Dispositions (Compared to January 2024 thru April 2024)

Sussex
District: 6 FIPS: 183

2025 Overall GRAND TOTAL Distribution of Caseload Change* Percentage (%) of Caseload 2025 <u>2024</u> +6 56% Adult 48.2% ▲ Adult 39.0% 56.2% 219 123 +40 2.8% Juvenile 44% -26.2% **▼** -34 61.0% 96 Juvenile 43.8% **GRAND TOTAL GRAND TOTAL** 2025 219 100% 2.8% 🔺 +6 100% 100%

Dispositions by Division & Code

2024

Division	Case Type Description	Code	Summary	Change	% Change	Absolute Change
Adult	Other	OT	37	A	+428.6%	+30
Addit	Civil Support	VS	24	A	+41.2%	+7
	Show Cause	SC	16	▼	-20.0%	-4
	Felony	CF	14	A	+600.0%	+12
	Misdemeanor	CM	12	▼	-47.8%	-11
	Capias	CA	9	A	+125.0%	+5
	Family Abuse - Protective Order	FP	7	▼	-30.0%	-3
	Non-Family Abuse Protective Order	AP	2	A	-	+2
	Motion - Protective Order	MP	1	A	-	+1
	Restricted License for Non-Support	SL	1		_	+1
	Total		123	A	48.2%	+40
Juvenile	Custody Visitation	CV	55	▼	-11.3%	-7
Juvernie	Traffic	T	19	A	+46.2%	+6
	Misdemeanor	DM	16	A	+100.0%	+8
	Felony	DF	2	▼	-66.7%	-4
	Foster Care Review	FC	1	▼	-93.3%	-14
	Permanency Planning	PH	1	▼	-87.5%	-7
	Show Cause	SC	1			-
	Truancy	TR	1	A	-	+1
	Abuse and Neglect	AN	0	▼	-100.0%	-8
	Paternity	PT	0	▼	-100.0%	-2
	Special Immigrant Juvenile Status	SI	0	▼	-100.0%	-2
	Status	ST	0	▼	-100.0%	-3
	Temporary Detention Order	TD	0	▼	-100.0%	-2
	Total		96		-26.2%	-34
	GRAND TOTAL		219	A	2.8%	+6

Dispositions by Major Case Category**


Summary	Change	% Change	Absolute Change
46	A	+12.2%	+5
2	▼	-93.5%	-29
1			0
55	▼	-14.1%	-9
19	A	+35.7%	+5
0	▼	-100.0%	-3
0	▼	-100.0%	-2
37	A	+311.1%	+28
10			0
30	A	+20.0%	+5
19	A	+46.2%	+6
219	A	2.8%	+6
	46 2 1 55 19 0 0 37 10 30	46	46

^{*} Compared to same time period as previous year

^{**} Case Type Categories are defined in the 2017 Virginia Judicial Workload Assessment

January 2025 thru April 2025 Dispositions (Compared to January 2024 thru April 2024)

Newport News
District: 7 FIPS: 700



Dispositions by Division & Code

Division	Case Type Description	Code	Summary	Change	% Change	Absolute Change
Adult	Misdemeanor	CM	768	▼	-10.5%	-90
Addit	Show Cause	SC	516	_	-1.9%	-10
	Civil Support	VS	509	A	+26.3%	+106
	Other	OT	350	A	-39.1%	-225
	Capias	CA	318	A	+20.5%	+54
	Felony	CF	240	▼	-13.4%	-37
	Family Abuse - Protective Order	FP	172	▼	-20.4%	-44
	Violation of Protective Order	PV	15	A	+36.4%	+4
	Motion - Protective Order	MP	11	A	+22.2%	+2
	Remand Support	RS	10	A	+100.0%	+5
	Non-Family Abuse Protective Order	AP	9	▼	-18.2%	-2
	Restricted License for Non-Support	SL	4	A	-	+4
	Bond Forfeiture	BF	2	\leftrightarrow		_
	Total		2,924	▼	-7.4%	-233
Juvenile	Custody Visitation	CV	966	A	+8.5%	+76
uveille	Misdemeanor	DM	262	A	+34.4%	+67
	Civil Violation	CI	125	A	+160.4%	+77
	Felony	DF	83	▼	-21.0%	-22
	Mental Commitment	MC	50	▼	-15.3%	-9
	Truancy	TR	40	▼	-7.0%	-3
	Foster Care Review	FC	39	A	+14.7%	+5
	Paternity	PT	36	_	+16.1%	+5
	Traffic	Т	36	<u></u>	-2.7%	-1
	Status	ST	31	▼	+3.3%	+1
	Non-Family Abuse Protective Order	AP	30	<u> </u>	+15.4%	+4
	Abuse and Neglect	AN	29	_	-14.7%	-5
	Permanency Planning	PH	29	<u>.</u>	+11.5%	+3
	Initial Foster Care	IF	19	<u> </u>	-20.8%	-5
	Child In Need of Services	CS	18	· ·	-14.3%	-3
	Terminate Parental Rights	TP	18	▼	-10.0%	-2
	Show Cause	SC	9	▼ ·	-25.0%	-3
	Remand Custody	RC	8	Å	+100.0%	+4
	Voluntary Continuing Services and Suppor		8	~	+166.7%	+5
	Entrustment	ET ET	4		+100.776	+4
	Special Immigrant Juvenile Status	SI	·	-	-50.0%	-3
	Family Abuse - Protective Order	FP	3			-5 -2
			2		-50.0% -87.5%	-2 -14
	Other	OT	2	V	-07.5%	
Motion -	Child at Risk	RI	l	<u> </u>	-	+1
	Motion - Protective Order	MP	1	A	-	+1
	Remand Visitation	RV	1		400.004	+1
	Capias	CA	0	▼	-100.0%	-1
	Emergency Custody Order	EC	0		-100.0%	-2
	Temporary Detention Order	TD	0	<u> </u>	-100.0%	-5
	Total		1,850		10.4%	+174
	GRAND TOTAL		4,774	▼	-1.2%	-59

^{*} Compared to same time period as previous year

^{**} Case Type Categories are defined in the 2017 Virginia Judicial Workload Assessment

The data reported reflect the case management system. The case types reported may not necessitate judicial involvement.

January 2025 thru April 2025 Dispositions (Compared to January 2024 thru April 2024)

Newport News
District: 7 FIPS: 700

Dispositions by Major Case Category**				
Category	Summary	Change	% Change	Absolute Change
Adult Criminal	1,685	A	-6.1%	-110
Child Dependency	147	A	+4.3%	+6
Child in Need of Services/Supervision	58	▼	-9.4%	-6
Custody and Visitation	1,002	A	+8.8%	+81
Delinquency	354	▼	+13.1%	+41
Juvenile Miscellaneous	31	▼		0
New to Workload Study	128	A	+137.0%	+74
Other	421	A	-36.7%	-244
Protective Orders	225	A	-15.4%	-41
Support	687	A	+25.8%	+141
Traffic	36	▼	-2.7%	-1
GRAND TOTAL	4,774	▼	-1.2%	-59


^{*} Compared to same time period as previous year

^{**} Case Type Categories are defined in the 2017 Virginia Judicial Workload Assessment

Hampton

January 2025 thru April 2025 Dispositions (Compared to January 2024 thru April 2024)

District: 8 FIPS: 650



Dispositions by Division & Code

Division Case Type Description	Code	Summary	Change	% Change	Absolute Change
Show Cause	SC	513	A	+28.9%	+115
Adult Show Cause Misdemeanor	CM	505	_	+20.8%	+87
Other	ОТ	352	▼	-7.4%	-28
Civil Support	VS	300	A	+4.2%	+12
Capias	CA	193	A	+7.2%	+13
Felony	CF	153	A	+28.6%	+34
Family Abuse - Protective Order	FP	129	▼	-9.2%	-13
Remand Support	RS	22	▼	-26.7%	-8
Motion - Protective Order	MP	10	A	+11.1%	+1
Non-Family Abuse Protective Order	AP	9	A	+12.5%	+1
Violation of Protective Order	PV	7	\leftrightarrow		-
Restricted License for Non-Support	SL	4	A	+100.0%	+2
Criminal Support	CS	0	▼	-100.0%	-1
Return of Desposit (Bondsman)	RD	0	▼	-100.0%	-1
Total		2,197	A	10.8%	+214
Juvenile Custody Visitation	CV	828	▼	-23.6%	-256
Misdemeanor	DM	210	A	+28.8%	+47
Felony	DF	101	A	+55.4%	+36
Status	ST	57	▼	+5.6%	+3
Truancy	TR	56	A	+36.6%	+15
Paternity	PT	51	A	+54.5%	+18
Show Cause	SC	32	A	+128.6%	+18
Remand Custody	RC	31	▼	-20.5%	-8
Remand Visitation	RV	31	▼	-24.4%	-10
Traffic	T	29	▼	-6.5%	-2
Permanency Planning	PH	22	▼	-8.3%	-2
Foster Care Review	FC	21	▼	-22.2%	-6
Abuse and Neglect	AN	18	A	+5.9%	+1
Voluntary Continuing Services and Support Ag	reen VA	12	▼	-14.3%	-2
Temporary Detention Order	TD	10	▼	-65.5%	-19
Terminate Parental Rights	TP	10	A	+150.0%	+6
Initial Foster Care	IF	9	A	+28.6%	+2
Non-Family Abuse Protective Order	AP	8	▼	-52.9%	-9
Capias	CA	6	A	+100.0%	+3
Emergency Custody Order	EC	6	▼	-40.0%	-4
Family Abuse - Protective Order	FP	5	A	+25.0%	+1
Civil Violation	CI	4	A	+33.3%	+1
Child In Need of Services	CS	3	A	-	+3
Entrustment	ET	2	▼	-33.3%	-1
Special Immigrant Juvenile Status	SI	2	A	+100.0%	+1
Motion - Protective Order	MP	1	A	-	+1
Other	OT	1	▼	-80.0%	-4
Juvenile Support	JS	0	▼	-100.0%	-1
Mental Commitment	MC	0	▼	-100.0%	-1
Relief of Custody	CR	0	▼	-100.0%	-1
Total		1,566	▼	-9.8%	-170
GRAND TOTAL		3,763	A	1.2%	+44

^{*} Compared to same time period as previous year

^{**} Case Type Categories are defined in the 2017 Virginia Judicial Workload Assessment

January 2025 thru April 2025 Dispositions (Compared to January 2024 thru April 2024)

Hampton District: 8 FIPS: 650


Dispositions by Major Case Category**				
Category	Summary	Change	% Change	Absolute Change
Adult Criminal	1,212	A	+20.4%	+205
Child Dependency	94	A	-3.1%	-3
Child in Need of Services/Supervision	59	A	+43.9%	+18
Custody and Visitation	879	A	-21.3%	-238
Delinquency	349	A	+42.4%	+104
Juvenile Miscellaneous	57	▼	+5.6%	+3
New to Workload Study	6	A	+50.0%	+2
Other	453	▼	-15.5%	-83
Protective Orders	162	A	-10.0%	-18
Support	463	▼	+13.8%	+56
Traffic	29	▼	-6.5%	-2
GRAND TOTAL	3,763	A	1.2%	+44

^{*} Compared to same time period as previous year

^{**} Case Type Categories are defined in the 2017 Virginia Judicial Workload Assessment

January 2025 thru April 2025 Dispositions (Compared to January 2024 thru April 2024)

Charles City
District: 9 FIPS: 036



Dispositions by Division & Code

Division	Case Type Description	Code	Summary	Change	% Change	Absolute Change
Adult	Civil Support	VS	17	A	+88.9%	+8
Adult	Misdemeanor	CM	16	A	+45.5%	+5
	Show Cause	SC	13	A	+62.5%	+5
	Other	OT	10	\leftrightarrow	+66.7%	+4
	Capias	CA	5	▼		-
	Family Abuse - Protective Order	FP	3	\leftrightarrow		_
	Felony	CF	2	▼	-33.3%	-1
	Bond Forfeiture	BF	0	▼	-100.0%	-1
	Motion - Protective Order	MP	0	▼	-100.0%	-1
	Violation of Protective Order	PV	0	▼	-100.0%	-1
	Total		66	A	37.5%	+18
Juvenile	Custody Visitation	CV	28	A	+16.7%	+4
Juvernie	Misdemeanor	DM	3	A	-	+3
	Traffic	T	1	\Leftrightarrow		-
	Abuse and Neglect	AN	0	▼	-100.0%	-4
	Show Cause	SC	0	▼	-100.0%	-2
	Truancy	TR	0	▼	-100.0%	-1
	Total		32		0.0%	0
	GRAND TOTAL		98	A .	22.5%	+18

Dispositions by Major Case Category**

Category	Summary	Change	% Change	Absolute Change
Adult Criminal	28	▼	+12.0%	+3
Child Dependency	0	▼	-100.0%	-4
Child in Need of Services/Supervision	0	▼	-100.0%	-1
Custody and Visitation	28	A	+16.7%	+4
Delinquency	3	A	+50.0%	+1
Other	10	\leftrightarrow	+66.7%	+4
Protective Orders	3	▼	-25.0%	-1
Support	25	A	+92.3%	+12
Traffic	1	\leftrightarrow		0
GRAND TOTAL	98	A	22.5%	+18


^{*} Compared to same time period as previous year

^{**} Case Type Categories are defined in the 2017 Virginia Judicial Workload Assessment

Gloucester

January 2025 thru April 2025 Dispositions (Compared to January 2024 thru April 2024)

District: 9 FIPS: 073



Dispositions by Division & Code

Division	Case Type Description	Code	Summary	Change	% Change	Absolute Change
Adult	Misdemeanor	CM	88	▼	-16.2%	-17
Addit	Other	OT	72	▼	-7.7%	-6
	Show Cause	SC	67	A	+31.4%	+16
	Civil Support	VS	46	▼	-11.5%	-6
	Family Abuse - Protective Order	FP	28	▼	-20.0%	-7
	Felony	CF	18	▼	-5.3%	-1
	Capias	CA	8	▼	-11.1%	-1
	Remand Support	RS	7	A	+40.0%	+2
	Violation of Protective Order	PV	7	▼	-22.2%	-2
	Motion - Protective Order	MP	4	▼	-60.0%	-6
	Restricted License for Non-Support	SL	2	A	-	+2
	Bond Forfeiture	BF	1	A	-	+1
	Non-Family Abuse Protective Order	AP	1	▼	-83.3%	-5
	Total		349	▼	-7.9%	-30
Juvenile	Custody Visitation	CV	216	▼	-3.6%	-8
Javenne	Misdemeanor	DM	21	▼	-50.0%	-21
	Traffic	T	14	\leftrightarrow		-
	Remand Custody	RC	13	A	+44.4%	+4
	Remand Visitation	RV	13	A	+44.4%	+4
	Status	ST	8	▼	-11.1%	-1
	Motion - Protective Order	MP	6	\leftrightarrow		-
	Paternity	PT	6	A	-	+6
	Show Cause	SC	5	A	-	+5
	Non-Family Abuse Protective Order	AP	4	A	+300.0%	+3
	Permanency Planning	PH	4	A	+100.0%	+2
	Child In Need of Services	CS	2	▼	-50.0%	-2
	Foster Care Review	FC	2	▼	-50.0%	-2
	Other	OT	2	▼	-60.0%	-3
	Temporary Detention Order	TD	2	▼	-66.7%	-4
	Truancy	TR	2	A	+100.0%	+1
	Abuse and Neglect	AN	1	▼	-50.0%	-1
	Initial Foster Care	IF	1	▼	-50.0%	-1
	Felony	DF	0	▼	-100.0%	-1
	Voluntary Continuing Services and Suppo	rt Agreen VA	0	▼	-100.0%	-1
	Total		322	▼	-5.8%	-20
	GRAND TOTAL		671	▼	-6.9%	-50

Dispositions by Major Case Category**

Category	Summary	Change	% Change	Absolute Change
Adult Criminal	172	A	-5.0%	-9
Child Dependency	8	▼	-27.3%	-3
Child in Need of Services/Supervision	4	A	-20.0%	-1
Custody and Visitation	222	A	-0.9%	-2
Delinquency	26	A	-39.5%	-17
Juvenile Miscellaneous	8	▼	-11.1%	-1
Other	109	▼	-2.7%	-3

^{*} Compared to same time period as previous year

^{**} Case Type Categories are defined in the 2017 Virginia Judicial Workload Assessment

The data reported reflect the case management system. The case types reported may not necessitate judicial involvement.


January 2025 thru April 2025 Dispositions (Compared to January 2024 thru April 2024)			Gloucester District: 9 FIPS: 073		
Protective Orders	43	A	-25.9%	-15	
Support	65	A	+1.6%	+1	
Traffic	14	\leftrightarrow		0	
GRAND TOTAL	671	▼	-6.9%	-50	

The data reported reflect the case management system. The case types reported may not necessitate judicial involvement.

5/12/2025 1:04:29PM Source: SCV-SQL-Information

January 2025 thru April 2025 Dispositions (Compared to January 2024 thru April 2024)

King & Queen
District: 9 FIPS: 097



Dispositions by Division & Code

Division	Case Type Description	Code	Summary	Change	% Change	Absolute Change
Adult	Misdemeanor	CM	39	A	+290.0%	+29
	Other	OT	10	▼	-44.4%	-8
	Civil Support	VS	9	▼	-35.7%	-5
	Family Abuse - Protective Order	FP	7	▼	-36.4%	-4
	Show Cause	SC	7	▼	-12.5%	-1
	Felony	CF	6	A	+500.0%	+5
	Capias	CA	3	A	+200.0%	+2
	Violation of Protective Order	PV	3	A	-	+3
	Protective Order	PC	1	A	-	+1
	Restricted License for Non-Support	SL	1	A	-	+1
	Motion - Protective Order	MP	0	▼	-100.0%	-1
	Total		86	A	34.4%	+22
Juvenile	Custody Visitation	CV	37	▼	-28.8%	-15
Juvenne	Traffic	T	12	A	+300.0%	+9
	Permanency Planning	PH	9	A	-	+9
	Misdemeanor	DM	8	▼	-11.1%	-1
	Abuse and Neglect	AN	5	A	+25.0%	+1
	Foster Care Review	FC	3	▼	-40.0%	-2
	Remand Custody	RC	2	A	-	+2
	Remand Visitation	RV	2	A	-	+2
	Terminate Parental Rights	TP	2	A	-	+2
(F I 1	Child In Need of Services	CS	1	\Leftrightarrow		-
	Felony	DF	1	▼	-66.7%	-2
	Initial Foster Care	IF	1	A	-	+1
	Non-Family Abuse Protective Order	AP	1	▼	-66.7%	-2
	Paternity	PT	1	\Leftrightarrow		-
	Show Cause	SC	1	A	-	+1
	Truancy	TR	1	A	-	+1
	Other	OT	0	▼	-100.0%	-2
	Total		87	A	4.8%	+4
	GRAND TOTAL		173	A	17.7%	+26

Dispositions by Major Case Category**

Category	Summary	Change	% Change	Absolute Change
Adult Criminal	58	A	+262.5%	+42
Child Dependency	20	A	+122.2%	+11
Child in Need of Services/Supervision	2	A	+100.0%	+1
Custody and Visitation	38	▼	-28.3%	-15
Delinquency	10	A	-16.7%	-2
Other	14	A	-30.0%	-6
Protective Orders	8	▼	-46.7%	-7
Support	11	A	-38.9%	-7
Traffic	12	A	+300.0%	+9
GRAND TOTAL	173	A	17.7%	+26

^{*} Compared to same time period as previous year

^{**} Case Type Categories are defined in the 2017 Virginia Judicial Workload Assessment

The data reported reflect the case management system. The case types reported may not necessitate judicial involvement.


January 2025 thru April 2025 Dispositions (Compared to January 2024 thru April 2024)

King & Queen
District: 9 FIPS: 097

^{*} Compared to same time period as previous year

January 2025 thru April 2025 Dispositions (Compared to January 2024 thru April 2024)

King William
District: 9 FIPS: 101



Dispositions by Division & Code

Division	Case Type Description	Code	Summary	Change	% Change	Absolute Change
Adult	Civil Support	VS	39	▼	-2.5%	-1
Aduit	Misdemeanor	CM	38	▼	-43.3%	-29
	Other	ОТ	37	▼	-36.2%	-21
	Show Cause	SC	30	A	+7.1%	+2
	Family Abuse - Protective Order	FP	21	▼	-16.0%	-4
	Felony	CF	13	▼	-31.6%	-6
	Capias	CA	10	A	+150.0%	+6
	Non-Family Abuse Protective Order	AP	1	\Leftrightarrow		-
	Criminal Support	CS	0	▼	-100.0%	-2
	Motion - Protective Order	MP	0	▼	-100.0%	-3
	Remand Support	RS	0	▼	-100.0%	-4
	Violation of Protective Order	PV	0		-100.0%	-4
	Total		189	▼	-25.9%	-66
Juvenile	Custody Visitation	CV	89	▼	-14.4%	-15
Juvernie	Misdemeanor	DM	13	▼	-53.6%	-15
	Traffic	Т	7	▼	-41.7%	-5
	Felony	DF	5	A	+25.0%	+1
	Foster Care Review	FC	3	▼	-25.0%	-1
	Abuse and Neglect	AN	2	A	+100.0%	+1
	Special Immigrant Juvenile Status	SI	2	A	-	+2
	Truancy	TR	2	▼	-71.4%	-5
	Child In Need of Services	CS	1	▼	-50.0%	-1
	Non-Family Abuse Protective Order	AP	1	▼	-50.0%	-1
	Paternity	PT	1	▼	-80.0%	-4
	Status	ST	1	A	-	+1
	Temporary Detention Order	TD	1	A	-	+1
	Emergency Custody Order	EC	0	▼	-100.0%	-1
	Other	OT	0	▼	-100.0%	-1
	Remand Custody	RC	0	▼	-100.0%	-5
	Remand Visitation	RV	0	▼	-100.0%	-5
	Terminate Parental Rights	TP	0	▼	-100.0%	-6
	Total		128	▼	-31.6%	-59
	GRAND TOTAL		317	▼	-28.3%	-125

Category	Summary	Change	% Change	Absolute Change
Adult Criminal	74	▼	-35.1%	-40
Child Dependency	5	▼	-54.5%	-6
Child in Need of Services/Supervision	3	▼	-66.7%	-6
Custody and Visitation	90	▼	-17.4%	-19
Delinquency	18	▼	-43.8%	-14
Juvenile Miscellaneous	1	A	-	+1
New to Workload Study	2	A	-	+2
Other	38	A	-48.6%	-36
Protective Orders	23	▼	-25.8%	-8
Support	56	A	+12.0%	+6

^{*} Compared to same time period as previous year

^{**} Case Type Categories are defined in the 2017 Virginia Judicial Workload Assessment

The data reported reflect the case management system. The case types reported may not necessitate judicial involvement.

January 2025 thru April 2025 Dispositions (Compared to January 2024 thru April 2024)

King WilliamDistrict: 9 FIPS: 101

 Traffic
 7
 ▼
 -41.7%
 -5

 GRAND TOTAL
 317
 ▼
 -28.3%
 -125

^{*} Compared to same time period as previous year

^{**} Case Type Categories are defined in the 2017 Virginia Judicial Workload Assessment

Mathews

January 2025 thru April 2025 Dispositions (Compared to January 2024 thru April 2024)

District: 9 FIPS: 115



Dispositions by Division & Code

Division	Case Type Description	Code	Summary	Change	% Change	Absolute Change
Adult	Misdemeanor	CM	25	A	+127.3%	+14
Aduit	Show Cause	SC	17	A	+70.0%	+7
	Civil Support	VS	15	A	+36.4%	+4
	Other	ОТ	10	\Leftrightarrow		-
	Felony	CF	6	A	+500.0%	+5
	Family Abuse - Protective Order	FP	4	▼	-20.0%	-1
	Capias	CA	3	A	+50.0%	+1
	Motion - Protective Order	MP	3	A	+200.0%	+2
	Restricted License for Non-Support	SL	0	▼	-100.0%	-1
	Total		83	A	59.6%	+31
Juvenile	Custody Visitation	CV	35	▼	-43.5%	-27
Juvenne	Misdemeanor	DM	5	▼	-37.5%	-3
	Traffic	Т	4	▼	-55.6%	-5
	Foster Care Review	FC	2	A	+100.0%	+1
	Felony	DF	1	▼	-66.7%	-2
	Initial Foster Care	IF	1	\Leftrightarrow		-
	Permanency Planning	PH	1	▼	-66.7%	-2
	Show Cause	SC	1	▼	-50.0%	-1
	Status	ST	1	▼	-83.3%	-5
	Abuse and Neglect	AN	0	▼	-100.0%	-6
	Other	ОТ	0	▼	-100.0%	-1
	Paternity	PT	0	▼	-100.0%	-1
	Truancy	TR	0	▼	-100.0%	-2
	Total		51		-51.4%	-54
	GRAND TOTAL		134	▼	-14.6%	-23

Summary	Change	% Change	Absolute Change
47	A	+113.6%	+25
4	▼	-63.6%	-7
0	▼	-100.0%	-2
35	▼	-44.4%	-28
7	▼	-46.2%	-6
1	▼	-83.3%	-5
10	▼	-9.1%	-1
7	A	+16.7%	+1
19	A	+35.7%	+5
4	▼	-55.6%	-5
134	▼	-14.6%	-23
	47 4 0 35 7 1 10 7 19	47 4 0 √ 0 35 7 1 10 7 19 4 ✓	47 ▲ +113.6% 4 ▼ -63.6% 0 ▼ -100.0% 35 ▼ -44.4% 7 ▼ -46.2% 1 ▼ -83.3% 10 ▼ -9.1% 7 ▲ +16.7% 19 ▲ +35.7% 4 ▼ -55.6%

^{*} Compared to same time period as previous year


^{**} Case Type Categories are defined in the 2017 Virginia Judicial Workload Assessment

The data reported reflect the case management system. The case types reported may not necessitate judicial involvement.

Middlesex

January 2025 thru April 2025 Dispositions (Compared to January 2024 thru April 2024)

District: 9 FIPS: 119



Dispositions by Division & Code

Division	Case Type Description	Code	Summary	Change	% Change	Absolute Change
Adult	Misdemeanor	CM	26	A	+52.9%	+9
Addit	Show Cause	SC	23	A	-4.2%	-1
	Civil Support	VS	22	A	+57.1%	+8
	Other	OT	15	▼	-34.8%	-8
	Capias	CA	9	A	+50.0%	+3
	Family Abuse - Protective Order	FP	9	▼	-10.0%	-1
	Motion - Protective Order	MP	5	A	+400.0%	+4
	Felony	CF	4	▼	-50.0%	-4
	Violation of Protective Order	PV	3	A	+200.0%	+2
	Remand Support	RS	2	A	+100.0%	+1
	Total		118	A	12.4%	+13
Juvenile	Custody Visitation	CV	77	A	+54.0%	+27
Juvernie	Felony	DF	25	A	+733.3%	+22
	Traffic	Т	12	A	+500.0%	+10
	Status	ST	7	A	+40.0%	+2
	Motion - Protective Order	MP	5	A	+400.0%	+4
	Remand Custody	RC	5	A	+400.0%	+4
	Misdemeanor	DM	4	▼	-60.0%	-6
	Remand Visitation	RV	2	\leftrightarrow		-
	Other	OT	1	A	-	+1
	Paternity	PT	1	▼	-50.0%	-1
	Show Cause	SC	1	▼	-50.0%	-1
	Truancy	TR	1	A	-	+1
	Civil Violation	CI	0	▼	-100.0%	-1
	Foster Care Review	FC	0	▼	-100.0%	-4
	Initial Foster Care	IF	0	▼	-100.0%	-4
	Temporary Detention Order	TD	0	▼	-100.0%	-1
	Total		141	A	60.2%	+53
	GRAND TOTAL		259	A	34.2%	+66

Dispositions by Major Case Category**

Category	Summary	Change	% Change	Absolute Change
Adult Criminal	55	A	+10.0%	+5
Child Dependency	0	▼	-100.0%	-8
Child in Need of Services/Supervision	1	A	-	+1
Custody and Visitation	78	A	+50.0%	+26
Delinquency	30	A	+100.0%	+15
Juvenile Miscellaneous	7	A	+40.0%	+2
New to Workload Study	0	▼	-100.0%	-1
Other	25	A	-10.7%	-3
Protective Orders	19	A	+58.3%	+7
Support	32	A	+60.0%	+12
Traffic	12	A	+500.0%	+10
GRAND TOTAL	259	A	34.2%	+66

^{*} Compared to same time period as previous year

^{**} Case Type Categories are defined in the 2017 Virginia Judicial Workload Assessment

January 2025 thru April 2025 Dispositions (Compared to January 2024 thru April 2024)

The data reported reflect the case management system. The case types reported may not necessitate judicial involvement.

5/12/2025 1:04:29PM Source: SCV-SQL-Information

New Kent

January 2025 thru April 2025 Dispositions (Compared to January 2024 thru April 2024)

District: 9 FIPS: 127



Dispositions by Division & Code

Division	Case Type Description	Code	Summary	Change	% Change	Absolute Change
Adult	Show Cause	SC	39	A	+25.8%	+8
Aduit	Misdemeanor	CM	34		+3.0%	+1
	Other	ОТ	32		+68.4%	+13
	Family Abuse - Protective Order	FP	24	A	+60.0%	+9
	Civil Support	VS	19	▼	-58.7%	-27
	Felony	CF	11	▼	-21.4%	-3
	Capias	CA	8	A	+700.0%	+7
	Motion - Protective Order	MP	3	A	+200.0%	+2
	Non-Family Abuse Protective Order	AP	2	A	+100.0%	+1
	Criminal Support	CS	1	A	-	+1
	Remand Support	RS	1	▼	-50.0%	-1
	Violation of Protective Order	PV	0		-100.0%	-2
	Total		174	A	5.5%	+9
Juvenile	Custody Visitation	CV	92	▼	-28.7%	-37
Juvernie	Misdemeanor	DM	22	A	+10.0%	+2
	Felony	DF	9	A	+28.6%	+2
	Abuse and Neglect	AN	3	A	+50.0%	+1
	Initial Foster Care	IF	3	A	-	+3
	Permanency Planning	PH	3	A	+200.0%	+2
	Remand Custody	RC	3	A	-	+3
	Child In Need of Services	CS	2	A	+100.0%	+1
	Remand Visitation	RV	2	A	-	+2
	Status	ST	2		-	+2
	Terminate Parental Rights	TP	2		-	+2
	Traffic	T	2	▼	-85.7%	-12
	Non-Family Abuse Protective Order	AP	1	▼	-66.7%	-2
	Other	OT	1		-	+1
	Paternity	PT	0	▼	-100.0%	-7
	Relief of Custody	CR	0	▼	-100.0%	-2
	Show Cause	SC	0	▼	-100.0%	-1
	Temporary Detention Order	TD	0		-100.0%	-1
	Total		147	▼	-21.8%	-41
	GRAND TOTAL		321	▼	-9.1%	-32

Category	Summary	Change	% Change	Absolute Change
Adult Criminal	63	A	+6.8%	+4
Child Dependency	11	A	+120.0%	+6
Child in Need of Services/Supervision	2	A	+100.0%	+1
Custody and Visitation	92	▼	-32.4%	-44
Delinquency	31	▼	+10.7%	+3
Juvenile Miscellaneous	2	A	-	+2
Other	39	A	+77.3%	+17
Protective Orders	30	A	+50.0%	+10
Support	49	A	-27.9%	-19
Traffic	2	V	-85 7%	-12

^{*} Compared to same time period as previous year

^{**} Case Type Categories are defined in the 2017 Virginia Judicial Workload Assessment

The data reported reflect the case management system. The case types reported may not necessitate judicial involvement.


January 2025 thru April 2025 Dispositions (Compared to January 2024 thru April 2024)

New KentDistrict: 9 FIPS: 127

GRAND TOTAL 321 ▼ -9.1% -32

January 2025 thru April 2025 Dispositions (Compared to January 2024 thru April 2024)

Williamsburg
District: 9 FIPS: 830



Dispositions by Division & Code

Division	Case Type Description	Code	Summary	Change	% Change	Absolute Change
۸ ماسانه	Misdemeanor	СМ	170	▼	-15.8%	-32
Adult	Other	ОТ	166	A	+30.7%	+39
	Show Cause	SC	151	A	+11.9%	+16
	Capias	CA	79	A	+33.9%	+20
	Felony	CF	71	▼	-34.3%	-37
	Civil Support	VS	68	▼	-16.0%	-13
	Family Abuse - Protective Order	FP	37	A	+5.7%	+2
	Remand Support	RS	33	A	+94.1%	+16
	Motion - Protective Order	MP	11	A	+22.2%	+2
	Bond Forfeiture	BF	4	A	_	+4
	Restricted License for Non-Support	SL	2	A	-	+2
	Non-Family Abuse Protective Order	AP	1	▼	-50.0%	-1
	Violation of Protective Order	PV	1	▼	-88.9%	-8
	Total	-	794	A	1.3%	+10
Juvenile	Custody Visitation	CV	272	▼	-6.5%	-19
Juvernie	Misdemeanor	DM	64	▼	-9.9%	-7
	Remand Custody	RC	50	A	+61.3%	+19
	Remand Visitation	RV	50	A	+61.3%	+19
	Truancy	TR	34	A	+100.0%	+17
	Show Cause	SC	32	A	+33.3%	+8
	Felony	DF	19	A	+35.7%	+5
	Traffic	Т	18	A	+125.0%	+10
	Status	ST	17	A	+13.3%	+2
	Foster Care Review	FC	15	A	+150.0%	+9
	Abuse and Neglect	AN	10	A	-	+10
	Special Immigrant Juvenile Status	SI	8	▼	-11.1%	-1
	Capias	CA	6	A	-	+6
	Initial Foster Care	IF	4	A	-	+4
	Temporary Detention Order	TD	4	▼	-33.3%	-2
	Civil Violation	CI	3	A	+200.0%	+2
	Entrustment	ET	3	A	-	+3
	Motion - Protective Order	MP	3	▼	-40.0%	-2
	Family Abuse - Protective Order	FP	1	\leftrightarrow		-
	Paternity	PT	1	▼	-85.7%	-6
	Permanency Planning	PH	1	▼	-93.8%	-15
	Emergency Custody Order	EC	0	▼	-100.0%	-2
	Non-Family Abuse Protective Order	AP	0	▼	-100.0%	-7
	Other	ОТ	0	▼	-100.0%	-5
	Terminate Parental Rights	TP	0	▼	-100.0%	-19
	Violation of Protective Order	PV	0	▼	-100.0%	-1
	Voluntary Continuing Services and Support	t Agreen VA	0	▼	-100.0%	-1
	Total		615	A	4.6%	+27
	GRAND TOTAL		1,409	A	2.7%	+37

^{*} Compared to same time period as previous year

^{**} Case Type Categories are defined in the 2017 Virginia Judicial Workload Assessment

January 2025 thru April 2025 Dispositions (Compared to January 2024 thru April 2024)

Williamsburg
District: 9 FIPS: 830

Dispositions by Major Case Category**				
Category	Summary	Change	% Change	Absolute Change
Adult Criminal	432	A	-11.7%	-57
Child Dependency	33	A	-21.4%	-9
Child in Need of Services/Supervision	34	A	+100.0%	+17
Custody and Visitation	273	▼	-8.4%	-25
Delinquency	121	A	+10.0%	+11
Juvenile Miscellaneous	17	A	+13.3%	+2
New to Workload Study	11	A	+10.0%	+1
Other	303	A	+38.4%	+84
Protective Orders	53	▼	-10.2%	-6
Support	114	A	+8.6%	+9
Traffic	18	A	+125.0%	+10
GRAND TOTAL	1,409	A	2.7%	+37

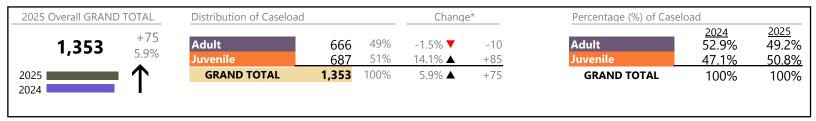
^{*} Compared to same time period as previous year

^{**} Case Type Categories are defined in the 2017 Virginia Judicial Workload Assessment

January 2025 thru April 2025 Dispositions (Compared to January 2024 thru April 2024)

York

District: 9 FIPS: 199



Dispositions by Division & Code

Division	Case Type Description	Code	Summary	Change	% Change	Absolute Change
Adult	Misdemeanor	CM	181	•	+23.1%	+34
Adult	Other	ОТ	104		+25.3%	+21
	Civil Support	VS	99			-24
	Show Cause	SC	92		-38.7%	-58
	Felony	CF	59		+7.3%	+4
	Family Abuse - Protective Order	FP	48			+1
	Capias	CA	33		-2.9%	-1
	Remand Support	RS	31		+93.8%	+15
	Motion - Protective Order	MP	15	A	+25.0%	+3
	Non-Family Abuse Protective Order	AP	3	▼	-62.5%	-5
	Restricted License for Non-Support	SL	1			-
	Total		666			-10
Juvenile	Custody Visitation	CV	357		0.070	-3
Javenne	Misdemeanor	DM	82		+1.2%	+1
	Traffic	Т	54		+170.0%	+34
	Remand Custody	RC	47		+161.1%	+29
	Remand Visitation	RV	44			+26
	Felony	DF	42		+75.0%	+18
	Show Cause	SC	10		+100.0%	+5
	Permanency Planning	PH	8		+60.0%	+3
	Abuse and Neglect	AN	7			-9
	Family Abuse - Protective Order	FP	4		+300.0%	+3
	Mental Commitment	MC	4		-	+4
	Child at Risk	RI	3	A	+200.0%	+2
	Civil Violation	CI	3		- 62.50/	+3
	Non-Family Abuse Protective Order	AP	3		-62.5%	-5
	Paternity	PT	3		-25.0% +50.0%	-1
	Status	ST	3			+1
	Foster Care Review	FC	2	Y	-66.7%	-4
	Motion - Protective Order Other	MP OT	2		-80.0%	+2 -8
	Special Immigrant Juvenile Status	SI	2		-00.0%	-o +2
	Truancy	TR	2		-75.0%	-6
	Capias	CA	1			-0
	Child In Need of Services	CS	1	\leftrightarrow		
	Voluntary Continuing Services and Support Agreen		1	\Leftrightarrow		_
	Emergency Custody Order	EC	C		-100.0%	-2
	Initial Foster Care	IF			-100.0%	-3
	Qualified Residential Treatment	QR	C			-1
	Temporary Detention Order	TD	C			-2
	Terminate Parental Rights	TP	C			-4
	Total		687	-	14.1%	+85
	GRAND TOTAL		1,353	A	5.9%	+75

^{*} Compared to same time period as previous year

^{**} Case Type Categories are defined in the 2017 Virginia Judicial Workload Assessment

January 2025 thru April 2025 Dispositions (Compared to January 2024 thru April 2024)

York District: 9 FIPS: 199

Dispositions by Major Case Category**				
Category	Summary	Change	% Change	Absolute Change
Adult Criminal	324	•	-2.4%	-8
Child Dependency	21	▼	-43.2%	-16
Child in Need of Services/Supervision	4	A	-55.6%	-5
Custody and Visitation	360	▼	-1.1%	-4
Delinquency	134	A	+20.7%	+23
Juvenile Miscellaneous	3	A	+50.0%	+1
New to Workload Study	5	A	-	+5
Other	232	A	+55.7%	+83
Protective Orders	75	A	-1.3%	-1
Support	141	A	-20.8%	-37
Traffic	54	A	+170.0%	+34
GRAND TOTAL	1,353		5.9%	+75

^{*} Compared to same time period as previous year

^{**} Case Type Categories are defined in the 2017 Virginia Judicial Workload Assessment

AppomattoxDistrict: 10 FIPS: 011

January 2025 thru April 2025 Dispositions (Compared to January 2024 thru April 2024)

2025 Overall GRAND TOTAL Distribution of Caseload Change* Percentage (%) of Caseload <u>2024</u> 44.7% 2025 52% Adult Adult 52.3% 191 -5.9% **▼** -12 -19.6% Juvenile 48% -30.7% **▼** -77 55.3% 174 Juvenile 47.7% **GRAND TOTAL GRAND TOTAL** 2025 365 100% -19.6% **T** -89 100% 100% 2024

Dispositions by Division & Code

Division	Case Type Description	Code	Summary	Change	% Change	Absolute Change
Adult	Other	ОТ	41	▼	+36.7%	+11
Adult	Show Cause	SC	41	A	+41.4%	+12
	Misdemeanor	CM	40	▼	-23.1%	-12
	Civil Support	VS	27	▼	-30.8%	-12
	Family Abuse - Protective Order	FP	17	\leftrightarrow		-
	Capias	CA	11	▼	-8.3%	-1
	Felony	CF	8	▼	-42.9%	-6
	Non-Family Abuse Protective Order	AP	3	A	+200.0%	+2
	Violation of Protective Order	PV	2	A	+100.0%	+1
	Motion - Protective Order	MP	1	▼	-85.7%	-6
	Remand Support	RS	0	▼	-100.0%	-1
	Total		191	▼	-5.9%	-12
Juvenile	Custody Visitation	CV	101	▼	-28.4%	-40
Javenne	Traffic	Т	17	A	+88.9%	+8
	Truancy	TR	13	▼	-23.5%	-4
	Misdemeanor	DM	10	▼	-65.5%	-19
	Abuse and Neglect	AN	4	A	+300.0%	+3
	Foster Care Review	FC	4	▼	-20.0%	-1
	Status	ST	4	▼	-66.7%	-8
	Paternity	PT	3	A	+50.0%	+1
	Permanency Planning	PH	3	▼	-25.0%	-1
	Relief of Custody	CR	3	\leftrightarrow		-
	Non-Family Abuse Protective Order	AP	2	▼	-66.7%	-4
	Remand Custody	RC	2	▼	-50.0%	-2
	Remand Visitation	RV	2	▼	-50.0%	-2
	Voluntary Continuing Services and Support	rt Agreen VA	2	A	-	+2
	Child In Need of Services	CS	1	▼	-50.0%	-1
	Entrustment	ET	1	A	-	+1
	Initial Foster Care	IF	1	▼	-50.0%	-1
	Temporary Detention Order	TD	1	\Leftrightarrow		-
	Felony	DF	0	▼	-100.0%	-5
	Other	ОТ	0	▼	-100.0%	-1
	Terminate Parental Rights	TP	0	▼	-100.0%	-3
			474		-30.7%	-77
	Total		174	•	-30.7%	-//

Dispositions by Major Case Category**

Category	Summary	Change	% Change	Absolute Change
Adult Criminal	83	A	-17.0%	-17
Child Dependency	18			0
Child in Need of Services/Supervision	14	▼	-26.3%	-5
Custody and Visitation	104	A	-27.3%	-39
Delinquency	10	▼	-70.6%	-24
Juvenile Miscellaneous	4	▼	-66.7%	-8
Other	46	▼	+12.2%	+5
Protective Orders	23	A	-25.8%	-8

^{*} Compared to same time period as previous year

5/12/2025 1:04:29PM

^{**} Case Type Categories are defined in the 2017 Virginia Judicial Workload Assessment

The data reported reflect the case management system. The case types reported may not necessitate judicial involvement.

January 2025 thru April 2025 Dispositions (Compared to January 2024 thru April 2024)

AppomattoxDistrict: 10 FIPS: 011

Support	46	A	-2.1%	-1
Traffic	17		+88.9%	+8
GRAND TOTAL	365	▼	-19.6%	-89


^{*} Compared to same time period as previous year

^{**} Case Type Categories are defined in the 2017 Virginia Judicial Workload Assessment

Buckingham

January 2025 thru April 2025 Dispositions (Compared to January 2024 thru April 2024)

District: 10 FIPS: 029



Dispositions by Division & Code

Division	Case Type Description	Code	Summary	Change	% Change	Absolute Change
Adult	Show Cause	SC	48	A	+92.0%	+23
Aduit	Civil Support	VS	27	A	+3.8%	+1
	Other	OT	24	▼	-38.5%	-15
	Misdemeanor	CM	23	▼	-25.8%	-8
	Family Abuse - Protective Order	FP	15	▼	-11.8%	-2
	Capias	CA	7	A	+133.3%	+4
	Felony	CF	3	▼	-72.7%	-8
	Motion - Protective Order	MP	3	A	+50.0%	+1
	Non-Family Abuse Protective Order	AP	1	▼	-66.7%	-2
	Total		151	▼	-3.8%	-6
Juvenile	Custody Visitation	CV	88	A	+1.1%	+1
Juvenne	Misdemeanor	DM	10	A	+11.1%	+1
	Truancy	TR	7	A	+250.0%	+5
	Traffic	T	5	▼	-66.7%	-10
	Permanency Planning	PH	4	A	-	+4
	Abuse and Neglect	AN	3	▼	-25.0%	-1
	Temporary Detention Order	TD	2	\Leftrightarrow		-
	Felony	DF	1	▼	-50.0%	-1
	Foster Care Review	FC	1	▼	-50.0%	-1
	Initial Foster Care	IF	1	▼	-83.3%	-5
	Paternity	PT	1	A	-	+1
	Child In Need of Services	CS	0	▼	-100.0%	-1
	Other	OT	0	▼	-100.0%	-1
	Show Cause	SC	0	▼	-100.0%	-2
	Total		123	▼	-7.5%	-10
	GRAND TOTAL		274	▼	-5.5%	-16

Dispositions by Major Case Category**

Category	Summary	Change	% Change	Absolute Change
Adult Criminal	55	A	-1.8%	-1
Child Dependency	9	A	-25.0%	-3
Child in Need of Services/Supervision	7	A	+40.0%	+2
Custody and Visitation	89	A	+2.3%	+2
Delinquency	11	▼		0
Other	26	▼	-38.1%	-16
Protective Orders	19	▼	-13.6%	-3
Support	53	A	+32.5%	+13
Traffic	5	▼	-66.7%	-10
GRAND TOTAL	274	▼	-5.5%	-16

5/12/2025 1:04:29PM

^{*} Compared to same time period as previous year


^{**} Case Type Categories are defined in the 2017 Virginia Judicial Workload Assessment

The data reported reflect the case management system. The case types reported may not necessitate judicial involvement.

Charlotte

January 2025 thru April 2025 Dispositions (Compared to January 2024 thru April 2024)

District: 10 FIPS: 037



Dispositions by Division & Code

Division	Case Type Description	Code	Summary	Change	% Change	Absolute Change
Adult	Show Cause	SC	25	A	+177.8%	+16
Aduit	Other	ОТ	24	\leftrightarrow		-
	Civil Support	VS	23	A	+21.1%	+4
	Misdemeanor	CM	22	A	+69.2%	+9
	Family Abuse - Protective Order	FP	16	A	+33.3%	+4
	Felony	CF	7	A	+75.0%	+3
	Capias	CA	3	A	+200.0%	+2
	Motion - Protective Order	MP	1	▼	-80.0%	-4
	Violation of Protective Order	PV	1	A	-	+1
	Non-Family Abuse Protective Order	AP	0	▼	-100.0%	-2
	Violation Family Abuse Protective Order	PS	0	▼	-100.0%	-1
	Total		122	A	35.6%	+32
Juvenile	Custody Visitation	CV	41	▼	-30.5%	-18
Juvernie	Felony	DF	24	A	+700.0%	+21
	Paternity	PT	6	A	+200.0%	+4
	Foster Care Review	FC	5	A	+400.0%	+4
	Remand Custody	RC	5	A	-	+5
	Abuse and Neglect	AN	4	A	-	+4
	Traffic	Т	4	\leftrightarrow		-
	Initial Foster Care	IF	3	A	-	+3
	Misdemeanor	DM	3	▼	-50.0%	-3
	Other	OT	3	\leftrightarrow		-
	Temporary Detention Order	TD	2	\leftrightarrow		-
	Child In Need of Services	CS	1	\leftrightarrow		-
	Voluntary Continuing Services and Suppor	t Agreen VA	1	A	-	+1
	Emergency Custody Order	EC	0	▼	-100.0%	-1
	Non-Family Abuse Protective Order	AP	0	▼	-100.0%	-3
	Permanency Planning	PH	0	▼	-100.0%	-1
	Relief of Custody	CR	0	▼	-100.0%	-4
	Status	ST	0	▼	-100.0%	-2
	Truancy	TR	0	▼	-100.0%	-3
	Total		102	A	7.4%	+7
	GRAND TOTAL		224	A	21.1%	+39

Category	Summary	Change	% Change	Absolute Change
Adult Criminal	42	A	+55.6%	+15
Child Dependency	13	A	+116.7%	+7
Child in Need of Services/Supervision	1	▼	-75.0%	-3
Custody and Visitation	47	A	-23.0%	-14
Delinquency	27	A	+200.0%	+18
Juvenile Miscellaneous	0	▼	-100.0%	-2
Other	34	A	+13.3%	+4
Protective Orders	17	▼	-22.7%	-5
Support	39	A	+95.0%	+19
Traffic	4	\leftrightarrow		0

^{*} Compared to same time period as previous year

^{**} Case Type Categories are defined in the 2017 Virginia Judicial Workload Assessment

The data reported reflect the case management system. The case types reported may not necessitate judicial involvement.

January 2025 thru April 2025 Dispositions (Compared to January 2024 thru April 2024)

Charlotte
District: 10 FIPS: 037

GRAND TOTAL 224 ▲ 21.1% +39

January 2025 thru April 2025 Dispositions (Compared to January 2024 thru April 2024)

CumberlandDistrict: 10 FIPS: 049

2025 Overall GRAND TOTAL Distribution of Caseload Change* Percentage (%) of Caseload 2024 48.7% 2025 +28 Adult 41% Adult 178 73 0.0% 41.0% 18.7% Juvenile 105 59% 36.4% ▲ +28 51.3% 59.0% Juvenile **GRAND TOTAL GRAND TOTAL** 2025 178 100% 18.7% ▲ +28 100% 100% 2024

Dispositions by Division & Code

Division	Case Type Description	Code	Summary	Change	% Change	Absolute Change
Adult	Civil Support	VS	21	A	+16.7%	+3
Addit	Show Cause	SC	17	A	+13.3%	+2
	Other	OT	12	A	+20.0%	+2
	Family Abuse - Protective Order	FP	9	\Leftrightarrow		-
	Misdemeanor	CM	8	\leftrightarrow		-
	Capias	CA	6	▼	-14.3%	-1
	Felony	CF	0	▼	-100.0%	-2
	Motion - Protective Order	MP	0	▼	-100.0%	-2
	Non-Family Abuse Protective Order	AP	0	▼	-100.0%	-1
	Violation of Protective Order	PV	0	▼	-100.0%	-1
	Total		73		0.0%	0
Juvenile	Custody Visitation	CV	67	A	+26.4%	+14
Juvenne	Misdemeanor	DM	12	A	+140.0%	+7
	Abuse and Neglect	AN	6	A	+500.0%	+5
	Traffic	T	6	A	+100.0%	+3
	Motion - Protective Order	MP	5	▼	-16.7%	-1
	Paternity	PT	3	A	+200.0%	+2
	Felony	DF	2	A	+100.0%	+1
	Child In Need of Services	CS	1	\leftrightarrow		-
	Non-Family Abuse Protective Order	AP	1	A	-	+1
	Show Cause	SC	1	A	-	+1
	Truancy	TR	1	▼	-66.7%	-2
	Family Abuse - Protective Order	FP	0	▼	-100.0%	-2
	Relief of Custody	CR	0	▼	-100.0%	-1
	Total		105	A	36.4%	+28
	GRAND TOTAL		178	A	18.7%	+28

Dispositions by Major Case Category**

Summary	Change	% Change	Absolute Change
28	▼	-3.4%	-1
6	A	+200.0%	+4
2	▼	-50.0%	-2
70	A	+29.6%	+16
15	A	+150.0%	+9
12	A	+20.0%	+2
15	A	-25.0%	-5
24	▼	+9.1%	+2
6	A	+100.0%	+3
178	A	18.7%	+28
	28 6 2 70 15 12 15 24 6	28	28

^{*} Compared to same time period as previous year

^{**} Case Type Categories are defined in the 2017 Virginia Judicial Workload Assessment

January 2025 thru April 2025 Dispositions (Compared to January 2024 thru April 2024)

Halifax District: 10 FIPS: 083

2025 Overall GRAND TOTAL Distribution of Caseload Change* Percentage (%) of Caseload 2025 <u>2024</u> +155Adult Adult 61% 27.1% ▲ 784 478 +10259.8% 61.0% 24.6% Juvenile 39% 20.9% +53 40.2% 39.0% 306 Juvenile **GRAND TOTAL GRAND TOTAL** 2025 | 784 100% 24.6% +155100% 100% 2024

Dispositions by Division & Code

Division	Case Type Description	Code	Summary	Change	% Change	Absolute Change
Adult	Show Cause	SC	132	A	+106.3%	+68
Addit	Misdemeanor	CM	109	▼	-1.8%	-2
	Civil Support	VS	76	▼	-7.3%	-6
	Other	OT	70	A	+12.9%	+8
	Family Abuse - Protective Order	FP	34	A	+36.0%	+9
	Felony	CF	26	A	+62.5%	+10
	Capias	CA	19	A	+72.7%	+8
	Violation of Protective Order	PV	4	A	+300.0%	+3
	Non-Family Abuse Protective Order	AP	3	A	+200.0%	+2
	Violation Family Abuse Protective Order	PS	2	A	+100.0%	+1
	Motion - Protective Order	MP	1	\leftrightarrow		-
	Remand Support	RS	1	A	-	+1
	Restricted License for Non-Support	SL	1	\leftrightarrow		-
	Total		478	A	27.1%	+102
Juvenile	Custody Visitation	CV	176	A	+12.8%	+20
Javenne	Misdemeanor	DM	49	A	+53.1%	+17
	Traffic	T	19	A	+26.7%	+4
	Felony	DF	18	A	+38.5%	+5
	Paternity	PT	11	A	+37.5%	+3
	Truancy	TR	7	A	+600.0%	+6
	Foster Care Review	FC	5	A	+400.0%	+4
	Temporary Detention Order	TD	4	A	+100.0%	+2
	Relief of Custody	CR	3	A	+200.0%	+2
	Status	ST	3	A	-	+3
	Abuse and Neglect	AN	2	A	+100.0%	+1
	Child In Need of Services	CS	2	A	-	+2
	Non-Family Abuse Protective Order	AP	2	▼	-33.3%	-1
	Civil Violation	CI	1	\Leftrightarrow		-
	Emergency Custody Order	EC	1	▼	-75.0%	-3
	Mental Commitment	MC	1	A	-	+1
	Motion - Protective Order	MP	1	▼	-83.3%	-5
	Voluntary Continuing Services and Support A	Agreen VA	1	▼	-66.7%	-2
	Initial Foster Care	IF	0	▼	-100.0%	-1
	Permanency Planning	PH	0	▼	-100.0%	-4
	Qualified Residential Treatment	QR	0	▼	-100.0%	-1
	Total		306	A	20.9%	+53
	GRAND TOTAL		784	A	24.6%	+155

Dispositions by Major Case Category**

Category	Summary	Change	% Change	Absolute Change
Adult Criminal	214	A	+16.3%	+30
Child Dependency	11	A	-8.3%	-1
Child in Need of Services/Supervision	9	A	+800.0%	+8
Custody and Visitation	187	A	+14.0%	+23
Delinquency	67	A	+48.9%	+22
Juvenile Miscellaneous	3	A	-	+3

^{*} Compared to same time period as previous year

^{**} Case Type Categories are defined in the 2017 Virginia Judicial Workload Assessment

The data reported reflect the case management system. The case types reported may not necessitate judicial involvement.

January 2025 thru April 2025 Dispositions (Compared to January 2024 thru April 2024)

Halifax
District: 10 FIPS: 083


GRAND TOTAL	784	A	24.6%	+155
Traffic	19	A	+26.7%	+4
Support	155	A	+50.5%	+52
Protective Orders	41	A	+13.9%	+5
Other	77	A	+13.2%	+9
New to Workload Study	1	\Leftrightarrow		0

* Compared to same time period as previous year

** Case Type Categories are defined in the 2017 Virginia Judicial Workload Assessment

January 2025 thru April 2025 Dispositions (Compared to January 2024 thru April 2024)

Lunenburg District: 10 FIPS: 111



Dispositions by Division & Code

Division	Case Type Description	Code	Summary	Change	% Change	Absolute Change
	Show Cause	SC	30	A	+57.9%	+11
Adult	Misdemeanor	CM	21	<u>_</u>	-34.4%	-11
	Civil Support	VS	15	V	-25.0%	-5
	Other	ОТ	13	A	-27.8%	-5
	Family Abuse - Protective Order	FP	8	▼	-46.7%	-7
	Felony	CF	4	\leftrightarrow		-
	Violation of Protective Order	PV	3	A	+50.0%	+1
	Capias	CA	2	▼	-33.3%	-1
	Motion - Protective Order	MP	2	\leftrightarrow		-
	Protective Order	PC	_ 1	A	_	+1
	Non-Family Abuse Protective Order	AP	0	▼	-100.0%	-1
	Total		99	▼	-14.7%	-17
Juvenile	Misdemeanor	DM	44	A	+63.0%	+17
Juvernie	Custody Visitation	CV	43	▼	-28.3%	-17
	Traffic	T	8	A	+166.7%	+5
	Abuse and Neglect	AN	6	A	-	+6
	Temporary Detention Order	TD	3	A	+200.0%	+2
	Child In Need of Services	CS	2	A	+100.0%	+1
	Civil Violation	CI	2	A	-	+2
	Felony	DF	2	▼	-33.3%	-1
	Foster Care Review	FC	2	A	+100.0%	+1
	Relief of Custody	CR	1	A	-	+1
	Special Immigrant Juvenile Status	SI	1	A	-	+1
	Status	ST	1	▼	-80.0%	-4
	Truancy	TR	1	▼	-66.7%	-2
	Entrustment	ET	0	▼	-100.0%	-5
	Family Abuse - Protective Order	FP	0	▼	-100.0%	-1
	Non-Family Abuse Protective Order	AP	0	▼	-100.0%	-3
	Paternity	PT	0	▼	-100.0%	-3
	Permanency Planning	PH	0	▼	-100.0%	-4
	Show Cause	SC	0	▼	-100.0%	-2
	Terminate Parental Rights	TP	0	▼	-100.0%	-3
	Voluntary Continuing Services and Suppo	ort Agreen VA	0	▼	-100.0%	-1
	Total		116	▼	-7.9%	-10
	GRAND TOTAL		215	▼	-11.2%	-27

Dispositions by Major Case Category**

Category	Summary	Change	% Change	Absolute Change
Adult Criminal	50	A	-7.4%	-4
Child Dependency	9	A	-35.7%	-5
Child in Need of Services/Supervision	3	A	-25.0%	-1
Custody and Visitation	43	▼	-31.7%	-20
Delinquency	46	▼	+43.8%	+14
Juvenile Miscellaneous	1	▼	-80.0%	-4
New to Workload Study	3	A	-	+3
Other	16	A	-15.8%	-3

^{*} Compared to same time period as previous year

^{**} Case Type Categories are defined in the 2017 Virginia Judicial Workload Assessment

The data reported reflect the case management system. The case types reported may not necessitate judicial involvement.

CPSS -	JCMS CASELOAD STATISTICS OF	THE JUVENILE & DOMESTIC RELATIONS DISTRICT COURTS

January 2025 thru April 2025 Dispositions (Compared to January 2024 thru April 2024)

LunenburgDistrict: 10 FIPS: 111

Protective Orders	10	▼	-54.5%	-12
Support	26	A		0
Traffic	8	A	+166.7%	+5
GRAND TOTAL	215	▼	-11.2%	-27

The data reported reflect the case management system. The case types reported may not necessitate judicial involvement.


5/12/2025 1:04:29PM

^{*} Compared to same time period as previous year

^{**} Case Type Categories are defined in the 2017 Virginia Judicial Workload Assessment

Mecklenburg
District: 10 FIPS: 117

January 2025 thru April 2025 Dispositions (Compared to January 2024 thru April 2024)



Dispositions by Division & Code

Division	Case Type Description	Code	Summary	Change	% Change	Absolute Change
Adult	Misdemeanor	CM	82	A	+51.9%	+28
Addit	Show Cause	SC	73	A	+7.4%	+5
	Civil Support	VS	64	▼	-20.0%	-16
	Felony	CF	56	A	+229.4%	+39
	Other	OT	53	A	+10.4%	+5
	Family Abuse - Protective Order	FP	20	▼	-20.0%	-5
	Capias	CA	11	A	+10.0%	+1
	Remand Support	RS	5	A	+400.0%	+4
	Non-Family Abuse Protective Order	AP	4	A	+300.0%	+3
	Violation of Protective Order	PV	3	A	+50.0%	+1
	Motion - Protective Order	MP	2	▼	-66.7%	-4
	Protective Order	PC	0	▼	-100.0%	-2
	Violation Family Abuse Protective Order	PS	0		-100.0%	-1
	Total		373	A	18.4%	+58
Juvenile	Custody Visitation	CV	180	A	+5.3%	+9
Javenne	Misdemeanor	DM	62	A	+31.9%	+15
	Traffic	T	19	▼	-9.5%	-2
	Abuse and Neglect	AN	18	A	+200.0%	+12
	Felony	DF	18	A	+260.0%	+13
	Motion - Protective Order	MP	16	▼	-33.3%	-8
	Paternity	PT	10	▼	-58.3%	-14
	Foster Care Review	FC	7	A	+250.0%	+5
	Permanency Planning	PH	6	A	+20.0%	+1
	Remand Custody	RC	6	A	+500.0%	+5
	Remand Visitation	RV	6	A	+500.0%	+5
	Child In Need of Services	CS	5	▼	-16.7%	-1
	Truancy	TR	5	A	-	+5
	Relief of Custody	CR	4	A	-	+4
	Status	ST	4	\leftrightarrow	+33.3%	+1
	Initial Foster Care	IF	2	▼	-33.3%	-1
	Non-Family Abuse Protective Order	AP	1	A	-	+1
	Terminate Parental Rights	TP	1	▼	-75.0%	-3
	Emergency Custody Order	EC	0	▼	-100.0%	-2
	Voluntary Continuing Services and Support	Agreen VA	0	▼	-100.0%	-1
	Total		370	A	13.5%	+44
	GRAND TOTAL		743	A	15.9%	+102

Category	Summary	Change	% Change	Absolute Change
Adult Criminal	192	A	+46.6%	+61
Child Dependency	38	A	+81.0%	+17
Child in Need of Services/Supervision	10	A	+66.7%	+4
Custody and Visitation	190	▼	-2.6%	-5
Delinquency	80	A	+53.8%	+28
Juvenile Miscellaneous	4	\leftrightarrow	+33.3%	+1
Other	70	A	+32.1%	+17

^{*} Compared to same time period as previous year

^{**} Case Type Categories are defined in the 2017 Virginia Judicial Workload Assessment

The data reported reflect the case management system. The case types reported may not necessitate judicial involvement.


January 2025 thru April 2025 Dispositions (Compared to Janu		CICOURIS	Mecklenburg			
- January 2023 tillu April 2023 Dispositions (Compared to Janu	ary 2024 tiiru April 2024)		District: 10	FIPS: 117		
Protective Orders	43	A	-23.2%	-13		
Support	97	A	-5.8%	-6		
Traffic	19	▼	-9.5%	-2		
GRAND TOTAL	743	A	15.9%	+102		

5/12/2025 1:04:29PM

Prince Edward

January 2025 thru April 2025 Dispositions (Compared to January 2024 thru April 2024)

District: 10 FIPS: 147



Dispositions by Division & Code

Division	Case Type Description	Code	Summary	Change	% Change	Absolute Change
Adult	Show Cause	SC	45	A	+136.8%	+26
Adult	Civil Support	VS	37	▼	-35.1%	-20
	Other	OT	34	A	+25.9%	+7
	Misdemeanor	CM	29	A	+3.6%	+1
	Family Abuse - Protective Order	FP	15	▼	-11.8%	-2
	Felony	CF	15		+25.0%	+3
	Capias	CA	6	▼	-33.3%	-3
	Motion - Protective Order	MP	0	▼	-100.0%	-1
	Non-Family Abuse Protective Order	AP	0	▼	-100.0%	-2
	Protective Order	PC	0	▼	-100.0%	-1
	Total		181	A	4.6%	+8
Juvenile	Custody Visitation	CV	101	▼	-17.9%	-22
Javenne	Felony	DF	18	A	+125.0%	+10
	Traffic	T	17	A	+30.8%	+4
	Misdemeanor	DM	7	▼	-46.2%	-6
	Motion - Protective Order	MP	5	A	+400.0%	+4
	Temporary Detention Order	TD	3	A	+50.0%	+1
	Abuse and Neglect	AN	2	A	+100.0%	+1
	Child In Need of Services	CS	2	▼	-50.0%	-2
	Paternity	PT	2	▼	-50.0%	-2
	Civil Violation	CI	1	\leftrightarrow		-
	Emergency Custody Order	EC	1	\leftrightarrow		-
	Relief of Custody	CR	1	A	-	+1
	Status	ST	1	A		-
	Capias	CA	0	▼	-100.0%	-1
	Foster Care Review	FC	0	▼	-100.0%	-1
	Show Cause	SC	0	▼	-100.0%	-1
	Truancy	TR	0	▼	-100.0%	-1
	Total		161	▼	-8.5%	-15
	GRAND TOTAL		342	▼	-2.0%	-7

Category	Summary	Change	% Change	Absolute Change
Adult Criminal	71	A	+22.4%	+13
Child Dependency	3	A	+50.0%	+1
Child in Need of Services/Supervision	2	▼	-60.0%	-3
Custody and Visitation	103	▼	-18.9%	-24
Delinquency	25	▼	+8.7%	+2
Juvenile Miscellaneous	1			0
New to Workload Study	1	\Leftrightarrow		0
Other	38	A	+26.7%	+8
Protective Orders	20	A	-4.8%	-1
Support	61	A	-10.3%	-7
Traffic	17	A	+30.8%	+4
GRAND TOTAL	342	▼	-2.0%	-7

^{*} Compared to same time period as previous year

^{**} Case Type Categories are defined in the 2017 Virginia Judicial Workload Assessment

The data reported reflect the case management system. The case types reported may not necessitate judicial involvement.

Prince Edward
District: 10 FIPS: 147

^{*} Compared to same time period as previous year

January 2025 thru April 2025 Dispositions (Compared to January 2024 thru April 2024)

District: 11 FIPS: 007

2025 Overall GRAN	ID TOTAL	Distribution of Caseload	d		Change*		Percentage (%) of Caseload		
303	+28 10.2%	Adult Juvenile	176 127	58% 42%	19.7% ▲ -0.8% ▼	+29 -1	Adult Juvenile	<u>2024</u> 53.5% 46.5%	2025 58.1% 41.9%
2025	■ ↑	GRAND TOTAL	303	100%	10.2% ▲	+28	GRAND TOTAL	100%	100%
2024	I I								

Dispositions by Division & Code

Division	Case Type Description	Code	Summary	Change	% Change	Absolute Change
Adult	Civil Support	VS	37	A	+8.8%	+3
Aduit	Show Cause	SC	37	A	-7.5%	-3
	Misdemeanor	CM	31	▼	-3.1%	-1
	Other	ОТ	23	A	+4.5%	+1
	Capias	CA	16	A	+100.0%	+8
	Felony	CF	13	A	+333.3%	+10
	Family Abuse - Protective Order	FP	12	A	+100.0%	+6
	Non-Family Abuse Protective Order	AP	4	A	+300.0%	+3
	Motion - Protective Order	MP	2	A	+100.0%	+1
	Remand Support	RS	1	A	-	+1
	Total		176	A	19.7%	+29
Juvenile	Custody Visitation	CV	61	▼	-18.7%	-14
Juvernie	Show Cause	SC	30	A	+50.0%	+10
	Misdemeanor	DM	9	A	+12.5%	+1
	Truancy	TR	9	A	+12.5%	+1
	Abuse and Neglect	AN	4	A	-	+4
	Felony	DF	3	A	+200.0%	+2
	Non-Family Abuse Protective Order	AP	2	A	-	+2
	Remand Custody	RC	2	\leftrightarrow		-
	Special Immigrant Juvenile Status	SI	2	\Leftrightarrow		-
	Voluntary Continuing Services and Suppo	rt Agreen VA	2	A	-	+2
	Child In Need of Services	CS	1	\leftrightarrow		-
	Paternity	PT	1	A	-	+1
	Permanency Planning	PH	1	A	-	+1
	Foster Care Review	FC	0	▼	-100.0%	-1
	Initial Foster Care	IF	0	▼	-100.0%	-1
	Temporary Detention Order	TD	0	▼	-100.0%	-2
	Terminate Parental Rights	TP	0	▼	-100.0%	-4
	Traffic	T	0	▼	-100.0%	-3
	Total		127	▼	-0.8%	-1

Dispositions by Major Case Category**

GRAND TOTAL

Summary	Change	% Change	Absolute Change
76	A	-3.8%	-3
7	A	+16.7%	+1
10	A	+11.1%	+1
62	A	-17.3%	-13
42	A	+44.8%	+13
2	\Leftrightarrow		0
26	A		0
20	A	+150.0%	+12
58	A	+52.6%	+20
0	▼	-100.0%	-3
303		10.2%	+28
	76 7 10 62 42 2 26 20 58 0	76	76

303

10.2%

^{*} Compared to same time period as previous year

^{**} Case Type Categories are defined in the 2017 Virginia Judicial Workload Assessment

The data reported reflect the case management system. The case types reported may not necessitate judicial involvement.

January 2025 thru April 2025 Dispositions (Compared to January 2024 thru April 2024)

Amelia
District: 11 FIPS: 007


* Compared to same time period as previous year

** Case Type Categories are defined in the 2017 Virginia Judicial Workload Assessment

Dinwiddie

January 2025 thru April 2025 Dispositions (Compared to January 2024 thru April 2024)

District: 11 FIPS: 053



Dispositions by Division & Code

Division	Case Type Description	Code	Summary	Change	% Change	Absolute Change
Adult	Show Cause	SC	94	A	+80.8%	+42
Aduit	Misdemeanor	CM	75	A	+10.3%	+7
	Civil Support	VS	69	A	+1.5%	+1
	Other	OT	69	A	+23.2%	+13
	Felony	CF	32	▼	-40.7%	-22
	Capias	CA	28	A	+27.3%	+6
	Family Abuse - Protective Order	FP	23	A	+43.8%	+7
	Motion - Protective Order	MP	1	▼	-50.0%	-1
	Non-Family Abuse Protective Order	AP	0	▼	-100.0%	-1
	Total		391	A	15.3%	+52
Juvenile	Custody Visitation	CV	171	▼	-19.3%	-41
Juverine	Traffic	T	43	A	+59.3%	+16
	Misdemeanor	DM	31	▼	-3.1%	-1
	Permanency Planning	PH	11	A	+266.7%	+8
	Abuse and Neglect	AN	9	A	+28.6%	+2
	Foster Care Review	FC	9	▼	-10.0%	-1
	Felony	DF	5	▼	-75.0%	-15
	Show Cause	SC	4	A	+100.0%	+2
	Paternity	PT	3	▼	-40.0%	-2
	Child In Need of Services	CS	2	▼	-33.3%	-1
	Temporary Detention Order	TD	2	▼	-33.3%	-1
	Terminate Parental Rights	TP	1	▼	-87.5%	-7
	Truancy	TR	1	\Leftrightarrow		-
	Capias	CA	0	▼	-100.0%	-1
	Civil Violation	CI	0	▼	-100.0%	-1
	Emergency Custody Order	EC	0	▼	-100.0%	-2
	Initial Foster Care	IF	0	▼	-100.0%	-3
	Non-Family Abuse Protective Order	AP	0	▼	-100.0%	-1
	Total		292	▼	-14.4%	-49
	GRAND TOTAL		683	A	0.4%	+3

Category Summary Change % Change Absolute Change Adult Criminal 194 ▲ +14.8% +25 Child Dependency 30 ▲ -3.2% -1 Child in Need of Services/Supervision 3 ▼ -25.0% -1 Custody and Visitation 174 ▼ -19.8% -43 Delinquency 40 ▼ -27.3% -15 New to Workload Study 0 ▼ -100.0% -1 Other 71 ▲ +16.4% +10 Protective Orders 24 ▼ +20.0% +4 Support 104 ▲ +9.5% +9 Traffic 43 ▲ +59.3% +16 GRAND TOTAL 683 ▲ 0.4% +3					
Child Dependency 30 ▲ -3.2% -1 Child in Need of Services/Supervision 3 ▼ -25.0% -1 Custody and Visitation 174 ▼ -19.8% -43 Delinquency 40 ▼ -27.3% -15 New to Workload Study 0 ▼ -100.0% -1 Other 71 ▲ +16.4% +10 Protective Orders 24 ▼ +20.0% +4 Support 104 ▲ +9.5% +9 Traffic 43 ▲ +59.3% +16	Category	Summary	Change	% Change	Absolute Change
Child in Need of Services/Supervision 3 ▼ -25.0% -1 Custody and Visitation 174 ▼ -19.8% -43 Delinquency 40 ▼ -27.3% -15 New to Workload Study 0 ▼ -100.0% -1 Other 71 ▲ +16.4% +10 Protective Orders 24 ▼ +20.0% +4 Support 104 ▲ +9.5% +9 Traffic 43 ▲ +59.3% +16	Adult Criminal	194	A	+14.8%	+25
Custody and Visitation 174 ▼ -19.8% -43 Delinquency 40 ▼ -27.3% -15 New to Workload Study 0 ▼ -100.0% -1 Other 71 ▲ +16.4% +10 Protective Orders 24 ▼ +20.0% +4 Support 104 ▲ +9.5% +9 Traffic 43 ▲ +59.3% +16	Child Dependency	30	A	-3.2%	-1
Delinquency 40 ▼ -27.3% -15 New to Workload Study 0 ▼ -100.0% -1 Other 71 ▲ +16.4% +10 Protective Orders 24 ▼ +20.0% +4 Support 104 ▲ +9.5% +9 Traffic 43 ▲ +59.3% +16	Child in Need of Services/Supervision	3	▼	-25.0%	-1
New to Workload Study 0 ▼ -100.0% -1 Other 71 ▲ +16.4% +10 Protective Orders 24 ▼ +20.0% +4 Support 104 ▲ +9.5% +9 Traffic 43 ▲ +59.3% +16	Custody and Visitation	174	▼	-19.8%	-43
Other 71 ▲ +16.4% +10 Protective Orders 24 ▼ +20.0% +4 Support 104 ▲ +9.5% +9 Traffic 43 ▲ +59.3% +16	Delinquency	40	▼	-27.3%	-15
Protective Orders 24 ▼ +20.0% +4 Support 104 ▲ +9.5% +9 Traffic 43 ▲ +59.3% +16	New to Workload Study	0	▼	-100.0%	-1
Support 104 ▲ +9.5% +9 Traffic 43 ▲ +59.3% +16	Other	71	A	+16.4%	+10
Traffic 43 ▲ +59.3% +16	Protective Orders	24	▼	+20.0%	+4
	Support	104	A	+9.5%	+9
GRAND TOTAL 683 ▲ 0.4% +3	Traffic	43	A	+59.3%	+16
	GRAND TOTAL	683	A	0.4%	+3

^{*} Compared to same time period as previous year

^{**} Case Type Categories are defined in the 2017 Virginia Judicial Workload Assessment

The data reported reflect the case management system. The case types reported may not necessitate judicial involvement.

DinwiddieDistrict: 11 FIPS: 053

January 2025 thru April 2025 Dispositions (Compared to January 2024 thru April 2024)

Nottoway
District: 11 FIPS: 135

2025 Overall GRAND TOTAL Distribution of Caseload Change* Percentage (%) of Caseload 2025 <u>2024</u> +81 50% Adult 33.9% ▲ Adult 340 170 +43 49.0% 50.0% 31.3% Juvenile 50% 28.8% ▲ +38 51.0% 50.0% 170 Juvenile **GRAND TOTAL GRAND TOTAL** 2025 340 100% 31.3% +81 100% 100% 2024

Dispositions by Division & Code

Division	Case Type Description	Code	Summary	Change	% Change	Absolute Change
Adult	Misdemeanor	CM	36	A	+44.0%	+11
Adult	Other	OT	34	A	+54.5%	+12
	Civil Support	VS	29	A	+38.1%	+8
	Show Cause	SC	27	A	+35.0%	+7
	Capias	CA	18	A	+50.0%	+6
	Family Abuse - Protective Order	FP	12	A	+50.0%	+4
	Felony	CF	7	▼	-22.2%	-2
	Violation of Protective Order	PV	3	\leftrightarrow		-
	Motion - Protective Order	MP	2	▼	-50.0%	-2
	Protective Order	PC	2	A	+100.0%	+1
	Non-Family Abuse Protective Order	AP	0	▼	-100.0%	-2
	Total		170	A	33.9%	+43
Juvenile	Custody Visitation	CV	102	A	+41.7%	+30
Javenne	Show Cause	SC	24	A	+166.7%	+15
	Misdemeanor	DM	13	A	+18.2%	+2
	Traffic	Т	9	A	+80.0%	+4
	Felony	DF	7	▼	-12.5%	-1
	Truancy	TR	5	A	+25.0%	+1
	Status	ST	4	A	-	+4
	Abuse and Neglect	AN	2	▼	-50.0%	-2
	Paternity	PT	2	\Leftrightarrow		-
	Non-Family Abuse Protective Order	AP	1	\Leftrightarrow		-
	Temporary Detention Order	TD	1	▼	-50.0%	-1
	Child In Need of Services	CS	0	▼	-100.0%	-1
	Civil Violation	CI	0	▼	-100.0%	-4
	Motion - Protective Order	MP	0	▼	-100.0%	-5
	Other	OT	0	▼	-100.0%	-1
	Terminate Parental Rights	TP	0	▼	-100.0%	-1
	Voluntary Continuing Services and Suppo	ort Agreen VA	0	▼	-100.0%	-2
	Total		170	A	28.8%	+38
	GRAND TOTAL		340	A	31.3%	+81

Category	Summary	Change	% Change	Absolute Change
Adult Criminal	69	A	+3.0%	+2
Child Dependency	2	▼	-71.4%	-5
Child in Need of Services/Supervision	5	\blacksquare		0
Custody and Visitation	104	A	+40.5%	+30
Delinquency	44	A	+57.1%	+16
Juvenile Miscellaneous	4	A	-	+4
New to Workload Study	0	▼	-100.0%	-4
Other	35	A	+40.0%	+10
Protective Orders	15	▼	-25.0%	-5
Support	53	A	+120.8%	+29
Traffic	9	A	+80.0%	+4

^{*} Compared to same time period as previous year

^{**} Case Type Categories are defined in the 2017 Virginia Judicial Workload Assessment

The data reported reflect the case management system. The case types reported may not necessitate judicial involvement.

January 2025 thru April 2025 Dispositions (Compared to January 2024 thru April 2024)

NottowayDistrict: 11 FIPS: 135

* Compared to same time period as previous year

** Case Type Categories are defined in the 2017 Virginia Judicial Workload Assessment


The data reported reflect the case management system. The case types reported may not necessitate judicial involvement.

5/12/2025 1:04:29PM

Petersburg

January 2025 thru April 2025 Dispositions (Compared to January 2024 thru April 2024)

District: 11 FIPS: 730



Dispositions by Division & Code

Division	Case Type Description	Code	Summary	Change	% Change	Absolute Change
Adult	Misdemeanor	CM	208	A	+8.9%	+1
Addit	Civil Support	VS	140	A	+28.4%	+3
	Other	OT	134	▼	-29.8%	-5
	Capias	CA	95	A	+61.0%	+3
	Show Cause	SC	73	▼	-24.0%	-2
	Felony	CF	54	A	+22.7%	+1
	Family Abuse - Protective Order	FP	39	A	+5.4%	+
	Motion - Protective Order	MP	3	\Leftrightarrow		
	Non-Family Abuse Protective Order	AP	2	A	-	+
	Bond Forfeiture	BF	1	▼	-66.7%	-
	Restricted License for Non-Support	SL	1	A	-	+
	Violation of Protective Order	PV	1	▼	-80.0%	
	Total		751	A	1.8%	+1
Juvenile	Custody Visitation	CV	227	A	+14.1%	+2
Juvernie	Mental Commitment	MC	46	\Leftrightarrow		
	Misdemeanor	DM	35	A	+2.9%	+
	Felony	DF	32	▼	-3.0%	-
	Traffic	T	17	A	+142.9%	+1
	Abuse and Neglect	AN	12	A	+500.0%	+1
	Truancy	TR	9	▼	-25.0%	-
	Temporary Detention Order	TD	7	\Leftrightarrow		
	Paternity	PT	6	A	+20.0%	+
	Foster Care Review	FC	5	A	+400.0%	+
	Non-Family Abuse Protective Order	AP	5	A	-	+
	Permanency Planning	PH	5	▼	-50.0%	-
	Initial Foster Care	IF	4	A	+300.0%	+
	Show Cause	SC	4	▼	-55.6%	-
	Terminate Parental Rights	TP	4	A	+100.0%	+
	Emergency Custody Order	EC	3	▼	-40.0%	-
	Child In Need of Services	CS	2	\Leftrightarrow		
	Capias	CA	1	A	-	+
	Status	ST	1	▼	-75.0%	-
	Voluntary Continuing Services and Suppor		1	▼	-50.0%	_
	Emancipation	EP	Ö	· ▼	-100.0%	-
	Other	OT	0	▼	-100.0%	-
	Special Immigrant Juvenile Status	SI	0	▼	-100.0%	_
	Total		426	<u> </u>	10.4%	+4(
	GRAND TOTAL		1,177		4.7%	+53

Category	Summary	Change	% Change	Absolute Change
Adult Criminal	378	•	+17.4%	+56
Child Dependency	31	A	+72.2%	+13
Child in Need of Services/Supervision	11	▼	-21.4%	-3
Custody and Visitation	233	A	+14.2%	+29
Delinquency	72	A	-5.3%	-4
Juvenile Miscellaneous	1	▼	-80.0%	-4

^{*} Compared to same time period as previous year

^{**} Case Type Categories are defined in the 2017 Virginia Judicial Workload Assessment

The data reported reflect the case management system. The case types reported may not necessitate judicial involvement.

January 2025 thru April 2025 Dispositions (Compared to January 2024 thru April 2024)

PetersburgDistrict: 11 FIPS: 730

Protective Orders Support	49 195	A	+22.5% +5.4%	+9 +10
Traffic	17	A	+142.9%	+10
GRAND TOTAL	1,177	A	4.7%	+53

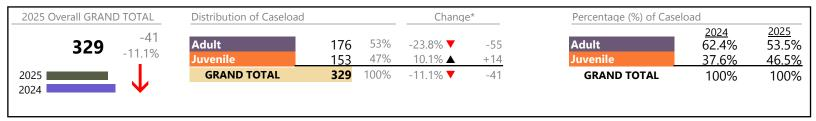
^{*} Compared to same time period as previous year

^{**} Case Type Categories are defined in the 2017 Virginia Judicial Workload Assessment

Powhatan

January 2025 thru April 2025 Dispositions (Compared to January 2024 thru April 2024)

District: 11 FIPS: 145



Dispositions by Division & Code

Division	Case Type Description	Code	6	Channa	0/ Classes	Alexalerta Channa
DIVISION			Summary	Change	% Change	Absolute Change
Adult	Misdemeanor	CM	40	▼	-9.1%	-4
71010110	Civil Support	VS	36	▼	-28.0%	-14
	Show Cause	SC	30	▼	-50.0%	-30
	Other	ОТ	20	▼		-
	Family Abuse - Protective Order	FP	17	A	+13.3%	+2
	Felony	CF	16	\Leftrightarrow		-
	Capias	CA	13	▼	-7.1%	-1
	Motion - Protective Order	MP	3	\leftrightarrow		-
	Non-Family Abuse Protective Order	AP	1	\leftrightarrow		-
	Remand Support	RS	0	▼	-100.0%	-8
	Total		176	▼	-23.8%	-55
Juvenile	Custody Visitation	CV	91	▼	-12.5%	-13
Juvernie	Misdemeanor	DM	16	A	+433.3%	+13
	Traffic	T	10	A	+42.9%	+3
	Felony	DF	9	A	+28.6%	+2
	Show Cause	SC	7	A	+250.0%	+5
	Abuse and Neglect	AN	5	A	+400.0%	+4
	Initial Foster Care	IF	4	A	+300.0%	+3
	Non-Family Abuse Protective Order	AP	3	A	-	+3
	Truancy	TR	3	A	+50.0%	+1
	Child In Need of Services	CS	2	\leftrightarrow		-
	Civil Violation	CI	1	\leftrightarrow		-
	Other	ОТ	1	\leftrightarrow		-
	Voluntary Continuing Services and Suppor	t Agreen VA	1	A	_	+1
	Permanency Planning	PH	0	▼	-100.0%	-2
	Remand Custody	RC	0	▼	-100.0%	-3
	Remand Visitation	RV	0	▼	-100.0%	-3
	Total		153	A	10.1%	+14
	GRAND TOTAL		329	▼	-11.1%	-41

Category	Summary	Change	% Change	Absolute Change
Adult Criminal	76	▼	-25.5%	-26
Child Dependency	10	A	+150.0%	+6
Child in Need of Services/Supervision	5	A	+25.0%	+1
Custody and Visitation	91	▼	-12.5%	-13
Delinquency	32	A	+166.7%	+20
New to Workload Study	1	\Leftrightarrow		0
Other	21	▼	-40.0%	-14
Protective Orders	24	A	+26.3%	+5
Support	59	▼	-28.0%	-23
Traffic	10	A	+42.9%	+3
GRAND TOTAL	329	▼	-11.1%	-41

^{*} Compared to same time period as previous year


^{**} Case Type Categories are defined in the 2017 Virginia Judicial Workload Assessment

The data reported reflect the case management system. The case types reported may not necessitate judicial involvement.

Chesterfield

January 2025 thru April 2025 Dispositions (Compared to January 2024 thru April 2024)

District: 12 FIPS: 041



Dispositions by Division & Code

Division	Case Type Description	Code	Summary	Change	% Change	Absolute Change
Adult	Civil Support	VS	792	A	+0.5%	+4
Aduit	Misdemeanor	CM	750	▼	-2.1%	-16
	Show Cause	SC	691	A	+6.5%	+42
	Other	OT	390	A	-18.4%	-88
	Family Abuse - Protective Order	FP	280	▼	-1.1%	-3
	Capias	CA	235	A	+27.7%	+51
	Felony	CF	178	▼	-23.6%	-55
	Motion - Protective Order	MP	50	A	+51.5%	+17
	Remand Support	RS	39	▼	-29.1%	-16
	Violation of Protective Order	PV	30	A	+57.9%	+11
	Non-Family Abuse Protective Order	AP	16	A	+45.5%	+5
	Bond Forfeiture	BF	1	A	-	+1
	Restricted License for Non-Support	SL	1	A	-	+1
	Return of Desposit (Bondsman)	RD	0	▼	-100.0%	-1
	Total		3,453	▼	-1.3%	-47
Juvenile	Custody Visitation	CV	1,901	▼	-0.1%	-1
Javenne	Misdemeanor	DM	380	▼	-24.9%	-126
	Traffic	Т	175	▼	-0.6%	-1
	Felony	DF	129	▼	-31.4%	-59
	Remand Visitation	RV	86	▼	-4.4%	-4
	Remand Custody	RC	84	▼	-9.7%	-9
	Special Immigrant Juvenile Status	SI	59	▼	-6.3%	-4
	Permanency Planning	PH	27	A	+42.1%	+8
	Status	ST	23	▼	-50.0%	-23
	Temporary Detention Order	TD	22	A	+100.0%	+11
	Paternity	PT	19	▼	-36.7%	-11
	Non-Family Abuse Protective Order	AP	18	A	+50.0%	+6
	Child In Need of Services	CS	17	A	+70.0%	+7
	Terminate Parental Rights	TP	15	V	-34.8%	-8
	Foster Care Review	FC	12	<u> </u>	-33.3%	-6
	Initial Foster Care	IF	9		-25.0%	-3
	Truancy	TR	8	▼	-33.3%	-4
	Abuse and Neglect	AN	6		-71.4%	-15
	Emergency Custody Order	EC	6	▼	-40.0%	-4
	Relief of Custody	CR	6	<u> </u>	+50.0%	+2
	Family Abuse - Protective Order	FP	5	A	+400.0%	+4
	Show Cause	SC	5		-28.6%	-2
	Voluntary Continuing Services and Suppo	-	3	•	-40.0%	-2
	Motion - Protective Order	MP	2		+100.0%	+1
	Capias	CA	0		-100.0%	-1
	Civil Violation	CI	0		-100.0%	-9
	Total	-	3,017	T	-7.7%	-253
	GRAND TOTAL		6,470	▼	-4.4%	-300

^{*} Compared to same time period as previous year

^{**} Case Type Categories are defined in the 2017 Virginia Judicial Workload Assessment

The data reported reflect the case management system. The case types reported may not necessitate judicial involvement.

January 2025 thru April 2025 Dispositions (Compared to January 2024 thru April 2024)

ChesterfieldDistrict: 12 FIPS: 041

Dispositions by Major Case Category**				
Category	Summary	Change	% Change	Absolute Change
Adult Criminal	1,558	A	-0.5%	-8
Child Dependency	78	▼	-23.5%	-24
Child in Need of Services/Supervision	26	A	+18.2%	+4
Custody and Visitation	1,920	▼	-0.6%	-12
Delinquency	513	▼	-26.9%	-189
Juvenile Miscellaneous	23	▼	-50.0%	-23
New to Workload Study	59	▼	-18.1%	-13
Other	627	A	-15.0%	-111
Protective Orders	371	A	+8.8%	+30
Support	1,120	A	+4.4%	+47
Traffic	175	▼	-0.6%	-1
GRAND TOTAL	6,470	▼	-4.4%	-300

^{*} Compared to same time period as previous year

^{**} Case Type Categories are defined in the 2017 Virginia Judicial Workload Assessment

January 2025 thru April 2025 Dispositions (Compared to January 2024 thru April 2024)

Colonial Heights
District: 12 FIPS: 570



Dispositions by Division & Code

Division	Case Type Description	Code	Summary	Change	% Change	Absolute Change
Adult	Show Cause	SC	56	A	+30.2%	+13
Aduit	Misdemeanor	CM	54	A	+3.8%	+2
	Civil Support	VS	38	▼	-25.5%	-13
	Other	ОТ	36	▼	-28.0%	-14
	Felony	CF	33	A	+94.1%	+16
	Capias	CA	28	A	+3.7%	+1
	Family Abuse - Protective Order	FP	22	▼	-8.3%	-2
	Emergency Custody Order	EC	3	A	-	+3
	Motion - Protective Order	MP	3	\leftrightarrow		-
	Non-Family Abuse Protective Order	AP	1	A	-	+1
	Total		274	A	2.6%	+7
Juvenile	Custody Visitation	CV	106	▼	-29.8%	-45
Juvernie	Misdemeanor	DM	36	▼	-12.2%	-5
	Felony	DF	11	A	+10.0%	+1
	Initial Foster Care	IF	8	A	-	+8
	Traffic	Т	5	▼	-44.4%	-4
	Permanency Planning	PH	4	\Leftrightarrow		-
	Remand Custody	RC	4	A	-	+4
	Remand Visitation	RV	4	A	-	+4
	Show Cause	SC	4	A	+300.0%	+3
	Status	ST	4	▼	-69.2%	-9
	Abuse and Neglect	AN	3	▼	-40.0%	-2
	Foster Care Review	FC	3	\leftrightarrow		-
	Emergency Custody Order	EC	2	\leftrightarrow		-
	Relief of Custody	CR	2	A	-	+2
	Temporary Detention Order	TD	2	\leftrightarrow		-
	Child In Need of Services	CS	1	▼	-50.0%	-1
	Non-Family Abuse Protective Order	AP	1	A	-	+1
	Paternity	PT	1	A	-	+1
	Truancy	TR	1	▼	-80.0%	-4
	Capias	CA	0	▼	-100.0%	-1
	Terminate Parental Rights	TP	0	▼	-100.0%	-7
	Total		202	▼	-21.1%	-54
	GRAND TOTAL		476	▼	-9.0%	-47

- is positions by imajor case caregory				
Category	Summary	Change	% Change	Absolute Change
Adult Criminal	137	A	+22.3%	+25
Child Dependency	20	A	+5.3%	+1
Child in Need of Services/Supervision	6	A	-14.3%	-1
Custody and Visitation	107	A	-29.1%	-44
Delinquency	47	▼	-11.3%	-6
Juvenile Miscellaneous	4	▼	-69.2%	-9
Other	51	_	-5.6%	-3
Protective Orders	27			0
Support	72	A	-7.7%	-6

^{*} Compared to same time period as previous year

^{**} Case Type Categories are defined in the 2017 Virginia Judicial Workload Assessment

The data reported reflect the case management system. The case types reported may not necessitate judicial involvement.

January 2025 thru April 2025 Dispositions (Compared to January 2024 thru April 2024)

Colonial Heights
District: 12 FIPS: 570

Traffic	5	▼	-44.4%	-4
GRAND TOTAL	476	•	-9.0%	-47

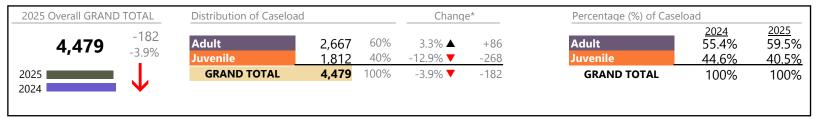
^{*} Compared to same time period as previous year

^{**} Case Type Categories are defined in the 2017 Virginia Judicial Workload Assessment

Richmond

January 2025 thru April 2025 Dispositions (Compared to January 2024 thru April 2024)

District: 13 FIPS: 760



Dispositions by Division & Code

Division	Case Type Description	Code	Summary	Change	% Change	Absolute Change
Adult	Show Cause	SC	547	A	+3.6%	+19
Adult	Other	ОТ	542	▼	-1.8%	-10
	Misdemeanor	CM	529	A	+2.5%	+13
	Capias	CA	385	A	+48.1%	+125
	Civil Support	VS	314	▼	-18.9%	-73
	Family Abuse - Protective Order	FP	182	A	+8.3%	+14
	Felony	CF	150	A	+2.0%	+3
	Motion - Protective Order	MP	10	A	+66.7%	+4
	Violation of Protective Order	PV	3	A	+50.0%	+1
	Non-Family Abuse Protective Order	AP	2	▼	-80.0%	-8
	Restricted License for Non-Support	SL	2	▼	-33.3%	-1
	Remand Support	RS	1	\leftrightarrow		-
	Criminal Support	CS	0	▼	-100.0%	-1
	Total		2,667	A	3.3%	+86
Juvenile	Custody Visitation	CV	1,031	▼	-14.5%	-175
Javenne	Misdemeanor	DM	196	A	+3.2%	+6
	Felony	DF	90	▼	-31.3%	-41
	Paternity	PT	85	▼	-24.8%	-28
	Permanency Planning	PH	85	A	+18.1%	+13
	Foster Care Review	FC	71	A	+12.7%	+8
	Special Immigrant Juvenile Status	SI	62	A	+44.2%	+19
	Traffic	Т	34	▼	-26.1%	-12
	Initial Foster Care	IF	30	A	+20.0%	+5
	Abuse and Neglect	AN	25	▼	-34.2%	-13
	Temporary Detention Order	TD	22	▼	-21.4%	-6
	Terminate Parental Rights	TP	17	▼	-10.5%	-2
	Show Cause	SC	15	A	+15.4%	+2
	Status	ST	13	▼	-27.8%	-5
	Truancy	TR	12	A	+33.3%	+3
	Mental Commitment	MC	7	▼	-63.2%	-12
	Non-Family Abuse Protective Order	AP	5	\Leftrightarrow		-
	Voluntary Continuing Services and Support Agreen	r VA	5	▼	-28.6%	-2
	Relief of Custody	CR	3	A	+200.0%	+2
	Family Abuse - Protective Order	FP	2	▼	-33.3%	-1
	Motion - Protective Order	MP	1	A	-	+1
	Protective Order	PC	1	A	-	+1
	Child In Need of Services	CS	0	▼	-100.0%	-9
	Civil Violation	CI	0	▼	-100.0%	-1
	Emergency Custody Order	EC	0	▼	-100.0%	-2
	Juvenile Support	JS	0	▼	-100.0%	-1
	Other	ОТ	0	▼	-100.0%	-5
	Qualified Residential Treatment	QR	0	▼	-100.0%	-1
	Remand Custody	RC	0	▼	-100.0%	-6
	Remand Visitation	RV	0	▼	-100.0%	-6
	Total		1,812	▼	-12.9%	-268
	GRAND TOTAL		4,479	▼	-3.9%	-182

^{*} Compared to same time period as previous year

^{**} Case Type Categories are defined in the 2017 Virginia Judicial Workload Assessment

The data reported reflect the case management system. The case types reported may not necessitate judicial involvement.

January 2025 thru April 2025 Dispositions (Compared to January 2024 thru April 2024)

RichmondDistrict: 13 FIPS: 760

Dispositions by Major Case Category** Category Summary Change % Change **Absolute Change Adult Criminal** 1,087 -2.5% -28 Child Dependency 236 +4.4% +10 Child in Need of Services/Supervision 13 -27.8% -5 **Custody and Visitation** 1,116 -15.4% -203 Delinquency 301 -9.9% -33 Juvenile Miscellaneous 13 -7 -35.0% 62 New to Workload Study +40.9% +18 572 Other -7.3% -45 202 **Protective Orders** +5.2% +10 843 Support +113 +15.5% Traffic 34 -26.1% -12 -182 **GRAND TOTAL** 4,479 -3.9%

^{*} Compared to same time period as previous year

^{**} Case Type Categories are defined in the 2017 Virginia Judicial Workload Assessment

January 2025 thru April 2025 Dispositions (Compared to January 2024 thru April 2024)

Henrico
District: 14 FIPS: 087



Dispositions by Division & Code

Division	Case Type Description	Code	Summary	Change	% Change	Absolute Change
Adult	Show Cause	SC	647	▼	-6.1%	-42
Addit	Misdemeanor	CM	553	A	+6.1%	+32
	Civil Support	VS	528	▼	-27.9%	-204
	Capias	CA	426	A	+22.4%	+78
	Other	OT	322	▼	-23.5%	-99
	Family Abuse - Protective Order	FP	215	▼	-4.9%	-11
	Felony	CF	215	▼	-6.5%	-15
	Motion - Protective Order	MP	33	A	+10.0%	+3
	Non-Family Abuse Protective Order	AP	13	A	+116.7%	+7
	Remand Support	RS	11	▼	-66.7%	-22
	Violation of Protective Order	PV	11	▼	-21.4%	-3
	Restricted License for Non-Support	SL	3	▼	-57.1%	-4
	Total		2,977	▼	-8.6%	-280
Juvenile	Custody Visitation	CV	1,603	▼	-17.8%	-348
Juvernie	Misdemeanor	DM	342	▼	-4.5%	-16
	Traffic	T	176	▼	-9.7%	-19
	Felony	DF	144	A	+14.3%	+18
	Show Cause	SC	61	A	+56.4%	+22
	Abuse and Neglect	AN	53	A	+76.7%	+23
	Permanency Planning	PH	51	A	+24.4%	+10
	Special Immigrant Juvenile Status	SI	50	\Leftrightarrow		-
	Foster Care Review	FC	44	A	+12.8%	+5
	Paternity	PT	35	▼	-2.8%	-1
	Initial Foster Care	IF	26	▼	-3.7%	-1
	Status	ST	23	▼	-11.5%	-3
	Child In Need of Services	CS	16	▼	-30.4%	-7
	Temporary Detention Order	TD	14	A	+7.7%	+1
	Non-Family Abuse Protective Order	AP	11	▼	-15.4%	-2
	Terminate Parental Rights	TP	11	▼	-35.3%	-6
	Capias	CA	9	▼	-43.8%	-7
	Relief of Custody	CR	8	A	+166.7%	+5
	Remand Visitation	RV	8	▼	-75.8%	-25
	Remand Custody	RC	7	▼	-75.9%	-22
	Mental Commitment	MC	4	A	+33.3%	+1
	Voluntary Continuing Services and Support	Agreen VA	4	A	+33.3%	+1
	Emergency Custody Order	EC	3	A	+50.0%	+1
	Motion - Protective Order	MP	3	A	+200.0%	+2
	Truancy	TR	3	A	+50.0%	+1
	Child at Risk	RI	1	A	_	+1
	Family Abuse - Protective Order	FP	1	\leftrightarrow		-
	Other	OT	1	▼	-50.0%	-1
	Civil Violation	CI	N	<u>.</u>	-100.0%	-1
	Emancipation	EP	0	▼	-100.0%	-1
	Total		2,712	▼	-12.0%	-369
	GRAND TOTAL		5,689	▼	-10.2%	-649

^{*} Compared to same time period as previous year

^{**} Case Type Categories are defined in the 2017 Virginia Judicial Workload Assessment

January 2025 thru April 2025 Dispositions (Compared to January 2024 thru April 2024)

Henrico
District: 14 FIPS: 087

Dispositions by Major Case Category**				
Category	Summary	Change	% Change	Absolute Change
Adult Criminal	1,314	▼	+3.9%	+49
Child Dependency	198	A	+23.8%	+38
Child in Need of Services/Supervision	19	A	-24.0%	-6
Custody and Visitation	1,638	▼	-17.6%	-349
Delinquency	556	A	+3.2%	+17
Juvenile Miscellaneous	23	▼	-14.8%	-4
New to Workload Study	50	▼	-2.0%	-1
Other	370	▼	-31.0%	-166
Protective Orders	276	A	-0.4%	-1
Support	1,069	▼	-16.2%	-207
Traffic	176	▼	-9.7%	-19
GRAND TOTAL	5.689		-10.2%	-649

^{*} Compared to same time period as previous year

^{**} Case Type Categories are defined in the 2017 Virginia Judicial Workload Assessment

Caroline
District: 15 FIPS: 033

January 2025 thru April 2025 Dispositions (Compared to January 2024 thru April 2024)

2025 Overall GRAND TOTAL Distribution of Caseload Change* Percentage (%) of Caseload 2025 <u>2024</u> -73 62% Adult 2.0% 🔺 +9 Adult 55.4% 62.1% **738** 458 -9.0% Juvenile 38% -22.7% **▼** -82 44.6% 37.9% 280 Juvenile **GRAND TOTAL GRAND TOTAL** 2025 738 100% -9.0% **T** -73 100% 100% 2024

Dispositions by Division & Code

-1						
Division	Case Type Description	Code	Summary	Change	% Change	Absolute Change
Adult	Show Cause	SC	95	A	+17.3%	+14
Adult	Misdemeanor	CM	92	▼	-8.9%	-9
	Other	OT	75	A	+47.1%	+24
	Civil Support	VS	61	▼	-39.6%	-40
	Capias	CA	43	A	+95.5%	+21
	Felony	CF	42	A	+20.0%	+7
	Family Abuse - Protective Order	FP	35	▼	-18.6%	-8
	Non-Family Abuse Protective Order	AP	7	A	+133.3%	+4
	Remand Support	RS	3	▼	-25.0%	-1
	Restricted License for Non-Support	SL	2	A	-	+2
	Violation of Protective Order	PV	2	\leftrightarrow		-
	Motion - Protective Order	MP	1	▼	-80.0%	-4
	Violation Family Abuse Protective Order	PS	0	▼	-100.0%	-1
	Total		458	A	2.0%	+9
Juvenile	Custody Visitation	CV	164	▼	-44.2%	-130
Juvenne	Traffic	T	23	A	+76.9%	+10
	Misdemeanor	DM	17	▼	-10.5%	-2
	Felony	DF	12	A	+100.0%	+6
	Non-Family Abuse Protective Order	AP	12	A	+200.0%	+8
	Paternity	PT	12	A	+140.0%	+7
	Child In Need of Services	CS	8	A	+166.7%	+5
	Foster Care Review	FC	4	A	+33.3%	+1
	Remand Custody	RC	4	A	-	+4
	Truancy	TR	4	A	+33.3%	+1
	Capias	CA	3	A	+200.0%	+2
	Show Cause	SC	3	A	+50.0%	+1
	Status	ST	3	A	+50.0%	+1
	Civil Violation	CI	2	A	-	+2
	Other	OT	2	A	-	+2
	Remand Visitation	RV	2	A	-	+2
	Temporary Detention Order	TD	2	\leftrightarrow		-
	Emergency Custody Order	EC	1	▼	-50.0%	-1
	Relief of Custody	CR	1	A	-	+1
	Voluntary Continuing Services and Support Ag	2	1	A	-	+1
	Permanency Planning	PH	0	▼	-100.0%	-1
	Special Immigrant Juvenile Status	SI	0		-100.0%	-2
	Total		280	▼	-22.7%	-82
	GRAND TOTAL		738	▼	-9.0%	-73

Category	Summary	Change	% Change	Absolute Change
Adult Criminal	183	▼	+1.1%	+2
Child Dependency	6	A	+50.0%	+2
Child in Need of Services/Supervision	13	A	+116.7%	+7
Custody and Visitation	176	A	-41.1%	-123
Delinquency	34	A	+21.4%	+6
Juvenile Miscellaneous	3	A	+50.0%	+1

^{*} Compared to same time period as previous year

^{**} Case Type Categories are defined in the 2017 Virginia Judicial Workload Assessment

The data reported reflect the case management system. The case types reported may not necessitate judicial involvement.

January 2025 thru April 2025 Dispositions (Compared to January 2024 thru April 2024)

Caroline
District: 15 FIPS: 033

GRAND TOTAL	738		-9.0%	-73
Traffic	23	A	+76.9%	+10
Support	154	A	-4.9%	-8
Protective Orders	55	A		0
Other	89	A	+50.8%	+30
New to Workload Study	2	A		0


^{*} Compared to same time period as previous year

^{**} Case Type Categories are defined in the 2017 Virginia Judicial Workload Assessment

January 2025 thru April 2025 Dispositions (Compared to January 2024 thru April 2024)

District: 15 FIPS: 057

Essex



Dispositions by Division & Code

Division	Case Type Description	Code	Summary	Change	% Change	Absolute Change
Adult	Show Cause	SC	41	A	+272.7%	+30
Adult	Misdemeanor	CM	35	A	+25.0%	+7
	Other	OT	28	A	+3.7%	+1
	Civil Support	VS	16	▼	-33.3%	-8
	Felony	CF	8	▼	-42.9%	-6
	Capias	CA	6	A	+200.0%	+4
	Family Abuse - Protective Order	FP	6	A	+20.0%	+1
	Motion - Protective Order	MP	1	▼	-66.7%	-2
	Total		141	A	23.7%	+27
Juvenile	Custody Visitation	CV	33	A	+13.8%	+4
Juvernie	Traffic	T	21	A	+320.0%	+16
	Show Cause	SC	8	A	+700.0%	+7
	Foster Care Review	FC	2	A	+100.0%	+1
	Misdemeanor	DM	2	▼	-77.8%	-7
	Felony	DF	1	▼	-85.7%	-6
	Paternity	PT	1	A	-	+1
	Permanency Planning	PH	1	\leftrightarrow		-
	Status	ST	1	\Leftrightarrow		-
	Truancy	TR	1	A	-	+1
	Abuse and Neglect	AN	0	▼	-100.0%	-1
	Mental Commitment	MC	0		-100.0%	-1
	Total		71	A	26.8%	+15
GRAND TOTAL			212	A	24.7%	+42

Dispositions by Major Case Category**


Category	Summary	Change	% Change	Absolute Change
Adult Criminal	78	A	+59.2%	+29
Child Dependency	3	\Leftrightarrow		0
Child in Need of Services/Supervision	1	A	-	+1
Custody and Visitation	34	A	+17.2%	+5
Delinquency	11	A	-35.3%	-6
Juvenile Miscellaneous	1	\leftrightarrow		0
Other	28	▼		0
Protective Orders	7	▼	-12.5%	-1
Support	28	A	-6.7%	-2
Traffic	21	A	+320.0%	+16
GRAND TOTAL	212	A	24.7%	+42

^{*} Compared to same time period as previous year

^{**} Case Type Categories are defined in the 2017 Virginia Judicial Workload Assessment

January 2025 thru April 2025 Dispositions (Compared to January 2024 thru April 2024)

Fredericksburg
District: 15 FIPS: 630



Dispositions by Division & Code

Division	Case Type Description	Code	Summary	Change	% Change	Absolute Change
Adult	Civil Support	VS	84	A	+33.3%	+21
Addit	Misdemeanor	CM	74	A	+5.7%	+4
	Other	OT	64	▼	-15.8%	-12
	Show Cause	SC	58	A	+38.1%	+16
	Family Abuse - Protective Order	FP	48	A	+92.0%	+23
	Capias	CA	34	A	+209.1%	+23
	Felony	CF	24	A	+50.0%	+8
	Violation of Protective Order	PV	7	A	+75.0%	+3
	Motion - Protective Order	MP	6	A	+100.0%	+3
	Non-Family Abuse Protective Order	AP	1	▼	-66.7%	-2
	Protective Order	PC	1	A	-	+1
	Remand Support	RS	0	▼	-100.0%	-4
	Total		401	A	26.5%	+84
Juvenile	Custody Visitation	CV	249	A	+23.3%	+47
Juvernie	Misdemeanor	DM	38	▼	-15.6%	-7
	Initial Foster Care	IF	15	A	+15.4%	+2
	Permanency Planning	PH	15	A	+200.0%	+10
	Felony	DF	14	▼	-36.4%	-8
	Abuse and Neglect	AN	13	▼	-35.0%	-7
	Terminate Parental Rights	TP	13	A	+550.0%	+11
	Traffic	Т	12	▼	-62.5%	-20
	Mental Commitment	MC	9	▼	-25.0%	-3
	Paternity	PT	9	A	+12.5%	+1
	Foster Care Review	FC	8	▼	-55.6%	-10
	Status	ST	5	\leftrightarrow		-
	Entrustment	ET	4	A	+300.0%	+3
	Child In Need of Services	CS	3	A	+50.0%	+1
	Special Immigrant Juvenile Status	SI	3	A	-	+3
	Truancy	TR	3	A	+200.0%	+2
	Capias	CA	2	A	_	+2
	Emergency Custody Order	EC	2	\leftrightarrow		-
	Motion - Protective Order	MP	2	A	-	+2
	Temporary Detention Order	TD	2	\leftrightarrow		-
	Emancipation	EP	1	A	-	+1
	Show Cause	SC	1	▼	-66.7%	-2
	Voluntary Continuing Services and Suppor	t Agreen VA	1	A	_	+1
	Civil Violation	CI	0	▼	-100.0%	-1
	Non-Family Abuse Protective Order	AP	0	▼	-100.0%	-1
	Relief of Custody	CR	0	▼	-100.0%	-3
	Remand Custody	RC	0	▼	-100.0%	-1
	Remand Visitation	RV	0	▼	-100.0%	-1
	Total		424	A	5.5%	+22
	GRAND TOTAL		825	A	14.7%	+106

^{*} Compared to same time period as previous year

^{**} Case Type Categories are defined in the 2017 Virginia Judicial Workload Assessment

The data reported reflect the case management system. The case types reported may not necessitate judicial involvement.

January 2025 thru April 2025 Dispositions (Compared to January 2024 thru April 2024)

Fredericksburg
District: 15 FIPS: 630

Dispositions by Major Case Category**				
Category	Summary	Change	% Change	Absolute Change
Adult Criminal	172	A	+35.4%	+45
Child Dependency	69	A	+11.3%	+7
Child in Need of Services/Supervision	6	A	+100.0%	+3
Custody and Visitation	258	A	+22.9%	+48
Delinquency	55	A	-21.4%	-15
Juvenile Miscellaneous	6	A	+20.0%	+1
New to Workload Study	3	A	+200.0%	+2
Other	77	▼	-21.4%	-21
Protective Orders	57	A	+78.1%	+25
Support	110	A	+39.2%	+31
Traffic	12	▼	-62.5%	-20
GRAND TOTAL	825	A	14.7%	+106


^{*} Compared to same time period as previous year

^{**} Case Type Categories are defined in the 2017 Virginia Judicial Workload Assessment

Hanover

January 2025 thru April 2025 Dispositions (Compared to January 2024 thru April 2024)

District: 15 FIPS: 085



Dispositions by Division & Code

Addition	Division	Case Type Description	Code	Summary	Change	% Change	Absolute Change
Child Support VS 151	Adult	Misdemeanor	CM	187	A	+42.7%	+56
Other OT 110 V +12.2% +12.2%	Addit	Civil Support	VS	151	A	+8.6%	+12
Family Abuse - Protective Order		Show Cause	SC	149	A	+44.7%	+46
Capies			ОТ	110	▼		+12
Felony		Family Abuse - Protective Order	FP	68	A	+11.5%	+7
Violation of Protective Order			CA	60	A	+39.5%	+17
Non-Family Abuse Protective Order AP			CF	46	A		+12
Motion - Protective Order MP 11		Violation of Protective Order	PV	14	A	+250.0%	+10
Remand Support		Non-Family Abuse Protective Order	AP	13	A	+85.7%	+6
Protective Order PC 2		Motion - Protective Order	MP	11	A	+266.7%	+8
Restricted License for Non-Support SL		Remand Support	RS	10	A	-	+10
Restricted License for Non-Support SL 1		Protective Order	PC	2	A	-	+2
Custody Visitation		Restricted License for Non-Support	SL		A	-	+1
Misdemeanor		Total		822	A	31.9%	+199
Misdemeanor DM 95	luvenile	Custody Visitation	CV		▼		-74
Traffic	Juvenne	Misdemeanor	DM		A	+58.3%	+35
Remand Custody RC 25 ▲ - +25 Remand Visitation RV 21 ▲ - +21 Foster Care Review FC 8 ¥ -65.2% -15 Permanency Planning PH 8 ¥ -27.3% -3 Non-Family Abuse Protective Order AP 6 □ □ Show Cause SC 5 Å -16.7% -1 Paternity PT 4 ¥ -33.3% -2 Truancy TR 4 Å +300.0% +3 Abuse and Neglect AN 3 ¥ -50.0% -3 Abuse and Neglect AN 3 ¥ -50.0% -3 Status ST 3 ¥ -50.0% -3 Terminate Parental Rights TP 3 Å - -5 Voluntary Continuing Services and Support Agreen VA 3 Y -50.0% -3 Terminate		Felony	DF	48	A		+24
Remand Visitation RV 21		Traffic	T	27	▼	-60.3%	-41
Remand Visitation RV 21		Remand Custody	RC	25	A	-	+25
Foster Care Review		Remand Visitation	RV		A	-	+21
Permanency Planning		Foster Care Review	FC		▼	-65.2%	-15
Non-Family Abuse Protective Order AP Show Cause SC 5		Permanency Planning	PH		▼	-27.3%	-3
Show Cause SC 5			AP		\leftrightarrow		-
Paternity PT 4 ▼ -33,3% -2 Truancy TR 4 ▲ +300,0% +3 Abuse and Neglect AN 3 ▼ -50,0% -3 Child In Need of Services CS 3 ▼ -62,5% -5 Status ST 3 ▼ -50,0% -3 Terminate Parental Rights TP 3 ▲ -50,0% -3 Terminate Parental Rights TP 3 ▲ -50,0% -3 Voluntary Continuing Services and Support Agreen VA 3 ▼ -50,0% -3 Other OT 2 ⊕ -50,0% -3 Capias CA 1 ▼ -80,0% -4 Entrustment ET 1 ▲ - +1 Mental Commitment MC		Show Cause	SC		A	-16.7%	-1
Truancy TR 4 ▲ +300.0% +3 Abuse and Neglect AN 3 ▼ -50.0% -3 Child In Need of Services CS 3 ▼ -62.5% -5 Status ST 3 ▼ -50.0% -3 Terminate Parental Rights TP 3 ▲ -0.0% -3 Voluntary Continuing Services and Support Agreen VA 3 ▼ -50.0% -3 Other OT 2 ⊕ -50.0% -4 Entrustment ET 1 ▲ - +1 Mental Commitment MC 1 ▲ - +1 Temporary Detention Order TD 1 ⊕ - -100.0% -1		Paternity	PT		▼	-33.3%	-2
Abuse and Neglect AN 3 ▼ -50.0% -3 Child In Need of Services CS 3 ▼ -62.5% -5 Status ST 3 ▼ -50.0% -3 Terminate Parental Rights TP 3 ▲ +3 Voluntary Continuing Services and Support Agreen VA 3 ▼ -50.0% -3 Other OT 2 ← -50.0% -3 Other OT 2 ← -80.0% -4 Entrustment ET 1 ▲ - +1 Mental Commitment MC 1 ▲ - +1 Temporary Detention Order TD 1 ← -1 Emancipation EP 0 ▼ -100.0% -1 Family Abuse - Protective Order FP 0 ▼ -100.0% -1 Initial Foster Care IF 0 ▼ -100.0% -7 Motion - Protective Order MP 0 ▼ -100.0% -1 Relief of Custody CR 0 ▼ -100.0% -1 Special Immigrant Juvenile Status SI 0 ▼ -100.0% -1 Total 625 ▼ -7.8% -53			TR		A	+300.0%	+3
Child In Need of Services CS 3 V -62.5% -5 Status ST 3 V -50.0% -3 Terminate Parental Rights TP 3 A - +3 Voluntary Continuing Services and Support Agreen VA 3 V -50.0% -3 Other OT 2 ⊕ - -50.0% -3 Capias CA 1 V -80.0% -4 Entrustment ET 1 A - +1 Mental Commitment MC 1 A - +1 Mental Commitment MC 1 A - +1 Temporary Detention Order TD 1 ⊕ - - Emancipation EP 0 V -100.0% -1 Family Abuse - Protective Order FP 0 V -100.0% -7 Motion - Protective Order MP 0 V -100.0% -1 Relief of Custody CR 0 V -100.0% -1 <			AN	3	▼	-50.0%	-3
Status ST 3 V -50.0% -3 Terminate Parental Rights TP 3 ▲ - +3 Voluntary Continuing Services and Support Agreen VA 3 ▼ -50.0% -3 Other OT 2 ⊕ - -50.0% -3 Capias CA 1 ▼ -80.0% -4 Entrustment ET 1 ▲ - +1 Mental Commitment MC 1 ▲ - +1 Temporary Detention Order MC 1 △ - +1 Temporary Detention Order EP 0 ▼ -100.0% -1 Emancipation EP 0 ▼ -100.0% -1 Family Abuse - Protective Order FP 0 ▼ -100.0% -7 Motion - Protective Order MP 0 ▼ -100.0% -1 Relief of Custody CR 0 ▼ -100.0% -1 Relief of Custody CR 0 ▼ -100.0% -1<			CS		▼	-62.5%	-5
Terminate Parental Rights TP 3 ▲ - +3 Voluntary Continuing Services and Support Agreen VA 3 ▼ -50.0% -3 Other OT 2 ↔ Capias CA 1 ▼ -80.0% -4 Entrustment ET 1 ▲ - +1 Mental Commitment MC 1 ▲ - +1 Temporary Detention Order TD 1 ↔ - +1 Emancipation EP 0 ▼ -100.0% -1 Family Abuse - Protective Order FP 0 ▼ -100.0% -1 Initial Foster Care IF 0 ▼ -100.0% -7 Motion - Protective Order MP 0 ▼ -100.0% -1 Relief of Custody CR 0 ▼ -100.0% -1 Special Immigrant Juvenile Status SI 0 ▼ -7.8% -53		Status	ST		▼	-50.0%	-3
Voluntary Continuing Services and Support Agreen VA 3 ▼ -50.0% -3 Other OT 2 → -80.0% -4 Capias CA 1 ▼ -80.0% -4 Entrustment ET 1 ▲ - +1 Mental Commitment MC 1 ▲ - +1 Temporary Detention Order TD 1 → - +1 Emancipation EP 0 ▼ -100.0% -1 Family Abuse - Protective Order FP 0 ▼ -100.0% -1 Initial Foster Care IF 0 ▼ -100.0% -7 Motion - Protective Order MP 0 ▼ -100.0% -1 Relief of Custody CR 0 ▼ -100.0% -1 Special Immigrant Juvenile Status SI 0 ▼ -100.0% -1 Total 625 ▼ -7.8% -53		Terminate Parental Rights	TP		A	_	
Other OT 2 → -80.0% -4 Entrustment ET 1 ▲ - +1 Mental Commitment MC 1 ▲ - +1 Temporary Detention Order TD 1 → - +1 Emancipation EP 0 ▼ -100.0% -1 Family Abuse - Protective Order FP 0 ▼ -100.0% -1 Initial Foster Care IF 0 ▼ -100.0% -7 Motion - Protective Order MP 0 ▼ -100.0% -1 Relief of Custody CR 0 ▼ -100.0% -1 Special Immigrant Juvenile Status SI 0 ▼ -100.0% -1 Total 625 ▼ -7.8% -53			t Agreen VA		▼	-50.0%	-3
Capias CA 1 ▼ -80.0% -4 Entrustment ET 1 ▲ - +1 Mental Commitment MC 1 ▲ - +1 Temporary Detention Order TD 1 ⊕ - -+1 Emancipation EP 0 ▼ -100.0% -1 Family Abuse - Protective Order FP 0 ▼ -100.0% -1 Initial Foster Care IF 0 ▼ -100.0% -7 Motion - Protective Order MP 0 ▼ -100.0% -1 Relief of Custody CR 0 ▼ -100.0% -1 Special Immigrant Juvenile Status SI 0 ▼ -100.0% -1 Total 625 ▼ -7.8% -53			•		\Leftrightarrow		_
Entrustment Mental Commitment MC 1 Temporary Detention Order TD 1 Emancipation Epp 0 ▼ -100.0% -1 Family Abuse - Protective Order Initial Foster Care Motion - Protective Order Relief of Custody Special Immigrant Juvenile Status Total ET 1 A - +1 - +1 A +1 - +1 A +1 A +1 - +1 A +1 - +1 A +1 - +1 A +1 - +1 1 1			CA	1	▼	-80.0%	-4
Mental Commitment MC 1 ▲ - +1 Temporary Detention Order TD 1 ↔ - Emancipation EP 0 ▼ -100.0% -1 Family Abuse - Protective Order FP 0 ▼ -100.0% -1 Initial Foster Care IF 0 ▼ -100.0% -7 Motion - Protective Order MP 0 ▼ -100.0% -1 Relief of Custody CR 0 ▼ -100.0% -1 Special Immigrant Juvenile Status SI 0 ▼ -100.0% -1 Total 625 ▼ -7.8% -53			ET	1	A	-	+1
Temporary Detention Order TD 1 ← - Emancipation EP 0 ▼ -100.0% -1 Family Abuse - Protective Order FP 0 ▼ -100.0% -1 Initial Foster Care IF 0 ▼ -100.0% -7 Motion - Protective Order MP 0 ▼ -100.0% -1 Relief of Custody CR 0 ▼ -100.0% -1 Special Immigrant Juvenile Status SI 0 ▼ -100.0% -1 Total 625 ▼ -7.8% -53			MC	1	A	_	+1
Emancipation EP 0 ▼ -100.0% -1 Family Abuse - Protective Order FP 0 ▼ -100.0% -1 Initial Foster Care IF 0 ▼ -100.0% -7 Motion - Protective Order MP 0 ▼ -100.0% -1 Relief of Custody CR 0 ▼ -100.0% -1 Special Immigrant Juvenile Status SI 0 ▼ -100.0% -1 Total 625 ▼ -7.8% -53				1	\Leftrightarrow		_
Family Abuse - Protective Order FP 0 ▼ -100.0% -1 Initial Foster Care IF 0 ▼ -100.0% -7 Motion - Protective Order MP 0 ▼ -100.0% -1 Relief of Custody CR 0 ▼ -100.0% -1 Special Immigrant Juvenile Status SI 0 ▼ -100.0% -1 Total 625 ▼ -7.8% -53				Ò	V	-100.0%	-1
Initial Foster Care IF 0 ▼ -100.0% -7 Motion - Protective Order MP 0 ▼ -100.0% -1 Relief of Custody CR 0 ▼ -100.0% -1 Special Immigrant Juvenile Status SI 0 ▼ -100.0% -1 Total 625 ▼ -7.8% -53				-	V		
Motion - Protective Order MP 0 ▼ -100.0% -1 Relief of Custody CR 0 ▼ -100.0% -1 Special Immigrant Juvenile Status SI 0 ▼ -100.0% -1 Total 625 ▼ -7.8% -53					<u> </u>		
Relief of Custody CR 0 ▼ -100.0% -1 Special Immigrant Juvenile Status SI 0 ▼ -100.0% -1 Total 625 ▼ -7.8% -53							
Special Immigrant Juvenile Status SI 0 ▼ -100.0% -1 Total 625 ▼ -7.8% -53							
Total 625 ▼ -7.8% -53							
					<u>.</u>		-53
						11 2%	±1/16

^{*} Compared to same time period as previous year

^{**} Case Type Categories are defined in the 2017 Virginia Judicial Workload Assessment

January 2025 thru April 2025 Dispositions (Compared to January 2024 thru April 2024)

Hanover
District: 15 FIPS: 085

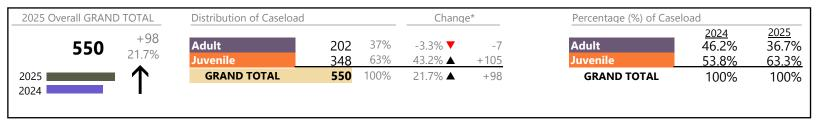
Dispositions by Major Case Category**				
Category	Summary	Change	% Change	Absolute Change
Adult Criminal	388	A	+64.4%	+152
Child Dependency	26	A	-51.9%	-28
Child in Need of Services/Supervision	9	A		0
Custody and Visitation	357	▼	-17.6%	-76
Delinquency	147	A	+54.7%	+52
Juvenile Miscellaneous	3	▼	-57.1%	-4
New to Workload Study	0	▼	-100.0%	-1
Other	170	A	+68.3%	+69
Protective Orders	98	A	+24.1%	+19
Support	222	A	+1.8%	+4
Traffic	27	▼	-60.3%	-41
GRAND TOTAL	1,447	A	11.2%	+146

^{*} Compared to same time period as previous year

^{**} Case Type Categories are defined in the 2017 Virginia Judicial Workload Assessment

January 2025 thru April 2025 Dispositions (Compared to January 2024 thru April 2024)

King GeorgeDistrict: 15 FIPS: 099



Dispositions by Division & Code

Show Cause	-1						
Misdemeanor CM 33 33 33 34 34 348 34 32 34 34 348 34 34 34 34 3	Division	Case Type Description	Code	Summary	Change	% Change	Absolute Change
Misdeficeation	A dult	Show Cause	SC	34	A	+54.5%	+12
Other OT 31 ▼ −8.8% −3 Family Abuse - Protective Order FP 26 Å +52.9% +9 Capias CA 18 Å +63.6% +7 Felony CF 18 ¥ -25.0% -6 Motion - Protective Order MP 3 ¥ -50.0% -3 Remand Support RS 3 * -50.0% -3 Remand Support of Creative Order AP 2 Å +100.0% +1 Violation of Protective Order AP 2 Å +100.0% +1 Total 202 ¥ -3.3% -7 Custody Visitation CV 227 Å +49.3% +75 Misdemeanor DM 38 Å +72.7% +16 Traffic T 26 Å +188.9% +17 Traffic T 26 Å +188.9% +17 Traintic <t< td=""><td>Addit</td><td>Misdemeanor</td><td>CM</td><td>33</td><td>\leftrightarrow</td><td></td><td>-</td></t<>	Addit	Misdemeanor	CM	33	\leftrightarrow		-
Family Abuse - Protective Order		Civil Support	VS	32	▼	-44.8%	-26
Capias CA 18		Other	OT	31	▼	-8.8%	-3
Felony		Family Abuse - Protective Order	FP	26	A	+52.9%	+9
Motion - Protective Order MP 3		Capias	CA	18	A	+63.6%	+7
Remand Support RS 3 3 4 100.0% 1-1		Felony	CF	18	▼	-25.0%	-6
Non-Family Åbuse Protective Order		Motion - Protective Order	MP	3	▼	-50.0%	-3
Violation of Protective Order		Remand Support	RS	3	\leftrightarrow		-
Violation of Protective Order			AP	2	A	+100.0%	+1
Duvenile		Violation of Protective Order	PV		A	-	+2
Misdemeanor DM 38		Total		202	▼	-3.3%	-7
Misderhearlor	luvenile				A		+75
Truancy TR 9 ▲ +200.0% +6 Child In Need of Services CS 7 ▲ +600.0% +6 Paternity PT 6 ▲ +20.0% +1 Permanency Planning PH 5 ▼ -28.6% -2 Abuse and Neglect AN 4 ▼ -60.0% -6 Civil Violation CI 4 ▼ -20.0% -1 Voluntary Continuing Services and Support Agreen VA 4 A +300.0% +3 Felony DF 3 ▼ -75.0% -9 Non-Family Abuse Protective Order AP 3 A +200.0% +3 Remand Custody RC 3 Φ -75.0% -9 Remand Visitation RV 3 Φ - - Terminate Parental Rights TP 2 ▲ +100.0% +1 -1 Foster Care Review FC 1 ▼ -50.0% -1 +1 Motion - Protective Order MP 1 A +1 +1	Javenne		DM		A		+16
Child In Need of Services CS 7 ▲ +600.0% +6 Paternity PT 6 ▲ +20.0% +1 Permanency Planning PH 5 ✓ -28.6% -2 Abuse and Neglect AN 4 ✓ -60.0% -6 Civil Violation CI 4 ✓ -20.0% -1 Voluntary Continuing Services and Support Agreen VA 4 ▲ +300.0% +3 Felony DF 3 ✓ -75.0% -9 Non-Family Abuse Protective Order AP 3 A +200.0% +3 Remand Custody RC 3 A +200.0% +2 Remand Custody RC 3 A +200.0% +2 Remand Visitation RV 3 A +100.0% +1 Foster Care Review FC 1 Y -50.0% -1 Juvenile Support JS 1 A - +1 Motion - Protective Order MP 1 A - +1 <td></td> <td>Traffic</td> <td>Т</td> <td></td> <td>A</td> <td></td> <td>+17</td>		Traffic	Т		A		+17
Paternity PT 6 ▲ +20.0% +1 Permanency Planning PH 5 ▼ -28.6% -2 Abuse and Neglect AN 4 ▼ -60.0% -6 Civil Violation CI 4 ▼ -20.0% -1 Voluntary Continuing Services and Support Agreen VA 4 ▲ +300.0% +3 Felony DF 3 ▼ -75.0% -9 Non-Family Abuse Protective Order AP 3 ▲ +200.0% +2 Remand Custody RC 3 ⊕ -75.0% -9 Remand Visitation RV 3 ⊕ - - Terminate Parental Rights TP 2 ▲ +100.0% +1 Foster Care Review FC 1 ▼ -50.0% -1 Juvenile Support JS 1 ▲ - + +1 +1 Motion - Protective Order MP 1 ▲ - + +1 +1 Other OT 1 ▲ - + +1 +1 Capias CA			TR	9	A		+6
Permanency Planning PH 5 ▼ -28.6% -2 Abuse and Neglect AN 4 ▼ -60.0% -6 Civil Violation CI 4 ▼ -20.0% -1 Voluntary Continuing Services and Support Agreen VA 4 A +300.0% +3 Felony DF 3 ▼ -75.0% -9 Non-Family Abuse Protective Order AP 3 A +200.0% +2 Remand Custody RC 3 Φ -75.0% +2 Remand Visitation RV 3 Φ - - Remand Visitation RV 3 Φ - - Terminate Parental Rights TP 2 A +100.0% +1 Foster Care Review FC 1 ▼ -50.0% -1 Juvenile Support JS 1 A - +1 Other OT 1 A - +1 Other OT 1 A - -1 Capia		Child In Need of Services	CS	7	A		+6
Abuse and Neglect AN 4		Paternity	PT	6	A	+20.0%	+1
Civil Violation CI 4 ▼ -20.0% -1 Voluntary Continuing Services and Support Agreen VA 4 ▲ +300.0% +3 Felony DF 3 ▼ -75.0% -9 Non-Family Abuse Protective Order AP 3 ▲ +200.0% +2 Remand Custody RC 3 ⊕ - Remand Visitation RV 3 ⊕ - Terminate Parental Rights TP 2 ▲ +100.0% +1 Foster Care Review FC 1 ▼ -50.0% -1 Juvenile Support JS 1 ▲ +1 Motion - Protective Order MP 1 ▲ +1 Other OT 1 ▲ +1 Capias CA 0 ▼ -100.0% -1 Initial Foster Care IF 0 ▼ -100.0% -2 Special Immigrant Juvenile Status SI 0 ▼ -100.0% -2 Status ST 0 ▼ -100.0% -2 Total 348 ★ 43.2% +105 <td></td> <td></td> <td>PH</td> <td>5</td> <td>▼</td> <td></td> <td>-2</td>			PH	5	▼		-2
Voluntary Continuing Services and Support Agreen VA 4 ▲ +300.0% +3 Felony DF 3 ▼ -75.0% -9 Non-Family Abuse Protective Order AP 3 ▲ +200.0% +2 Remand Custody RC 3 ⊕ - - Remand Visitation RV 3 ⊕ - - Terminate Parental Rights TP 2 ▲ +100.0% +1 Foster Care Review FC 1 ▼ -50.0% -1 Juvenile Support JS 1 ▲ - +1 Motion - Protective Order MP 1 ▲ - +1 Other OT 1 ▲ - +1 Capias CA 0 ▼ -100.0% -1 Initial Foster Care IF 0 ▼ -100.0% -2 Special Immigrant Juvenile Status SI 0 ▼ -100.0% -2 Status ST 0 ▼ -100.0% -2		Abuse and Neglect	AN	4	▼	-60.0%	-6
Felony Non-Family Abuse Protective Order AP Remand Custody Remand Visitation RV Remand Visitation RV Roster Care Review FC Juvenile Support Motion - Protective Order MP Other Othe				4	▼		-1
Non-Family Abuse Protective Order AP 3		Voluntary Continuing Services and Suppo	ort Agreen VA	4	A	+300.0%	+3
Remand Custody RC 3 ← - Remand Visitation RV 3 ← - Terminate Parental Rights TP 2 ▲ +100.0% +1 Foster Care Review FC 1 ▼ -50.0% -1 Juvenile Support JS 1 ▲ - +1 Motion - Protective Order MP 1 ▲ - +1 Other OT 1 ▲ - +1 Capias CA 0 ▼ -100.0% -1 Initial Foster Care IF 0 ▼ -100.0% -2 Special Immigrant Juvenile Status SI 0 ▼ -100.0% -2 Status ST 0 ▼ -100.0% -2 Total 348 A 43.2% +105			DF	3	▼		-9
Remand Visitation RV 3 → Terminate Parental Rights TP 2 ▲ +100.0% +1 Foster Care Review FC 1 ▼ -50.0% -1 Juvenile Support JS 1 ▲ - +1 Motion - Protective Order MP 1 ▲ - +1 Other OT 1 ▲ - +1 Capias CA 0 ▼ -100.0% -1 Initial Foster Care IF 0 ▼ -100.0% -2 Special Immigrant Juvenile Status SI 0 ▼ -100.0% -2 Status ST 0 ▼ -100.0% -2 Total 348 ▲ 43.2% +105		Non-Family Abuse Protective Order	AP	3	A	+200.0%	+2
Terminate Parental Rights TP 2 ▲ +100.0% +1 Foster Care Review FC 1 ▼ -50.0% -1 Juvenile Support JS 1 ▲ - +1 +1 Motion - Protective Order MP 1 ▲ - +1 +1 Other OT 1 ▲ - +1 +1 Capias CA 0 ▼ -100.0% -1 Initial Foster Care IF 0 ▼ -100.0% -2 Special Immigrant Juvenile Status SI 0 ▼ -100.0% -1 Status ST 0 ▼ -100.0% -2 Total 348 ▲ 43.2% +105		Remand Custody	RC	3	\leftrightarrow		-
Foster Care Review		Remand Visitation	RV	3	\leftrightarrow		-
Juvenile Support JS 1 ▲ - +1 Motion - Protective Order MP 1 ▲ - +1 Other OT 1 ▲ - +1 Capias CA 0 ▼ -100.0% -1 Initial Foster Care IF 0 ▼ -100.0% -2 Special Immigrant Juvenile Status SI 0 ▼ -100.0% -1 Status ST 0 ▼ -100.0% -2 Total 348 ▲ 43.2% +105		Terminate Parental Rights	TP	2	A	+100.0%	+1
Motion - Protective Order MP 1 ▲ - +1 Other OT 1 ▲ - +1 Capias CA 0 ▼ -100.0% -1 Initial Foster Care IF 0 ▼ -100.0% -2 Special Immigrant Juvenile Status SI 0 ▼ -100.0% -1 Status ST 0 ▼ -100.0% -2 Total 348 ▲ 43.2% +105		Foster Care Review	FC	1	▼	-50.0%	-1
Motion - Protective Order MP 1 ▲ - +1 Other OT 1 ▲ - +1 Capias CA 0 ▼ -100.0% -1 Initial Foster Care IF 0 ▼ -100.0% -2 Special Immigrant Juvenile Status SI 0 ▼ -100.0% -1 Status ST 0 ▼ -100.0% -2 Total 348 ▲ 43.2% +105		Juvenile Support	JS	1	A	_	+1
Capias CA 0 ▼ -100.0% -1 Initial Foster Care IF 0 ▼ -100.0% -2 Special Immigrant Juvenile Status SI 0 ▼ -100.0% -1 Status ST 0 ▼ -100.0% -2 Total 348 ▲ 43.2% +105			MP	1	A	-	+1
Initial Foster Care IF 0 ▼ -100.0% -2 Special Immigrant Juvenile Status SI 0 ▼ -100.0% -1 Status ST 0 ▼ -100.0% -2 Total 348 ▲ 43.2% +105		Other	ОТ	1	A	-	+1
Special Immigrant Juvenile Status SI 0 ▼ -100.0% -1 Status ST 0 ▼ -100.0% -2 Total 348 ▲ 43.2% +105		Capias	CA	0	▼	-100.0%	-1
Special Immigrant Juvenile Status SI 0 ▼ -100.0% -1 Status ST 0 ▼ -100.0% -2 Total 348 ▲ 43.2% +105			IF	~	▼	-100.0%	-2
Status ST 0 ▼ -100.0% -2 Total 348 ▲ 43.2% +105		Special Immigrant Juvenile Status	SI		▼	-100.0%	-1
Total 348 ▲ 43.2% +105			ST	0	▼	-100.0%	-2
GRAND TOTAL 550 ▲ 21.7% +98			-	348	A		+105
		GRAND TOTAL		550	A	21.7%	+98

Category	Summary	Change	% Change	Absolute Change
Adult Criminal	99	A	+22.2%	+18
Child Dependency	16	A	-30.4%	-7
Child in Need of Services/Supervision	16	A	+300.0%	+12
Custody and Visitation	233	A	+48.4%	+76
Delinquency	41	▼	+17.1%	+6
Juvenile Miscellaneous	0	▼	-100.0%	-2

^{*} Compared to same time period as previous year

^{**} Case Type Categories are defined in the 2017 Virginia Judicial Workload Assessment

The data reported reflect the case management system. The case types reported may not necessitate judicial involvement.

January 2025 thru April 2025 Dispositions (Compared to January 2024 thru April 2024)

King GeorgeDistrict: 15 FIPS: 099

GRAND TOTAL	550	A	21.7%	+98
Traffic	26	A	+188.9%	+17
Support	39	_	-41.8%	-28
Protective Orders	35	A	+40.0%	+10
Other	41	_	-4.7%	-2
New to Workload Study	4	▼	-33.3%	-2
New to Workload Study	4	V	-33.3%	

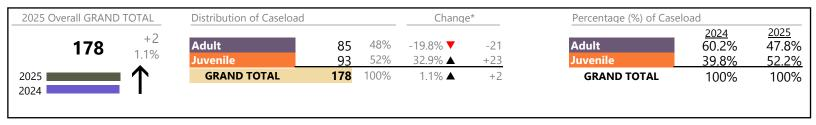
^{*} Compared to same time period as previous year

^{**} Case Type Categories are defined in the 2017 Virginia Judicial Workload Assessment

Lancaster

January 2025 thru April 2025 Dispositions (Compared to January 2024 thru April 2024)

District: 15 FIPS: 103



Dispositions by Division & Code

Division	Case Type Description	Code	Summary	Change	% Change	Absolute Change
Adult	Misdemeanor	CM	23	A	+130.0%	+13
Aduit	Other	ОТ	19	▼	-9.5%	-2
	Civil Support	VS	15	▼	-37.5%	-9
	Show Cause	SC	14	▼	-48.1%	-13
	Felony	CF	5	A	+400.0%	+4
	Family Abuse - Protective Order	FP	4	\leftrightarrow		-
	Capias	CA	3	▼	-80.0%	-12
	Motion - Protective Order	MP	2	\leftrightarrow		-
	Non-Family Abuse Protective Order	AP	0	▼	-100.0%	-2
	Total		85	▼	-19.8%	-21
Juvenile	Custody Visitation	CV	37	▼	-22.9%	-11
Juvernie	Misdemeanor	DM	29	A	+141.7%	+17
	Abuse and Neglect	AN	8	A	-	+8
	Child In Need of Services	CS	4	A	+300.0%	+3
	Foster Care Review	FC	4	A	+300.0%	+3
	Felony	DF	3	A	-	+3
	Show Cause	SC	3	A	-	+3
	Truancy	TR	3	▼	-25.0%	-1
	Initial Foster Care	IF	1	A	-	+1
	Paternity	PT	1	\leftrightarrow		-
	Non-Family Abuse Protective Order	AP	0	▼	-100.0%	-1
	Traffic	Т	0	▼	-100.0%	-2
	Total	-	93	A	32.9%	+23
GRAND TOTAL			178	A	1.1%	+2

Category	Summary	Change	% Change	Absolute Change
Adult Criminal	39	A	+2.6%	+1
Child Dependency	13	A	+1,200.0%	+12
Child in Need of Services/Supervision	8	A	+60.0%	+3
Custody and Visitation	38	▼	-22.4%	-11
Delinquency	34	A	+183.3%	+22
Other	19	▼	-9.5%	-2
Protective Orders	6	▼	-33.3%	-3
Support	21	▼	-46.2%	-18
Traffic	0	▼	-100.0%	-2
GRAND TOTAL	178	A	1.1%	+2

^{*} Compared to same time period as previous year

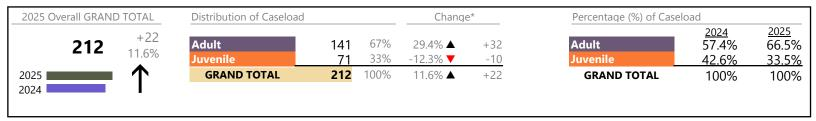
^{**} Case Type Categories are defined in the 2017 Virginia Judicial Workload Assessment

The data reported reflect the case management system. The case types reported may not necessitate judicial involvement.

January 2025 thru April 2025 Dispositions (Compared to January 2024 thru April 2024)

Northumberland

District: 15 FIPS: 133



Dispositions by Division & Code

Division	Case Type Description	Code	Summary	Change	% Change	Absolute Change
Adult	Show Cause	SC	36	A	+125.0%	+20
Addit	Misdemeanor	CM	35	A	+12.9%	+4
	Violation of Protective Order	PV	21	A	+2,000.0%	+20
	Other	OT	19	A	+5.6%	+1
	Civil Support	VS	17	▼	-15.0%	-3
	Family Abuse - Protective Order	FP	4	▼	-66.7%	-8
	Felony	CF	4	▼	-20.0%	-1
	Capias	CA	3	▼	-25.0%	-1
	Non-Family Abuse Protective Order	AP	2	A	+100.0%	+1
	Motion - Protective Order	MP	0	▼	-100.0%	-1
	Total		141	A	29.4%	+32
Juvenile	Custody Visitation	CV	38	▼	-25.5%	-13
Juvenine	Misdemeanor	DM	19	A	+137.5%	+11
	Child In Need of Services	CS	3	\Leftrightarrow		-
	Foster Care Review	FC	3	A	+50.0%	+1
	Truancy	TR	3	\leftrightarrow		-
	Felony	DF	2	A	+100.0%	+1
	Emergency Custody Order	EC	1	A	-	+1
	Status	ST	1			-
	Traffic	T	1	▼	-83.3%	-5
	Non-Family Abuse Protective Order	AP	0	▼	-100.0%	-1
	Paternity	PT	0	▼	-100.0%	-2
	Show Cause	SC	0	▼	-100.0%	-3
	Total		71	▼	-12.3%	-10
	GRAND TOTAL		212		11.6%	+22

Summary	Change	% Change	Absolute Change
89	A	+78.0%	+39
3	A	+50.0%	+1
6	\Leftrightarrow		0
38	▼	-28.3%	-15
21	A	+75.0%	+9
1			0
20	A	+11.1%	+2
6	▼	-60.0%	-9
27			0
1	▼	-83.3%	-5
212	A	11.6%	+22
	89 3 6 38 21 1 20 6 27	89	89


^{*} Compared to same time period as previous year

^{**} Case Type Categories are defined in the 2017 Virginia Judicial Workload Assessment

The data reported reflect the case management system. The case types reported may not necessitate judicial involvement.

January 2025 thru April 2025 Dispositions (Compared to January 2024 thru April 2024)

Richmond County
District: 15 FIPS: 159



Dispositions by Division & Code

Division	Case Type Description	Code	Summary	Change	% Change	Absolute Change
Adult	Civil Support	VS	17	A	+142.9%	+10
Addit	Misdemeanor	CM	15	A	+36.4%	+4
	Other	OT	12	A	+9.1%	+1
	Family Abuse - Protective Order	FP	7	A	+75.0%	+3
	Show Cause	SC	7	▼	-12.5%	-1
	Felony	CF	4	\leftrightarrow		-
	Capias	CA	2	▼	-33.3%	-1
	Restricted License for Non-Support	SL	0	▼	-100.0%	-1
	Total		64	A	30.6%	+15
Juvenile	Custody Visitation	CV	26	A	+4.0%	+1
Juvernie	Felony	DF	4	A	-	+4
	Misdemeanor	DM	3	\Leftrightarrow		-
	Traffic	T	2	▼	-33.3%	-1
	Abuse and Neglect	AN	1	\leftrightarrow		-
	Capias	CA	1	A	-	+1
	Child In Need of Services	CS	1	\leftrightarrow		-
	Paternity	PT	1		-	+1
	Show Cause	SC	1	A	-	+1
	Status	ST	0	▼	-100.0%	-1
	Truancy	TR	0	▼	-100.0%	-1
	Total		40	A	14.3%	+5
GRAND TOTAL			104	A	23.8%	+20

Summary	Change	% Change	Absolute Change
25	A	+13.6%	+3
1	\leftrightarrow		0
1	▼	-50.0%	-1
27	A	+8.0%	+2
9	A	+200.0%	+6
0	▼	-100.0%	-1
12	A	+9.1%	+1
7	A	+75.0%	+3
20	A	+66.7%	+8
2	▼	-33.3%	-1
104	A	23.8%	+20
	25 1 1 27 9 0 12 7 20	25	25

^{*} Compared to same time period as previous year

^{**} Case Type Categories are defined in the 2017 Virginia Judicial Workload Assessment

The data reported reflect the case management system. The case types reported may not necessitate judicial involvement.

SpotsylvaniaDistrict: 15 FIPS: 177

January 2025 thru April 2025 Dispositions (Compared to January 2024 thru April 2024)

2025 Overall GRAND TOTAL Distribution of Caseload Change* Percentage (%) of Caseload 2025 2024 +218 Adult 54% 17.1% ▲ Adult 53.8% 3,018 1,623 +237 49.5% 7.8% Juvenile 1,395 46% -1.3% **T** 50.5% 46.2% -19 Juvenile **GRAND TOTAL GRAND TOTAL** 2025 3,018 100% 7.8% ▲ +218 100% 100% 2024

Dispositions by Division & Code

Division	Case Type Description	Code	Summary	Change	% Change	Absolute Change
Adult	Civil Support	VS	359	A	+18.9%	+57
Aduit	Show Cause	SC	346	A	+34.6%	+89
	Misdemeanor	CM	268	A	+24.7%	+53
	Other	OT	227	A	+0.4%	+1
	Family Abuse - Protective Order	FP	137	A	+25.7%	+28
	Felony	CF	111	▼	-19.0%	-26
	Capias	CA	109	A	+98.2%	+54
	Motion - Protective Order	MP	28	▼	-15.2%	-5
	Remand Support	RS	19	▼	-47.2%	-17
	Non-Family Abuse Protective Order	AP	10	A	+11.1%	+1
	Violation of Protective Order	PV	7	A	+133.3%	+4
	Protective Order	PC	1	A	-	+1
	Restricted License for Non-Support	SL	1	\Leftrightarrow		-
	Criminal Support	CS	0	▼	-100.0%	-3
	Total		1,623	A	17.1%	+237
Juvenile	Custody Visitation	CV	907	▼	-0.3%	-3
Javenne	Misdemeanor	DM	118	▼	-16.9%	-24
	Felony	DF	59	A	+47.5%	+19
	Traffic	T	45	A	+28.6%	+10
	Paternity	PT	41	A	+20.6%	+7
	Special Immigrant Juvenile Status	SI	33	A	+3,200.0%	+32
	Remand Custody	RC	29	▼	-34.1%	-15
	Remand Visitation	RV	27	▼	-37.2%	-16
	Foster Care Review	FC	26	A	+136.4%	+15
	Truancy	TR	13	▼	-38.1%	-8
	Status	ST	12	▼	-29.4%	-5
	Show Cause	SC	11	▼	-60.7%	-17
	Permanency Planning	PH	10	▼	-23.1%	-3
	Initial Foster Care	IF	9	A	+80.0%	+4
	Voluntary Continuing Services and Support Agr		9	▼	-25.0%	-3
	Child In Need of Services	CS	8	A	+14.3%	+1
	Child at Risk	RI	7	A	+75.0%	+3
	Abuse and Neglect	AN	5	▼	-72.2%	-13
	Non-Family Abuse Protective Order	AP	5	▼	-44.4%	-4
	Temporary Detention Order	TD	5	\Leftrightarrow		-
	Other	OT	4	▼	-20.0%	-1
	Capias	CA	3	A	+50.0%	+1
	Emergency Custody Order	EC	3	A	+200.0%	+2
	Relief of Custody	CR	3	▼	-25.0%	-1
	Violation Family Abuse Protective Order	PS	2	A	-	+2
	Motion - Protective Order	MP	1	▼	-50.0%	-1
	Terminate Parental Rights	TP	0	▼	-100.0%	-1
	Total		1,395	▼	-1.3%	-19
	GRAND TOTAL		3,018	A	7.8%	+218

5/12/2025 1:04:29PM

^{*} Compared to same time period as previous year

^{**} Case Type Categories are defined in the 2017 Virginia Judicial Workload Assessment

The data reported reflect the case management system. The case types reported may not necessitate judicial involvement.

January 2025 thru April 2025 Dispositions (Compared to January 2024 thru April 2024)

SpotsylvaniaDistrict: 15 FIPS: 177

Dispositions by Major Case Category**				
Category	Summary	Change	% Change	Absolute Change
Adult Criminal	648	A	+30.1%	+150
Child Dependency	69	A	+1.5%	+1
Child in Need of Services/Supervision	21	▼	-27.6%	-8
Custody and Visitation	948	A	+0.4%	+4
Delinquency	193	A	-8.5%	-18
Juvenile Miscellaneous	12	▼	-29.4%	-5
New to Workload Study	33	A	+3,200.0%	+32
Other	314	A	-12.8%	-46
Protective Orders	181	▼	+11.7%	+19
Support	554	A	+16.6%	+79
Traffic	45	A	+28.6%	+10
GRAND TOTAL	3,018	A	7.8%	+218

^{*} Compared to same time period as previous year

^{**} Case Type Categories are defined in the 2017 Virginia Judicial Workload Assessment

Stafford

FIPS: 179

January 2025 thru April 2025 Dispositions (Compared to January 2024 thru April 2024)

District: 15



Dispositions by Division & Code

Division	Case Type Description	Code	Summary	Change	% Change	Absolute Change
Adult	Misdemeanor	СМ	358	A	+1.4%	+5
Aduit	Civil Support	VS	304	A	+0.7%	+2
	Other	ОТ	253	A	-15.9%	-48
	Show Cause	SC	190	A	-11.6%	-25
	Capias	CA	128	A	+33.3%	+32
	Family Abuse - Protective Order	FP	96	A	+20.0%	+16
	Felony	CF	92	▼	-29.8%	-39
	Motion - Protective Order	MP	10	A	+100.0%	+5
	Remand Support	RS	5	▼	-54.5%	-6
	Non-Family Abuse Protective Order	AP	4	▼	-71.4%	-10
	Violation of Protective Order	PV	3	A	+50.0%	+1
	Criminal Support	CS	2	A	+100.0%	+1
	Emergency Custody Order	EC	1	▼	-50.0%	-1
	Violation Family Abuse Protective Order	PS	1	\leftrightarrow		-
	Restricted License for Non-Support	SL	0	▼	-100.0%	-1
	Total		1,447	▼	-4.5%	-68
Juvenile	Custody Visitation	CV	799	▼	-0.4%	-3
Juvernie	Misdemeanor	DM	171	A	+15.5%	+23
	Traffic	T	63	▼	-11.3%	-8
	Paternity	PT	58	▼	-66.1%	-113
	Felony	DF	41	▼	-32.8%	-20
	Permanency Planning	PH	30	A	+66.7%	+12
	Foster Care Review	FC	24	A	+20.0%	+4
	Status	ST	16	▼	-42.9%	-12
	Capias	CA	15	A	+200.0%	+10
	Child In Need of Services	CS	13	A	+160.0%	+8
	Special Immigrant Juvenile Status	SI	13	▼	-48.0%	-12
	Non-Family Abuse Protective Order	AP	12	A	+33.3%	+3
	Show Cause	SC	11	▼	-15.4%	-2
	Other	OT	8	▼	-52.9%	-9
	Remand Visitation	RV	7	A	+16.7%	+1
	Remand Custody	RC	6	\leftrightarrow		-
	Temporary Detention Order	TD	6	▼	-25.0%	-2
	Truancy	TR	6	A	+50.0%	+2
	Initial Foster Care	IF	3	▼	-66.7%	-6
	Family Abuse - Protective Order	FP	2	A	_	+2
	Terminate Parental Rights	TP	2	▼	-71.4%	-5
	Voluntary Continuing Services and Suppo	ort Agreen VA	2	A	_	+2
	Abuse and Neglect	AN	1	▼	-87.5%	-7
	Civil Violation	CI	1	▼	-94.1%	-16
	Emergency Custody Order	EC	1	▼	-75.0%	-3
	Entrustment	ET	1	A	_	+1
	Motion - Protective Order	MP	Ö	▼	-100.0%	-1
	Relief of Custody	CR	0	▼	-100.0%	-1
	Total		1,312	▼	-10.4%	-152
	GRAND TOTAL					

^{*} Compared to same time period as previous year

^{**} Case Type Categories are defined in the 2017 Virginia Judicial Workload Assessment

January 2025 thru April 2025 Dispositions (Compared to January 2024 thru April 2024)

StaffordDistrict: 15 FIPS: 179

Dispositions by Major Case Category**				
Category	Summary	Change	% Change	Absolute Change
Adult Criminal	687	A	-7.7%	-57
Child Dependency	63			0
Child in Need of Services/Supervision	21	A	+90.9%	+10
Custody and Visitation	857	▼	-11.9%	-116
Delinquency	236	A	+4.9%	+11
Juvenile Miscellaneous	16	▼	-42.9%	-12
New to Workload Study	14	▼	-66.7%	-28
Other	287	▼	-19.2%	-68
Protective Orders	124	A	+13.8%	+15
Support	391	A	+9.2%	+33
Traffic	63	▼	-11.3%	-8
GRAND TOTAL	2.759	▼	-7.4%	-220

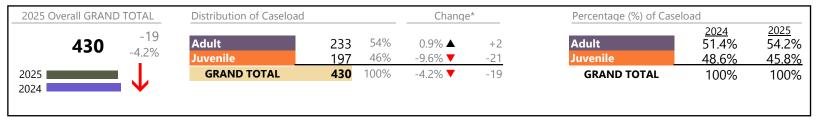
^{*} Compared to same time period as previous year

^{**} Case Type Categories are defined in the 2017 Virginia Judicial Workload Assessment

Westmoreland

January 2025 thru April 2025 Dispositions (Compared to January 2024 thru April 2024)

District: 15 FIPS: 193



Dispositions by Division & Code

Division	Case Type Description	Code	Summary	Change	% Change	Absolute Change
	Show Cause	SC	-		+105.1%	+41
Adult	Misdemeanor	CM	80 53	A	+32.5%	+41
		VS		•	+32.5% -14.3%	+13
	Civil Support	CA	42	,	+220.0%	- <i>i</i> + 11
	Capias Other	OT	16	•	+220.0% -72.4%	+ 1 1 -42
		FP	16	¥	-72.4% -52.6%	-42 -1(
	Family Abuse - Protective Order		9	•		- I (
	Felony	CF MP	9	₩	-35.7%	-1
	Motion - Protective Order		4		. 200 00/	
	Non-Family Abuse Protective Order	AP	3	<u> </u>	+200.0%	+2
	Remand Support	RS	1	<u> </u>	-50.0%	
	Total		233	A	0.9%	+2
Juvenile	Custody Visitation	CV	141	▼	-5.4%	3-
Javenne	Misdemeanor	DM	23	A	+4.5%	+1
	Child In Need of Services	CS	10	A	+25.0%	+2
	Traffic	T	4	▼	-42.9%	-3
	Show Cause	SC	3	▼	-25.0%	-1
	Temporary Detention Order	TD	3	A	-	+3
	Abuse and Neglect	AN	2	A	+100.0%	+1
	Foster Care Review	FC	2	\leftrightarrow		-
	Motion - Protective Order	MP	2	A	-	+2
	Truancy	TR	2	▼	-71.4%	-5
	Child at Risk	RI	1	▼	-50.0%	-1
	Felony	DF	1	A	-	+1
	Non-Family Abuse Protective Order	AP	1	\Leftrightarrow		-
	Other	ОТ	1	A	-	+1
	Terminate Parental Rights	TP	1	A	-	+1
	Emergency Custody Order	EC	0	▼	-100.0%	-1
	Initial Foster Care	IF	0	▼	-100.0%	-1
	Paternity	PT	0	▼	-100.0%	-3
	Permanency Planning	PH	Ö	▼	-100.0%	-1
	Remand Custody	RC	Ö	▼	-100.0%	-4
	Remand Visitation	RV	0	▼	-100.0%	-4
	Voluntary Continuing Services and Suppor	t Agreen VA	Õ	▼	-100.0%	-1
	Total	<u> </u>	197	▼	-9.6%	-21

Dispositions by Major Case Category**

GRAND TOTAL

Category	Summary	Change	% Change	Absolute Change
Adult Criminal	138	A	+56.8%	+50
Child Dependency	6	A	-25.0%	-2
Child in Need of Services/Supervision	12	▼	-20.0%	-3
Custody and Visitation	141	▼	-7.2%	-11
Delinquency	27	A	+3.8%	+1
Other	21	A	-69.6%	-48
Protective Orders	19	A	-24.0%	-6
Support	62	A	+5.1%	+3

430

-4.2%

-19

^{*} Compared to same time period as previous year

^{**} Case Type Categories are defined in the 2017 Virginia Judicial Workload Assessment

The data reported reflect the case management system. The case types reported may not necessitate judicial involvement.

January 2025 thru April 2025 Dispositions (Compared to January 2024 thru April 2024)

Westmoreland
District: 15 FIPS: 193

 Traffic
 4
 ▼
 -42.9%
 -3

 GRAND TOTAL
 430
 ▼
 -4.2%
 -19


 $[\]ensuremath{^{*}}$ Compared to same time period as previous year

^{**} Case Type Categories are defined in the 2017 Virginia Judicial Workload Assessment

Albemarle

January 2025 thru April 2025 Dispositions (Compared to January 2024 thru April 2024)

District: 16 FIPS: 003



Dispositions by Division & Code

Division	Case Type Description	Code	Summary	Change	% Change	Absolute Change
Adult	Show Cause	SC	137	A	+11.4%	+14
Aduit	Misdemeanor	CM	133	A	+4.7%	+6
	Civil Support	VS	122	A	+52.5%	+42
	Other	OT	100	A	+19.0%	+16
	Capias	CA	44	A	+41.9%	+13
	Family Abuse - Protective Order	FP	37	▼	-5.1%	-2
	Remand Support	RS	33	A	+3,200.0%	+32
	Felony	CF	29	A	+20.8%	+1
	Motion - Protective Order	MP	19	A	+46.2%	+(
	Violation of Protective Order	PV	10	A	+42.9%	+3
	Non-Family Abuse Protective Order	AP	3	▼	-87.0%	-20
	Violation Family Abuse Protective Order	PS	1	A	-	+1
	Total		668	A	21.0%	+116
Juvenile	Custody Visitation	CV	321	A	+31.0%	+76
Juvernie	Misdemeanor	DM	38	A	+5.6%	+2
	Permanency Planning	PH	38	A	+72.7%	+16
	Traffic	T	36	▼	-32.1%	-17
	Remand Custody	RC	34	A	+1,033.3%	+31
	Remand Visitation	RV	34	A	+1,033.3%	+31
	Foster Care Review	FC	24	A	+26.3%	+ [
	Abuse and Neglect	AN	21	▼	-16.0%	-2
	Special Immigrant Juvenile Status	SI	21	A	+23.5%	+4
	Felony	DF	16	A	+33.3%	+4
	Motion - Protective Order	MP	15	▼	-11.8%	-2
	Terminate Parental Rights	TP	13	A	+85.7%	+6
	Initial Foster Care	IF	9	▼	-52.6%	-1(
	Truancy	TR	5	A	+25.0%	+1
	Paternity	PT	4	▼	-50.0%	-2
	Status	ST	4	▼	-33.3%	-2
	Child In Need of Services	CS	2	▼	-60.0%	-3
	Emergency Custody Order	EC	1	\leftrightarrow		
	Non-Family Abuse Protective Order	AP	1	▼	-50.0%	-1
	Other	ОТ	1	▼	-75.0%	-3
	Voluntary Continuing Services and Support	Agreen VA	1	\leftrightarrow		-
	Relief of Custody	CR	0	▼	-100.0%	-2
	Temporary Detention Order	TD	0	▼	-100.0%	-7
	Total		639	A	23.4%	+121
	GRAND TOTAL		1,307	A	22.1%	+237

Category	Summary	Change	% Change	Absolute Change
Adult Criminal	282	A	+7.2%	+19
Child Dependency	106	A	+11.6%	+11
Child in Need of Services/Supervision	7	▼	-22.2%	-2
Custody and Visitation	325	▼	+28.5%	+72
Delinquency	54	A	+12.5%	+6
Juvenile Miscellaneous	4	▼	-33.3%	-2

^{*} Compared to same time period as previous year

^{**} Case Type Categories are defined in the 2017 Virginia Judicial Workload Assessment

The data reported reflect the case management system. The case types reported may not necessitate judicial involvement.

CPSS - JCMS CASELOAD STATISTICS OF THE JUVENILE & DOMESTIC RELATIONS DISTRICT COURTS
--

January 2025 thru April 2025 Dispositions (Compared to January 2024 thru April 2024)

GRAND TOTAL

-32.1%

22.1%

Albemarle District: 16 FIPS: 003

-17

+237

New to Workload Study	21	A	+23.5%	+4
Other	203	A	+97.1%	+100
Protective Orders	75	▼	-20.2%	-19
Support	194	A	+50.4%	+65

36

1,307

5/12/2025 1:04:29PM

Traffic


^{*} Compared to same time period as previous year

^{**} Case Type Categories are defined in the 2017 Virginia Judicial Workload Assessment

Charlottesville

January 2025 thru April 2025 Dispositions (Compared to January 2024 thru April 2024)

District: 16 FIPS: 540



Dispositions by Division & Code

Division	Case Type Description	Code	Summary	Change	% Change	Absolute Change
Adult	Misdemeanor	CM	92	▼	-5.2%	-5
Adult	Show Cause	SC	83	A	-1.2%	-1
	Other	ОТ	80	A	+50.9%	+27
	Civil Support	VS	57	A	+29.5%	+13
	Capias	CA	29	▼	-29.3%	-12
	Felony	CF	22	A	+120.0%	+12
	Remand Support	RS	8	A	+700.0%	+7
	Family Abuse - Protective Order	FP	7	▼	-56.3%	-9
	Violation of Protective Order	PV	5	▼	-28.6%	-2
	Non-Family Abuse Protective Order	AP	3	\Leftrightarrow		-
	Motion - Protective Order	MP	2	▼	-33.3%	-1
	Total		388	A	8.1%	+29
Juvenile	Custody Visitation	CV	90	A	+47.5%	+29
Juvernie	Permanency Planning	PH	33	A	+450.0%	+27
	Terminate Parental Rights	TP	22	A	+1,000.0%	+20
	Foster Care Review	FC	20	A	+81.8%	+9
	Abuse and Neglect	AN	17	▼	-10.5%	-2
	Felony	DF	15	▼	-6.3%	-1
	Initial Foster Care	IF	15	\leftrightarrow		-
	Misdemeanor	DM	13	▼	-59.4%	-19
	Remand Custody	RC	10	A	-	+10
	Remand Visitation	RV	10	A	-	+10
	Temporary Detention Order	TD	5	A	+400.0%	+4
	Emergency Custody Order	EC	4	A	-	+4
	Special Immigrant Juvenile Status	SI	4	A	+33.3%	+1
	Traffic	T	4	▼	-73.3%	-11
	Show Cause	SC	3	A	+50.0%	+1
	Voluntary Continuing Services and Suppo	ort Agreen VA	3	A	+50.0%	+1
	Motion - Protective Order	MP	2	A	+100.0%	+1
	Other	ОТ	2	A	+100.0%	+1
	Paternity	PT	2	▼	-60.0%	-3
	Status	ST	2	A	+100.0%	+1
	Truancy	TR	2	A	_	+2
	Child In Need of Services	CS	1	\leftrightarrow		-
	Family Abuse - Protective Order	FP	0	▼	-100.0%	-2
	Non-Family Abuse Protective Order	AP	0	▼	-100.0%	-1
	Total		279	A	41.6%	+82
	GRAND TOTAL		667	A	20.0%	+111

Category	Summary	Change	% Change	Absolute Change
Adult Criminal	171	A	-12.3%	-24
Child Dependency	110	A	+100.0%	+55
Child in Need of Services/Supervision	3	A	+200.0%	+2
Custody and Visitation	92	▼	+39.4%	+26
Delinquency	31	▼	-38.0%	-19
Juvenile Miscellaneous	2	\leftrightarrow		0

^{*} Compared to same time period as previous year

^{**} Case Type Categories are defined in the 2017 Virginia Judicial Workload Assessment

The data reported reflect the case management system. The case types reported may not necessitate judicial involvement.

January 2025 thru April 2025 Dispositions (Compared to January 2024 thru April 2024)

Charlottesville
District: 16 FIPS: 540


New to Workload Study	4	A	+33.3%	+1
Other	119	A	+116.4%	+64
Protective Orders	14	▼	-46.2%	-12
Support	117	A	+33.0%	+29
Traffic	4	▼	-73.3%	-11
GRAND TOTAL	667	A	20.0%	+111

^{*} Compared to same time period as previous year

^{**} Case Type Categories are defined in the 2017 Virginia Judicial Workload Assessment

January 2025 thru April 2025 Dispositions (Compared to January 2024 thru April 2024)

CulpeperDistrict: 16 FIPS: 047



Dispositions by Division & Code

Division	Case Type Description	Code	Summary	Change	% Change	Absolute Change
Adult	Show Cause	SC	165	▼		-
Adult	Civil Support	VS	121	A	+13.1%	+14
	Misdemeanor	CM	88	▼	-30.2%	-38
	Other	OT	63	A	+5.0%	+3
	Felony	CF	48	A	+118.2%	+26
	Family Abuse - Protective Order	FP	37	A	+8.8%	+3
	Capias	CA	35	▼	-57.3%	-47
	Motion - Protective Order	MP	8	▼	-52.9%	-9
	Remand Support	RS	6	▼	-33.3%	-3
	Non-Family Abuse Protective Order	AP	5	A	+66.7%	+2
	Violation of Protective Order	PV	4	▼	-20.0%	-1
	Restricted License for Non-Support	SL	3		-40.0%	-2
	Total		583	▼	-8.2%	-52
Juvenile	Custody Visitation	CV	339	▼	-2.0%	-7
Javenne	Misdemeanor	DM	51	▼	-19.0%	-12
	Traffic	T	32	A	+23.1%	+6
	Special Immigrant Juvenile Status	SI	19	A	+11.8%	+2
	Felony	DF	14	A	+16.7%	+2
	Remand Custody	RC	11	A	+22.2%	+2
	Remand Visitation	RV	11	A	+22.2%	+2
	Abuse and Neglect	AN	9	A	+125.0%	+5
	Show Cause	SC	8	\blacksquare		-
	Child In Need of Services	CS	7	▼	-50.0%	-7
	Permanency Planning	PH	6	\leftrightarrow		-
	Child at Risk	RI	5	A	-	+5
	Non-Family Abuse Protective Order	AP	5	A	+66.7%	+2
	Foster Care Review	FC	3	A	+50.0%	+1
	Other	OT	3	A	-	+3
	Capias	CA	2	A	+100.0%	+1
	Entrustment	ET	2	A	+100.0%	+1
	Initial Foster Care	IF	2	\leftrightarrow		-
	Motion - Protective Order	MP	2	▼	-33.3%	-1
	Temporary Detention Order	TD	2	▼	-60.0%	-3
	Family Abuse - Protective Order	FP	1	A	-	+1
	Paternity	PT	1	▼	-66.7%	-2
	Civil Violation	CI	0	▼	-100.0%	-6
	Emergency Custody Order	EC	0	▼	-100.0%	-1
	Relief of Custody	CR	0	▼	-100.0%	-1
	Status	ST	0		-100.0%	-3
	Terminate Parental Rights	TP	0	V	-100.0%	-2
	Truancy	TR	0	▼	-100.0%	-4
	Voluntary Continuing Services and Suppor	t Agreen VA	0	<u> </u>	-100.0%	
	Total		535	V	-3.1%	-17
	GRAND TOTAL		1,118	▼	-5.8%	-69

^{*} Compared to same time period as previous year

^{**} Case Type Categories are defined in the 2017 Virginia Judicial Workload Assessment

The data reported reflect the case management system. The case types reported may not necessitate judicial involvement.

January 2025 thru April 2025 Dispositions (Compared to January 2024 thru April 2024)

CulpeperDistrict: 16 FIPS: 047

Dispositions by Major Case Category**				
Category	Summary	Change	% Change	Absolute Change
Adult Criminal	273	A	-17.5%	-58
Child Dependency	27	A	+42.1%	+8
Child in Need of Services/Supervision	15	▼	-34.8%	-8
Custody and Visitation	340	▼	-2.6%	-9
Delinquency	67	▼	-15.2%	-12
Juvenile Miscellaneous	0	▼	-100.0%	-3
New to Workload Study	19	▼	-17.4%	-4
Other	96	A	+3.2%	+3
Protective Orders	58	A	-3.3%	-2
Support	191	▼	+5.5%	+10
Traffic	32	A	+23.1%	+6
GRAND TOTAL	1,118	▼	-5.8%	-69


^{*} Compared to same time period as previous year

^{**} Case Type Categories are defined in the 2017 Virginia Judicial Workload Assessment

Fluvanna

January 2025 thru April 2025 Dispositions (Compared to January 2024 thru April 2024)

District: 16 FIPS: 065



Dispositions by Division & Code

Dispositions by i						
Division	Case Type Description	Code	Summary	Change	% Change	Absolute Change
Adult	Show Cause	SC	43	_	-10.4%	-5
Addit	Other	ОТ	31	▼	-29.5%	-13
	Civil Support	VS	30	▼	-14.3%	-5
	Capias	CA	22	A	+120.0%	+12
	Misdemeanor	CM	19	▼	-13.6%	-3
	Family Abuse - Protective Order	FP	16	▼	-15.8%	-3
	Remand Support	RS	11	▼	-21.4%	-3
	Felony	CF	6	▼	-64.7%	-11
	Motion - Protective Order	MP	4	\Leftrightarrow		-
	Non-Family Abuse Protective Order	AP	2	▼	-50.0%	-2
	Violation of Protective Order	PV	1	\leftrightarrow		-
	Total		185	▼	-15.1%	-33
Juvenile	Custody Visitation	CV	104	▼	-10.3%	-12
Javenne	Misdemeanor	DM	18	A	+5.9%	+1
	Abuse and Neglect	AN	10		+100.0%	+5
	Remand Custody	RC	8	▼	-33.3%	-4
	Traffic	Т	8	A	+33.3%	+2
	Permanency Planning	PH	7	▼	-30.0%	-3
	Child In Need of Services	CS	6	A	+100.0%	+3
	Initial Foster Care	IF	6	A	+20.0%	+1
	Felony	DF	4	▼	-55.6%	-5
	Show Cause	SC	4	A	+300.0%	+3
	Non-Family Abuse Protective Order	AP	3	▼	-25.0%	-1
	Remand Visitation	RV	3	▼	-75.0%	-9
	Civil Violation	CI	2	A	-	+2
	Foster Care Review	FC	2	▼	-60.0%	-3
	Temporary Detention Order	TD	2	A	-	+2
	Truancy	TR	2	▼	-50.0%	-2
	Family Abuse - Protective Order	FP	1	A	-	+1
	Paternity	PT	1	A	-	+1
	Special Immigrant Juvenile Status	SI	1	A	-	+1
	Status	ST	1	A	-	+1
	Other	ОТ	0	▼	-100.0%	-3
	Voluntary Continuing Services and Supp	ort Agreen VA	0	▼	-100.0%	-3
	Total		193	•	-10.2%	-22
	GRAND TOTAL		378	▼	-12.7%	-55

Category	Summary	Change	% Change	Absolute Change
Adult Criminal	73	A	-15.1%	-13
Child Dependency	25	▼	-10.7%	-3
Child in Need of Services/Supervision	8	A	+14.3%	+1
Custody and Visitation	105	A	-9.5%	-11
Delinquency	26	A	-3.7%	-1
Juvenile Miscellaneous	1	A	-	+1
New to Workload Study	3	A	-	+3

^{*} Compared to same time period as previous year

^{**} Case Type Categories are defined in the 2017 Virginia Judicial Workload Assessment

The data reported reflect the case management system. The case types reported may not necessitate judicial involvement.

CPSS - JCMS CASELOAD STATISTICS OF THE JUVENILE & DOME January 2025 thru April 2025 Dispositions (Compared to January 202	URTS	F l District: 16	uvanna FIPS: 065	
Other	55	A	-35.3%	-30
Protective Orders	26	A	-16.1%	-5
Support	48	A	+2.1%	+1
Traffic	8	A	+33.3%	+2

378

GRAND TOTAL


** Case Type Categories are defined in the 2017 Virginia Judicial Workload Assessment * Compared to same time period as previous year The data reported reflect the case management system. The case types reported may not necessitate judicial involvement.

5/12/2025 1:04:29PM

Goochland

January 2025 thru April 2025 Dispositions (Compared to January 2024 thru April 2024)

District: 16 FIPS: 075



Dispositions by Division & Code

Division	Case Type Description	Code	Summary	Change	% Change	Absolute Change
Adult	Show Cause	SC	26	A	+30.0%	+6
Addit	Other	ОТ	22	▼	-12.0%	-3
	Misdemeanor	CM	21	▼	-12.5%	-3
	Civil Support	VS	18	A	+100.0%	+9
	Family Abuse - Protective Order	FP	6	▼	-40.0%	-4
	Felony	CF	6	▼	-40.0%	-4
	Capias	CA	4	▼	-50.0%	-4
	Violation of Protective Order	PV	3	A	+50.0%	+1
	Non-Family Abuse Protective Order	AP	1	A	-	+1
	Remand Support	RS	1		_	+1
	Total		108		0.0%	0
Juvenile	Custody Visitation	CV	68	A	+33.3%	+17
Juvernie	Traffic	Т	22	A	+15.8%	+3
	Misdemeanor	DM	18	▼	-43.8%	-14
	Status	ST	6	A	+100.0%	+3
	Felony	DF	5	A	+25.0%	+1
	Capias	CA	2	\Leftrightarrow		-
	Other	OT	1	\Leftrightarrow		-
	Paternity	PT	1	A	-	+1
	Abuse and Neglect	AN	0	▼	-100.0%	-1
	Emergency Custody Order	EC	0	▼	-100.0%	-2
	Initial Foster Care	IF	0	▼	-100.0%	-1
	Non-Family Abuse Protective Order	AP	0	▼	-100.0%	-2
	Permanency Planning	PH	0	▼	-100.0%	-4
	Remand Custody	RC	0	▼	-100.0%	-2
	Remand Visitation	RV	0	▼	-100.0%	-2
	Special Immigrant Juvenile Status	SI	0	▼	-100.0%	-1
	Voluntary Continuing Services and Suppor	t Agreen VA	0	▼	-100.0%	-2
	Total		123	▼	-4.7%	-6
	GRAND TOTAL		231	▼	-2.5%	-6

Category	Summary	Change	% Change	Absolute Change
Adult Criminal	55	A		0
Child Dependency	0	▼	-100.0%	-8
Custody and Visitation	69	A	+32.7%	+17
Delinquency	25	A	-32.4%	-12
Juvenile Miscellaneous	6	A	+100.0%	+3
New to Workload Study	0	▼	-100.0%	-1
Other	24	A	-25.0%	-8
Protective Orders	7	A	-41.7%	-5
Support	23	▼	+27.8%	+5
Traffic	22	A	+15.8%	+3
GRAND TOTAL	231	▼	-2.5%	-6

^{*} Compared to same time period as previous year

^{**} Case Type Categories are defined in the 2017 Virginia Judicial Workload Assessment

The data reported reflect the case management system. The case types reported may not necessitate judicial involvement.

January 2025 thru April 2025 Dispositions (Compared to January 2024 thru April 2024)

GoochlandDistrict: 16 FIPS: 075

^{*} Compared to same time period as previous year

January 2025 thru April 2025 Dispositions (Compared to January 2024 thru April 2024)

Greene District: 16 FIPS: 079

2025 Overall GRAND TOTAL Distribution of Caseload Change* Percentage (%) of Caseload 2025 <u>2024</u> 48% Adult Adult 10.1% 🔺 384 185 +1743.8% 48.2% 0.0% Juvenile 199 52% -7.9% **▼** -17 56.3% 51.8% Juvenile **GRAND TOTAL GRAND TOTAL** 2025 384 100% 0.0% 0 100% 100%

Dispositions by Division & Code

2024

Division	Case Type Description	Code	Summary	Change	% Change	Absolute Change
Adult	Civil Support	VS	46	A	+53.3%	+16
Addit	Show Cause	SC	35	A	+9.4%	+3
	Other	OT	33	▼	+50.0%	+11
	Misdemeanor	CM	25	▼	-35.9%	-14
	Family Abuse - Protective Order	FP	18	▼	-21.7%	-5
	Capias	CA	11	A	+10.0%	+1
	Felony	CF	9	A	+50.0%	+3
	Motion - Protective Order	MP	6	A	+500.0%	+5
	Non-Family Abuse Protective Order	AP	1	▼	-75.0%	-3
	Violation of Protective Order	PV	1	\Leftrightarrow		-
	Total		185	A	10.1%	+17
Juvenile	Custody Visitation	CV	123	▼	-6.8%	-9
Juvenne	Foster Care Review	FC	11	A	+37.5%	+3
	Traffic	Т	9	▼	-57.1%	-12
	Misdemeanor	DM	8	A	+14.3%	+1
	Initial Foster Care	IF	7	A	+600.0%	+6
	Abuse and Neglect	AN	6	A	+50.0%	+2
	Permanency Planning	PH	6	▼	-14.3%	-1
	Child In Need of Services	CS	5	▼	-16.7%	-1
	Non-Family Abuse Protective Order	AP	3	▼	-57.1%	-4
	Paternity	PT	3	\leftrightarrow		-
	Terminate Parental Rights	TP	3	▼	-25.0%	-1
	Truancy	TR	3	A	-	+3
	Other	OT	2	A	-	+2
	Special Immigrant Juvenile Status	SI	2	▼	-33.3%	-1
	Temporary Detention Order	TD	2	A	_	+2
	Civil Violation	CI	1	A	-	+1
	Emergency Custody Order	EC	1	A	-	+1
	Entrustment	ET	1	\leftrightarrow		-
	Felony	DF	1	▼	-66.7%	-2
	Remand Custody	RC	1	A	-	+1
	Remand Visitation	RV	1	A	_	+1
	Show Cause	SC	0	▼	-100.0%	-3
	Status	ST	0	▼	-100.0%	-4
	Voluntary Continuing Services and Suppo	ort Agreen VA	0	▼	-100.0%	-2
	Total		199	▼	-7.9%	-17
	GRAND TOTAL		384		0.0%	0

Dispositions by Major Case Category**

Category	Summary	Change	% Change	Absolute Change
Adult Criminal	62	A	-16.2%	-12
Child Dependency	34	A	+25.9%	+7
Child in Need of Services/Supervision	8	A	+33.3%	+2
Custody and Visitation	126	▼	-6.7%	-9
Delinquency	9	▼	-30.8%	-4
Juvenile Miscellaneous	0	▼	-100.0%	-4

^{*} Compared to same time period as previous year

^{**} Case Type Categories are defined in the 2017 Virginia Judicial Workload Assessment

The data reported reflect the case management system. The case types reported may not necessitate judicial involvement.

CPSS - JCMS CASELOAD STATISTICS OF THE JUVENILE & DOMESTIC RELATIONS DISTRICT COUR
--

January 2025 thru April 2025 Dispositions (Compared to January 2024 thru April 2024)

Greene

District: 16 FIPS: 079

GRAND TOTAL	384	<u> </u>	0.0%	0
Traffic	9	Ţ	-57.1%	-12
Support	65	A	+47.7%	+21
Protective Orders	28	A	-20.0%	-7
Other	40	A	+81.8%	+18
New to Workload Study	3	A		0

5/12/2025 1:04:29PM

^{*} Compared to same time period as previous year

^{**} Case Type Categories are defined in the 2017 Virginia Judicial Workload Assessment

January 2025 thru April 2025 Dispositions (Compared to January 2024 thru April 2024)

Louisa

District: 16 FIPS: 109



Dispositions by Division & Code

Dispositions by	Division & Code					
Division	Case Type Description	Code	Summary	Change	% Change	Absolute Change
Adult	Show Cause	SC	123	A	+61.8%	+47
Addit	Misdemeanor	CM	87	▼	-26.3%	-31
	Other	ОТ	81	A	+12.5%	+9
	Civil Support	VS	49	▼	-18.3%	-11
	Capias	CA	28	A	+21.7%	+5
	Felony	CF	24	▼	-48.9%	-23
	Family Abuse - Protective Order	FP	20	▼	-4.8%	-1
	Motion - Protective Order	MP	3	▼	-50.0%	-3
	Violation of Protective Order	PV	3	▼	-75.0%	-9
	Remand Support	RS	1	▼	-50.0%	-1
	Restricted License for Non-Support	SL	1	▼	-50.0%	-1
	Non-Family Abuse Protective Order	AP	0	▼	-100.0%	-2
	Total		420	▼	-4.8%	-21
Juvenile	Custody Visitation	CV	188	▼	-28.8%	-76
Juvenne	Misdemeanor	DM	27	\leftrightarrow		-
	Traffic	Т	19	▼	-45.7%	-16
	Permanency Planning	PH	6	A	+20.0%	+1
	Abuse and Neglect	AN	5	A	_	+5
	Felony	DF	5	\leftrightarrow		-
	Motion - Protective Order	MP	5	A	+150.0%	+3
	Paternity	PT	5	▼	-28.6%	-2
	Temporary Detention Order	TD	4	A	+300.0%	+3
	Terminate Parental Rights	TP	4	A	_	+4
	Child In Need of Services	CS	3	▼	-72.7%	-8
	Civil Violation	CI	3	_	+50.0%	+1
	Foster Care Review	FC	3	_	-40.0%	-2
	Non-Family Abuse Protective Order	AP	3	\leftrightarrow		
	Initial Foster Care	IF	2	\leftrightarrow		_
	Other	OT	2	A	_	+2
	Remand Custody	RC	2	\leftrightarrow		_
	Remand Visitation	RV	2	\leftrightarrow		_
	Capias	CA	1	_	-75.0%	-3
	Show Cause	SC	1	\leftrightarrow		-
	Truancy	TR	1	V	-75.0%	-3
	Emergency Custody Order	EC	0	· ·	-100.0%	-1
	Status	ST	0	. · · · · · · · · · · · · · · · · · · ·	-100.0%	-1
	Voluntary Continuing Services and Suppo		0	<u> </u>	-100.0%	-2
	Total	ntrigican ##	291	▼	-24.6%	-95
			711		-14.0%	-116
	GRAND TOTAL		/11	•	-14.0%	-116

Category	Summary	Change	% Change	Absolute Change
Adult Criminal	185	▼	-21.6%	-51
Child Dependency	20	A	+42.9%	+6
Child in Need of Services/Supervision	4	▼	-73.3%	-11
Custody and Visitation	193	▼	-28.8%	-78
Delinquency	34	▼	-8.1%	-3

^{*} Compared to same time period as previous year

^{**} Case Type Categories are defined in the 2017 Virginia Judicial Workload Assessment

The data reported reflect the case management system. The case types reported may not necessitate judicial involvement.

CPSS - JCMS CASELOAD STATISTICS OF THE JUVENILE & DOMEST January 2025 thru April 2025 Dispositions (Compared to January 2024 the January 2024	District: 16	Louisa FIPS: 109		
Juvenile Miscellaneous	0	▼	-100.0%	-1
New to Workload Study	3	A	+50.0%	+1
Other	92	A	+15.0%	+12
Protective Orders	31	▼	-8.8%	-3
Support	130	A	+27.5%	+28
Traffic	19	▼	-45.7%	-16

GRAND TOTAL

711

-14.0%

The data reported reflect the case management system. The case types reported may not necessitate judicial involvement.

5/12/2025 1:04:29PM


 $[\]ensuremath{^{*}}$ Compared to same time period as previous year

^{**} Case Type Categories are defined in the 2017 Virginia Judicial Workload Assessment

Madison

January 2025 thru April 2025 Dispositions (Compared to January 2024 thru April 2024)

District: 16 FIPS: 113



Dispositions by Division & Code

Division	Case Type Description	Code	Summary	Change	% Change	Absolute Change
Adult	Show Cause	SC	29	▼	+3.6%	+1
Aduit	Civil Support	VS	22	A	+22.2%	+4
	Misdemeanor	CM	14	▼	-53.3%	-16
	Other	OT	11	▼	-8.3%	-1
	Family Abuse - Protective Order	FP	4	▼	-73.3%	-11
	Felony	CF	4	▼	-33.3%	-2
	Capias	CA	3	▼	-25.0%	-1
	Motion - Protective Order	MP	2	▼	-50.0%	-2
	Restricted License for Non-Support	SL	1	A	-	+1
	Non-Family Abuse Protective Order	AP	0	▼	-100.0%	-3
	Violation of Protective Order	PV	0	▼	-100.0%	-3
	Total		90	▼	-26.8%	-33
luvenile	Custody Visitation	CV	99	▼	-3.9%	-4
Juvenile	Abuse and Neglect	AN	8	\Leftrightarrow		-
	Initial Foster Care	IF	7	▼	-12.5%	-1
	Foster Care Review	FC	6	A	+200.0%	+4
	Misdemeanor	DM	6	▼	-40.0%	-4
	Permanency Planning	PH	4	▼	-71.4%	-10
	Voluntary Continuing Services and Suppor	rt Agreen VA	3	A	-	+3
	Paternity	PT	2	A	-	+2
	Traffic	T	2	▼	-50.0%	-2
	Entrustment	ET	1	\Leftrightarrow		-
	Felony	DF	1	▼	-50.0%	-1
	Child In Need of Services	CS	0	▼	-100.0%	-3
	Civil Violation	CI	0	▼	-100.0%	-1
	Non-Family Abuse Protective Order	AP	0	▼	-100.0%	-2
	Status	ST	0	▼	-100.0%	-1
	Terminate Parental Rights	TP	0	▼	-100.0%	-4
	Total		139	▼	-14.7%	-24
	GRAND TOTAL		229		-19.9%	-57

Category	Summary	Change	% Change	Absolute Change
Adult Criminal	26	▼	-52.7%	-29
Child Dependency	29	A	-21.6%	-8
Child in Need of Services/Supervision	0	▼	-100.0%	-3
Custody and Visitation	101	A	-1.9%	-2
Delinquency	7	▼	-41.7%	-5
Juvenile Miscellaneous	0	▼	-100.0%	-1
New to Workload Study	0	▼	-100.0%	-1
Other	11	▼	-8.3%	-1
Protective Orders	6	▼	-75.0%	-18
Support	47	A	+38.2%	+13
Traffic	2	▼	-50.0%	-2
GRAND TOTAL	229	•	-19.9%	-57

^{*} Compared to same time period as previous year

^{**} Case Type Categories are defined in the 2017 Virginia Judicial Workload Assessment

The data reported reflect the case management system. The case types reported may not necessitate judicial involvement.

District: 16 FIPS: 113

Source: SCV-SQL-Information

January 2025 thru April 2025 Dispositions (Compared to January 2024 thru April 2024)

The data reported reflect the case management system. The case types reported may not necessitate judicial involvement.

5/12/2025 1:04:29PM

January 2025 thru April 2025 Dispositions (Compared to January 2024 thru April 2024)

Orange
District: 16 FIPS: 137

2025 Overall GRAND TOTAL Distribution of Caseload Change* Percentage (%) of Caseload <u>2024</u> 50.1% 2025 56% Adult -10 Adult 55.6% 385 -2.5% **T** -12.2% Juvenile 44% -21.9% **T** -86 49.9% 44.4% 307 Juvenile **GRAND TOTAL** 100% **GRAND TOTAL** 2025 692 -12.2% **▼** -96 100% 100% 2024

Dispositions by Division & Code

Division	Case Type Description	Code	Summary	Change	% Change	Absolute Change
Adult	Civil Support	VS	83	A	+1.2%	+1
Addit	Show Cause	SC	77	▼	-29.4%	-32
	Misdemeanor	CM	71	A	+14.5%	+9
	Other	ОТ	56	▼	+12.0%	+6
	Family Abuse - Protective Order	FP	35	▼	-7.9%	-3
	Capias	CA	30	A	+76.5%	+13
	Felony	CF	19	▼	-9.5%	-2
	Motion - Protective Order	MP	6	▼	-25.0%	-2
	Non-Family Abuse Protective Order	AP	5	A	+400.0%	+4
	Violation of Protective Order	PV	2	\Leftrightarrow		-
	Remand Support	RS	1	▼	-75.0%	-3
	Bond Forfeiture	BF	0	▼	-100.0%	-1
	Total		385	▼	-2.5%	-10
Juvenile	Custody Visitation	CV	218	▼	-16.2%	-42
Juvernie	Permanency Planning	PH	12	A	+33.3%	+3
	Traffic	Т	10	A	+42.9%	+3
	Status	ST	9	A	+50.0%	+3
	Voluntary Continuing Services and Support Agreer	r VA	9	A	+80.0%	+4
	Child In Need of Services	CS	7	A	+16.7%	+1
	Remand Custody	RC	7	\leftrightarrow		-
	Remand Visitation	RV	7	\Leftrightarrow		-
	Foster Care Review	FC	6	▼	-33.3%	-3
	Misdemeanor	DM	6	▼	-76.0%	-19
	Abuse and Neglect	AN	4	A	+100.0%	+2
	Initial Foster Care	IF	4	A	+33.3%	+1
	Paternity	PT	3	▼	-25.0%	-1
	Truancy	TR	3	\Leftrightarrow		-
	Other	ОТ	1	▼	-75.0%	-3
	Temporary Detention Order	TD	1	▼	-50.0%	-1
	Civil Violation	CI	0	▼	-100.0%	-5
	Emergency Custody Order	EC	0	▼	-100.0%	-1
	Family Abuse - Protective Order	FP	0	▼	-100.0%	-1
	Felony	DF	0	▼	-100.0%	-18
	Non-Family Abuse Protective Order	AP	0	▼	-100.0%	-3
	Special Immigrant Juvenile Status	SI	0	▼	-100.0%	-2
	Terminate Parental Rights	TP	0	▼		-4
	Total		307	▼	-21.9%	-86
	GRAND TOTAL		692	▼	-12.2%	-96

Category	Summary	Change	% Change	Absolute Change
Adult Criminal	160	▼	-11.6%	-21
Child Dependency	35	A	+9.4%	+3
Child in Need of Services/Supervision	10	A	+11.1%	+1
Custody and Visitation	221	▼	-16.3%	-43
Delinquency	6	▼	-86.0%	-37
Juvenile Miscellaneous	9	A	+50.0%	+3

^{*} Compared to same time period as previous year

^{**} Case Type Categories are defined in the 2017 Virginia Judicial Workload Assessment

The data reported reflect the case management system. The case types reported may not necessitate judicial involvement.

January 2025 thru April 2025 Dispositions (Compared to January 2024 thru April 2024)

Orange
District: 16 FIPS: 137

New to Workload Study	0	▼	-100.0%	-7
Other	73	▼	-2.7%	-2
Protective Orders	46	A	-9.8%	-5
Support	122	A	+8.0%	+9
Traffic	10	A	+42.9%	+3
GRAND TOTAL	692	▼	-12.2%	-96

5/12/2025 1:04:29PM


^{*} Compared to same time period as previous year

^{**} Case Type Categories are defined in the 2017 Virginia Judicial Workload Assessment

Arlington

January 2025 thru April 2025 Dispositions (Compared to January 2024 thru April 2024)

District: 17 FIPS: 013



Dispositions by Division & Code

Misdemeanor	Division	Case Type Description	Code	Summary	Change	% Change	Absolute Change
Show Cause SC 118	Adult	Misdemeanor	CM	192	A	+1.1%	+ 2
Cher OT 115	Addit	Civil Support	VS	143	A	+4.4%	+(
Felony		Show Cause	SC	118	A		
Capias		Other	OT	115	A		+23
Family Abuse - Protective Order MP 7		Felony	CF	83	A	+22.1%	+15
Motion - Protective Order MP 7		Capias	CA	74		-20.4%	-19
Motion - Protective Order MP 7		Family Abuse - Protective Order	FP	49	A	+2.1%	+1
Restricted License for Non-Support St. 4		Motion - Protective Order	MP		A		+3
Protective Order PC		Non-Family Abuse Protective Order	AP	5	A	+150.0%	+3
Violation Family Abuse Protective Order PS 1		Restricted License for Non-Support	SL	4	A	+300.0%	+3
Violation of Protective Order		Protective Order	PC	1	A	-	+1
Total		Violation Family Abuse Protective Order	PS	1	A	-	+1
Total			PV	0	▼	-100.0%	-1
Misdemeanor DM 137				792	A	4.9%	+37
Felony	luvenile	Custody Visitation	CV	272	▼	-2.5%	-7
Civil Violation	Juvernie	Misdemeanor	DM	137	A		
Special Immigrant Juvenile Status ST 47		Felony	DF	102	A	+15.9%	+14
Special Immigrant Juvenile Status ST 44		Civil Violation	CI	62	▼	-28.7%	-25
Status		Special Immigrant Juvenile Status	SI		A	+2,250.0%	+45
Abuse and Neglect AN 31			ST		▼	-20.0%	-11
Paternity		Abuse and Neglect	AN		A	+6.9%	+2
Child In Need of Services Traffic T 26			PT		A	+141.7%	+17
Traffic T 26 Show Cause SC 20 ▲ -52.4% -22 Truancy TR 17 ▼ -48.5% -16 Foster Care Review FC 12 ▲ +9.1% +1 Permanency Planning PH 12 ▼ -47.8% -11 Capias CA 7 ▲ +75.0% +3 Initial Foster Care IF 6 → -47.8% -11 Capias CA 7 ▲ +75.0% +3 Initial Foster Care IF 6 → -73.9% -17 Non-Family Abuse Protective Order AP 6 ▼ -73.9% -17 Motion - Protective Order MP 2 → -40.0% -4 Protective Order PC 2 ▲ - +2 Voluntary Continuing Services and Support Agreent VA 2 → - +2 Voluntary Continuing Services and Support Agreent VA 2 → - +2 Voluntary Continuing Services and Support Agre			CS		A	+23.8%	+5
Show Cause SC 20			Т		\leftrightarrow		
Truancy TR 17		Show Cause	SC		A	-52.4%	-22
Foster Care Review			TR		▼		-16
Permanency Planning PH 12 ▼ -47.8% -11 Capias CA 7 ▲ +75.0% +3 Initial Foster Care IF 6 ♥ -73.9% -17 Non-Family Abuse Protective Order AP 6 ▼ -73.9% -17 Terminate Parental Rights TP 6 ▼ -40.0% -4 Motion - Protective Order MP 2 Φ -40.0% -4 Protective Order PC 2 Δ - +2 Voluntary Continuing Services and Support Agreen VA 2 Φ - +2 Voluntary Continuing Services and Support Agreen VA 2 Φ - +2 Voluntary Continuing Services and Support Agreen VA 2 Φ - +2 Voluntary Continuing Services and Support Agreen VA 2 Φ - +2 Voluntary Continuing Services and Support Agreen VA 2 Φ - +2 Voluntary Continuing Services and Support Agreen VA 0 ▼ -100.0% -1			FC		A		
Capias CA 7 ▲ +75.0% +3 Initial Foster Care IF 6 → -73.9% -17 Non-Family Abuse Protective Order AP 6 ▼ -73.9% -17 Terminate Parental Rights TP 6 ▼ -40.0% -4 Motion - Protective Order MP 2 → -40.0% -4 Protective Order PC 2 ▲ - +2 Voluntary Continuing Services and Support Agreen VA 2 → - +2 Other OT 1 ▲ - +1 Emergency Custody Order EC 0 ▼ -100.0% -1 Entrustment ET 0 ▼ -100.0% -4 Family Abuse - Protective Order FP 0 ▼ -100.0% -1 Mental Commitment MC 0 ▼ -100.0% -1 Relief of Custody CR 0 ▼ -100.0% -1 Remand Custody RC 0 ▼ -100.0% -1 <td></td> <td></td> <td></td> <td></td> <td>▼</td> <td></td> <td>-11</td>					▼		-11
Initial Foster Care			CA		•		
Non-Family Abuse Protective Order					\Leftrightarrow		
Terminate Parental Rights TP 6 ▼ -40.0% -4 Motion - Protective Order MP 2 → - +2 Protective Order PC 2 → - +2 Voluntary Continuing Services and Support Agreen VA 2 → - +2 Other OT 1 → - +1 Emergency Custody Order EC 0 ▼ -100.0% -1 Entrustment ET 0 ▼ -100.0% -4 Family Abuse - Protective Order FP 0 ▼ -100.0% -1 Mental Commitment MC 0 ▼ -100.0% -1 Relief of Custody CR 0 ▼ -100.0% -1 Remand Custody RC 0 ▼ -100.0% -1 Temporary Detention Order TD 0 ▼ -100.0% -1 Total 869 ▼ -1.8% -16					V	-73 9%	-17
Motion - Protective Order MP 2 →					—		
Protective Order PC 2 ▲ - +2 Voluntary Continuing Services and Support Agreem VA 2 → - +2 Other OT 1 ▲ - +1 Emergency Custody Order EC 0 ▼ -100.0% -1 Entrustment ET 0 ▼ -100.0% -2 Family Abuse - Protective Order FP 0 ▼ -100.0% -1 Mental Commitment MC 0 ▼ -100.0% -1 Relief of Custody CR 0 ▼ -100.0% -1 Remand Custody RC 0 ▼ -100.0% -1 Temporary Detention Order TD 0 ▼ -100.0% -1 Total 869 ▼ -1.8% -16					\leftrightarrow	10.070	
Voluntary Continuing Services and Support Agreem VA 2 Other OT Emergency Custody Order EC Entrustment ET Family Abuse - Protective Order FP Mental Commitment MC Relief of Custody CR Remand Custody RC Temporary Detention Order TD Total 869					A	_	+2
Other OT 1 ▲ - +1 Emergency Custody Order EC 0 ▼ -100.0% -1 Entrustment ET 0 ▼ -100.0% -4 Family Abuse - Protective Order FP 0 ▼ -100.0% -1 Mental Commitment MC 0 ▼ -100.0% -1 Relief of Custody CR 0 ▼ -100.0% -1 Remand Custody RC 0 ▼ -100.0% -1 Temporary Detention Order TD 0 ▼ -100.0% -1 Total 869 ▼ -1.8% -16					_		
Emergency Custody Order EC 0 ▼ -100.0% -1 Entrustment ET 0 ▼ -100.0% -4 Family Abuse - Protective Order FP 0 ▼ -100.0% -1 Mental Commitment MC 0 ▼ -100.0% -1 Relief of Custody CR 0 ▼ -100.0% -1 Remand Custody RC 0 ▼ -100.0% -1 Temporary Detention Order TD 0 ▼ -100.0% -1 Total 869 ▼ -1.8% -16			-	1	A	_	₊ 1
Entrustment ET 0 ▼ -100.0% -4 Family Abuse - Protective Order FP 0 ▼ -100.0% -1 Mental Commitment MC 0 ▼ -100.0% -1 Relief of Custody CR 0 ▼ -100.0% -1 Remand Custody RC 0 ▼ -100.0% -1 Temporary Detention Order TD 0 ▼ -100.0% -1 Total 869 ▼ -1.8% -16				0	-	-100.0%	
Family Abuse - Protective Order FP 0 ▼ -100.0% -1 Mental Commitment MC 0 ▼ -100.0% -1 Relief of Custody CR 0 ▼ -100.0% -1 Remand Custody RC 0 ▼ -100.0% -1 Temporary Detention Order TD 0 ▼ -100.0% -1 Total 869 ▼ -1.8% -16					· ·		
Mental Commitment MC 0 ▼ -100.0% -1 Relief of Custody CR 0 ▼ -100.0% -1 Remand Custody RC 0 ▼ -100.0% -1 Temporary Detention Order TD 0 ▼ -100.0% -1 Total 869 ▼ -1.8% -16				-	÷		
Relief of Custody CR 0 ▼ -100.0% -1 Remand Custody RC 0 ▼ -100.0% -1 Temporary Detention Order TD 0 ▼ -100.0% -1 Total 869 ▼ -1.8% -16				J	Ť		
Remand Custody RC 0 ▼ -100.0% -1 Temporary Detention Order TD 0 ▼ -100.0% -1 Total 869 ▼ -1.8% -16					· ·		
Temporary Detention Order TD 0 ▼ -100.0% -1 Total 869 ▼ -1.8% -16					_		
Total 869 ▼ -1.8% -16							
iotal 550			ID_	U			

^{*} Compared to same time period as previous year

^{**} Case Type Categories are defined in the 2017 Virginia Judicial Workload Assessment

January 2025 thru April 2025 Dispositions (Compared to January 2024 thru April 2024)

ArlingtonDistrict: 17 FIPS: 013

Dispositions by Major Case Category**				
Category	Summary	Change	% Change	Absolute Change
Adult Criminal	401	A	-6.3%	-27
Child Dependency	69	▼	-19.8%	-17
Child in Need of Services/Supervision	51	A	-12.1%	-7
Custody and Visitation	301	A	+3.4%	+10
Delinquency	260	A	+4.0%	+10
Juvenile Miscellaneous	44	▼	-20.0%	-11
New to Workload Study	109	A	+22.5%	+20
Other	116	A	+20.8%	+20
Protective Orders	69	A	-13.8%	-11
Support	215	A	+18.8%	+34
Traffic	26	\leftrightarrow		0
GRAND TOTAL	1.661	A	1.3%	+21


^{*} Compared to same time period as previous year

^{**} Case Type Categories are defined in the 2017 Virginia Judicial Workload Assessment

Falls Church

January 2025 thru April 2025 Dispositions (Compared to January 2024 thru April 2024)

District: 17 FIPS: 610



Dispositions by Division & Code

Division	Case Type Description	Code	Summary	Change	% Change	Absolute Change
Adult	Other	ОТ	5	A	+25.0%	+1
Adult	Civil Support	VS	3	▼	-25.0%	-1
	Misdemeanor	CM	3	▼	-25.0%	-1
	Family Abuse - Protective Order	FP	1	▼	-50.0%	-1
	Non-Family Abuse Protective Order	AP	1	A	-	+1
	Capias	CA	0	▼	-100.0%	-2
	Felony	CF	0	▼	-100.0%	-6
	Show Cause	SC	0	▼	-100.0%	-3
	Total		13	▼	-48.0%	-12
Juvenile	Custody Visitation	CV	9	A	+125.0%	+5
Juvenne	Traffic	T	4	A	+100.0%	+2
	Misdemeanor	DM	2	▼	-60.0%	-3
	Status	ST	2	A	+100.0%	+1
	Abuse and Neglect	AN	1	\Leftrightarrow		-
	Special Immigrant Juvenile Status	SI	1	\Leftrightarrow		-
	Child In Need of Services	CS	0	▼	-100.0%	-1
	Felony	DF	0		-100.0%	-1
	Total		19	A	18.8%	+3
	GRAND TOTAL		32	▼	-22.0%	-9

Category	Summary	Change	% Change	Absolute Change
Adult Criminal	3	▼	-78.6%	-11
Child Dependency	1	\leftrightarrow		0
Child in Need of Services/Supervision	0	▼	-100.0%	-1
Custody and Visitation	9	A	+125.0%	+5
Delinquency	2	▼	-66.7%	-4
Juvenile Miscellaneous	2	A	+100.0%	+1
New to Workload Study	1	\leftrightarrow		0
Other	5	A	+25.0%	+1
Protective Orders	2			0
Support	3	▼	-40.0%	-2
Traffic	4	A	+100.0%	+2
GRAND TOTAL	32	▼	-22.0%	-9

^{*} Compared to same time period as previous year

^{**} Case Type Categories are defined in the 2017 Virginia Judicial Workload Assessment

The data reported reflect the case management system. The case types reported may not necessitate judicial involvement.

Alexandria

January 2025 thru April 2025 Dispositions (Compared to January 2024 thru April 2024)

District: 18 FIPS: 510



Dispositions by Division & Code

Division	Case Type Description	Code	Summary	Change	% Change	Absolute Change
Adult	Misdemeanor	CM	177	▼	-6.3%	-12
Addit	Other	OT	155	▼	-8.3%	-14
	Civil Support	VS	147	A	+17.6%	+22
	Family Abuse - Protective Order	FP	60	▼	-3.2%	-2
	Felony	CF	55	▼	-11.3%	- 7
	Show Cause	SC	45	\Leftrightarrow		
	Capias	CA	43	A	-4.4%	-2
	Protective Order	PC	15	A	+50.0%	+5
	Motion - Protective Order	MP	10	A	+66.7%	+4
	Restricted License for Non-Support	SL	5	A	-	+5
	Non-Family Abuse Protective Order	AP	3	\Leftrightarrow		-
	Violation of Protective Order	PV	3	\Leftrightarrow		-
	Bond Forfeiture	BF	1	▼	-83.3%	-5
	Total		719	▼	-0.8%	-6
Juvenile	Custody Visitation	CV	292	▼	-14.4%	-49
dveille	Misdemeanor	DM	110	A	+44.7%	+34
	Status	ST	63	▼	-11.3%	-8
	Paternity	PT	32	A	+166.7%	+20
	Felony	DF	27	▼	-28.9%	-11
	Traffic	T	15	A	+15.4%	+2
	Abuse and Neglect	AN	14	A	+16.7%	+2
	Foster Care Review	FC	13	▼	-13.3%	-2
	Initial Foster Care	IF	9	▼	-25.0%	-3
	Temporary Detention Order	TD	9	A	+200.0%	+6
	Permanency Planning	PH	8	▼	-42.9%	-6
	Non-Family Abuse Protective Order	AP	7	A	+40.0%	+2
	Emergency Custody Order	EC	5	A	+150.0%	+3
	Motion - Protective Order	MP	5	▼	-66.7%	-10
	Voluntary Continuing Services and Suppor	t Agreen VA	5	A	+150.0%	+3
	Other	ОТ	3	▼	-50.0%	-3
	Special Immigrant Juvenile Status	SI	3	▼	-78.6%	-11
	Terminate Parental Rights	TP	3	A	+200.0%	+2
	Truancy	TR	2	▼	-71.4%	-5
	Child In Need of Services	CS	1	\Leftrightarrow		-
	Relief of Custody	CR	1	▼	-66.7%	-2
	Show Cause	SC	1	<u>.</u>	-87.5%	-7
	Civil Violation	CI	0	-	-100.0%	-5
	Family Abuse - Protective Order	FP	0	▼	-100.0%	-2
	Total		628	▼	-7.4%	-50
			1,347		-4.0%	-56

Category	Summary	Change	% Change	Absolute Change
Adult Criminal	319	▼	-6.5%	-22
Child Dependency	53	A	-10.2%	-6
Child in Need of Services/Supervision	4	A	-50.0%	-4
Custody and Visitation	324	<u> </u>	-8.2%	-29

^{*} Compared to same time period as previous year

^{**} Case Type Categories are defined in the 2017 Virginia Judicial Workload Assessment

The data reported reflect the case management system. The case types reported may not necessitate judicial involvement.

CPSS - JCMS CASELOAD STATISTICS OF THE JUVENILE & DOMESTIC RELATIONS DISTRICT COURTS
January 2025 thru April 2025 Dispositions (Compared to January 2024 thru April 2024)

GRAND TOTAL

Ale	exandria
District: 18	FIPS: 510

+2

-56

+15.4%

-4.0%

137 Delinquency +12.3% +15 63 Juvenile Miscellaneous -11.3% -8 3 New to Workload Study -84.2% -16 Other 172 -4.4% -8 85 **Protective Orders** -8 -8.6% Support 172 +19.4% +28

15

1,347

The data reported reflect the case management system. The case types reported may not necessitate judicial involvement.

5/12/2025 1:04:29PM

Traffic

^{*} Compared to same time period as previous year

^{**} Case Type Categories are defined in the 2017 Virginia Judicial Workload Assessment

January 2025 thru April 2025 Dispositions (Compared to January 2024 thru April 2024)

Fairfax District: 19 FIPS: 059

2025 Overall GRAND TOTAL Distribution of Caseload Change* Percentage (%) of Caseload 2025 -161 Adult 47% Adult 47.9% 47.1% 8,187 3,858 -3.5% **T** -139 -1.9% Juvenile 53% -0.5% **T** -22 52.1% 52.9% 4,329 Juvenile **GRAND TOTAL GRAND TOTAL** 2025 8,187 100% -1.9% **T** -161 100% 100% 2024

Dispositions by Division & Code

Division	Case Type Description	Code	Summary	Change	% Change	Absolute Change
Adult	Misdemeanor	CM	1,026	▼	-6.5%	-71
Aduit	Civil Support	VS	789	A	+10.3%	+74
	Other	OT	591	▼	-19.8%	-146
	Show Cause	SC	475	A	+14.5%	+60
	Felony	CF	344	▼	-13.1%	-52
	Family Abuse - Protective Order	FP	335	▼	-10.7%	-40
	Capias	CA	237	A	+21.5%	+42
	Remand Support	RS	27	A	+22.7%	+5
	Protective Order	PC	15	▼	-28.6%	-6
	Non-Family Abuse Protective Order	AP	13	▼	-27.8%	-5
	Violation of Protective Order	PV	5	A	+25.0%	+1
	Violation Family Abuse Protective Order	PS	1	\leftrightarrow		-
	Bond Forfeiture	BF	0	▼	-100.0%	-1
	Total		3,858	▼	-3.5%	-139
Juvenile	Custody Visitation	CV	1,815	A	+3.2%	+57
Juvernie	Misdemeanor	DM	543	A	+1.5%	+8
	Status	ST	487	A	-26.1%	-172
	Traffic	Т	446	A	+28.2%	+98
	Felony	DF	298	A	+6.0%	+17
	Special Immigrant Juvenile Status	SI	234	A	+77.3%	+102
	Temporary Detention Order	TD	77	A	+2.7%	+2
	Permanency Planning	PH	58	A	+26.1%	+12
	Abuse and Neglect	AN	56	▼	-21.1%	-15
	Paternity	PT	51	▼	-35.4%	-28
	Show Cause	SC	43	▼	-23.2%	-13
	Foster Care Review	FC	33	▼	-25.0%	-11
	Remand Custody	RC	29	A	+16.0%	+4
	Remand Visitation	RV	29	A	+16.0%	+4
	Terminate Parental Rights	TP	22	A	+15.8%	+3
	Voluntary Continuing Services and Support Agreem	VA	19	A	+72.7%	+8
	Capias	CA	18	▼	-71.4%	-45
	Truancy	TR	15	▼	-21.1%	-4
	Initial Foster Care	IF	14	▼	-44.0%	-11
	Non-Family Abuse Protective Order	AP	11	▼	-67.6%	-23
	Emergency Custody Order	EC	10	A	+11.1%	+1
	Child In Need of Services	CS	7	A	+75.0%	+3
	Civil Violation	CI	5	▼	-76.2%	-16
	Family Abuse - Protective Order	FP	5	A	+400.0%	+4
		MP	3	▼	-25.0%	-1
	Protective Order	PC	1	\Leftrightarrow		_
	Other	OT	0	▼	-100.0%	-6
	Total	-	4,329	▼	-0.5%	-22
	GRAND TOTAL		8,187	▼	-1.9%	-161

^{*} Compared to same time period as previous year

^{**} Case Type Categories are defined in the 2017 Virginia Judicial Workload Assessment

January 2025 thru April 2025 Dispositions (Compared to January 2024 thru April 2024)

District: 19 FIPS: 059


Dispositions by Major Case Category**				
Category	Summary	Change	% Change	Absolute Change
Adult Criminal	1,781	▼	-6.6%	-125
Child Dependency	202	A	-6.5%	-14
Child in Need of Services/Supervision	24	A	-7.7%	-2
Custody and Visitation	1,868	▼	+1.3%	+24
Delinquency	899	▼	-2.9%	-27
Juvenile Miscellaneous	487	A	-26.1%	-172
New to Workload Study	239	A	+56.2%	+86
Other	763	▼	-15.1%	-136
Protective Orders	367	A	-15.0%	-65
Support	1,111	A	+18.3%	+172
Traffic	446	A	+28.2%	+98
GRAND TOTAL	8 187		-19%	-161

^{*} Compared to same time period as previous year

^{**} Case Type Categories are defined in the 2017 Virginia Judicial Workload Assessment

January 2025 thru April 2025 Dispositions (Compared to January 2024 thru April 2024)

Fauquier
District: 20 FIPS: 061



Dispositions by Division & Code

Division	Case Type Description	Code	Summary	Change	% Change	Absolute Change
Adult	Civil Support	VS	95	A	+11.8%	+10
Aduit	Misdemeanor	CM	67	▼	-15.2%	-12
	Show Cause	SC	61	▼	-6.2%	-2
	Other	OT	34	▼	-17.1%	-
	Family Abuse - Protective Order	FP	29	▼	-19.4%	-7
	Felony	CF	22	▼	-53.2%	-2
	Capias	CA	17	A	-26.1%	-
	Remand Support	RS	10	▼	-16.7%	-;
	Motion - Protective Order	MP	8	A	+14.3%	+
	Violation of Protective Order	PV	4	A	-	+
	Non-Family Abuse Protective Order	AP	1	\leftrightarrow		
	Protective Order	PC	0	▼	-100.0%	-
	Total		348	▼	-12.3%	-49
Juvenile	Custody Visitation	CV	305	A	+2.3%	+
Javenne	Misdemeanor	DM	68	A	+25.9%	+1
	Traffic	T	27	▼	-55.7%	-3
	Remand Visitation	RV	16	A	+14.3%	+
	Remand Custody	RC	15	\leftrightarrow		
	Felony	DF	14	A	+27.3%	+
	Foster Care Review	FC	14	A	+27.3%	+
	Permanency Planning	PH	5	▼	-28.6%	-
	Abuse and Neglect	AN	4	▼	-85.2%	-2
	Entrustment	ET	4	\leftrightarrow		
	Terminate Parental Rights	TP	4	▼	-76.5%	-1
	Motion - Protective Order	MP	3	\leftrightarrow		
	Paternity	PT	3	\Leftrightarrow		
	Temporary Detention Order	TD	3	A	+200.0%	+
	Truancy	TR	3	A	+50.0%	+
	Civil Violation	CI	2	A	-	+
	Family Abuse - Protective Order	FP	2	A	-	+
	Initial Foster Care	IF	2	▼	-50.0%	-
	Status	ST	2	\leftrightarrow	-33.3%	-
	Show Cause	SC	1	A	-	+
	Voluntary Continuing Services and Support	t Agreen VA	1	▼	-66.7%	-
	Child at Risk	RI	0	▼	-100.0%	-
	Child In Need of Services	CS	0	▼	-100.0%	-
	Non-Family Abuse Protective Order	AP	0	▼	-100.0%	-
	Relief of Custody	CR	0	▼	-100.0%	-
	Total	-	498	▼	-10.3%	-5
	GRAND TOTAL		846	▼	-11.1%	-106

Category	Summary	Change	% Change	Absolute Change
Adult Criminal	149	A	-23.6%	-46
Child Dependency	34	▼	-57.0%	-45
Child in Need of Services/Supervision	3	▼	-70.0%	-7
Custody and Visitation	308	A	+2.3%	+7

^{*} Compared to same time period as previous year

^{**} Case Type Categories are defined in the 2017 Virginia Judicial Workload Assessment

The data reported reflect the case management system. The case types reported may not necessitate judicial involvement.

January 2025 thru April 2025 Dispositions (Compared to January 2024 thru April 2024)

Fauquier District: 20 FIPS: 061

Delinquency	83	A	+27.7%	+18
Juvenile Miscellaneous	2	\leftrightarrow	-33.3%	-1
New to Workload Study	2	A	-	+2
Other	78	A	-6.0%	-5
Protective Orders	43	A	-14.0%	-7
Support	117	A	+11.4%	+12
Traffic	27	▼	-55.7%	-34
GRAND TOTAL	846	▼	-11.1%	-106

^{*} Compared to same time period as previous year

^{**} Case Type Categories are defined in the 2017 Virginia Judicial Workload Assessment

Loudoun

January 2025 thru April 2025 Dispositions (Compared to January 2024 thru April 2024)

District: 20 FIPS: 107



Dispositions by Division & Code

Division	Case Type Description	Code	Summary	Change	% Change	Absolute Change
Adult	Misdemeanor	CM	249	▼	-7.4%	-20
Aduit	Civil Support	VS	176	▼	-13.3%	-27
	Show Cause	SC	176	A	-2.8%	-5
	Other	OT	135	▼	-24.2%	-43
	Family Abuse - Protective Order	FP	97	▼	-17.8%	-21
	Felony	CF	94	▼	-19.0%	-22
	Capias	CA	69	A	+1.5%	+1
	Remand Support	RS	12	A	+33.3%	+3
	Motion - Protective Order	MP	8	▼	-57.9%	-11
	Violation of Protective Order	PV	7	▼	-12.5%	-1
	Non-Family Abuse Protective Order	AP	3	A	+50.0%	+1
	Violation Family Abuse Protective Order	PS	1	A	-	+1
	Restricted License for Non-Support	SL	0		-100.0%	-1
	Total		1,027	▼	-12.4%	-145
Juvenile	Custody Visitation	CV	509	▼	-16.4%	-100
bar ciliic	Misdemeanor	DM	205	A	+0.5%	+1
	Traffic	Т	190	▼	-10.8%	-23
	Felony	DF	57	▼	-9.5%	-6
	Mental Commitment	MC	44	A	+528.6%	+37
	Special Immigrant Juvenile Status	SI	34	A	-	+34
	Remand Custody	RC	25	A	+127.3%	+14
	Remand Visitation	RV	19	A	+72.7%	+8
	Permanency Planning	PH	12	\Leftrightarrow		-
	Terminate Parental Rights	TP	11	▼	-38.9%	-7
	Foster Care Review	FC	10	▼	-9.1%	-1
	Non-Family Abuse Protective Order	AP	10	A	+150.0%	+6
	Status	ST	9		-30.8%	-4
	Temporary Detention Order	TD	9	▼	-47.1%	-8
	Truancy	TR	8	A	+166.7%	+5
	Show Cause	SC	7	▼	-12.5%	-1
	Abuse and Neglect	AN	6	▼	-33.3%	-3
	Paternity	PT	5	A	+25.0%	+1
	Child In Need of Services	CS	4		-	+4
	Emergency Custody Order	EC	4	<u></u>	-33.3%	-2
	Motion - Protective Order	MP	3	_	-66.7%	-6
	Capias	CA	2	•	-66.7%	-4
	Family Abuse - Protective Order	FP	2	<u> </u>	-	+2
	Initial Foster Care	IF	2	V	-75.0%	-6
	Child at Risk	RI	1	A	-	+1
	Entrustment	ET	1	A	-	+1
	Other	ОТ	1	A	-	+1
	Relief of Custody	CR	1	\leftrightarrow		-
	Voluntary Continuing Services and Support	9	1		100.00/	-
	Civil Violation	CI	0		-100.0%	-1
	Total		1,192	▼	-4.6%	-57
	GRAND TOTAL		2,219	▼	-8.3%	-202

^{*} Compared to same time period as previous year

^{**} Case Type Categories are defined in the 2017 Virginia Judicial Workload Assessment

The data reported reflect the case management system. The case types reported may not necessitate judicial involvement.

January 2025 thru April 2025 Dispositions (Compared to January 2024 thru April 2024)

Loudoun
District: 20 FIPS: 107

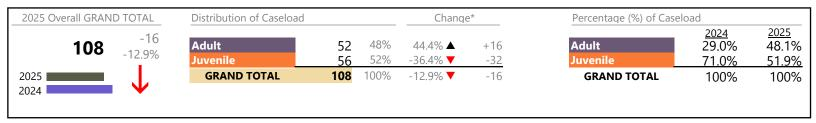
Dispositions by Major Case Category**				
Category	Summary	Change	% Change	Absolute Change
Adult Criminal	514	A	-11.5%	-67
Child Dependency	45	A	-25.0%	-15
Child in Need of Services/Supervision	12	A	+300.0%	+9
Custody and Visitation	514	A	-16.2%	-99
Delinquency	271	▼	-3.6%	-10
Juvenile Miscellaneous	9	▼	-30.8%	-4
New to Workload Study	34	A	+3,300.0%	+33
Other	249	A	+4.2%	+10
Protective Orders	123	A	-19.1%	-29
Support	258	A	-2.6%	-7
Traffic	190	▼	-10.8%	-23
GRAND TOTAL	2 219		-8 3%	-202

^{*} Compared to same time period as previous year

^{**} Case Type Categories are defined in the 2017 Virginia Judicial Workload Assessment

January 2025 thru April 2025 Dispositions (Compared to January 2024 thru April 2024)

Rappahannock
District: 20 FIPS: 157



Dispositions by Division & Code

Division	Case Type Description	Code	Summary	Change	% Change	Absolute Change
Adult	Misdemeanor	CM	15	A	+114.3%	+8
Aduit	Felony	CF	12	A	+200.0%	+8
	Other	ОТ	9	A	+50.0%	+3
	Show Cause	SC	6	\leftrightarrow	+50.0%	+2
	Civil Support	VS	5	\Leftrightarrow		-
	Family Abuse - Protective Order	FP	3	▼	-25.0%	-1
	Capias	CA	2	A	+100.0%	+1
	Motion - Protective Order	MP	0	▼	-100.0%	-1
	Non-Family Abuse Protective Order	AP	0	▼	-100.0%	-1
	Remand Support	RS	0	▼	-100.0%	-3
	Total		52	A	44.4%	+16
Juvenile	Custody Visitation	CV	28	▼	-26.3%	-10
Juvernie	Misdemeanor	DM	7	▼	-63.2%	-12
	Traffic	Т	7	▼	-58.8%	-10
	Remand Visitation	RV	4	▼	-33.3%	-2
	Felony	DF	3	A	-	+3
	Child In Need of Services	CS	2	A	+100.0%	+1
	Foster Care Review	FC	2	A	-	+2
	Capias	CA	1	A	-	+1
	Paternity	PT	1	A	-	+1
	Permanency Planning	PH	1	A	-	+1
	Initial Foster Care	IF	0	▼	-100.0%	-1
	Remand Custody	RC	0	▼	-100.0%	-6
	Total		56	▼	-36.4%	-32
	GRAND TOTAL		108	▼	-12.9%	-16

Summary	Change	% Change	Absolute Change
35	A	+133.3%	+20
3	A	+200.0%	+2
2	A	+100.0%	+1
29	A	-23.7%	-9
11	A	-42.1%	-8
13	▼	-38.1%	-8
3	▼	-50.0%	-3
5	▼	-16.7%	-1
7	▼	-58.8%	-10
108	▼	-12.9%	-16
	35 3 2 29 11 13 3 5 7	35	35

^{*} Compared to same time period as previous year

^{**} Case Type Categories are defined in the 2017 Virginia Judicial Workload Assessment

The data reported reflect the case management system. The case types reported may not necessitate judicial involvement.

January 2025 thru April 2025 Dispositions (Compared to January 2024 thru April 2024)

Henry
District: 21 FIPS: 089

2025 Overall GRAND TOTAL Distribution of Caseload Change* Percentage (%) of Caseload 2025 <u>2024</u> -193 Adult 51% Adult 48.9% 50.7% 618 -10.4% **T** -72 -13.7% Juvenile 49% -16.8% **T** -121 Juvenile <u>49.3%</u> 600 51.1% **GRAND TOTAL GRAND TOTAL** 2025 1,218 100% -13.7% **▼** -193 100% 100% 2024

Dispositions by Division & Code

Adult Civil Support Show Cause Sc 140	Division	Case Type Description	Code	Summary	Change	% Change	Absolute Change
Show Cause SC 140 A +40,0% 440 A +40,0% 440 A +40,0% A +40,	Adult	Civil Support	VS	142	▼	-27.2%	-53
Other OT 71 V -20.2% -18 Felony CF 66 A +10.0% +6 Capias CA 40 V -21.6% -11 Motion - Protective Order FP 37 V -24.5% -12 Motion - Protective Order MP 11 A +10.0% +3 Remand Support RS 2 - - Remand Support RS 2 - - Non-Family Abuse Protective Order AP 1 V -50.0% -1 Protective Order PC 1 V -75.0% -3 Restricted License for Non-Support SL 1 V -66.7% -2 Bond Forfeiture BF 0 V -100.0% -1 Morder Forective Order PC 1 V -75.0% -2 Bond Forfeiture BF 0 V -10.0% -7 Misdemeanor DM	Aduit		SC		A	+40.0%	+40
Felony		Misdemeanor	CM	103	▼	-16.3%	-20
Capias		Other	OT	71	▼	-20.2%	-18
Family Abuse - Protective Order FP 37		Felony	CF	66	A	+10.0%	+6
Motion - Protective Order		Capias	CA	40	▼	-21.6%	-11
Violation of Protective Order PV 3		Family Abuse - Protective Order	FP	37	▼	-24.5%	-12
Remand Support RS		Motion - Protective Order	MP	11	A	+10.0%	+1
Non-Family Abuse Protective Order PC 1 Y -50.0% -1		Violation of Protective Order	PV	3	A	+200.0%	+2
Non-Family Abuse Protective Order PC 1		Remand Support	RS	2	\Leftrightarrow		-
Restricted License for Non-Support SL 1		Non-Family Abuse Protective Order	AP	1	▼	-50.0%	-1
Bond Forfeiture		Protective Order	PC	1	▼	-75.0%	
Total		Restricted License for Non-Support	SL	1	▼	-66.7%	-2
Custody Visitation		Bond Forfeiture	BF	0	▼	-100.0%	-1
Misdemeanor Abuse and Neglect ANN Abuse and Neglect ANN ANN ANN ANN ANN ANN ANN ANN ANN AN		Total		618	▼	-10.4%	-72
Miscellination Diw So	luvenile		CV		▼		
Foster Care Review	Javenne		DM		A		
Permanency Planning PH 20 ▲ +11.1% +2 Traffic T 18 ▼ -5.3% -1 Status ST 16 ▼ -38.5% -10 Paternity PT 13 ▼ -27.8% -5 Temporary Detention Order TD 11 Å +10.0% +1 Initial Foster Care IF 9 ▼ -18.2% -2 Felony DF 6 ▼ -60.0% -9 Remand Custody RC 6 Å +100.0% +3 Remand Visitation RV 6 Å +100.0% +3 Remand Visitation RV 6 Å +100.0% +3 Remand Sights TP 4 ▼ -42.9% -3 Child at Risk RI 2 Å +0 +2 Child In Need of Services CS 2 Å +100.0% +1 Motion - Protective O			AN		A		
Traffic T 18 ▼ -5.3% -1 Status ST 16 ▼ -38.5% -10 Paternity PT 13 ▼ -27.8% -5 Temporary Detention Order TD 11 Å +10.0% +1 Initial Foster Care IF 9 ▼ -18.2% -2 Felony DF 6 ▼ -60.0% -9 Remand Custody RC 6 Å +100.0% +3 Remand Visitation RV 6 Å +100.0% +3 Remand Parental Rights TP 4 ▼ -42.9% -3 Child at Risk RI 2 Å +100.0% +3 Terminate Parental Rights TP 4 ▼ -42.9% -3 Child In Need of Services CS 2 Å +100.0% +1 Emergency Custody Order EC 2 Å +100.0% +1			FC		▼		-6
Status ST 16 ▼ -38.5% -10 Paternity PT 13 ▼ -27.8% -5 Temporary Detention Order TD 11 ▲ +10.0% +1 Initial Foster Care IF 9 ▼ -18.2% -2 Felony DF 6 ▼ -60.0% -9 Remand Custody RC 6 ▲ +100.0% +3 Remand Visitation RV 6 ▲ +100.0% +3 Terminate Parental Rights TP 4 ▼ -42.9% -3 Child at Risk RI 2 ▲ -4.29% -3 Child In Need of Services CS 2 A +100.0% +1 Emergency Custody Order EC 2 A +100.0% +1 Motion - Protective Order MP 2 A - + +2 +2 Other OT 2 A - + +2 +2 Other OT 2 A - + +1 +2 Capias CA 1 ▼ -50.0%			PH		A		+2
Paternity PT 13 ▼ -27.8% -5 Temporary Detention Order TD 11 ▲ +10.0% +1 Initial Foster Care IF 9 ▼ -18.2% -2 Felony DF 6 ▼ -60.0% -9 Remand Custody RC 6 ▲ +100.0% +3 Remand Visitation RV 6 ▲ +100.0% +3 Terminate Parental Rights TP 4 ▼ -42.9% -3 Child at Risk RI 2 ▲ -42.9% -3 Child In Need of Services CS 2 ▲ +100.0% +1 Emergency Custody Order EC 2 ▲ +100.0% +1 Motion - Protective Order MP 2 ▲ -4 +2 Other OT 2 A4 +2 Capias CA 1 ▼ -50.0% -1 Entrustment ET 1 A4 +1 Non-Family Abuse Protective Order AP 1 A4		Traffic	Т		▼		-1
Paternity PT 13 ▼ -27.8% -5 Temporary Detention Order TD 11 ▲ +10.0% +1 Initial Foster Care IF 9 ▼ -18.2% -2 Felony DF 6 ▼ -60.0% -9 Remand Custody RC 6 ▲ +100.0% +3 Remand Visitation RV 6 ▲ +100.0% +3 Terminate Parental Rights TP 4 ▼ -42.9% -3 Child at Risk RI 2 ▲ +2.9% -3 Child In Need of Services CS 2 ▲ +100.0% +1 Emergency Custody Order EC 2 ▲ +100.0% +1 Motion - Protective Order MP 2 ▲ - +100.0% +1 Motion - Protective Order MP 2 ▲ +2 -2 Capias CA 1 ▼ -50.0% -1 Entrustment ET 1 ▲ +1 +1 Non-Family Abuse Protective Order AP					▼		
Initial Foster Care				13	▼		-5
Initial Foster Care			TD	11	A		
Felony Remand Custody RC 6		Initial Foster Care	IF		▼	-18.2%	-2
Remand Custody RC 6 ▲ +100.0% +3 Remand Visitation RV 6 ▲ +100.0% +3 Terminate Parental Rights TP 4 ▼ -42.9% -3 Child at Risk RI 2 ▲ -2.9% -3 Child In Need of Services CS 2 ▲ +100.0% +1 Emergency Custody Order EC 2 ▲ +100.0% +1 Motion - Protective Order MP 2 ▲ - +2 Other OT 2 ▲ - +2 Capias CA 1 ▼ -50.0% -1 Entrustment ET 1 ▲ - +1 Non-Family Abuse Protective Order AP 1 ▲ - +1 Relief of Custody CR 1 ▼ -80.0% -4 Show Cause SC 1 ★ - +1 Emancipation EP 0 ▼ -100.0% -1 Mental Commitment <th></th> <td>Felony</td> <td>DF</td> <td></td> <td>▼</td> <td>-60.0%</td> <td>-9</td>		Felony	DF		▼	-60.0%	-9
Remand Visitation RV 6 A +100.0% +3 Terminate Parental Rights TP 4 Y -42.9% -3 Child at Risk RI 2 A - +2 Child In Need of Services CS 2 A +100.0% +1 Emergency Custody Order EC 2 A +100.0% +1 Motion - Protective Order MP 2 A - +2 Other OT 2 A - +2 Capias CA 1 Y -50.0% -1 Entrustment ET 1 A - +1 Non-Family Abuse Protective Order AP 1 A - +1 Relief of Custody CR 1 Y -80.0% -4 Show Cause SC 1 A - +1 Emancipation EP 0 Y -100.0% -1 Mental Commitment <th></th> <td></td> <td>RC</td> <td></td> <td>A</td> <td>+100.0%</td> <td>+3</td>			RC		A	+100.0%	+3
Terminate Parental Rights TP 4 ▼ -42.9% -3 Child at Risk RI 2 ▲ - +2 Child In Need of Services CS 2 ▲ +100.0% +1 Emergency Custody Order EC 2 ▲ +100.0% +1 Motion - Protective Order MP 2 ▲ - +2 Other OT 2 ▲ - +2 Capias CA 1 ▼ -50.0% -1 Entrustment ET 1 ▲ - +1 Non-Family Abuse Protective Order AP 1 ▲ - +1 Relief of Custody CR 1 ▼ -80.0% -4 Show Cause SC 1 ▼ -100.0% -1 Emancipation EP 0 ▼ -100.0% -1 Mental Commitment MC 0 ▼ -100.0% -1 Special Immigrant Juvenile Status SI 0 ▼ -100.0% -1 Truancy TR 0 ▼ -100.0% -1			RV		A		+3
Child at Risk RI 2 ▲ - +2 Child In Need of Services CS 2 ▲ +100.0% +1 Emergency Custody Order EC 2 ▲ +100.0% +1 Motion - Protective Order MP 2 ▲ - +2 Other OT 2 ▲ - +2 Capias CA 1 Y -50.0% -1 Entrustment ET 1 A - +1 Non-Family Abuse Protective Order AP 1 A - +1 Relief of Custody CR 1 Y -80.0% -4 Show Cause SC 1 Y -80.0% -4 Show Cause SC 1 A - +1 Emancipation EP 0 Y -100.0% -1 Mental Commitment MC 0 Y -100.0% -1 Special Immigrant Juvenile Status SI 0 Y -100.0% -1 Truancy <t< td=""><th></th><td>Terminate Parental Rights</td><td>TP</td><td></td><td>▼</td><td></td><td>-3</td></t<>		Terminate Parental Rights	TP		▼		-3
Child In Need of Services CS 2 ▲ +100.0% +1 Emergency Custody Order EC 2 ▲ +100.0% +1 Motion - Protective Order MP 2 ▲ - +2 Other OT 2 ▲ - +2 Capias CA 1 ▼ -50.0% -1 Entrustment ET 1 ▲ - +1 +1 Non-Family Abuse Protective Order AP 1 ▲ - +1 +1 Relief of Custody CR 1 ▼ -80.0% -4 Show Cause SC 1 ▲ - + +1 +1 Emancipation EP 0 ▼ -100.0% -1 Mental Commitment MC 0 ▼ -100.0% -1 Special Immigrant Juvenile Status SI 0 ▼ -100.0% -3 Truancy TR 0 ▼ -100.0% -1 Total 600 ▼ -16.8% -121			RI		A	-	
Emergency Custody Order EC 2			CS	2	A	+100.0%	
Motion - Protective Order MP 2 ▲ - +2 Other OT 2 ▲ - +2 Capias CA 1 ▼ -50.0% -1 Entrustment ET 1 ▲ - +1 Non-Family Abuse Protective Order AP 1 ▲ - +1 Relief of Custody CR 1 ▼ -80.0% -4 Show Cause SC 1 ▲ - +1 Emancipation EP 0 ▼ -100.0% -1 Mental Commitment MC 0 ▼ -100.0% -1 Special Immigrant Juvenile Status SI 0 ▼ -100.0% -3 Truancy TR 0 ▼ -100.0% -1 Total 600 ▼ -16.8% -121					A		
Other OT 2 ▲ - +2 Capias CA 1 ▼ -50.0% -1 Entrustment ET 1 ▲ - +1 Non-Family Abuse Protective Order AP 1 ▲ - +1 Relief of Custody CR 1 ▼ -80.0% -4 Show Cause SC 1 ▲ - +1 Emancipation EP 0 ▼ -100.0% -1 Mental Commitment MC 0 ▼ -100.0% -1 Special Immigrant Juvenile Status SI 0 ▼ -100.0% -3 Truancy TR 0 ▼ -100.0% -1 Total 600 ▼ -16.8% -121					A	-	+2
Capias CA 1 ▼ -50.0% -1 Entrustment ET 1 ▲ - +1 Non-Family Abuse Protective Order AP 1 ▲ - +1 Relief of Custody CR 1 ▼ -80.0% -4 Show Cause SC 1 ▲ - +1 +1 Emancipation EP 0 ▼ -100.0% -1 Mental Commitment MC 0 ▼ -100.0% -1 Special Immigrant Juvenile Status SI 0 ▼ -100.0% -3 Truancy TR 0 ▼ -100.0% -1 Total 600 ▼ -16.8% -121			OT	2	A	-	
Entrustment Non-Family Abuse Protective Order AP Relief of Custody CR Show Cause SC 1 Mental Commitment MC Special Immigrant Juvenile Status Truancy Total Total A - +1 A +1 A 1 A +1 A 1 A 1 10.0.0% 1 1 10.0.0% 1 1 10.0.0% 1 1 10.0.0% 1 -			CA	1	▼	-50.0%	
Non-Family Abuse Protective Order AP 1 ▲ - +1 Relief of Custody CR 1 ▼ -80.0% -4 Show Cause SC 1 ▲ - +1 Emancipation EP 0 ▼ -100.0% -1 Mental Commitment MC 0 ▼ -100.0% -1 Special Immigrant Juvenile Status SI 0 ▼ -100.0% -3 Truancy TR 0 ▼ -100.0% -1 Total 600 ▼ -16.8% -121				1	A	_	
Relief of Custody CR 1 ▼ -80.0% -4 Show Cause SC 1 ▲ - +1 Emancipation EP 0 ▼ -100.0% -1 Mental Commitment MC 0 ▼ -100.0% -1 Special Immigrant Juvenile Status SI 0 ▼ -100.0% -3 Truancy TR 0 ▼ -100.0% -1 Total 600 ▼ -16.8% -121		Non-Family Abuse Protective Order		1	A	-	
Show Cause SC 1 ▲ - +1 Emancipation EP 0 ▼ -100.0% -1 Mental Commitment MC 0 ▼ -100.0% -1 Special Immigrant Juvenile Status SI 0 ▼ -100.0% -3 Truancy TR 0 ▼ -100.0% -1 Total 600 ▼ -16.8% -121				1	▼	-80.0%	
Emancipation EP 0 ▼ -100.0% -1 Mental Commitment MC 0 ▼ -100.0% -1 Special Immigrant Juvenile Status SI 0 ▼ -100.0% -3 Truancy TR 0 ▼ -100.0% -1 Total 600 ▼ -16.8% -121				1	A	_	
Mental Commitment MC 0 ▼ -100.0% -1 Special Immigrant Juvenile Status SI 0 ▼ -100.0% -3 Truancy TR 0 ▼ -100.0% -1 Total 600 ▼ -16.8% -121				0	▼	-100.0%	
Special Immigrant Juvenile Status SI 0 ▼ -100.0% -3 Truancy TR 0 ▼ -100.0% -1 Total 600 ▼ -16.8% -121					▼		
Truancy TR 0 ▼ -100.0% -1 Total 600 ▼ -16.8% -121				•	▼		
Total 600 ▼ -16.8% -121				0	<u>.</u>		
GRAND TOTAL 1218 ▼ -13.7% -193				600			
		GRAND TOTAL		1,218	▼	-13.7%	-193

^{*} Compared to same time period as previous year

^{**} Case Type Categories are defined in the 2017 Virginia Judicial Workload Assessment

January 2025 thru April 2025 Dispositions (Compared to January 2024 thru April 2024)

Henry
District: 21 FIPS: 089

Dispositions by Major Case Category**				
Category	Summary	Change	% Change	Absolute Change
Adult Criminal	264	▼	-12.3%	-37
Child Dependency	87	A	-4.4%	-4
Child in Need of Services/Supervision	2	\Leftrightarrow		0
Custody and Visitation	383	▼	-25.2%	-129
Delinquency	64	A	+30.6%	+15
Juvenile Miscellaneous	17	A	-37.0%	-10
New to Workload Study	0	▼	-100.0%	-3
Other	99	A	-9.2%	-10
Protective Orders	52	A	-14.8%	-9
Support	232	A	-2.1%	-5
Traffic	18	▼	-5.3%	-1
GRAND TOTAL	1 218		-13 7%	-193


^{*} Compared to same time period as previous year

^{**} Case Type Categories are defined in the 2017 Virginia Judicial Workload Assessment

Martinsville

January 2025 thru April 2025 Dispositions (Compared to January 2024 thru April 2024)

District: 21 FIPS: 690



Dispositions by Division & Code

. ,						
Division	Case Type Description	Code	Summary	Change	% Change	Absolute Change
Adult	Show Cause	SC	87	A	+85.1%	+40
Addit	Misdemeanor	CM	49	A	+28.9%	+11
	Civil Support	VS	44	▼	-22.8%	-13
	Other	OT	23	\Leftrightarrow		-
	Felony	CF	14	A	+40.0%	+4
	Capias	CA	12	▼	-14.3%	-2
	Family Abuse - Protective Order	FP	7	A	+40.0%	+2
	Motion - Protective Order	MP	5	A	+150.0%	+3
	Protective Order	PC	1	\leftrightarrow		-
	Restricted License for Non-Support	SL	1	A	-	+1
	Violation of Protective Order	PV	1	▼	-66.7%	-2
	Total		244	A	22.0%	+44
Juvenile	Custody Visitation	CV	108	▼	-28.5%	-43
Javenne	Misdemeanor	DM	13	▼	-18.8%	-3
	Traffic	T	7	▼	-36.4%	-4
	Abuse and Neglect	AN	5	A	+66.7%	+2
	Emergency Custody Order	EC	4	A	+33.3%	+1
	Capias	CA	3	A	+200.0%	+2
	Felony	DF	3	▼	-78.6%	-11
	Temporary Detention Order	TD	3	▼	-40.0%	-2
	Foster Care Review	FC	2	A	+100.0%	+1
	Paternity	PT	2	▼	-71.4%	-5
	Permanency Planning	PH	2	▼	-66.7%	-4
	Truancy	TR	2	▼	-50.0%	-2
	Child In Need of Services	CS	1	▼	-50.0%	-1
	Initial Foster Care	IF	1	\Leftrightarrow		-
	Non-Family Abuse Protective Order	AP	1	A	-	+1
	Voluntary Continuing Services and Supp	port Agreen VA	1	A	-	+1
	Child at Risk	RI	0	▼	-100.0%	-3
	Relief of Custody	CR	0	▼	-100.0%	-1
	Remand Custody	RC	0	▼	-100.0%	-1
	Remand Visitation	RV	0	▼	-100.0%	-1
	Total		158	▼	-31.6%	-73
	GRAND TOTAL		402	▼	-6.7%	-29

Category	Summary	Change	% Change	Absolute Change
Adult Criminal	111	A	+22.0%	+20
Child Dependency	11	A	-26.7%	-4
Child in Need of Services/Supervision	3	▼	-50.0%	-3
Custody and Visitation	110	▼	-30.4%	-48
Delinquency	19	A	-38.7%	-12
Other	30	▼	-9.1%	-3
Protective Orders	13	A	+85.7%	+6
Support	98	A	+24.1%	+19
Traffic	7	▼	-36.4%	-4

^{*} Compared to same time period as previous year

^{**} Case Type Categories are defined in the 2017 Virginia Judicial Workload Assessment

The data reported reflect the case management system. The case types reported may not necessitate judicial involvement.

January 2025 thru April 2025 Dispositions (Compared to January 2024 thru April 2024)

Martinsville FIPS: 690

District: 21

GRAND TOTAL

402

-6.7%


-29

^{*} Compared to same time period as previous year

January 2025 thru April 2025 Dispositions (Compared to January 2024 thru April 2024)

Patrick

District: 21 FIPS: 141



Dispositions by Division & Code

//spositions by E	Division & Code					
Division	Case Type Description	Code	Summary	Change	% Change	Absolute Change
Adult	Civil Support	VS	59	A	+90.3%	+28
Addit	Misdemeanor	CM	47	A	+38.2%	+13
	Show Cause	SC	39		-11.4%	-5
	Other	OT	17	A	+6.3%	+1
	Family Abuse - Protective Order	FP	14	▼	-6.7%	-1
	Felony	CF	11	▼	-56.0%	-14
	Capias	CA	5	A	+150.0%	+3
	Motion - Protective Order	MP	4	▼	-42.9%	-3
	Remand Support	RS	1	▼	-50.0%	-1
	Restricted License for Non-Support	SL	1	A	-	+1
	Violation Family Abuse Protective Order	PS	1	A	-	+1
	Non-Family Abuse Protective Order	AP	0	▼	-100.0%	-1
	Total		199	A	12.4%	+22
Juvenile	Custody Visitation	CV	142	A	+9.2%	+12
Juvenne	Permanency Planning	PH	19	▼	-13.6%	-3
	Abuse and Neglect	AN	12	▼	-70.0%	-28
	Misdemeanor	DM	12	A	+500.0%	+10
	Felony	DF	6	A	+500.0%	+5
	Paternity	PT	6	A	+200.0%	+4
	Traffic	T	5	A	+66.7%	+2
	Emergency Custody Order	EC	3	A	+200.0%	+2
	Remand Custody	RC	3	▼	-57.1%	-4
	Remand Visitation	RV	3	▼	-57.1%	-4
	Temporary Detention Order	TD	3	A	+200.0%	+2
	Family Abuse - Protective Order	FP	2	A	+100.0%	+1
	Relief of Custody	CR	2	A	+100.0%	+1
	Terminate Parental Rights	TP	2	▼	-83.3%	-10
	Voluntary Continuing Services and Support	Agreen VA	2	\leftrightarrow		-
	Entrustment	ET	1	A	-	+1
	Motion - Protective Order	MP	1	▼	-66.7%	-2
	Capias	CA	0	▼	-100.0%	-1
	Foster Care Review	FC	0	▼	-100.0%	-14
	Initial Foster Care	IF	0	▼	-100.0%	-5
	Status	ST	0	▼	-100.0%	-1
	Total		224	▼	-12.5%	-32
	GRAND TOTAL		423	▼	-2.3%	-10

Dispositions by Major Case Category**

Category	Summary	Change	% Change	Absolute Change
Adult Criminal	79	A	-19.4%	-19
Child Dependency	38	A	-60.4%	-58
Custody and Visitation	148	A	+12.1%	+16
Delinquency	18	A	+350.0%	+14
Juvenile Miscellaneous	0	▼	-100.0%	-1
Other	30	A	-11.8%	-4
Protective Orders	21	▼	-22.2%	-6

^{*} Compared to same time period as previous year

^{**} Case Type Categories are defined in the 2017 Virginia Judicial Workload Assessment

January 2025 thru April 2025 Dispositions (Compared to January 2024 thr	District: 21	FIPS: 141		
Support	84	A	+121.1%	+46
Traffic	5	A	+66.7%	+2

423

CPSS - JCMS CASELOAD STATISTICS OF THE JUVENILE & DOMESTIC RELATIONS DISTRICT COURTS

GRAND TOTAL

The data reported reflect the case management system. The case types reported may not necessitate judicial involvement.

5/12/2025 1:04:29PM


Patrick

-10

-2.3%

January 2025 thru April 2025 Dispositions (Compared to January 2024 thru April 2024)

Danville District: 22 FIPS: 590



Dispositions by Division & Code

Division	Case Type Description	Code	Summary	Change	% Change	Absolute Change
Adult	Misdemeanor	CM	223	V	-7.9%	-19
Aduit	Show Cause	SC	189	A	+41.0%	+55
	Other	ОТ	181	A	+4.6%	+
	Capias	CA	140	\leftrightarrow		
	Civil Support	VS	117	A	+3.5%	+4
	Felony	CF	52	A	+33.3%	+13
	Family Abuse - Protective Order	FP	50	A	+78.6%	+22
	Non-Family Abuse Protective Order	AP	6	A	+20.0%	+ ′
	Restricted License for Non-Support	SL	2	A	-	+2
	Motion - Protective Order	MP	1	▼	-50.0%	
	Violation of Protective Order	PV	1	▼	-50.0%	-1
	Total		962	A	9.6%	+84
Juvenile	Custody Visitation	CV	164	▼	-25.1%	-55
Javenne	Misdemeanor	DM	61	▼	-16.4%	-12
	Felony	DF	33	A	+22.2%	+(
	Status	ST	26	▼	-16.1%	-[
	Truancy	TR	18	▼	-58.1%	-25
	Permanency Planning	PH	11	▼	-8.3%	- *
	Paternity	PT	9	A	+80.0%	+4
	Traffic	T	9	\leftrightarrow		
	Child In Need of Services	CS	6	A	+200.0%	+4
	Initial Foster Care	IF	6	A	+50.0%	+2
	Abuse and Neglect	AN	5	\Leftrightarrow		
	Foster Care Review	FC	5	A	+66.7%	+2
	Other	OT	5	A	-	+ [
	Mental Commitment	MC	4	A	+300.0%	+3
	Terminate Parental Rights	TP	4	A	-	+4
	Non-Family Abuse Protective Order	AP	2	A	+100.0%	+
	Special Immigrant Juvenile Status	SI	2	A	+100.0%	+ '
	Temporary Detention Order	TD	2	▼	-33.3%	-
	Family Abuse - Protective Order	FP	1	A	-	+ ^
	Civil Violation	CI	0	▼	-100.0%	-2
	Emancipation	EP	0	▼	-100.0%	- "
	Emergency Custody Order	EC	0	▼	-100.0%	-1
	Entrustment	ET	0	▼	-100.0%	
	Total		373	▼	-16.0%	-71
	GRAND TOTAL		1,335	A	1.0%	+13

Dispositions by Major Case Category**

Category	Summary	Change	% Change	Absolute Change
Adult Criminal	510	▼	-1.2%	-6
Child Dependency	31	A	+24.0%	+6
Child in Need of Services/Supervision	24	A	-46.7%	-21
Custody and Visitation	173	A	-22.8%	-51
Delinquency	94	A	-6.0%	-6
Juvenile Miscellaneous	26	▼	-18.8%	-6

^{*} Compared to same time period as previous year

^{**} Case Type Categories are defined in the 2017 Virginia Judicial Workload Assessment

The data reported reflect the case management system. The case types reported may not necessitate judicial involvement.

CPSS -	JCMS CASELOAD	STATISTICS OF 1	THE JUVENTIE &	DOMESTIC REL	ATIONS DISTRICT COURTS
CI 33	JCIVIS CASELOAD	JIAIIJIICJ OI	IIIL JOVLINILL Q	DOMESTIC KEL	ALIONS DISTINICE COOKIS

January 2025 thru April 2025 Dispositions (Compared to January 2024 thru April 2024)

Danville District: 22 FIPS: 590

New to Workload Study	2	\leftrightarrow	-33.3%	-1
Other	192	A	+7.9%	+14
Protective Orders	60	A	+66.7%	+24
Support	214	A	+39.0%	+60
Traffic	9	\leftrightarrow		0
GRAND TOTAL	1,335	A	1.0%	+13

^{*} Compared to same time period as previous year

^{**} Case Type Categories are defined in the 2017 Virginia Judicial Workload Assessment

January 2025 thru April 2025 Dispositions (Compared to January 2024 thru April 2024)

Franklin County
District: 22 FIPS: 067



Dispositions by Division & Code

Division	Case Type Description	Code	Summary	Change	% Change	Absolute Change
Adult	Civil Support	VS	139	A	+16.8%	+20
Addit	Misdemeanor	CM	121	▼	-6.9%	-9
	Show Cause	SC	103	A	+60.9%	+39
	Other	ОТ	88	A	+2.3%	+2
	Felony	CF	74	A	+469.2%	+61
	Family Abuse - Protective Order	FP	36	▼	-25.0%	-12
	Capias	CA	27	A	+58.8%	+10
	Non-Family Abuse Protective Order	AP	10	▼	-37.5%	-6
	Motion - Protective Order	MP	6	A	+20.0%	+1
	Violation of Protective Order	PV	6	A	+100.0%	+3
	Restricted License for Non-Support	SL	1	A	-	+1
	Remand Support	RS	0	▼	-100.0%	-2
	Total	-	611	A	21.5%	+108
Juvenile	Custody Visitation	CV	276	▼	-34.4%	-145
Juvernie	Misdemeanor	DM	55	▼	-43.3%	-42
	Abuse and Neglect	AN	50	▼	-18.0%	-11
	Felony	DF	25	A	+257.1%	+18
	Permanency Planning	PH	18	\Leftrightarrow		-
	Motion - Protective Order	MP	16	\leftrightarrow		-
	Traffic	Т	15	\leftrightarrow		-
	Child In Need of Services	CS	13	▼	-27.8%	-5
	Initial Foster Care	IF	12	A	+20.0%	+2
	Foster Care Review	FC	11	▼	-35.3%	-6
	Status	ST	11	▼	-64.5%	-20
	Entrustment	ET	4	A	-	+4
	Non-Family Abuse Protective Order	AP	3	A	+50.0%	+1
	Paternity	PT	3	▼	-25.0%	-1
	Terminate Parental Rights	TP	3	V	-40.0%	-2
	Remand Custody	RC	2	_	-85.7%	-12
	Remand Visitation	RV	2	· · · · · · · · · · · · · · · · · · ·	-87.5%	-14
	Restoration of Parental Rights	RR	2	<u> </u>	-	+2
	Truancy	TR	2	_	-66.7%	-4
	Voluntary Continuing Services and Support		2	Å	-	+2
	Emergency Custody Order	EC	1	_	_	+1
	Mental Commitment	MC	1		_	+1
	Relief of Custody	CR	1	~	-83.3%	-5
	Temporary Detention Order	TD	1	<u> </u>	-	+1
	Capias	CA	0	₹	-100.0%	-1
	Special Immigrant Juvenile Status	SI	0	¥	-100.0%	-1 -1
	Total	31		▼	-100.0%	-23 7
	GRAND TOTAL		1,140	▼	-10.2%	-129

Category	Summary	Change	% Change	Absolute Change
Adult Criminal	259	A	+36.3%	+69
Child Dependency	101	A	-13.7%	-16
Child in Need of Services/Supervision	15	▼	-37.5%	-9

^{*} Compared to same time period as previous year

^{**} Case Type Categories are defined in the 2017 Virginia Judicial Workload Assessment

The data reported reflect the case management system. The case types reported may not necessitate judicial involvement.

CPSS - JCMS CASELOAD STATISTICS OF THE JUVENILE & DOMESTIC RELATIONS DISTRICT COURTS
January 2025 thru April 2025 Dispositions (Compared to January 2024 thru April 2024)

Franklin	County
District: 22	FIPS: 067

Custody and Visitation	279	▼	-34.4%	-146
Delinquency	80	A	-23.8%	-25
Juvenile Miscellaneous	11	▼	-64.5%	-20
New to Workload Study	0	▼	-100.0%	-1
Other	97	A	-17.8%	-21
Protective Orders	71	A	-18.4%	-16
Support	212	A	+35.9%	+56
Traffic	15	\leftrightarrow		0
GRAND TOTAL	1,140	▼	-10.2%	-129

^{*} Compared to same time period as previous year

 $[\]ensuremath{^{**}}$ Case Type Categories are defined in the 2017 Virginia Judicial Workload Assessment

PittsylvaniaDistrict: 22 FIPS: 143

January 2025 thru April 2025 Dispositions (Compared to January 2024 thru April 2024)

2025 Overall GRAND TOTAL Distribution of Caseload Change* Percentage (%) of Caseload 2024 46.2% 2025 +22 Adult 48% 5.5% ▲ Adult 47.9% 1,238 593 +31 1.8% Juvenile Juvenile 52% -1.4% **T** 52.1% 645 53.8% **GRAND TOTAL GRAND TOTAL** 2025 1,238 100% 1.8% ▲ 100% 100% 2024

Dispositions by Division & Code

Division	Case Type Description	Code	Summary	Change	% Change	Absolute Change
Adult	Civil Support	VS	163	A	+2.5%	+4
Addit	Misdemeanor	CM	133	\leftrightarrow		-
	Show Cause	SC	103	A	+30.4%	+24
	Other	OT	86	▼	-14.9%	-15
	Family Abuse - Protective Order	FP	50	A	+6.4%	+3
	Capias	CA	22	A	+22.2%	+4
	Felony	CF	20	A	+42.9%	+6
	Violation of Protective Order	PV	6	A	+500.0%	+5
		MP	5	A	+25.0%	+1
	Non-Family Abuse Protective Order	AP	4	A	+33.3%	+1
	Restricted License for Non-Support	SL	1	A	-	+1
	Remand Support	RS	0	▼	-100.0%	-1
	Violation Family Abuse Protective Order	PS	0	▼	-100.0%	-2
	Total		593	A	5.5%	+31
Juvenile	Custody Visitation	CV	389	▼	-17.2%	-81
Javenne		DM	61	A	+306.7%	+46
	Permanency Planning	PH	30	A	+172.7%	+19
	Abuse and Neglect	AN	27	\Leftrightarrow		-
	Felony	DF	17	A	+750.0%	+15
	Child In Need of Services	CS	16	A	+45.5%	+5
	Traffic	Т	16	▼	-38.5%	-10
	Foster Care Review	FC	15	A	+50.0%	+5
	Status	ST	11	A	+83.3%	+5
	Child at Risk	RI	10	▼	-37.5%	-6
	Non-Family Abuse Protective Order	AP	8	A	+166.7%	+5
	Paternity	PT	8	▼	-46.7%	-7
	Voluntary Continuing Services and Support Agreem		7	▼	-36.4%	-4
	Initial Foster Care	IF	6	▼	-53.8%	-7
	Temporary Detention Order	TD	4	▼	-20.0%	-1
	Truancy	TR	4	\leftrightarrow		-
	Remand Custody	RC	3	A	-	+3
	Remand Visitation	RV	3	A	-	+3
	Terminate Parental Rights	TP	3	A	+50.0%	+1
	Capias	CA	2	A	-	+2
	Emergency Custody Order	EC	1	\Leftrightarrow		-
	Other	ОТ	1	A		+1
	Relief of Custody	CR	1	▼	-50.0%	-1
	Show Cause	SC	1	A	-	+1
	Special Immigrant Juvenile Status	SI	1		-	+1
	Civil Violation	CI	0	▼	-100.0%	-1
	Emancipation	EP	0	▼	-100.0%	-1
		MP	0	<u> </u>	-100.0%	-2
	Total		645	*	-1.4%	-9
	GRAND TOTAL		1,238	A	1.8%	+22

^{*} Compared to same time period as previous year

^{**} Case Type Categories are defined in the 2017 Virginia Judicial Workload Assessment

January 2025 thru April 2025 Dispositions (Compared to January 2024 thru April 2024)

PittsylvaniaDistrict: 22 FIPS: 143

Dispositions by Major Case Category** Category Summary Change % Change **Absolute Change Adult Criminal** 246 +7.0% +16 Child Dependency 99 +7.6% +7 Child in Need of Services/Supervision 20 +33.3% +5 **Custody and Visitation** 397 -18.1% -88 Delinquency 81 +376.5% +64 Juvenile Miscellaneous 11 +57.1% +4 New to Workload Study 1 0 98 Other -9.3% -10 67 **Protective Orders** ▲ +13.6% +8 202 ▲ Support +14.8% +26 Traffic 16 -38.5% -10 +22 **GRAND TOTAL** 1,238 1.8%


^{*} Compared to same time period as previous year

^{**} Case Type Categories are defined in the 2017 Virginia Judicial Workload Assessment

Roanoke

January 2025 thru April 2025 Dispositions (Compared to January 2024 thru April 2024)

District: 23 FIPS: 770



Dispositions by Division & Code

Misdemeanor	Division	Case Type Description	Code	Summary	Change	% Change	Absolute Change
Show Cause SC 325	A -114	Misdemeanor	CM	-			
Civil Support	Adult						
Cher Samily Abuse Protective Order FP 145 145 140 145 140 145 140 145 140					▼		
Family Abuse - Protective Order			OT		▼		
Felony		Family Abuse - Protective Order	FP		▼		-3
Non-Family Abuse Protective Order		Felony	CF		A	+10.1%	+7
Motion - Protective Order		Non-Family Abuse Protective Order	AP		A	+171.4%	+12
Violation of Protective Order			MP		▼	-23.8%	-5
Remand Support RS 3		Violation of Protective Order	PV		A	+45.5%	+5
Restricted License for Non-Support St. 2		Capias	CA	10	▼	-28.6%	
Criminal Support CS		Remand Support	RS		▼	-70.0%	-7
Protective Order		Restricted License for Non-Support		2	A	+100.0%	+1
Total			CS	1	A	-	+1
Custody Visitation		Protective Order	PC	1	A	-	+1
Misdemeanor Permanency Planning PH 85 A +14,9% +111 Traffic T 60 A +15,4% +8 Abuse and Neglect AN 59 Y -36,6% -34 Truancy TR 52 A +2,0% +11 Foster Care Review FC 48 Y -11,1% -6 Terminate Parental Rights FD 43 Secial Immigrant Juvenile Status ST 37 Special Immigrant Juvenile Status ST 35 A +133,3% +20 Felony DF 34 A +100,0% +17 Temporary Detention Order TD 33 Y -32,7% -16 Initial Foster Care IF 32 Y -15,8% -6 Paternity PT 21 A +61,5% +8 Motion - Protective Order MP 17 Mon-Family Abuse Protective Order MP 17 Mon-Family Abuse Protective Order MP 10 Non-Family Abuse Protective Order MP 10 Non-Family Abuse Protective Order Relief of Custody CR 7 Y -46,2% -6 Relief of Custody RC 7 Y -56,3% -9 Remand Services CS 6 Y -14,3% -1 Entrustment ET 6 A +100,0% +3 Capias CA 5 A +150,0% +3 Remand Visitation RV 5 Y -64,3% -9 Child in Need of Services CS 6 Y -14,3% -1 Entrustment ET 6 A +100,0% +3 Remand Visitation RV 5 Y -64,3% -9 Child in Need of Services CS 6 Y -14,3% -1 Entrustment FT 6 A +100,0% +3 Remand Visitation RV 5 Y -64,3% -9 Child in Need of Services CS 6 Y -14,3% -1 Entrustment FT 6 A +100,0% +3 Remand Visitation RV 5 Y -64,3% -9 Child in Need of Services CS 7 Y -64,3% -9 Child in Need of Services CS 6 Y -14,3% -1 Entrustment FT 6 A +100,0% +3 Remand Visitation RV 5 Y -64,3% -9 Child in Need of Services CS 7 Y -64,3% -9 Child in Need of Services CS 7 Y -64,3% -9 Child in Need of Services CS 7 Y -64,3% -9 Remand Custody RC 7 Y -56,3% -9 Remand RC 9 Remand Visitation RV 5 Y -64,3% -9 Remand RC 9 Remand Visitation RV 5 Y -64,3% -9 Remand RC 9		Total		1,546	A	11.3%	+157
Misdeffication	luvenile		CV		A		+173
Traffic T 60	Javenne		DM		A		+39
Abuse and Neglect AN 59		Permanency Planning	PH		A	+14.9%	+11
Truancy TR 52 ▲ +2.0% +1 Foster Care Review FC 48 ▼ -11.1% -6 Terminate Parental Rights TP 43 ▲ +19.4% +7 Special Immigrant Juvenile Status SI 37 ▲ +94.7% +18 Status ST 35 ▲ +133.3% +20 Felony DF 34 ▲ +100.0% +17 Temporary Detention Order TD 33 ▼ -32.7% -16 Initial Foster Care IF 32 ▼ -15.8% -6 Paternity PT 21 ▲ +61.5% +8 Motion - Protective Order MP 17 ▼ -41.4% -12 Mental Commitment MC 16 ▼ -38.5% -10 Non-Family Abuse Protective Order AP 10 ▲ +100.0% +5 Voluntary Continuing Services and Support Agreen VA 8 ▲ +166.7% +5 Emergency Custody Order EC 7 ▼ -56.3% -9 Remief of Custod					A		
Foster Care Review FC 48					▼		-34
Terminate Parental Rights					A		
Special Immigrant Juvenile Status SI 37					▼		
Status							
Felony					A		
Temporary Detention Order							
Initial Foster Care							
Paternity PT 21 ▲ +61.5% +8 Motion - Protective Order MP 17 ▼ -41.4% -12 Mental Commitment MC 16 ▼ -38.5% -10 Non-Family Abuse Protective Order AP 10 A +100.0% +5 Voluntary Continuing Services and Support Agreen VA 8 A +166.7% +5 Emergency Custody Order EC 7 ▼ -46.2% -6 Relief of Custody CR 7 ▼ -56.3% -9 Remand Custody RC 7 ▼ -56.3% -9 Remand Custody RC 7 ▼ -56.3% -9 Child In Need of Services CS 6 ▼ -14.3% -1 Entrustment ET 6 ▲ +100.0% +3 Capias CA 5 ▲ +150.0% +3 Remand Visitation RV 5 ▼ -64.3% -9							
Motion - Protective Order MP 17 V -41.4% -12 Mental Commitment MC 16 V -38.5% -10 Non-Family Abuse Protective Order AP 10 A +100.0% +5 Voluntary Continuing Services and Support Agreen VA 8 A +166.7% +5 Emergency Custody Order EC 7 V -46.2% -6 Relief of Custody CR 7 V -56.3% -9 Remand Custody RC 7 V -56.3% -9 Child In Need of Services CS 6 V -14.3% -1 Entrustment ET 6 A +100.0% +3 Capias CA 5 A +150.0% +3 Remand Visitation RV 5 V -64.3% -9 Other OT 2 A - +2 Civil Violation CI 1 A - +1 Family Services RL 0 V -100.0% -4							
Mental Commitment MC 16 ▼ -38.5% -10 Non-Family Abuse Protective Order AP 10 A +100.0% +5 Voluntary Continuing Services and Support Agreem VA 8 A +166.7% +5 Emergency Custody Order EC 7 ▼ -46.2% -6 Relief of Custody CR 7 ▼ -56.3% -9 Remand Custody RC 7 ▼ -56.3% -9 Child In Need of Services CS 6 ▼ -14.3% -1 Entrustment ET 6 A +100.0% +3 Remand Visitation RV 5 ▼ -64.3% -9 Other OT 2 A - +2 Civil Violation CI 1 A - +1 Family Abuse - Protective Order FP 0 ▼ -100.0% -4 Restricted Operators License RL 0 ▼ -100.0% -1 Total 1,816 A 12.2% +198 </td <td></td> <td></td> <td></td> <td></td> <td></td> <td></td> <td></td>							
Non-Family Abuse Protective Order AP 10 A +100.0% +5							
Voluntary Continuing Services and Support Agreem VA 8 ▲ +166.7% +5 Emergency Custody Order EC 7 ▼ -46.2% -6 Relief of Custody CR 7 ▼ -56.3% -9 Remand Custody RC 7 ▼ -56.3% -9 Child In Need of Services CS 6 ▼ -14.3% -1 Entrustment ET 6 ▲ +100.0% +3 Capias CA 5 ▲ +150.0% +3 Remand Visitation RV 5 ▼ -64.3% -9 Other OT 2 ▲ +2 -4 Civil Violation CI 1 ▲ +1 +1 Family Abuse - Protective Order FP 0 ▼ -100.0% -4 Restricted Operators License RL 0 ▼ -100.0% -1 Total 1,816 ▲ 12.2% +198							
Emergency Custody Order EC 7 ▼ -46.2% -6 Relief of Custody CR 7 ▼ -56.3% -9 Remand Custody RC 7 ▼ -56.3% -9 Child In Need of Services CS 6 ▼ -14.3% -1 Entrustment ET 6 ▲ +100.0% +3 Capias CA 5 ▲ +150.0% +3 Remand Visitation RV 5 ▼ -64.3% -9 Other OT 2 ▲ - +2 Civil Violation CI 1 ▲ - +1 Family Abuse - Protective Order FP 0 ▼ -100.0% -4 Restricted Operators License RL 0 ▼ -100.0% -1 Total 1,816 ▲ 12.2% +198							
Relief of Custody CR 7 ▼ -56.3% -9 Remand Custody RC 7 ▼ -56.3% -9 Child In Need of Services CS 6 ▼ -14.3% -1 Entrustment ET 6 ▲ +100.0% +3 Capias CA 5 ▲ +150.0% +3 Remand Visitation RV 5 ▼ -64.3% -9 Other OT 2 ▲ - +2 Civil Violation CI 1 ▲ - +1 Family Abuse - Protective Order FP 0 ▼ -100.0% -4 Restricted Operators License RL 0 ▼ -100.0% -1 Total 1,816 ▲ 12.2% +198							
Remand Custody RC 7 ▼ -56.3% -9 Child In Need of Services CS 6 ▼ -14.3% -1 Entrustment ET 6 ▲ +100.0% +3 Capias CA 5 ▲ +150.0% +3 Remand Visitation RV 5 ▼ -64.3% -9 Other OT 2 ▲ - +2 Civil Violation CI 1 ▲ - +1 Family Abuse - Protective Order FP 0 ▼ -100.0% -4 Restricted Operators License RL 0 ▼ -100.0% -1 Total 1,816 ▲ 12.2% +198							
Child In Need of Services CS 6 ▼ -14.3% -1 Entrustment ET 6 ▲ +100.0% +3 Capias CA 5 ▲ +150.0% +3 Remand Visitation RV 5 ▼ -64.3% -9 Other OT 2 ▲ - +2 Civil Violation CI 1 ▲ - +1 Family Abuse - Protective Order FP 0 ▼ -100.0% -4 Restricted Operators License RL 0 ▼ -100.0% -1 Total 1,816 ▲ 12.2% +198				•	<u> </u>		
Entrustment Capias CA 5 A +100.0% +3 Capias CA 5 Remand Visitation RV 5 V -64.3% -9 Other OT 2 A - +2 Civil Violation CI 1 Family Abuse - Protective Order Restricted Operators License RL O V -100.0% -1 Total 1,816 A +100.0% +3 +150.0% +3 CA 5 V -64.3% -9 Other -64.3% -9 -12 -12 -100.0% -1							
Capias CA 5 ▲ +150.0% +3 Remand Visitation RV 5 ▼ -64.3% -9 Other OT 2 ▲ - +2 Civil Violation CI 1 ▲ - +1 Family Abuse - Protective Order FP 0 ▼ -100.0% -4 Restricted Operators License RL 0 ▼ -100.0% -1 Total 1,816 ▲ 12.2% +198							
Remand Visitation RV 5 ▼ -64.3% -9 Other OT 2 ▲ - +2 Civil Violation CI 1 ▲ - +1 Family Abuse - Protective Order FP 0 ▼ -100.0% -4 Restricted Operators License RL 0 ▼ -100.0% -1 Total 1,816 ▲ 12.2% +198					•		
Other OT 2 ▲ - +2 Civil Violation CI 1 ▲ - +1 Family Abuse - Protective Order FP 0 ▼ -100.0% -4 Restricted Operators License RL 0 ▼ -100.0% -1 Total 1,816 ▲ 12.2% +198		· ·		J	_		
Civil Violation CI 1 ▲ - +1 Family Abuse - Protective Order FP 0 ▼ -100.0% -4 Restricted Operators License RL 0 ▼ -100.0% -1 Total 1,816 ▲ 12.2% +198					X	-04.5 /0	
Family Abuse - Protective Order FP 0 ▼ -100.0% -4 Restricted Operators License RL 0 ▼ -100.0% -1 Total 1,816 ▲ 12.2% +198				1	7		
Restricted Operators License RL 0 ▼ -100.0% -1 Total 1,816 ▲ 12.2% +198				0	—	-100.0%	
Total 1,816 ▲ 12.2% +198							
			142				
				•			

^{*} Compared to same time period as previous year

^{**} Case Type Categories are defined in the 2017 Virginia Judicial Workload Assessment

January 2025 thru April 2025 Dispositions (Compared to January 2024 thru April 2024)

RoanokeDistrict: 23 FIPS: 770

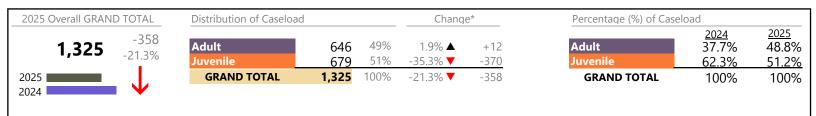
Dispositions by Major Case Category**				
Category	Summary	Change	% Change	Absolute Change
Adult Criminal	653	A	+14.0%	+80
Child Dependency	288	A	-9.1%	-29
Child in Need of Services/Supervision	58	▼		0
Custody and Visitation	1,043	▼	+20.9%	+180
Delinquency	197	A	+43.8%	+60
Juvenile Miscellaneous	37	A	+146.7%	+22
New to Workload Study	38	A	+100.0%	+19
Other	298	▼	-27.5%	-113
Protective Orders	207	A	-3.3%	-7
Support	483	A	+39.2%	+136
Traffic	60	▼	+13.2%	+7
GRAND TOTAL	3,362	A	11.8%	+355

^{*} Compared to same time period as previous year

^{**} Case Type Categories are defined in the 2017 Virginia Judicial Workload Assessment

January 2025 thru April 2025 Dispositions (Compared to January 2024 thru April 2024)

Roanoke County
District: 23 FIPS: 161



Dispositions by Division & Code

Division	Case Type Description	Code	Summary	Change	% Change	Absolute Change
Adult	Misdemeanor	CM	195	A	+25.8%	+40
Adult	Show Cause	SC	121	A	+30.1%	+28
	Civil Support	VS	119	▼	-22.7%	-3:
	Other	OT	94	▼	-4.1%	-2
	Family Abuse - Protective Order	FP	55	▼	-5.2%	-3
	Felony	CF	35	A	+2.9%	+ '
	Remand Support	RS	10	A	+100.0%	+
	Capias	CA	9	▼	-43.8%	-
	Motion - Protective Order	MP	4	▼	-50.0%	-
	Non-Family Abuse Protective Order	AP	4	▼	-63.6%	-
	Restricted License for Non-Support	SL	0	▼	-100.0%	-
	Violation of Protective Order	PV	0	▼	-100.0%	-
	Total		646	A	1.9%	+1
uvenile	Custody Visitation	CV	314	▼	-41.2%	-22
	Misdemeanor	DM	119	A	+0.8%	+
	Traffic	T	37	▼	-30.2%	-1
	Abuse and Neglect	AN	31	▼	-35.4%	-1
	Permanency Planning	PH	31	▼	-31.1%	-1
	Foster Care Review	FC	21	A	+23.5%	+
	Truancy	TR	19	A	+46.2%	+
	Felony	DF	16	▼	-66.0%	-3
	Voluntary Continuing Services and Support Agreen	r VA	13	▼	-13.3%	
	Status	ST	12	▼	-79.7%	-4
	Motion - Protective Order	MP	10	▼	-16.7%	
	Initial Foster Care	IF	9	▼	-52.6%	
	Child In Need of Services	CS	7	\leftrightarrow		
	Temporary Detention Order	TD	7	A	+75.0%	-1
	Remand Custody	RC	6	A	+20.0%	4
	Paternity	PT	5	▼	-44.4%	
	Special İmmigrant Juvenile Status	SI	5	A	_	-1
	Non-Family Abuse Protective Order	AP	4	▼	-55.6%	
	Entrustment	ET	3	A	-	-
	Relief of Custody	CR	3	A	+200.0%	-
	Civil Violation	CI	2	▼	-60.0%	
	Terminate Parental Rights	TP	2	▼	-92.9%	-2
	Capias	CA	- 1	\Leftrightarrow		
	Emergency Custody Order	EC	1	A	-	-1
	Remand Visitation	RV	1	A	-	+
	Total		679	▼	-35.3%	-37

Category	Summary	Change	% Change	Absolute Change
Adult Criminal	296	▼	+13.0%	+34
Child Dependency	113	A	-34.7%	-60
Child in Need of Services/Supervision	26	A	+30.0%	+6
Custody and Visitation	319	▼	-41.3%	-224

^{*} Compared to same time period as previous year

^{**} Case Type Categories are defined in the 2017 Virginia Judicial Workload Assessment

The data reported reflect the case management system. The case types reported may not necessitate judicial involvement.

January 2025 thru April 2025 Dispositions (Compared to January 2024 thru April 2024)			District: 23 FIPS: 161		
Delinquency	136	▼	-18.1%	-30	
Juvenile Miscellaneous	12	▼	-79.7%	-47	
New to Workload Study	7	A	+40.0%	+2	
Other	119	A	+6.3%	+7	
Protective Orders	77	▼	-21.4%	-21	
Support	183	▼	-4.7%	-9	
Traffic	37	▼	-30.2%	-16	
GRAND TOTAL	1,325	▼	-21.3%	-358	

The data reported reflect the case management system. The case types reported may not necessitate judicial involvement.

5/12/2025 1:04:29PM

^{*} Compared to same time period as previous year

^{**} Case Type Categories are defined in the 2017 Virginia Judicial Workload Assessment

January 2025 thru April 2025 Dispositions (Compared to January 2024 thru April 2024)

Salem District: 23 FIPS: 775

Juvenile 325 56% 0.0% 0 Juvenile 57.8% 55.9%	2025 Overall GRAND TOTAL	Distribution of Caseload	stribution of Caseload			e*	Percentage (%) of Caseload		
2025 GRAND TOTAL 301 100% 3.4% 2 115 GRAND TOTAL 100% 100%	EQ1					+19		42.2%	2025 44.1% 55.9%
	2023	GRAND TOTAL		100%	3.4% ▲	+19	GRAND TOTAL		100%

Dispositions by Division & Code

Division	Case Type Description	Code	Summary	Change	% Change	Absolute Change
Adult	Misdemeanor	CM	61	▼	-23.8%	-19
Adult	Civil Support	VS	49	A	+11.4%	+5
	Other	ОТ	40	A	+37.9%	+11
	Show Cause	SC	33	A	+43.5%	+10
	Capias	CA	21	A	+10.5%	+2
	Family Abuse - Protective Order	FP	20	A	+11.1%	+2
	Felony	CF	20	A	+17.6%	+3
	Remand Support	RS	9	A	+125.0%	+5
	Motion - Protective Order	MP	3	A	+50.0%	+1
	Violation of Protective Order	PV	0	▼	-100.0%	-1
	Total		256	A	8.0%	+19
Juvenile	Custody Visitation	CV	116	▼	-6.5%	-8
Juvenne	Misdemeanor	DM	61	▼	-1.6%	-1
	Abuse and Neglect	AN	28	A	+21.7%	+5
	Traffic	Т	21	▼	-32.3%	-10
	Remand Custody	RC	20	A	+300.0%	+15
	Remand Visitation	RV	19	A	+280.0%	+14
	Permanency Planning	PH	15	A	+275.0%	+11
	Felony	DF	12	A	+140.0%	+7
	Foster Care Review	FC	10	▼	-28.6%	-4
	Status	ST	7	▼	-41.7%	-5
	Temporary Detention Order	TD	5	A	+25.0%	+1
	Initial Foster Care	IF	4	▼	-55.6%	-5
	Voluntary Continuing Services and Sup	port Agreen VA	4	▼	-20.0%	-1
	Motion - Protective Order	MP	3	▼	-50.0%	-3
	Child In Need of Services	CS	0	▼	-100.0%	-1
	Emergency Custody Order	EC	0	▼	-100.0%	-1
	Mental Commitment	MC	0	▼	-100.0%	-14
	Total		325		0.0%	0
	GRAND TOTAL			A	3.4%	+19

Category	Summary	Change	% Change	Absolute Change
Adult Criminal	123	▼	-8.2%	-11
Child Dependency	61	A	+10.9%	+6
Child in Need of Services/Supervision	0	▼	-100.0%	-1
Custody and Visitation	116	▼	-6.5%	-8
Delinquency	73	A	+9.0%	+6
Juvenile Miscellaneous	7	▼	-41.7%	-5
Other	93	A	+50.0%	+31
Protective Orders	26	A		0
Support	61	A	+22.0%	+11
Traffic	21	▼	-32.3%	-10
GRAND TOTAL	581	A	3.4%	+19
1				

^{*} Compared to same time period as previous year

^{**} Case Type Categories are defined in the 2017 Virginia Judicial Workload Assessment

The data reported reflect the case management system. The case types reported may not necessitate judicial involvement.

January 2025 thru April 2025 Dispositions (Compared to January 2024 thru April 2024)

District: 23 FIPS: 775


.....

Salem

Amherst

January 2025 thru April 2025 Dispositions (Compared to January 2024 thru April 2024)

District: 24 FIPS: 009



Dispositions by Division & Code

Division	Case Type Description	Code	Summary	Change	% Change	Absolute Change
Adult	Civil Support	VS	73	A	+1.4%	+1
Adult	Misdemeanor	CM	64	▼	-26.4%	-23
	Show Cause	SC	64	A	+10.3%	+6
	Other	ОТ	55	▼	-19.1%	-13
	Felony	CF	39	A	+8.3%	+3
	Family Abuse - Protective Order	FP	33	▼	-25.0%	-11
	Capias	CA	14	A	+40.0%	+4
	Motion - Protective Order	MP	8	\leftrightarrow		-
	Remand Support	RS	3	\leftrightarrow		-
	Violation of Protective Order	PV	2	▼	-60.0%	-3
	Non-Family Abuse Protective Order	AP	1	V	-50.0%	-1
	Total	-	356	▼	-9.4%	-37
Juvenile	Custody Visitation	CV	207	▼	-10.0%	-23
Juvernie	Misdemeanor	DM	31	A	+3.3%	+1
	Traffic	Т	20	A	+100.0%	+10
	Abuse and Neglect	AN	13	▼	-7.1%	-1
	Paternity	PT	12	A	+33.3%	+3
	Felony	DF	9	▼	-30.8%	-4
	Remand Custody	RC	7	A	+133.3%	+4
	Remand Visitation	RV	7	A	+133.3%	+4
	Status	ST	6	A	+50.0%	+2
	Foster Care Review	FC	5	▼	-28.6%	-2
	Child In Need of Services	CS	3	A	+200.0%	+2
	Permanency Planning	PH	3	▼	-50.0%	-3
	Terminate Parental Rights	TP	3	A	-	+3
	Truancy	TR	3	\leftrightarrow		-
	Entrustment	ET	2	▼	-60.0%	-3
	Initial Foster Care	IF	2	▼	-33.3%	-1
	Non-Family Abuse Protective Order	AP	2	▼	-50.0%	-2
	Other	OT	2	A	-	+2
	Relief of Custody	CR	2	A	-	+2
	Voluntary Continuing Services and Suppo	rt Agreen VA	2	A	+100.0%	+1
	Emancipation	EP	1	A	-	+1
	Motion - Protective Order	MP	1	▼	-66.7%	-2
	Temporary Detention Order	TD	1	▼	-87.5%	-7
	Special Immigrant Juvenile Status	SI	0	▼	-100.0%	-1
	Total		344	▼	-3.9%	-14
	GRAND TOTAL		700	▼	-6.8%	-51

Category	Summary	Change	% Change	Absolute Change
Adult Criminal	156	▼	-11.9%	-21
Child Dependency	32	A	-11.1%	-4
Child in Need of Services/Supervision	6	A	+50.0%	+2
Custody and Visitation	219	A	-8.4%	-20
Delinquency	40	▼	-7.0%	-3
Juvenile Miscellaneous	7	A	+75.0%	+3

^{*} Compared to same time period as previous year

^{**} Case Type Categories are defined in the 2017 Virginia Judicial Workload Assessment

The data reported reflect the case management system. The case types reported may not necessitate judicial involvement.

CPSS -	JCMS CASELOAD	STATISTICS OF 1	THE JUVENTIE &	DOMESTIC REL	ATIONS DISTRICT COURTS
CI 33	JCIVIS CASELOAD	JIAIIJIICJ OI	IIIL JOVLINILL Q	DOMESTIC KEL	ALIONS DISTINICE COOKIS

District: 24 FIPS: 009

Amherst

January 2025 thru April 2025 Dispositions (Compared to January 2024 thru April 2024)

GRAND TOTAL	700	▼	-6.8%	-51
Traffic	20	A	+100.0%	+10
Support	100	A	+9.9%	+9
Protective Orders	45	▼	-26.2%	-16
Other	75	A	-11.8%	-10
New to Workload Study	0	▼	-100.0%	-1
New to Workload Study	0	~	-100.0%	


^{*} Compared to same time period as previous year

^{**} Case Type Categories are defined in the 2017 Virginia Judicial Workload Assessment

January 2025 thru April 2025 Dispositions (Compared to January 2024 thru April 2024)

District: 24 FIPS: 019

Bedford



Dispositions by Division & Code

Division	Case Type Description	Code	Summary	Change	% Change	Absolute Change
Adult	Show Cause	SC	206	A .	+106.0%	+106
Addit	Misdemeanor	CM	164	A	+9.3%	+14
	Civil Support	VS	159	▼	-0.6%	-1
	Other	OT	112	A	+47.4%	+36
	Family Abuse - Protective Order	FP	66	A	+24.5%	+13
	Felony	CF	38	▼	-2.6%	-1
	Capias	CA	30	\leftrightarrow		-
	Motion - Protective Order	MP	21	▼	-30.0%	-9
	Remand Support	RS	18	A	+28.6%	+4
	Violation of Protective Order	PV	5	▼	-58.3%	-7
	Non-Family Abuse Protective Order	AP	3	\leftrightarrow		-
	Restricted License for Non-Support	SL	2	A	-	+2
	Protective Order	PC	1	A	-	+1
	Violation Family Abuse Protective Order	PS	1		-	+1
	Total		826		23.8%	+159
Juvenile	Custody Visitation	CV	513	▼	-1.5%	-8
Javenne	Abuse and Neglect	AN	61	A	+134.6%	+35
	Truancy	TR	35	A	+94.4%	+17
	Remand Custody	RC	30	A	+50.0%	+10
	Remand Visitation	RV	30	A	+66.7%	+12
	Status	ST	27	▼	-20.6%	-7
	Misdemeanor	DM	26	▼	-3.7%	-1
	Foster Care Review	FC	20	▼	-35.5%	-11
	Permanency Planning	PH	20	▼	-16.7%	-4
	Motion - Protective Order	MP	17	▼	-15.0%	-3
	Traffic	T	16	▼	-27.3%	-6
	Entrustment	ET	15	A	+275.0%	+11
	Terminate Parental Rights	TP	13	A	+85.7%	+6
	Voluntary Continuing Services and Support	t Agreen VA	10	A	+25.0%	+2
	Paternity	PT	8	A	+33.3%	+2
	Initial Foster Care	IF	7	A	+16.7%	+1
	Child In Need of Services	CS	6	A	+50.0%	+2
	Non-Family Abuse Protective Order	AP	5	▼	-28.6%	-2
	Temporary Detention Order	TD	5	A	+25.0%	+1
	Felony	DF	2	▼	-83.3%	-10
	Relief of Custody	CR	2	▼	-60.0%	-3
	Show Cause	SC	2	\leftrightarrow		-
	Special Immigrant Juvenile Status	SI	1	A	-	+1
	Emancipation	EP	0	▼	-100.0%	-1
	Emergency Custody Order	EC	0	▼	-100.0%	-1
	Juvenile Support	JS	0	▼	-100.0%	-1
	Other	OT	0	▼	-100.0%	-2
	Total		871	A	4.8%	+40
	GRAND TOTAL		1,697	A	13.3%	+199

^{*} Compared to same time period as previous year

^{**} Case Type Categories are defined in the 2017 Virginia Judicial Workload Assessment

The data reported reflect the case management system. The case types reported may not necessitate judicial involvement.

January 2025 thru April 2025 Dispositions (Compared to January 2024 thru April 2024)

BedfordDistrict: 24 FIPS: 019

Dispositions by Major Case Category**				
Category	Summary	Change	% Change	Absolute Change
Adult Criminal	378	A	+26.4%	+79
Child Dependency	148	A	+33.3%	+37
Child in Need of Services/Supervision	41	A	+78.3%	+18
Custody and Visitation	521	A	-1.1%	-6
Delinquency	30	A	-25.0%	-10
Juvenile Miscellaneous	27	▼	-22.9%	-8
New to Workload Study	1	A	-	+1
Other	195	A	+44.4%	+60
Protective Orders	112	▼	-0.9%	-1
Support	228	A	+18.1%	+35
Traffic	16	▼	-27.3%	-6
GRAND TOTAL	1,697	A	13.3%	+199

^{*} Compared to same time period as previous year

^{**} Case Type Categories are defined in the 2017 Virginia Judicial Workload Assessment

January 2025 thru April 2025 Dispositions (Compared to January 2024 thru April 2024)

Campbell District: 24 FIPS: 031

2025 Overall GRAND TOTAL Distribution of Caseload Change* Percentage (%) of Caseload 2025 <u>2024</u> +2046% Adult Adult 1,154 534 -2.9% **T** -16 48.5% 46.3% 1.8% Juvenile 54% 6.2% ▲ +36 51.5% 620 Juvenile 53.7% **GRAND TOTAL GRAND TOTAL** 2025 1,154 100% 1.8% ▲ +20 100% 100% 2024

Dispositions by Division & Code

Division	Case Type Description	Code	Summary	Change	% Change	Absolute Change
Adult	Civil Support	VS	118	▼	-33.3%	-59
Aduit	Misdemeanor	CM	115	A	+40.2%	+33
	Show Cause	SC	103	A		-
	Family Abuse - Protective Order	FP	65	A	+41.3%	+19
	Other	ОТ	65	A	-17.7%	-14
	Felony	CF	33	A	+32.0%	+8
	Capias	CA	27	▼	-12.9%	-4
	Non-Family Abuse Protective Order	AP	3	\leftrightarrow		-
	Motion - Protective Order	MP	2	▼	-50.0%	-2
	Remand Support	RS	2	A	-	+2
	Violation of Protective Order	PV	1	A	-	+1
	Total		534	▼	-2.9%	-16
Juvenile	Custody Visitation	CV	386	▼	-9.2%	-39
Javenne	Misdemeanor	DM	45	A	+15.4%	+6
	Traffic	Т	27	A	+17.4%	+4
	Terminate Parental Rights	TP	25	A	-	+25
	Abuse and Neglect	AN	19	▼	-5.0%	-1
	Foster Care Review	FC	16	A	+23.1%	+3
	Felony	DF	14	A	+366.7%	+11
	Remand Visitation	RV	14	A	-	+14
	Status	ST	14	A	+40.0%	+4
	Remand Custody	RC	13	A	-	+13
	Permanency Planning	PH	11	A	+10.0%	+1
	Truancy	TR	10	A	+66.7%	+4
	Initial Foster Care	IF	5	▼	-50.0%	-5
	Child In Need of Services	CS	4	A	+300.0%	+3
	Paternity	PT	4	A	+100.0%	+2
	Temporary Detention Order	TD	4	A	+33.3%	+1
	Civil Violation	CI	2	A	-	+2
	Relief of Custody	CR	2	A	-	+2
	Special Immigrant Juvenile Status	SI	2	A	+100.0%	+1
	Motion - Protective Order	MP	1	▼	-83.3%	-5
	Non-Family Abuse Protective Order	AP	1	▼	-88.9%	-8
	Other	ОТ	1	\leftrightarrow		-
	Emergency Custody Order	EC	0	▼	-100.0%	-1
	Voluntary Continuing Services and Suppor	rt Agreen VA	0	▼	-100.0%	-1
	Total		620	A	6.2%	+36
	GRAND TOTAL		1,154	A	1.8%	+20

Category	Summary	Change	% Change	Absolute Change
Adult Criminal	234	A	+15.3%	+31
Child Dependency	78	A	+44.4%	+24
Child in Need of Services/Supervision	14	A	+100.0%	+7
Custody and Visitation	390	A	-8.7%	-37
Delinquency	59	A	+40.5%	+17
Juvenile Miscellaneous	14	A	+40.0%	+4

^{*} Compared to same time period as previous year

^{**} Case Type Categories are defined in the 2017 Virginia Judicial Workload Assessment

The data reported reflect the case management system. The case types reported may not necessitate judicial involvement.

January 2025 thru April 2025 Dispositions (Compared to January 2024 thru April 2024)

Campbell District: 24 FIPS: 031

GRAND TOTAL	1,154	A	1.8%	+20
Traffic	27	A	+17.4%	+4
Support	163	▼	-24.2%	-52
Protective Orders	72	▼	+5.9%	+4
Other	99	A	+17.9%	+15
New to Workload Study	4	A	+300.0%	+3

^{*} Compared to same time period as previous year

^{**} Case Type Categories are defined in the 2017 Virginia Judicial Workload Assessment

January 2025 thru April 2025 Dispositions (Compared to January 2024 thru April 2024)

Lynchburg

District: 24 FIPS: 680 2025 Overall GRAND TOTAL Distribution of Caseload Change*



Dispositions by Division & Code

Adult	Show Cause					
Addit		SC	327	A	+75.8%	+141
	Misdemeanor	CM	282	A	+27.6%	+61
	Other	OT	201	A	-3.8%	-8
	Civil Support	VS	176	▼	-12.9%	-26
	Felony	CF	109	▼	-19.9%	-27
	Capias	CA	75	▼	+44.2%	+23
	Family Abuse - Protective Order	FP	64	▼	-23.8%	-20
	Motion - Protective Order	MP	16	▼	-20.0%	-4
	Non-Family Abuse Protective Order	AP	4	▼	-42.9%	-3
	Remand Support	RS	4	\leftrightarrow		-
	Restricted License for Non-Support	SL	2	\leftrightarrow		-
	Total		1,260	A	12.2%	+137
Juvenile	Custody Visitation	CV	453	A	+1.6%	+7
Javenne	Misdemeanor	DM	109	▼	-9.9%	-12
	Terminate Parental Rights	TP	75	▼	-5.1%	-4
	Foster Care Review	FC	58	\leftrightarrow		-
	Permanency Planning	PH	50	A	+13.6%	+6
	Abuse and Neglect	AN	47	▼	-16.1%	-9
	Traffic	T	33	A	+37.5%	+9
	Felony	DF	29	▼	-9.4%	-3
	Truancy	TR	26	A	+23.8%	+5
	Entrustment	ET	25	▼	-37.5%	-15
	Paternity	PT	22	A	+10.0%	+2
	Initial Foster Care	IF	18	▼	-40.0%	-12
	Emergency Custody Order	EC	17	A	+13.3%	+2
	Mental Commitment	MC	15	▼	-34.8%	-8
	Child In Need of Services	CS	14	▼	-26.3%	-5
	Temporary Detention Order	TD	14	<u> </u>	+40.0%	+4
	Child at Risk	RI	12	V	-47.8%	-11
	Non-Family Abuse Protective Order	AP	7		+75.0%	+3
	Status	ST	6	▼	-79.3%	-23
	Motion - Protective Order	MP	5	\leftrightarrow	450.00/	-
	Special Immigrant Juvenile Status	SI	5		+150.0%	+3
	Voluntary Continuing Services and Support	-	5	▼	-37.5%	-3
	Other	OT	3	↔	E7 10/	-
	Remand Custody	RC	3		-57.1%	-4
	Civil Violation	CI	0		-100.0%	-2
	Protective Order	PC RV	0		-100.0%	-1
	Remand Visitation Total	KV	0 1,051	▼	-100.0% - 6.7%	-4 - 75
			•	•		
	GRAND TOTAL		2,311	A	2.8%	+62

Category	Summary	Change	% Change	Absolute Change
Adult Criminal	683	A	+27.0%	+145
Child Dependency	290	▼	-14.2%	-48
Child in Need of Services/Supervision	40	\blacksquare		0

^{*} Compared to same time period as previous year

^{**} Case Type Categories are defined in the 2017 Virginia Judicial Workload Assessment

The data reported reflect the case management system. The case types reported may not necessitate judicial involvement.

CPSS - JCMS CASELOAD STATISTICS OF THE JUVENILE & DOMESTIC RELA	TIONS DISTRICT COURTS
--	-----------------------

January 2025 thru April 2025 Dispositions (Compared to January 2024 thru April 2024)

LynchburgDistrict: 24 FIPS: 680

Custody and Visitation	475	A	+1.9%	+9
Delinquency	138	▼	-10.4%	-16
Juvenile Miscellaneous	6	▼	-79.3%	-23
New to Workload Study	5	A	+25.0%	+1
Other	257	A	-6.5%	-18
Protective Orders	96	▼	-20.0%	-24
Support	288	▼	+10.3%	+27
Traffic	33	A	+37.5%	+9
GRAND TOTAL	2,311	A	2.8%	+62

The data reported reflect the case management system. The case types reported may not necessitate judicial involvement.

5/12/2025 1:04:29PM

^{*} Compared to same time period as previous year

^{**} Case Type Categories are defined in the 2017 Virginia Judicial Workload Assessment

January 2025 thru April 2025 Dispositions (Compared to January 2024 thru April 2024)

Nelson

District: 24 FIPS: 125



Dispositions by Division & Code

Division	Case Type Description	Code	Summary	Change	% Change	Absolute Change
Adult	Show Cause	SC	38	A	+8.6%	+3
Aduit	Misdemeanor	CM	34	A	+13.3%	+4
	Other	OT	21	▼	-4.5%	-1
	Civil Support	VS	15	▼	-50.0%	-15
	Capias	CA	14	A	+75.0%	+6
	Felony	CF	9	▼	-43.8%	-7
	Family Abuse - Protective Order	FP	5	▼	-37.5%	-3
	Protective Order	PC	3	A	-	+3
	Remand Support	RS	1	A	-	+1
	Violation of Protective Order	PV	1	▼	-50.0%	-1
	Motion - Protective Order	MP	0	▼	-100.0%	-4
	Total		141	▼	-9.0%	-14
Juvenile	Custody Visitation	CV	74	▼	-9.8%	-8
Javenne	Misdemeanor	DM	10	\Leftrightarrow		-
	Foster Care Review	FC	9	A	+80.0%	+4
	Abuse and Neglect	AN	7	A	+133.3%	+4
	Traffic	T	7	A	+16.7%	+1
	Terminate Parental Rights	TP	6	A	+50.0%	+2
	Child In Need of Services	CS	4	A	+300.0%	+3
	Initial Foster Care	IF	3	A	+200.0%	+2
	Permanency Planning	PH	2	▼	-60.0%	-3
	Remand Custody	RC	2	A	-	+2
	Truancy	TR	2	▼	-50.0%	-2
	Child at Risk	RI	1	▼	-75.0%	-3
	Felony	DF	1	A	-	+1
	Paternity	PT	1	\Leftrightarrow		-
	Temporary Detention Order	TD	1	\Leftrightarrow		-
	Entrustment	ET	0	▼	-100.0%	-2
	Mental Commitment	MC	0	▼	-100.0%	-1
	Motion - Protective Order	MP	0	▼	-100.0%	-4
	Other	OT	0	▼	-100.0%	-1
	Status	ST	0	▼	-100.0%	-8
	Total		130	▼	-9.1%	-13
	GRAND TOTAL		271	▼	-9.1%	-27
			-/-		3:170	

Category	Summary	Change	% Change	Absolute Change
Adult Criminal	85	A	+11.8%	+9
Child Dependency	28	A	+16.7%	+4
Child in Need of Services/Supervision	6	A	+20.0%	+1
Custody and Visitation	75	▼	-9.6%	-8
Delinquency	11	A	+10.0%	+1
Juvenile Miscellaneous	0	▼	-100.0%	-8
Other	25	A		0
Protective Orders	5	▼	-68.8%	-11
Support	29	▼	-35.6%	-16

^{*} Compared to same time period as previous year

^{**} Case Type Categories are defined in the 2017 Virginia Judicial Workload Assessment

The data reported reflect the case management system. The case types reported may not necessitate judicial involvement.

January 2025 thru April 2025 Dispositions (Compared to January 2024 thru April 2024)

Nelson
District: 24 FIPS: 125

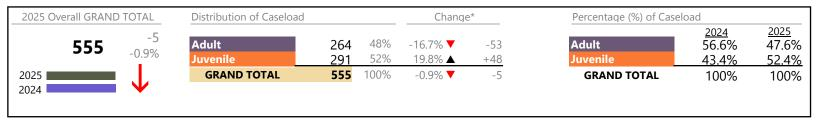
Traffic	7	A	+16.7%	+1
GRAND TOTAL	271	•	-9.1%	-27

^{*} Compared to same time period as previous year

^{**} Case Type Categories are defined in the 2017 Virginia Judicial Workload Assessment

January 2025 thru April 2025 Dispositions (Compared to January 2024 thru April 2024)

Alleghany
District: 25 FIPS: 005



Dispositions by Division & Code

Division	Case Type Description	Code	Summary	Change	% Change	Absolute Change
Adult	Misdemeanor	CM	77	\leftrightarrow		-
Addit	Other	OT	53	A	+6.0%	+3
	Civil Support	VS	43	▼	-14.0%	-7
	Show Cause	SC	36	▼	-33.3%	-18
	Family Abuse - Protective Order	FP	18	\Leftrightarrow		-
	Felony	CF	11	▼	-75.0%	-33
	Capias	CA	8	▼	-20.0%	-2
	Non-Family Abuse Protective Order	AP	5	A	-	+5
	Violation of Protective Order	PV	5	\Leftrightarrow		-
	Remand Support	RS	4	▼	-20.0%	-1
	Motion - Protective Order	MP	3	A	+50.0%	+1
	Restricted License for Non-Support	SL	1	\leftrightarrow		-
	Protective Order	PC	0	▼	-100.0%	-1
	Total		264	▼	-16.7%	-53
Juvenile	Custody Visitation	CV	107	▼	-27.2%	-40
dveille	Abuse and Neglect	AN	25	A	-	+25
	Traffic	T	24	A	+50.0%	+8
	Misdemeanor	DM	23	A	+228.6%	+16
	Motion - Protective Order	MP	15	A	+275.0%	+11
	Felony	DF	11	A	+120.0%	+6
	Foster Care Review	FC	11	A	-	+11
	Status	ST	11	_	-42.1%	-8
	Initial Foster Care	IF	8	A	+700.0%	+7
	Permanency Planning	PH	8	A	+100.0%	+4
	Remand Custody	RC	8	A	+14.3%	+1
	Remand Visitation	RV	8	A	-	+8
	Truancy	TR	8	▼	-11.1%	-1
	Child In Need of Services	CS	4	▼	-20.0%	-1
	Show Cause	SC	4	A	+300.0%	+3
	Temporary Detention Order	TD	4	\Leftrightarrow		-
	Emergency Custody Order	EC	3	\leftrightarrow		-
	Paternity	PT	3	A	+50.0%	+1
	Non-Family Abuse Protective Order	AP	2	\Leftrightarrow		-
	Other	OT	2	▼	-50.0%	-2
	Entrustment	ET	1	A	-	+1
	Relief of Custody	CR	1	\Leftrightarrow		_
	Civil Violation	CI	Ö	▼	-100.0%	-1
	Emancipation	EP	Õ	▼	-100.0%	-1
	Total		291	A	19.8%	+48
	-					

Category	Summary	Change	% Change	Absolute Change
Adult Criminal	114	▼	-31.7%	-53
Child Dependency	54	A	+800.0%	+48
Child in Need of Services/Supervision	13	▼	-13.3%	-2
Custody and Visitation	110	_	-26.2%	-39

^{*} Compared to same time period as previous year

^{**} Case Type Categories are defined in the 2017 Virginia Judicial Workload Assessment

The data reported reflect the case management system. The case types reported may not necessitate judicial involvement.

CPSS - JCMS CASELOAD	STATISTICS OF THE JUV	ENILE & DOMESTIC RELATI	ONS DISTRICT COURTS
CI 35 JCIVIS CASELOAD	51A11511C5 O1 111E 30 V	LIVILL & DOWNEDITE KELAIT	OIIS DISTINCT COOKIS

January 2025 thru April 2025 Dispositions (Compared to January 2024 thru April 2024)

Alleghany
District: 25 FIPS: 005

Delinquency	37	A	+208.3%	+25
Juvenile Miscellaneous	11	A	-45.0%	-9
New to Workload Study	0	▼	-100.0%	-1
Other	82	A	+12.3%	+9
Protective Orders	43	A	+65.4%	+17
Support	67	▼	-10.7%	-8
Traffic	24	A	+50.0%	+8
GRAND TOTAL	555	▼	-0.9%	-5

The data reported reflect the case management system. The case types reported may not necessitate judicial involvement.

5/12/2025 1:04:29PM

^{*} Compared to same time period as previous year

^{**} Case Type Categories are defined in the 2017 Virginia Judicial Workload Assessment

Augusta

January 2025 thru April 2025 Dispositions (Compared to January 2024 thru April 2024)

District: 25 FIPS: 015



Dispositions by Division & Code

Division	Case Type Description	Code	Summary	Change	% Change	Absolute Change
Adult	Show Cause	SC	163	A	+63.0%	+63
Adult	Misdemeanor	CM	147	A	+4.3%	+6
	Civil Support	VS	121	▼	-11.0%	-15
	Other	OT	72	▼	-22.6%	-21
	Capias	CA	64	A	+20.8%	+11
	Family Abuse - Protective Order	FP	53	A	+17.8%	+8
	Felony	CF	45	▼	-8.2%	-4
	Remand Support	RS	17	▼	-19.0%	-4
	Motion - Protective Order	MP	8	▼	-38.5%	-5
	Restricted License for Non-Support	SL	4	A	+300.0%	+3
	Violation of Protective Order	PV	3	A	-	+3
	Non-Family Abuse Protective Order	AP	2	▼	-66.7%	-4
	Protective Order	PC	1	A	-	+1
	Total		700	A	6.4%	+42
Juvenile	Custody Visitation	CV	315	▼	-29.1%	-129
Juvenne	Traffic	T	74	A	+174.1%	+47
	Misdemeanor	DM	73	A	+12.3%	+8
	Foster Care Review	FC	28	A	+7.7%	+2
	Abuse and Neglect	AN	27	A	+22.7%	+5
	Remand Custody	RC	27	▼	-10.0%	-3
	Remand Visitation	RV	22	▼	-26.7%	-8
	Initial Foster Care	IF	17	A	+240.0%	+12
	Temporary Detention Order	TD	16	A	+14.3%	+2
	Emergency Custody Order	EC	13	▼	-13.3%	-2
	Motion - Protective Order	MP	13	A	+18.2%	+2
	Felony	DF	12	▼	-14.3%	-2
	Permanency Planning	PH	11	\Leftrightarrow		-
	Voluntary Continuing Services and Support	Agreen VA	7	A	+40.0%	+2
	Terminate Parental Rights	TP	6	A	+20.0%	+1
	Truancy	TR	6	▼	-77.8%	-21
	Child In Need of Services	CS	5	▼	-50.0%	-5
	Status	ST	5	A	+66.7%	+2
	Non-Family Abuse Protective Order	AP	3	▼	-40.0%	-2
	Paternity	PT	3	▼	-50.0%	-3
	Show Cause	SC	3	A	+50.0%	+1
	Civil Violation	CI	1	▼	-66.7%	-2
	Family Abuse - Protective Order	FP	1	\Leftrightarrow		-
	Other	OT	1	▼	-50.0%	-1
	Restricted Operators License	RL	1	A	-	+1
	Special Immigrant Juvenile Status	SI	1	\leftrightarrow		-
	Emancipation	EP	0	▼	-100.0%	-1
	Relief of Custody	CR	0	▼	-100.0%	-1
	Total		691	▼	-12.1%	-95
	GRAND TOTAL		1,391	▼	-3.7%	-53

^{*} Compared to same time period as previous year

^{**} Case Type Categories are defined in the 2017 Virginia Judicial Workload Assessment

The data reported reflect the case management system. The case types reported may not necessitate judicial involvement.

January 2025 thru April 2025 Dispositions (Compared to January 2024 thru April 2024)

Augusta
District: 25 FIPS: 015

Dispositions by Major Case Category**				
Category	Summary	Change	% Change	Absolute Change
Adult Criminal	338	A	+16.6%	+48
Child Dependency	96	A	+28.0%	+21
Child in Need of Services/Supervision	11	▼	-70.3%	-26
Custody and Visitation	318	▼	-29.3%	-132
Delinquency	88	A	+8.6%	+7
Juvenile Miscellaneous	5	\blacksquare		0
New to Workload Study	2	▼	-50.0%	-2
Other	168	▼	-17.6%	-36
Protective Orders	80	▼	-1.2%	-1
Support	210	A	+10.5%	+20
Traffic	75	A	+177.8%	+48
GRAND TOTAL	1,391	▼	-3.7%	-53


^{*} Compared to same time period as previous year

^{**} Case Type Categories are defined in the 2017 Virginia Judicial Workload Assessment

January 2025 thru April 2025 Dispositions (Compared to January 2024 thru April 2024)

Bath

District: 25 FIPS: 017



Dispositions by Division & Code

Division	Case Type Description	Code	Summary	Change	% Change	Absolute Change
Adult	Felony	CF	17	A	+1,600.0%	+16
Aduit	Other	ОТ	9	A	+125.0%	+5
	Misdemeanor	CM	4	\leftrightarrow		-
	Civil Support	VS	2	▼	-75.0%	-6
	Family Abuse - Protective Order	FP	2	\leftrightarrow		-
	Capias	CA	1	A	-	+1
	Motion - Protective Order	MP	1	\leftrightarrow		-
	Show Cause	SC	1	_	-50.0%	-1
	Total		37	A	68.2%	+15
Juvenile	Custody Visitation	CV	16	A	+23.1%	+3
Juvenne	Misdemeanor	DM	7	A	+40.0%	+2
	Traffic	T	4	A	+100.0%	+2
	Abuse and Neglect	AN	3	A	-	+3
	Felony	DF	1	A	-	+1
	Initial Foster Care	IF	1	A	-	+1
	Paternity	PT	1	A	-	+1
	Remand Custody	RC	1	A	_	+1
	Show Cause	SC	1	A	-	+1
	Child In Need of Services	CS	0	▼	-100.0%	-2
	Civil Violation	CI	0	▼	-100.0%	-1
	Emergency Custody Order	EC	0		-100.0%	-1
	Total		35	A	45.8%	+11
	GRAND TOTAL		72	A	56.5%	+26

Dispositions by Major Case Category**

Category	Summary	Change	% Change	Absolute Change
Adult Criminal	23	A	+360.0%	+18
Child Dependency	4	A	-	+4
Child in Need of Services/Supervision	1	A	-50.0%	-1
Custody and Visitation	17	A	+30.8%	+4
Delinquency	8	A	+60.0%	+3
New to Workload Study	0	▼	-100.0%	-1
Other	10	A	+100.0%	+5
Protective Orders	3	\leftrightarrow		0
Support	2	▼	-80.0%	-8
Traffic	4	A	+100.0%	+2
GRAND TOTAL	72	A	56.5%	+26

^{*} Compared to same time period as previous year

^{**} Case Type Categories are defined in the 2017 Virginia Judicial Workload Assessment

BotetourtDistrict: 25 FIPS: 023

January 2025 thru April 2025 Dispositions (Compared to January 2024 thru April 2024)



Dispositions by Division & Code

Division	Case Type Description	Code	Summary	Change	% Change	Absolute Change
Adult	Other	ОТ	56	A	+43.6%	+17
Adult	Misdemeanor	CM	49	A	+14.0%	+6
	Civil Support	VS	33	▼	-29.8%	-14
	Show Cause	SC	32	A	+77.8%	+14
	Family Abuse - Protective Order	FP	22	A	+100.0%	+1
	Felony	CF	16	A	+45.5%	+[
	Capias	CA	7	A	+75.0%	+3
	Remand Support	RS	6	▼	-50.0%	-(
	Motion - Protective Order	MP	5	\Leftrightarrow		
	Non-Family Abuse Protective Order	AP	4	\Leftrightarrow		
	Protective Order	PC	1	A	-	+ '
	Total		231	A	19.1%	+37
Juvenile	Custody Visitation	CV	90	▼	-16.7%	-18
Juvenne	Misdemeanor	DM	23	A	+21.1%	+4
	Traffic	T	20	▼	-42.9%	-1!
	Remand Custody	RC	17	▼	-48.5%	-1
	Remand Visitation	RV	17	▼	-46.9%	-1.
	Felony	DF	14	A	+600.0%	+17
	Abuse and Neglect	AN	8	A	+14.3%	+
	Child In Need of Services	CS	5	A	+25.0%	+
	Truancy	TR	4	▼	-20.0%	=
	Foster Care Review	FC	2	A	+100.0%	+
	Motion - Protective Order	MP	2	A	+100.0%	+
	Non-Family Abuse Protective Order	AP	2	A	-	+2
	Permanency Planning	PH	2	A	+100.0%	+ '
	Terminate Parental Rights	TP	2	A	-	+ 2
	Civil Violation	CI	1	▼	-85.7%	-(
	Emergency Custody Order	EC	1	▼	-80.0%	-4
	Initial Foster Care	IF	1	A	-	+
	Paternity	PT	1	A	-	+
	Show Cause	SC	1	\leftrightarrow		
	Special Immigrant Juvenile Status	SI	1	A	-	+ ′
	Status	ST	1	\leftrightarrow		
	Family Abuse - Protective Order	FP	0	▼	-100.0%	-3
	Mental Commitment	MC	0	▼	-100.0%	
	Temporary Detention Order	TD	0	▼	-100.0%	
	Total	•	215	▼	-19.5%	-52
	GRAND TOTAL		446	▼	-3.3%	-15

Dispositions by Major Case Category**

Category	Summary	Change	% Change	Absolute Change
Adult Criminal	84	A	+21.7%	+15
Child Dependency	15	A	+66.7%	+6
Child in Need of Services/Supervision	9	A		0
Custody and Visitation	91	A	-15.7%	-17
Delinquency	38	A	+72.7%	+16
Juvenile Miscellaneous	1	\Leftrightarrow		0

^{*} Compared to same time period as previous year

5/12/2025 1:04:29PM

^{**} Case Type Categories are defined in the 2017 Virginia Judicial Workload Assessment

The data reported reflect the case management system. The case types reported may not necessitate judicial involvement.

CPSS - JCMS CASELOAD	STATISTICS OF THE JUV	ENILE & DOMESTIC RELATI	ONS DISTRICT COURTS
CI 35 JCIVIS CASELOAD	51A11511C5 O1 111E 30 V	LIVILL & DOWNEDITE KELAIT	OIIS DISTINCT COOKIS

January 2025 thru April 2025 Dispositions (Compared to January 2024 thru April 2024)

BotetourtDistrict: 25 FIPS: 023

-21.1% +45.8% -42.9%	-26 +11 0 -15
-21.1%	-26
0 1 101	2.0
-71.4%	-5

5/12/2025 1:04:29PM


^{*} Compared to same time period as previous year

^{**} Case Type Categories are defined in the 2017 Virginia Judicial Workload Assessment

Buena Vista

January 2025 thru April 2025 Dispositions (Compared to January 2024 thru April 2024)

District: 25 FIPS: 530 2025 <u>2024</u> 62.3% 61.3%



Dispositions by Division & Code

Division	Case Type Description	Code	Summary	Change	% Change	Absolute Change
Adult	Misdemeanor	CM	44	A	+69.2%	+18
Addit	Other	ОТ	28	A	+86.7%	+13
	Civil Support	VS	16	▼	-36.0%	-9
	Show Cause	SC	15	A	+15.4%	+2
	Family Abuse - Protective Order	FP	10	▼	-9.1%	-1
	Felony	CF	9	A	+12.5%	+1
	Capias	CA	4			-
	Motion - Protective Order	MP	2	A	-	+2
	Non-Family Abuse Protective Order	AP	1	A	-	+1
	Remand Support	RS	0	▼	-100.0%	-1
	Total		129	A	25.2%	+26
Juvenile	Custody Visitation	CV	35	A	+118.8%	+19
Juvernie	Motion - Protective Order	MP	8	A	+100.0%	+4
	Misdemeanor	DM	7	A	+133.3%	+4
	Paternity	PT	6	A	-	+6
	Permanency Planning	PH	6	▼	-45.5%	-5
	Child In Need of Services	CS	3	A	-	+3
	Felony	DF	3	A	-	+3
	Foster Care Review	FC	2	\leftrightarrow		-
	Terminate Parental Rights	TP	2	A	-	+2
	Truancy	TR	2	▼	-80.0%	-8
	Non-Family Abuse Protective Order	AP	1	A	-	+1
	Protective Order	PC	1	A	-	+1
	Remand Custody	RC	1	▼	-80.0%	-4
	Traffic	Т	1	▼	-66.7%	-2
	Abuse and Neglect	AN	0	▼	-100.0%	-4
	Civil Violation	CI	0	▼	-100.0%	-1
	Initial Foster Care	IF	0	▼	-100.0%	-2
	Remand Visitation	RV	0	▼	-100.0%	-2
	Status	ST	Ő	▼	-100.0%	-1
	Voluntary Continuing Services and Supp	oort Agreen VA	0	▼	-100.0%	-1
	Total	<u>_</u>	78	A	20.0%	+13
	GRAND TOTAL		207	A	23.2%	+39

Category	Summary	Change	% Change	Absolute Change
Adult Criminal	66	A	+57.1%	+24
Child Dependency	10	A	-50.0%	-10
Child in Need of Services/Supervision	5	A	-50.0%	-5
Custody and Visitation	41	A	+156.3%	+25
Delinquency	11	A	+266.7%	+8
Juvenile Miscellaneous	0	▼	-100.0%	-1
New to Workload Study	0	▼	-100.0%	-1
Other	29	A	+26.1%	+6
Protective Orders	22	A	+46.7%	+7
Support	22	A	-35.3%	-12

^{*} Compared to same time period as previous year

^{**} Case Type Categories are defined in the 2017 Virginia Judicial Workload Assessment

The data reported reflect the case management system. The case types reported may not necessitate judicial involvement.

January 2025 thru April 2025 Dispositions (Compared to January 2024 thru April 2024)

Buena VistaDistrict: 25 FIPS: 530

 Traffic
 1
 ▼
 -66.7%
 -2

 GRAND TOTAL
 207
 ▲
 23.2%
 +39

^{*} Compared to same time period as previous year

^{**} Case Type Categories are defined in the 2017 Virginia Judicial Workload Assessment

January 2025 thru April 2025 Dispositions (Compared to January 2024 thru April 2024)

Craig

District: 25 FIPS: 045



Dispositions by Division & Code

Division	Case Type Description	Code	Summary	Change	% Change	Absolute Change
Adult	Misdemeanor	CM	10	▼	-44.4%	-8
Aduit	Felony	CF	6	▼	-53.8%	-7
	Non-Family Abuse Protective Order	AP	5	A	+150.0%	+3
	Civil Support	VS	4	▼	-50.0%	-4
	Motion - Protective Order	MP	2	A	+100.0%	+1
	Other	OT	2	▼	-66.7%	-4
	Show Cause	SC	2	_	-75.0%	-6
	Capias	CA	1	A	-	+1
	Protective Order	PC	1	A	-	+1
	Total		33	▼	-41.1%	-23
Juvenile	Custody Visitation	CV	38	A	+660.0%	+33
Juvenne	Permanency Planning	PH	5	A	-	+5
	Misdemeanor	DM	3	A	+200.0%	+2
	Traffic	T	3	\leftrightarrow		-
	Foster Care Review	FC	1	A	-	+1
	Initial Foster Care	IF	1	▼	-66.7%	-2
	Abuse and Neglect	AN	0	▼	-100.0%	-2
	Motion - Protective Order	MP	0	▼	-100.0%	-1
	Remand Custody	RC	0	▼	-100.0%	-1
	Remand Visitation	RV	0	▼	-100.0%	-1
	Temporary Detention Order	TD	0	▼	-100.0%	-1
	Terminate Parental Rights	TP	0	▼	-100.0%	-1
	Total		51	A	168.4%	+32
	GRAND TOTAL		84	A	12.0%	+9

Dispositions by Major Case Category**


Category	Summary	Change	% Change	Absolute Change
Adult Criminal	18	A	-53.8%	-21
Child Dependency	7	A	+16.7%	+1
Custody and Visitation	38	A	+660.0%	+33
Delinquency	3	A	+200.0%	+2
Other	2	▼	-77.8%	-7
Protective Orders	7	A	+75.0%	+3
Support	6	_	-25.0%	-2
Traffic	3	\leftrightarrow		0
GRAND TOTAL	84	A .	12.0%	+9

^{*} Compared to same time period as previous year

^{**} Case Type Categories are defined in the 2017 Virginia Judicial Workload Assessment

January 2025 thru April 2025 Dispositions (Compared to January 2024 thru April 2024)

Highland District: 25 FIPS: 091



Dispositions by Division & Code

Division	Case Type Description	Code	Summary	Change	% Change	Absolute Change
Adult	Felony	CF	11	A	+450.0%	+9
Adult	Misdemeanor	CM	4	▼	-33.3%	-2
	Other	OT	2	\leftrightarrow		-
	Family Abuse - Protective Order	FP	1	A	-	+1
	Show Cause	SC	1	▼	-66.7%	-2
	Capias	CA	0	▼	-100.0%	-2
	Civil Support	VS	0	▼	-100.0%	-1
	Non-Family Abuse Protective Order	AP	0	▼	-100.0%	-1
	Remand Support	RS	0	▼	-100.0%	-1
	Total		19	A	5.6%	+1
Juvenile	Custody Visitation	CV	9	A	+200.0%	+6
Juvenne	Abuse and Neglect	AN	2	A	-	+2
	Initial Foster Care	IF	1	A	-	+1
	Status	ST	1	A	-	+1
	Traffic	T	1	▼	-66.7%	-2
	Remand Custody	RC	0	▼	-100.0%	-2
	Remand Visitation	RV	0		-100.0%	-2
	Total		14	A	40.0%	+4
GRAND TOTAL		33	A	17.9%	+5	

Dispositions by Major Case Category**

Category	Summary	Change	% Change	Absolute Change
Adult Criminal	15	A	+50.0%	+5
Child Dependency	3	A	-	+3
Custody and Visitation	9	A	+200.0%	+6
Juvenile Miscellaneous	1	A	-	+1
Other	2	▼	-71.4%	-5
Protective Orders	1	A		0
Support	1	▼	-75.0%	-3
Traffic	1	▼	-66.7%	-2
GRAND TOTAL	33	A	17.9%	+5

^{*} Compared to same time period as previous year

^{**} Case Type Categories are defined in the 2017 Virginia Judicial Workload Assessment

January 2025 thru April 2025 Dispositions (Compared to January 2024 thru April 2024)

RockbridgeDistrict: 25 FIPS: 163



Dispositions by Division & Code

Division	Case Type Description	Code	Summary	Change	% Change	Absolute Change
	Civil Support	VS	53	▼	-3.6%	-2
Adult	Show Cause	SC	50	Å	+138.1%	+29
	Felony	CF	36		+63.6%	+14
	Other	ОТ	36	\leftrightarrow	103.070	- 1-
	Misdemeanor	CM	33	▼	-19.5%	-8
	Family Abuse - Protective Order	FP	18	*	-10.0%	-2
	Capias	CA	10	A	+11.1%	+1
	Motion - Protective Order	MP	6	A	+50.0%	+2
	Remand Support	RS	6	A	+200.0%	+4
	Violation of Protective Order	PV	3	A	+200.0%	+2
	Non-Family Abuse Protective Order	AP	1	▼	-66.7%	-2
	Total		252	A	17.8%	+38
Juvenile	Custody Visitation	CV	112	▼	-15.2%	-20
Juvernie	Misdemeanor	DM	17	▼	-5.6%	-1
	Truancy	TR	11	▼	-8.3%	-1
	Remand Custody	RC	9	A	-	+9
	Remand Visitation	RV	9	A	-	+9
	Initial Foster Care	IF	6	A	-	+6
	Permanency Planning	PH	6	A	+50.0%	+2
	Abuse and Neglect	AN	5	▼	-37.5%	-3
	Traffic	Т	5	▼	-50.0%	-5
	Foster Care Review	FC	4	A	+33.3%	+1
	Felony	DF	3	A	+50.0%	+1
	Motion - Protective Order	MP	3	A	+200.0%	+2
	Paternity	PT	3	A	+200.0%	+2
	Child In Need of Services	CS	1	▼	-75.0%	-3
	Civil Violation	CI	1	\leftrightarrow		-
	Emancipation	EP	1	A	-	+1
	Relief of Custody	CR	1	A	-	+1
	Show Cause	SC	1	▼	-80.0%	-4
	Status	ST	1	A	-	+1
	Temporary Detention Order	TD	1		-50.0%	-1
	Total		200	▼	-1.5%	-3
	GRAND TOTAL		452	A	8.4%	+35

Category	Summary	Change	% Change	Absolute Change
Adult Criminal	115	A	+40.2%	+33
Child Dependency	22	A	+46.7%	+7
Child in Need of Services/Supervision	12	▼	-29.4%	-5
Custody and Visitation	115	A	-13.5%	-18
Delinquency	21	▼	-12.5%	-3
Juvenile Miscellaneous	2	A	-	+2
New to Workload Study	1	\leftrightarrow		0
Other	61	A	+52.5%	+21
Protective Orders	28			0

^{*} Compared to same time period as previous year

^{**} Case Type Categories are defined in the 2017 Virginia Judicial Workload Assessment

The data reported reflect the case management system. The case types reported may not necessitate judicial involvement.

January 2025 thru April 2025 Dispositions (Compared to January 2024 thru April 2024)

RockbridgeDistrict: 25 FIPS: 163

Support	70	A	+4.5%	+3
Traffic	5	▼	-50.0%	-5
GRAND TOTAL	452	A	8.4%	+35

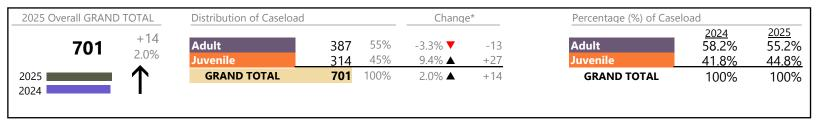
^{*} Compared to same time period as previous year

^{**} Case Type Categories are defined in the 2017 Virginia Judicial Workload Assessment

Staunton

January 2025 thru April 2025 Dispositions (Compared to January 2024 thru April 2024)

District: 25 FIPS: 790



Dispositions by Division & Code

Division	Case Type Description	Code	Summary	Change	% Change	Absolute Change
Adult	Show Cause	SC	103	A	+15.7%	+14
Aduit	Misdemeanor	CM	63	▼	-35.1%	-34
	Civil Support	VS	62	A	+47.6%	+20
	Other	ОТ	57	▼	+42.5%	+17
	Family Abuse - Protective Order	FP	35	A	+25.0%	+7
	Felony	CF	29	▼	-54.7%	-35
	Capias	CA	27	▼	-6.9%	-2
	Motion - Protective Order	MP	7	A	+250.0%	+5
	Remand Support	RS	2	▼	-60.0%	-3
	Violation of Protective Order	PV	2	\Leftrightarrow		-
	Non-Family Abuse Protective Order	AP	0	▼	-100.0%	-1
	Restricted License for Non-Support	SL	0	▼	-100.0%	-1
	Total		387	▼	-3.3%	-13
Juvenile	Custody Visitation	CV	158	A	+24.4%	+31
Javenne	Misdemeanor	DM	33	A	+135.7%	+19
	Foster Care Review	FC	26	A	+44.4%	+8
	Traffic	Т	20	A	+122.2%	+11
	Mental Commitment	MC	19	▼	-5.0%	-1
	Terminate Parental Rights	TP	12	A	+50.0%	+4
	Felony	DF	9	A	+350.0%	+7
	Permanency Planning	PH	8	A	+33.3%	+2
	Temporary Detention Order	TD	6	A	+100.0%	+3
	Child In Need of Services	CS	4	\leftrightarrow		-
	Abuse and Neglect	AN	3	▼	-91.4%	-32
	Emergency Custody Order	EC	3	A	+200.0%	+2
	Non-Family Abuse Protective Order	AP	2	\Leftrightarrow		-
	Remand Custody	RC	2	▼	-75.0%	-6
	Remand Visitation	RV	2	▼	-75.0%	-6
	Show Cause	SC	2	A	_	+2
	Voluntary Continuing Services and Suppor	t Agreen VA	2	A	+100.0%	+1
	Initial Foster Care	IF	1	▼	-88.9%	-8
	Paternity	PT	1	▼	-75.0%	-3
	Truancy	TR	1	▼	-50.0%	-1
	Motion - Protective Order	MP	0	▼	-100.0%	-3
	Special Immigrant Juvenile Status	SI	Ŏ	▼	-100.0%	-2
	Status	ST	Õ	▼	-100.0%	-1
	Total	-	314	A	9.4%	+27
	GRAND TOTAL		701		2.0%	+14

Category	Summary	Change	% Change	Absolute Change
Adult Criminal	154	▼	-35.8%	-86
Child Dependency	52	A	-32.5%	-25
Child in Need of Services/Supervision	5	▼	-16.7%	-1
Custody and Visitation	159	▼	+21.4%	+28
Delinquency	44	A	+175.0%	+28
Juvenile Miscellaneous	0	▼	-100.0%	-1

^{*} Compared to same time period as previous year

^{**} Case Type Categories are defined in the 2017 Virginia Judicial Workload Assessment

The data reported reflect the case management system. The case types reported may not necessitate judicial involvement.

January 2025 thru April 2025 Dispositions (Compared to January 2024 thru April 2024)

StauntonDistrict: 25 FIPS: 790

New to Workload Study	0	▼	-100.0%	-2
Other	91	A	+7.1%	+6
Protective Orders	44	A	+22.2%	+8
Support	132	A	+57.1%	+48
Traffic	20	A	+122.2%	+11
GRAND TOTAL	701	A	2.0%	+14


^{*} Compared to same time period as previous year

^{**} Case Type Categories are defined in the 2017 Virginia Judicial Workload Assessment

Waynesboro

January 2025 thru April 2025 Dispositions (Compared to January 2024 thru April 2024)

District: 25 FIPS: 820



Dispositions by Division & Code

Division	Case Type Description	Code	Summary	Change	% Change	Absolute Change
Adult	Show Cause	SC	141	A	+110.4%	+74
Addit	Civil Support	VS	96	▼	-4.0%	-4
	Capias	CA	75	A	+158.6%	+46
	Felony	CF	72	A	+56.5%	+26
	Misdemeanor	CM	71	A	+24.6%	+14
	Other	ОТ	46	▼	-6.1%	-3
	Family Abuse - Protective Order	FP	28	▼	-3.4%	-1
	Motion - Protective Order	MP	6	\leftrightarrow		-
	Remand Support	RS	5	A	+25.0%	+1
	Restricted License for Non-Support	SL	1	\leftrightarrow		-
	Non-Family Abuse Protective Order	AP	0	▼	-100.0%	-5
	Violation of Protective Order	PV	0	▼	-100.0%	-1
	Total		541	A	37.3%	+147
Juvenile	Custody Visitation	CV	159	A	+8.2%	+12
Juvernie	Foster Care Review	FC	24	▼	-4.0%	-1
	Misdemeanor	DM	15	▼	-16.7%	-3
	Terminate Parental Rights	TP	12	A	+500.0%	+10
	Remand Custody	RC	8	A	+14.3%	+1
	Remand Visitation	RV	8	A	+14.3%	+1
	Felony	DF	7	▼	-50.0%	-7
	Traffic	T	7	A	+40.0%	+2
	Permanency Planning	PH	6	▼	-57.1%	-8
	Paternity	PT	5	\leftrightarrow		-
	Show Cause	SC	4	A	+100.0%	+2
	Voluntary Continuing Services and Suppor	t Agreen VA	4	\leftrightarrow		-
	Abuse and Neglect	AN	3	▼	-40.0%	-2
	Motion - Protective Order	MP	3	A	+200.0%	+2
	Status	ST	3	A	-	+3
	Temporary Detention Order	TD	3	▼	-70.0%	-7
	Truancy	TR	3	▼	-50.0%	-3
	Initial Foster Care	IF	2	▼	-50.0%	-2
	Child In Need of Services	CS	1	▼	-50.0%	-1
	Emergency Custody Order	EC	1	A	_	+1
	Family Abuse - Protective Order	FP	1	A	-	+1
	Non-Family Abuse Protective Order	AP	1	▼	-50.0%	-1
	Total		280		0.0%	0
	GRAND TOTAL		821		21.8%	+147

Category	Summary	Change	% Change	Absolute Change
Adult Criminal	279	A	+62.2%	+107
Child Dependency	51	A	-5.6%	-3
Child in Need of Services/Supervision	4	▼	-50.0%	-4
Custody and Visitation	164	A	+7.9%	+12
Delinquency	26	A	-23.5%	-8
Juvenile Miscellaneous	3	A	-	+3

^{*} Compared to same time period as previous year

^{**} Case Type Categories are defined in the 2017 Virginia Judicial Workload Assessment

The data reported reflect the case management system. The case types reported may not necessitate judicial involvement.

January 2025 thru April 2025 Dispositions (Compared to January 2024 thru April 2024)

WaynesboroDistrict: 25 FIPS: 820

Other	71	_	-7.8%	-6
Protective Orders	39	_	-9.3%	-4
Support	177	A	+37.2%	+48
Traffic	7	A	+40.0%	+2
GRAND TOTAL	821	A	21.8%	+147


^{*} Compared to same time period as previous year

^{**} Case Type Categories are defined in the 2017 Virginia Judicial Workload Assessment

January 2025 thru April 2025 Dispositions (Compared to January 2024 thru April 2024)

Clarke

District: 26 FIPS: 043



Dispositions by Division & Code

Division	Case Type Description	Code	Summary	Change	% Change	Absolute Change
Adult	Misdemeanor	CM	14	▼	-17.6%	-3
Addit	Civil Support	VS	13	A	+30.0%	+3
	Family Abuse - Protective Order	FP	10	A	+233.3%	+ 7
	Show Cause	SC	10	▼	-28.6%	-2
	Felony	CF	7	A	+600.0%	+6
	Other	OT	7	▼	-22.2%	-2
	Capias	CA	3	A	+50.0%	+1
	Remand Support	RS	3	A	-	+3
	Motion - Protective Order	MP	2	▼	-50.0%	-2
	Non-Family Abuse Protective Order	AP	0	▼	-100.0%	-1
	Total		69	A	13.1%	+8
luvenile	Custody Visitation	CV	36	▼	-37.9%	-22
aveille	Paternity	PT	8	A	+100.0%	+4
	Misdemeanor	DM	7	▼	-36.4%	-4
	Remand Custody	RC	7	A	-	+7
	Remand Visitation	RV	7	A	-	+7
	Traffic	T	7	A	+16.7%	+1
	Emergency Custody Order	EC	5	A	+400.0%	+4
	Foster Care Review	FC	3	A	-	+3
	Temporary Detention Order	TD	3	A	+200.0%	+2
	Special Immigrant Juvenile Status	SI	2	A	-	+2
	Abuse and Neglect	AN	1	\leftrightarrow		-
	Felony	DF	1	A	-	+1
	Permanency Planning	PH	1	▼	-66.7%	-2
	Status	ST	1	▼	-75.0%	-3
	Voluntary Continuing Services and Support	: Agreen VA	1	A	-	+1
	Civil Violation	CI	0	▼	-100.0%	-4
	Entrustment	ET	0	▼	-100.0%	-1
	Initial Foster Care	IF	0	▼	-100.0%	-2
	Motion - Protective Order	MP	0	▼	-100.0%	-2
	Non-Family Abuse Protective Order	AP	0	▼	-100.0%	-1
	Other	OT	0	▼	-100.0%	-1
	Show Cause	SC	0	▼	-100.0%	-2
	Truancy	TR	0	▼	-100.0%	-1
	Total		90	▼	-12.6%	-13
	GRAND TOTAL		159	▼	-3.0%	-5

Category	Summary	Change	% Change	Absolute Change
Adult Criminal	25	A	-16.7%	-5
Child Dependency	6	A	-14.3%	-1
Child in Need of Services/Supervision	0	▼	-100.0%	-1
Custody and Visitation	44	A	-29.0%	-18
Delinquency	8	A	-38.5%	-5
Juvenile Miscellaneous	1	▼	-75.0%	-3
New to Workload Study	2	A	-50.0%	-2

^{*} Compared to same time period as previous year

^{**} Case Type Categories are defined in the 2017 Virginia Judicial Workload Assessment

The data reported reflect the case management system. The case types reported may not necessitate judicial involvement.


CPSS - JCMS CASELOAD STATISTICS OF THE JUVENILE & DOMESTIC RELATIONS DISTRICT COURTS January 2025 thru April 2025 Dispositions (Compared to January 2024 thru April 2024)			Clarke FIPS: 043
Other	32 ▲	+166.7%	+20
Protective Orders	12 ▼	+9.1%	+1
Support	22	+57.1%	+8
Traffic	7	+16.7%	+1
GRAND TOTAL	159 ▼	-3.0%	-5

5/12/2025 1:04:29PM

Frederick

January 2025 thru April 2025 Dispositions (Compared to January 2024 thru April 2024)

District: 26 FIPS: 069



Dispositions by Division & Code

Division	Case Type Description	Code	Summary	Change	% Change	Absolute Change
Adult	Show Cause	SC	158	A	+19.7%	+26
Addit	Civil Support	VS	147	A	+24.6%	+29
	Misdemeanor	CM	133	A	+3.9%	+5
	Other	OT	96	A	+11.6%	+10
	Family Abuse - Protective Order	FP	55	A	+52.8%	+19
	Felony	CF	27	A	+17.4%	+4
	Capias	CA	21	▼	-44.7%	-17
	Remand Support	RS	12	A	+9.1%	+1
	Violation of Protective Order	PV	6	A	-	+6
	Protective Order	PC	4	A	-	+4
	Motion - Protective Order	MP	3	▼	-40.0%	-2
	Non-Family Abuse Protective Order	AP	3	A	+50.0%	+1
	Total		665	A	14.9%	+86
Juvenile	Custody Visitation	CV	434	▼	-16.4%	-85
Juvernie	Misdemeanor	DM	74	A	+5.7%	+4
	Traffic	T	54	A	+10.2%	+5
	Remand Custody	RC	22	A	+22.2%	+4
	Remand Visitation	RV	22	A	+22.2%	+4
	Foster Care Review	FC	16	A	+45.5%	+5
	Non-Family Abuse Protective Order	AP	12	A	+200.0%	8+
	Paternity	PT	12	▼	-33.3%	-6
	Status	ST	11	▼	-45.0%	-9
	Abuse and Neglect	AN	10	▼	-16.7%	-2
	Special Immigrant Juvenile Status	SI	9	A	+28.6%	+2
	Truancy	TR	9	▼	-18.2%	-2
	Felony	DF	8	▼	-57.9%	-11
	Other	OT	7	A	+600.0%	+6
	Permanency Planning	PH	6	▼	-25.0%	-2
	Temporary Detention Order	TD	5	A	+25.0%	+1
	Civil Violation	CI	4	A	+100.0%	+2
	Initial Foster Care	IF	4	▼	-33.3%	-2
	Motion - Protective Order	MP	4	▼	-42.9%	-3
	Emergency Custody Order	EC	3	▼	-25.0%	-1
	Terminate Parental Rights	TP	2	\leftrightarrow		_
	Emancipation	EP	1	A	_	+1
	Voluntary Continuing Services and Support		1	\leftrightarrow		-
	Child In Need of Services	CS	Ó	V	-100.0%	-1
	Show Cause	SC	0	V	-100.0%	-1
	Total		730	▼	-10.2%	-83

Category	Summary	Change	% Change	Absolute Change
Adult Criminal	307	A	+9.6%	+27
Child Dependency	39	▼	-2.5%	-1
Child in Need of Services/Supervision	9	▼	-25.0%	-3
Custody and Visitation	446	▼	-16.9%	-91

^{*} Compared to same time period as previous year

^{**} Case Type Categories are defined in the 2017 Virginia Judicial Workload Assessment

The data reported reflect the case management system. The case types reported may not necessitate judicial involvement.

CPSS - JCMS CASELOAD STATISTICS OF THE JUVENILE & DOMESTIC RELATIONS DISTRICT COURTS		
January 2025 thru April 2025 Dispositions (Compared to January 2024 thru April 2024)		
82 ▼	-8.9%	-8
12	-40.0%	-8
13	+44.4%	+4
167	+17.6%	+25
77	+42.6%	+23
189 ▲	+18.9%	+30
	82 V 12 A 13 A 167 A 77	82 ▼ -8.9% 12 ▲ -40.0% 13 ▲ +44.4% 167 ▲ +17.6% 77 ▲ +42.6%

54

1,395

+10.2%

0.2%

+3

CPSS - JCMS CASELOAD STATISTICS OF THE JUVENILE & DOMESTIC RELATIONS DISTRICT COURTS

GRAND TOTAL

The data reported reflect the case management system. The case types reported may not necessitate judicial involvement.

5/12/2025 1:04:29PM

Traffic

^{**} Case Type Categories are defined in the 2017 Virginia Judicial Workload Assessment * Compared to same time period as previous year

January 2025 thru April 2025 Dispositions (Compared to January 2024 thru April 2024)

Page District: 26 FIPS: 139



Dispositions by Division & Code

Division	Case Type Description	Code	Summary	Change	% Change	Absolute Change
Adult	Civil Support	VS	51	A	+15.9%	+7
	Show Cause	SC	42	▼	-4.5%	-2
	Misdemeanor	CM	41	▼	-4.7%	-2
	Other	ОТ	29	▼	-32.6%	-14
	Family Abuse - Protective Order	FP	23	▼	-14.8%	-4
	Felony	CF	19	A	+18.8%	+3
	Capias	CA	10	▼	-56.5%	-13
	Motion - Protective Order	MP	6	A	+50.0%	+2
	Non-Family Abuse Protective Order	AP	3	A	+50.0%	+1
	Total		224	▼	-8.9%	-22
Juvenile	Custody Visitation	CV	184	▼	-8.9%	-18
Juvenne	Status	ST	20	A	+66.7%	+8
	Misdemeanor	DM	18	▼	-35.7%	-10
	Traffic	Т	16	▼	-23.8%	-5
	Permanency Planning	PH	15	A	+25.0%	+3
	Paternity	PT	6	A	+500.0%	+5
	Show Cause	SC	4	A	+33.3%	+1
	Initial Foster Care	IF	3	A	+50.0%	+1
	Non-Family Abuse Protective Order	AP	3	\Leftrightarrow		-
	Abuse and Neglect	AN	2	\Leftrightarrow		-
	Felony	DF	2	▼	-33.3%	-1
	Foster Care Review	FC	2	▼	-33.3%	-1
	Special Immigrant Juvenile Status	SI	2	A	-	+2
	Truancy	TR	2	▼	-50.0%	-2
	Voluntary Continuing Services and Suppor	rt Agreen VA	2	A	+100.0%	+1
	Capias	CA	0	▼	-100.0%	-3
	Child In Need of Services	CS	0	▼	-100.0%	-2
	Motion - Protective Order	MP	0	▼	-100.0%	-2
	Other	ОТ	0	▼	-100.0%	-1
	Terminate Parental Rights	TP	Ö	▼	-100.0%	-1
	Total	-	281	▼	-8.2%	-25
	GRAND TOTAL		505	▼	-8.5%	-47

Category	Summary	Change	% Change	Absolute Change
Adult Criminal	98	▼	-4.9%	-5
Child Dependency	24	A	+14.3%	+3
Child in Need of Services/Supervision	2	▼	-66.7%	-4
Custody and Visitation	190	A	-6.4%	-13
Delinquency	24	▼	-35.1%	-13
Juvenile Miscellaneous	20	A	+66.7%	+8
New to Workload Study	2	A	-	+2
Other	29	▼	-34.1%	-15
Protective Orders	35	▼	-7.9%	-3
Support	65	▼	-3.0%	-2
Traffic	16	▼	-23.8%	-5

^{*} Compared to same time period as previous year

^{**} Case Type Categories are defined in the 2017 Virginia Judicial Workload Assessment

The data reported reflect the case management system. The case types reported may not necessitate judicial involvement.

January 2025 thru April 2025 Dispositions (Compared to January 2024 thru April 2024)

Page
District: 26 FIPS: 139

GRAND TOTAL 505 ▼ -8.5% -47

* Compared to same time period as previous year


** Case Type Categories are defined in the 2017 Virginia Judicial Workload Assessment

The data reported reflect the case management system. The case types reported may not necessitate judicial involvement.

5/12/2025 1:04:29PM

January 2025 thru April 2025 Dispositions (Compared to January 2024 thru April 2024)

RockinghamDistrict: 26 FIPS: 165



Dispositions by Division & Code

Division	Case Type Description	Code	Summary	Change	% Change	Absolute Change
A al14	Show Cause	SC	265	A	+56.8%	+96
Adult	Misdemeanor	CM	246	▼	-8.9%	-24
	Civil Support	VS	227	A	+28.2%	+50
	Felony	CF	136	A	+14.3%	+17
	Other	OT	131	▼	+17.0%	+19
	Family Abuse - Protective Order	FP	89	▼	-4.3%	-4
	Capias	CA	85	A	+84.8%	+39
	Motion - Protective Order	MP	10	▼	-9.1%	-1
	Violation Family Abuse Protective Order	PS	8	A	-	+8
	Violation of Protective Order	PV	6	▼	-14.3%	-1
	Remand Support	RS	5	A	+25.0%	+1
	Non-Family Abuse Protective Order	AP	4	▼	-33.3%	-2
	Protective Order	PC	1	A	-	+1
	Restricted License for Non-Support	SL	1	A	-	+1
	Total		1,214	A	19.7%	+200
Juvenile	Custody Visitation	CV	510	▼	-8.6%	-48
Juvernie	Misdemeanor	DM	157	A	+10.6%	+15
	Traffic	Т	123	A	+26.8%	+26
	Abuse and Neglect	AN	98	▼	-10.1%	-11
	Permanency Planning	PH	47	▼	-13.0%	-7
	Special Immigrant Juvenile Status	SI	39	A	+105.3%	+20
	Motion - Protective Order	MP	28	▼	-12.5%	-4
	Felony	DF	26	A	+52.9%	+9
	Initial Foster Care	IF	26	▼	-3.7%	-1
	Paternity	PT	26	A	+8.3%	+2
	Foster Care Review	FC	24	\leftrightarrow		-
	Remand Custody	RC	21	A	+162.5%	+13
	Remand Visitation	RV	21	A	+162.5%	+13
	Terminate Parental Rights	TP	21	A	+75.0%	+9
	Entrustment	ET	20	A	+122.2%	+11
	Show Cause	SC	20	▼		-
	Truancy	TR	17	A	+54.5%	+6
	Civil Violation	CI	9	A	+28.6%	+2
	Temporary Detention Order	TD	9	A	+200.0%	+6
	Non-Family Abuse Protective Order	AP	8	A	+166.7%	+5
	Capias	CA	5	A	+25.0%	+1
	Voluntary Continuing Services and Support Agre		5	A	+25.0%	+1
	Emergency Custody Order	EC	4	A	+100.0%	+2
	Relief of Custody	CR	3	\leftrightarrow		-
	Status	ST	3	▼	-76.9%	-10
	Child In Need of Services	CS	2	▼	-75.0%	-6
	Emancipation	EP	1		-	+1
	Other	OT	1	▼	-50.0%	-1
	Family Abuse - Protective Order	FP	0	<u> </u>	-100.0%	-1
	Mental Commitment	MC	0	▼	-100.0%	<u>-1</u>
	Total		1,274	<u> </u>	4.3%	+52
GRAND TOTAL			2,488	A	11.3%	+252

^{*} Compared to same time period as previous year

^{**} Case Type Categories are defined in the 2017 Virginia Judicial Workload Assessment

January 2025 thru April 2025 Dispositions (Compared to January 2024 thru April 2024)

RockinghamDistrict: 26 FIPS: 165


Dispositions by Major Case Category**				
Category	Summary	Change	% Change	Absolute Change
Adult Criminal	572	A	+7.9%	+42
Child Dependency	244	A	+0.8%	+2
Child in Need of Services/Supervision	20	▼	-16.7%	-4
Custody and Visitation	536	▼	-7.9%	-46
Delinquency	207	A	+16.3%	+29
Juvenile Miscellaneous	4	A	-69.2%	-9
New to Workload Study	48	A	+84.6%	+22
Other	192	A	+37.1%	+52
Protective Orders	139	A	-4.8%	-7
Support	403	A	+56.2%	+145
Traffic	123	A	+26.8%	+26
GRAND TOTAL	2,488	A	11.3%	+252

^{*} Compared to same time period as previous year

^{**} Case Type Categories are defined in the 2017 Virginia Judicial Workload Assessment

ShenandoahDistrict: 26 FIPS: 171

January 2025 thru April 2025 Dispositions (Compared to January 2024 thru April 2024)



Dispositions by Division & Code

Division	Case Type Description	Code	Summary	Change	% Change	Absolute Change
Adult	Show Cause	SC	83	A	+12.2%	+9
Adult	Misdemeanor	CM	76	A	+5.6%	+4
	Civil Support	VS	72	▼	-11.1%	-9
	Other	OT	57	A	+3.6%	+2
	Felony	CF	39	A	+30.0%	+9
	Family Abuse - Protective Order	FP	29	\leftrightarrow		-
	Capias	CA	23	▼	-11.5%	-3
	Non-Family Abuse Protective Order	AP	5	A	+25.0%	+1
	Motion - Protective Order	MP	4	▼	-20.0%	-1
	Remand Support	RS	4	A	+100.0%	+2
	Restricted License for Non-Support	SL	2	A	+100.0%	+1
	Violation of Protective Order	PV	2	A	-	+2
	Emergency Custody Order	EC	0	▼	-100.0%	-1
	Total		396	A	4.2%	+16
Juvenile	Custody Visitation	CV	268	▼	-8.8%	-26
Juvenne	Misdemeanor	DM	84	A	+55.6%	+30
	Show Cause	SC	20	▼	-16.7%	-4
	Felony	DF	19	A	+216.7%	+13
	Traffic	Т	17	▼	-15.0%	-3
	Abuse and Neglect	AN	14	A	+180.0%	+9
	Status	ST	12	A	-40.0%	-8
	Paternity	PT	10	A	+42.9%	+3
	Remand Custody	RC	10	A	+233.3%	+7
	Remand Visitation	RV	10	A	+233.3%	+7
	Initial Foster Care	IF	9	A	+350.0%	+7
	Truancy	TR	6	▼	-66.7%	-12
	Motion - Protective Order	MP	5	A	+25.0%	+1
	Child In Need of Services	CS	4	▼	-60.0%	-6
	Foster Care Review	FC	4	A	+100.0%	+2
	Emergency Custody Order	EC	2	\Leftrightarrow		-
	Permanency Planning	PH	2	▼	-86.7%	-13
	Voluntary Continuing Services and Suppo	ort Agreen VA	2	A	-	+2
	Special Immigrant Juvenile Status	SI	1	▼	-80.0%	-4
	Temporary Detention Order	TD	1	\leftrightarrow		-
	Civil Violation	CI	0	▼	-100.0%	-5
	Emancipation	EP	0	▼	-100.0%	-1
	Entrustment	ET	0	▼	-100.0%	-2
	Juvenile Support	JS	0	▼	-100.0%	-1
	Non-Family Abuse Protective Order	AP	0	▼	-100.0%	-5
	Relief of Custody	CR	0	▼	-100.0%	-2
	Total		500	▼	-2.2%	-11
	GRAND TOTAL		896		0.6%	+5

Dispositions by Major Case Category**

Category	Summary	Change	% Change	Absolute Change
Adult Criminal	206	A	+10.2%	+19
Child Dependency	31	A	+10.7%	+3

^{*} Compared to same time period as previous year

5/12/2025 1:04:29PM

^{**} Case Type Categories are defined in the 2017 Virginia Judicial Workload Assessment

The data reported reflect the case management system. The case types reported may not necessitate judicial involvement.

CPSS - JCMS CASELOAD STATISTICS OF THE JUVENILE & DOMESTIC RELATIONS DISTRICT COURTS
January 2025 thru April 2025 Dispositions (Compared to January 2024 thru April 2024)

ShenandoahDistrict: 26 FIPS: 171

Child in Need of Services/Supervision	11	▼	-71.1%	-27
Custody and Visitation	278	A	-7.6%	-23
Delinquency	122	A	+64.9%	+48
Juvenile Miscellaneous	12	A	-42.9%	-9
New to Workload Study	1	▼	-90.0%	-9
Other	84	A	+25.4%	+17
Protective Orders	43	▼	-8.5%	-4
Support	91	▼	-7.1%	-7
Traffic	17	▼	-15.0%	-3
GRAND TOTAL	896	A	0.6%	+5

The data reported reflect the case management system. The case types reported may not necessitate judicial involvement.


^{*} Compared to same time period as previous year

^{**} Case Type Categories are defined in the 2017 Virginia Judicial Workload Assessment

January 2025 thru April 2025 Dispositions (Compared to January 2024 thru April 2024)

District: 26 FIPS: 187

Warren



Dispositions by Division & Code

Division	Case Type Description	Code	Summary	Change	% Change	Absolute Change
Adult	Show Cause	SC	169	A	+259.6%	+122
Addit	Felony	CF	76	A	+65.2%	+30
	Civil Support	VS	73	A	+1.4%	+1
	Misdemeanor	CM	63	▼	-11.3%	-8
	Other	OT	44	▼	-25.4%	-15
	Capias	CA	38	A	+123.5%	+21
	Family Abuse - Protective Order	FP	20	▼	-13.0%	-3
	Motion - Protective Order	MP	5	A	+66.7%	+2
	Remand Support	RS	4	▼	-50.0%	-4
	Non-Family Abuse Protective Order	AP	3	▼	-40.0%	-2
	Bond Forfeiture	BF	1	A	-	+1
	Restricted License for Non-Support	SL	1	\leftrightarrow		-
	Violation of Protective Order	PV	0		-100.0%	-1
	Total		497	A	40.8%	+144
Juvenile	Custody Visitation	CV	322		+35.3%	+84
Javenne	Misdemeanor	DM	60		-9.1%	-6
	Permanency Planning	PH	29		+16.0%	+4
	Terminate Parental Rights	TP	26		+333.3%	+20
	Traffic	Т	17		-26.1%	-6
	Foster Care Review	FC	12	A	+20.0%	+2
	Show Cause	SC	11	A	+450.0%	+9
	Remand Custody	RC	9		-59.1%	-13
	Remand Visitation	RV	9		-59.1%	-13
	Paternity	PT	8		-46.7%	-7
	Truancy	TR	7		+16.7%	+1
	Abuse and Neglect	AN	5	▼	-37.5%	-3
	Felony	DF	4		-73.3%	-11
	Initial Foster Care	IF	3	▼	-70.0%	-7
	Special Immigrant Juvenile Status	SI	2		-	+2
	Child In Need of Services	CS	1	▼	-83.3%	-5
	Motion - Protective Order	MP	1	\Leftrightarrow		-
	Non-Family Abuse Protective Order	AP	1	▼	-85.7%	-6
	Relief of Custody	CR	1	A	-	+1
	Status	ST	1	▼	-97.4%	-37
	Temporary Detention Order	TD	1	▼	-50.0%	-1
	Emergency Custody Order	EC	0	▼	-100.0%	-3
	Voluntary Continuing Services and Suppo	ort Agreen VA	0	▼	-100.0%	-1
	Total		530	A	0.8%	+4
	GRAND TOTAL		1,027	A	16.8%	+148

Category	Summary	Change	% Change	Absolute Change
Adult Criminal	309	A	+85.0%	+142
Child Dependency	76	A	+26.7%	+16
Child in Need of Services/Supervision	8	▼	-33.3%	-4
Custody and Visitation	330	▼	+30.4%	+77
Delinquency	75	A	-9.6%	-8

^{*} Compared to same time period as previous year

^{**} Case Type Categories are defined in the 2017 Virginia Judicial Workload Assessment

The data reported reflect the case management system. The case types reported may not necessitate judicial involvement.

CPSS - JCMS CASELOAD STATISTICS OF THE JUVENILE & DOMESTIC RELATIONS DISTRICT COUR
--

January 2025 thru April 2025 Dispositions (Compared to January 2024 thru April 2024)

Warren

District: 26 FIPS: 187

Juvenile Miscellaneous	1	▼	-97.4%	-37
New to Workload Study	2	A	-	+2
Other	67	▼	-42.2%	-49
Protective Orders	30	▼	-23.1%	-9
Support	112	A	+27.3%	+24
Traffic	17	▼	-26.1%	-6
GRAND TOTAL	1,027	A	16.8%	+148


^{*} Compared to same time period as previous year

^{**} Case Type Categories are defined in the 2017 Virginia Judicial Workload Assessment

Winchester

January 2025 thru April 2025 Dispositions (Compared to January 2024 thru April 2024)

District: 26 FIPS: 840



Dispositions by Division & Code

Division	Case Type Description	Code	Summary	Change	% Change	Absolute Change
Adult	Misdemeanor	CM	109	A	+18.5%	+1
Addit	Other	OT	64	▼	-3.0%	-2
	Show Cause	SC	63	A	-4.5%	-
	Civil Support	VS	60	A	+7.1%	+
	Felony	CF	23	▼	-20.7%	-
	Capias	CA	21		-16.0%	-4
	Family Abuse - Protective Order	FP	17	A	+21.4%	+
	Protective Order	PC	11	A	+57.1%	+
	Motion - Protective Order	MP	4	\leftrightarrow		
	Violation of Protective Order	PV	3	▼	-62.5%	-
	Non-Family Abuse Protective Order	AP	2	A	+100.0%	+
	Remand Support	RS	0	▼	-100.0%	-(
	Total		377	A	0.8%	+3
Juvenile	Custody Visitation	CV	237	A	+7.7%	+17
Javenne	Misdemeanor	DM	65	▼	-4.4%	-3
	Motion - Protective Order	MP	23	A	+360.0%	+18
	Status	ST	20	A	+66.7%	+8
	Abuse and Neglect	AN	17	▼	-10.5%	-2
	Foster Care Review	FC	13	A	+18.2%	+2
	Felony	DF	11	▼	-50.0%	-1
	Special Immigrant Juvenile Status	SI	11	A	+83.3%	+
	Permanency Planning	PH	8	▼	-11.1%	="
	Traffic	Т	7	▼	-41.7%	-
	Emergency Custody Order	EC	6	A	+100.0%	+3
	Entrustment	ET	6	A	-	+(
	Initial Foster Care	IF	5	▼	-16.7%	
	Paternity	PT	4	▼	-60.0%	-(
	Terminate Parental Rights	TP	4	▼	-33.3%	-2
	Truancy	TR	4	▼	-55.6%	-[
	Child In Need of Services	CS	3	A	-	+3
	Civil Violation	CI	3	\leftrightarrow		
	Non-Family Abuse Protective Order	AP	3	\leftrightarrow		
	Temporary Detention Order	TD	2	▼	-50.0%	-2
	Mental Commitment	MC	1	A	-	+ '
	Other	ОТ	1	▼	-50.0%	
	Remand Custody	RC	0	▼	-100.0%	-2
	Remand Visitation	RV	0	▼	-100.0%	-4
	Show Cause	SC	0	▼	-100.0%	
	Voluntary Continuing Services and Support	Agreen VA	0	▼	-100.0%	-2
	Total		454	A	2.9%	+13
	GRAND TOTAL		831	A	2.0%	+16

Dispositions by Major Case Category**

Category	Summary	Change	% Change	Absolute Change
Adult Criminal	210	▼	-1.4%	-3
Child Dependency	53	A		0
Child in Need of Services/Supervision	7	A	-22.2%	-2

^{*} Compared to same time period as previous year

^{**} Case Type Categories are defined in the 2017 Virginia Judicial Workload Assessment

The data reported reflect the case management system. The case types reported may not necessitate judicial involvement.

CPSS - JCMS CASELOAD STATISTICS OF THE JUVENILE & DOMESTIC RELATIONS DISTRICT COURT

January 2025 thru April 2025 Dispositions (Compared to January 2024 thru April 2024)

Win	chester
District: 26	FIPS: 840

Custody and Visitation	241	▼	+4.8%	+11
Delinquency	76	▼	-16.5%	-15
Juvenile Miscellaneous	20	A	+66.7%	+8
New to Workload Study	14	A	+55.6%	+5
Other	74	A	-16.9%	-15
Protective Orders	49	A	+81.5%	+22
Support	80	A	+14.3%	+10
Traffic	7	▼	-41.7%	-5
GRAND TOTAL	831	A	2.0%	+16

The data reported reflect the case management system. The case types reported may not necessitate judicial involvement.

5/12/2025 1:04:29PM


^{*} Compared to same time period as previous year

^{**} Case Type Categories are defined in the 2017 Virginia Judicial Workload Assessment

January 2025 thru April 2025 Dispositions (Compared to January 2024 thru April 2024)

Bland

District: 27 FIPS: 021



Dispositions by Division & Code

Case Type Description	Code	Summary	Change	% Change	Absolute Change
Civil Support	VS	13	A	+225.0%	+9
Show Cause	SC	12	A	+33.3%	+3
Misdemeanor	CM	10	▼	-23.1%	-3
Other	OT	6	▼	-14.3%	-1
Family Abuse - Protective Order	FP	4	A	+33.3%	+1
Felony	CF	3	▼	-75.0%	-9
Capias	CA	1	A	-	+1
Motion - Protective Order	MP	1	A	-	+1
Bond Forfeiture	BF	0	▼	-100.0%	-1
Total		50	A	2.0%	+1
Custody Visitation	CV	40	A	+81.8%	+18
Foster Care Review	FC	3	A	-	+3
Felony	DF	2	A	+100.0%	+1
Misdemeanor	DM	2	▼	-66.7%	-4
Traffic	Т	2	▼	-33.3%	-1
Remand Custody	RC	1	A	-	+1
Voluntary Continuing Services and Sup	port Agreen VA	1	\leftrightarrow		-
Abuse and Neglect	AN	0	▼	-100.0%	-4
Permanency Planning	PH	0	▼	-100.0%	-1
Status	ST	0	▼	-100.0%	-2
Total		51	A	27.5%	+11
GRAND TOTAL		101	A	13.5%	+12
	Civil Support Show Cause Misdemeanor Other Family Abuse - Protective Order Felony Capias Motion - Protective Order Bond Forfeiture Total Custody Visitation Foster Care Review Felony Misdemeanor Traffic Remand Custody Voluntary Continuing Services and Sup Abuse and Neglect Permanency Planning Status Total	Civil Support Show Cause Sc Misdemeanor Other Other Family Abuse - Protective Order Felony Capias Motion - Protective Order Bond Forfeiture BF Total Custody Visitation Custody Visitation Foster Care Review Fc Felony Misdemeanor Traffic T Remand Custody Voluntary Continuing Services and Support Agreem VA Abuse and Neglect Permanency Planning Status Total	Civil Support VS 13 Show Cause SC 12 Misdemeanor CM 10 Other OT 6 Family Abuse - Protective Order FP 4 Felony CF 3 Capias CA 1 Motion - Protective Order MP 1 Bond Forfeiture BF 0 Total 50 Custody Visitation CV 40 Foster Care Review FC 3 Felony DF 2 Misdemeanor DM 2 Traffic T 2 Remand Custody RC 1 Voluntary Continuing Services and Support Agreen VA 1 Abuse and Neglect AN 0 Permanency Planning PH 0 Status ST 0	Civil Support Show Cause SC 12 Misdemeanor CM 10 Other OT 6 Family Abuse - Protective Order FP 4 Felony Capias CA Motion - Protective Order BF Bond Forfeiture BF 0 Custody Visitation CV Foster Care Review FC Felony DF 1 A Felony DF 2 Misdemeanor DM 2 Traffic T 2 Remand Custody Voluntary Continuing Services and Support Agreen VA Abuse and Neglect AN O Total Total A A A A A A A A A A A A A A A A A A	Civil Support VS 13 ▲ +225.0% Show Cause SC 12 ▲ +33.3% Misdemeanor CM 10 ▼ -23.1% Other OT 6 ▼ -14.3% Family Abuse - Protective Order FP 4 ▲ +33.3% Felony CF 3 ▼ -75.0% Capias CA 1 ▲ -7 Motion - Protective Order MP 1 ▲ - Bond Forfeiture BF 0 ▼ -100.0% Total 50 ▲ 2.0% Custody Visitation CV 40 ▲ +81.8% Foster Care Review FC 3 ▲ - - Felony DF 2 ▲ +100.0% Misdemeanor DM 2 ▼ -66.7% Traffic T 2 ▼ -33.3% Remand Custody RC 1 ▲ - Voluntary Continuing Services and Support Agreen VA 1 Φ Abuse and Neglect AN 0 ▼ -1

Dispositions by Major Case Category**

Category	Summary	Change	% Change	Absolute Change
Adult Criminal	24	▼	-20.0%	-6
Child Dependency	4	A	-33.3%	-2
Custody and Visitation	40	A	+81.8%	+18
Delinquency	4	A	-42.9%	-3
Juvenile Miscellaneous	0	▼	-100.0%	-2
Other	7			0
Protective Orders	5	A	+66.7%	+2
Support	15	A	+66.7%	+6
Traffic	2	▼	-33.3%	-1
GRAND TOTAL	101	A	13.5%	+12

The data reported reflect the case management system. The case types reported may not necessitate judicial involvement.


^{*} Compared to same time period as previous year

^{**} Case Type Categories are defined in the 2017 Virginia Judicial Workload Assessment

January 2025 thru April 2025 Dispositions (Compared to January 2024 thru April 2024)

Carroll

District: 27 FIPS: 035



Dispositions by Division & Code

Division	Case Type Description	Code	Summary	Change	% Change	Absolute Change
A dult	Misdemeanor	CM	71	A	+24.6%	+14
Adult	Show Cause	SC	70	A	+48.9%	+23
	Civil Support	VS	45	A	+2.3%	+1
	Other	OT	41	A	+95.2%	+20
	Capias	CA	24	\leftrightarrow		-
	Felony	CF	21	A	+250.0%	+15
	Family Abuse - Protective Order	FP	20	▼	-16.7%	-4
	Motion - Protective Order	MP	4	A	-	+4
	Violation of Protective Order	PV	4	A	+100.0%	+2
	Remand Support	RS	2	A	+100.0%	+1
	Non-Family Abuse Protective Order	AP	1	A	-	+1
	Restricted License for Non-Support	SL	1	\leftrightarrow		-
	Total		304	A	33.9%	+77
Juvenile	Custody Visitation	CV	155	▼	-15.8%	-29
Javenne	Misdemeanor	DM	21	▼	-25.0%	-7
	Motion - Protective Order	MP	17	A	+41.7%	+5
	Traffic	Т	16	▼	-33.3%	-8
	Foster Care Review	FC	10	A	+42.9%	+3
	Abuse and Neglect	AN	6	▼	-72.7%	-16
	Status	ST	5	▼	-54.5%	-6
	Initial Foster Care	IF	4	▼	-20.0%	-1
	Permanency Planning	PH	4	▼	-60.0%	-6
	Felony	DF	3	▼	-57.1%	-4
	Non-Family Abuse Protective Order	AP	3	A	-	+3
	Remand Custody	RC	3	A	+200.0%	+2
	Remand Visitation	RV	3	A	+200.0%	+2
	Relief of Custody	CR	2	▼	-50.0%	-2
	Temporary Detention Order	TD	2	A	+100.0%	+1
	Truancy	TR	2	A	-	+2
	Voluntary Continuing Services and Suppo	rt Agreen VA	2	▼	-33.3%	-1
	Emergency Custody Order	EC	0	▼	-100.0%	-1
	Paternity	PT	0	▼	-100.0%	-7
	Special Immigrant Juvenile Status	SI	0	▼	-100.0%	-2
	Total		258	▼	-21.8%	-72
	GRAND TOTAL		562	A	0.9%	+5

Summary	Change	% Change	Absolute Change
159	A	+27.2%	+34
28	▼	-45.1%	-23
2	A	-	+2
155	▼	-18.8%	-36
24	▼	-31.4%	-11
5	▼	-54.5%	-6
0	▼	-100.0%	-2
51	A	+96.2%	+25
	159 28 2 155 24 5	159	159

^{*} Compared to same time period as previous year

^{**} Case Type Categories are defined in the 2017 Virginia Judicial Workload Assessment

The data reported reflect the case management system. The case types reported may not necessitate judicial involvement.

CPSS - JCMS CASELOAD STATISTICS OF THE JUVENILE & DON January 2025 thru April 2025 Dispositions (Compared to January 2025)		Carroll		
January 2025 tillu April 2025 Dispositions (compared to January 2	Tada y 2023 tilla April 2023 bispositions (compared to January 2024 tilla April 2024)			
Protective Orders	45	A	+25.0%	+9
Support	77	A	+37.5%	+21
Traffic	16	▼	-33.3%	-8
GRAND TOTAL	562	A	0.9%	+5

The data reported reflect the case management system. The case types reported may not necessitate judicial involvement.

^{*} Compared to same time period as previous year

^{**} Case Type Categories are defined in the 2017 Virginia Judicial Workload Assessment

January 2025 thru April 2025 Dispositions (Compared to January 2024 thru April 2024)

Floyd
District: 27 FIPS: 063

2025 Overall GRAND TOTAL Distribution of Caseload Change* Percentage (%) of Caseload <u>2024</u> 37.5% 2025 Adult Adult 47% 22.4% ▲ 253 120 +22 47.4% -3.1% Juvenile 53% -18.4% **T** -30 62.5% 133 Juvenile 52.6% **GRAND TOTAL GRAND TOTAL** 2025 253 100% -3.1% **T** -8 100% 100% 2024

Dispositions by Division & Code

Division	Case Type Description	Code	Summary	Change	% Change	Absolute Change
Adult	Misdemeanor	CM	31	A	+19.2%	+5
Adult	Civil Support	VS	24	A	+9.1%	+2
	Other	ОТ	20	▼	+42.9%	+6
	Show Cause	SC	16	A	+23.1%	+3
	Felony	CF	13	A	+225.0%	+9
	Family Abuse - Protective Order	FP	8	A	+33.3%	+2
	Remand Support	RS	4	▼	-33.3%	-2
	Capias	CA	2	A	+100.0%	+1
	Motion - Protective Order	MP	1	▼	-80.0%	-4
	Non-Family Abuse Protective Order	AP	1	\Leftrightarrow		_
	Total		120	A	22.4%	+22
Juvenile	Custody Visitation	CV	62	▼	-32.6%	-30
Juvernie	Remand Custody	RC	10	▼	-23.1%	-3
	Remand Visitation	RV	10	▼	-23.1%	-3
	Abuse and Neglect	AN	9	A	+80.0%	+4
	Misdemeanor	DM	9	A	+800.0%	+8
	Traffic	T	7	▼	-41.7%	-5
	Foster Care Review	FC	5	A	+25.0%	+1
	Permanency Planning	PH	4	▼	-20.0%	-1
	Special Immigrant Juvenile Status	SI	4	A	-	+4
	Initial Foster Care	IF	3	A	-	+3
	Motion - Protective Order	MP	3	A	+50.0%	+1
	Paternity	PT	2	A	+100.0%	+1
	Felony	DF	1	▼	-50.0%	-1
	Other	ОТ	1	A	-	+1
	Status	ST	1	▼	-75.0%	-3
	Temporary Detention Order	TD	1	A	-	+1
	Terminate Parental Rights	TP	1	▼	-87.5%	-7
	Emergency Custody Order	EC	0	▼	-100.0%	-1
	Total		133	▼	-18.4%	-30
1						

Dispositions by Major Case Category**

GRAND TOTAL

Category	Summary	Change	% Change	Absolute Change
Adult Criminal	55	A	+34.1%	+14
Child Dependency	22	A		0
Custody and Visitation	64	A	-31.2%	-29
Delinquency	10	A	+233.3%	+7
Juvenile Miscellaneous	1	▼	-75.0%	-3
New to Workload Study	4	A	-	+4
Other	46	A	-2.1%	-1
Protective Orders	13	A	-7.1%	-1
Support	31	A	+24.0%	+6
Traffic	7	▼	-41.7%	-5
GRAND TOTAL	253	▼	-3.1%	-8

253

-3.1%

^{*} Compared to same time period as previous year

^{**} Case Type Categories are defined in the 2017 Virginia Judicial Workload Assessment

The data reported reflect the case management system. The case types reported may not necessitate judicial involvement.

January 2025 thru April 2025 Dispositions (Compared to January 2024 thru April 2024)

Floyd District: 27 FIPS: 063

^{*} Compared to same time period as previous year

January 2025 thru April 2025 Dispositions (Compared to January 2024 thru April 2024)

District: 27 FIPS: 640

Galax



Dispositions by Division & Code

Division	Case Type Description	Code	Summary	Change	% Change	Absolute Change
Adult	Show Cause	SC	29	A	+480.0%	+24
Aduit	Misdemeanor	CM	20	▼	-42.9%	-15
	Civil Support	VS	18	▼	-30.8%	-8
	Other	OT	17	▼	-32.0%	-8
	Felony	CF	8	▼	-38.5%	-5
	Capias	CA	5	▼	-28.6%	-2
	Family Abuse - Protective Order	FP	3	▼	-25.0%	-1
	Non-Family Abuse Protective Order	AP	2	A	-	+2
	Protective Order	PC	1	A	-	+1
	Motion - Protective Order	MP	0	▼	-100.0%	-1
	Violation of Protective Order	PV	0	▼	-100.0%	-4
	Total		103	▼	-14.2%	-17
Juvenile	Custody Visitation	CV	72	A	+30.9%	+17
Juvernie	Misdemeanor	DM	8	A	+14.3%	+1
	Terminate Parental Rights	TP	8	A	+60.0%	+3
	Traffic	Т	5	▼	-28.6%	-2
	Foster Care Review	FC	4	▼	-20.0%	-1
	Child In Need of Services	CS	3	A	-	+3
	Initial Foster Care	IF	3	▼	-25.0%	-1
	Non-Family Abuse Protective Order	AP	3	A	+50.0%	+1
	Permanency Planning	PH	3	▼	-80.0%	-12
	Abuse and Neglect	AN	2	▼	-86.7%	-13
	Motion - Protective Order	MP	2	▼	-71.4%	-5
	Paternity	PT	2	A	-	+2
	Show Cause	SC	1	A	-	+1
	Temporary Detention Order	TD	1	▼	-50.0%	-1
	Truancy	TR	1	A	-	+1
	Voluntary Continuing Services and Suppo	ort Agreen VA	1	▼	-66.7%	-2
	Civil Violation	CI	0	▼	-100.0%	-1
	Felony	DF	0	▼	-100.0%	-1
	Special Immigrant Juvenile Status	SI	0	▼	-100.0%	-1
	Total		119	▼	-8.5%	-11
	GRAND TOTAL		222		-11.2%	-28

Category	Summary	Change	% Change	Absolute Change
Adult Criminal	44	A	-29.0%	-18
Child Dependency	21	▼	-55.3%	-26
Child in Need of Services/Supervision	4	A	-	+4
Custody and Visitation	74	A	+34.5%	+19
Delinquency	9	A	+12.5%	+1
New to Workload Study	0	▼	-100.0%	-2
Other	18	▼	-33.3%	-9
Protective Orders	10	A	-28.6%	-4
Support	37	A	+32.1%	+9
Traffic	5	▼	-28.6%	-2

^{*} Compared to same time period as previous year

^{**} Case Type Categories are defined in the 2017 Virginia Judicial Workload Assessment

The data reported reflect the case management system. The case types reported may not necessitate judicial involvement.

January 2025 thru April 2025 Dispositions (Compared to January 2024 thru April 2024)

GalaxDistrict: 27 FIPS: 640

GRAND TOTAL 222 ▼ -11.2% -28

* Compared to same time period as previous year

** Case Type Categories are defined in the 2017 Virginia Judicial Workload Assessment


The data reported reflect the case management system. The case types reported may not necessitate judicial involvement.

5/12/2025 1:04:29PM

January 2025 thru April 2025 Dispositions (Compared to January 2024 thru April 2024)

Giles

District: 27 FIPS: 071



Dispositions by Division & Code

Division	Case Type Description	Code	Summary	Change	% Change	Absolute Change
A al 4	Civil Support	VS	37	A	+8.8%	+3
Adult	Show Cause	SC	35	▼	-14.6%	-6
	Misdemeanor	CM	25	A	+13.6%	+3
	Other	ОТ	23	▼	-8.0%	-2
	Family Abuse - Protective Order	FP	19	A	+35.7%	+5
	Felony	CF	10	A	+900.0%	+9
	Capias	CA	6	▼	-33.3%	-3
	Motion - Protective Order	MP	4	A	-	+4
	Violation of Protective Order	PV	3	▼	-40.0%	-2
	Bond Forfeiture	BF	1	A	_	+1
	Non-Family Abuse Protective Order	AP	1	▼	-50.0%	-1
	Remand Support	RS	1	\leftrightarrow		-
	Total	-	165	A	7.1%	+11
Juvenile	Custody Visitation	CV	181	▼	-12.1%	-25
Juvenne	Traffic	T	20	A	+150.0%	+12
	Misdemeanor	DM	16	\leftrightarrow		-
	Abuse and Neglect	AN	10	A	+66.7%	+4
	Felony	DF	10	▼	-16.7%	-2
	Foster Care Review	FC	8	A	+60.0%	+3
	Motion - Protective Order	MP	6	▼	-40.0%	-4
	Remand Custody	RC	4	A	+33.3%	+1
	Remand Visitation	RV	4	A	+33.3%	+1
	Initial Foster Care	IF	2	A	+100.0%	+1
	Paternity	PT	2	▼	-50.0%	-2
	Permanency Planning	PH	2	▼	-66.7%	-4
	Temporary Detention Order	TD	2	▼	-50.0%	-2
	Truancy	TR	2	▼	-33.3%	-1
	Voluntary Continuing Services and Suppor	rt Agreen VA	2	A	+100.0%	+1
	Emergency Custody Order	EC	1	A	_	+1
	Juvenile Support	JS	1	A	_	+1
	Non-Family Abuse Protective Order	AP	1	▼	-75.0%	-3
	Show Cause	SC	1	A	-	+1
	Status	ST	1	A	_	+1
	Terminate Parental Rights	TP	1	▼	-75.0%	-3
	Child In Need of Services	CS	Ô	▼	-100.0%	-3
	Entrustment	ET	Õ	▼	-100.0%	-2
	Other	ОТ	0	▼	-100.0%	-2 -3
	Relief of Custody	CR	Õ	V	-100.0%	-2
	Total		277	▼	-9.5%	-29
	GRAND TOTAL		442	▼	-3.9%	-18

Category	Summary	Change	% Change	Absolute Change
Adult Criminal	58	A		0
Child Dependency	25	▼	-7.4%	-2
Child in Need of Services/Supervision	2	▼	-66.7%	-4
Custody and Visitation	183	▼	-12.9%	-27

^{*} Compared to same time period as previous year

^{**} Case Type Categories are defined in the 2017 Virginia Judicial Workload Assessment

The data reported reflect the case management system. The case types reported may not necessitate judicial involvement.

	SS - JCMS CASELOAD STATISTICS OF THE JUVENILE & DOMESTIC RELATIONS DISTRICT COURTS muary 2025 thru April 2025 Dispositions (Compared to January 2024 thru April 2024)				
			District: 27	FIPS: 071	
Delinquency	27	A	-3.6%	-1	
Juvenile Miscellaneous	1	A		0	
Other	35	A	-7.9%	-3	
Protective Orders	31	A	+3.3%	+1	
Support	60	A	+11.1%	+6	
Traffic	20	A	+150.0%	+12	

442

-3.9%

-18

5/12/2025 1:04:29PM

GRAND TOTAL

Source: SCV-SQL-Information

January 2025 thru April 2025 Dispositions (Compared to January 2024 thru April 2024)

GraysonDistrict: 27 FIPS: 077

2025 Overall GRAND TOTAL Distribution of Caseload Change* Percentage (%) of Caseload 2025 <u>2024</u> +24Adult 51% 25.8% ▲ Adult 166 +34 43.4% 50.6% 328 7.9% luvenile 49% -5.8% **T** -10 <u>49.4%</u> 162 Juvenile 56.6% **GRAND TOTAL GRAND TOTAL** 2025 328 100% 7.9% 🔺 +24100% 100% 2024

Dispositions by Division & Code

Division	Case Type Description	Code	£	Change	0/ Change	Absolute Change
	Misdemeanor		Summary	Change	% Change	
Adult		CM VS	46		+142.1%	+27
	Civil Support	CF	31		+50.0%	+2
	Felony Other	OT	21	-		+7
		FP	20	× ×	+5.3% +216.7%	+13
	Family Abuse - Protective Order	SC	19	_		
	Show Cause		15	<u> </u>	-53.1%	-17
	Capias	CA	6	<u> </u>	-25.0%	-2
	Motion - Protective Order	MP	4	A	+300.0%	+3
	Non-Family Abuse Protective Order	AP	3	_	-	+3
	Remand Support	RS	1	<u> </u>	-50.0%	-1
	Bond Forfeiture	BF	0	▼	-100.0%	-1
	Violation Family Abuse Protective Order	PS	0		-100.0%	-1
	Total		166		25.8%	+34
Juvenile	Custody Visitation	CV	129	A	+11.2%	+13
Javenne	Misdemeanor	DM	8	▼	-52.9%	-9
	Permanency Planning	PH	6	A	+50.0%	+2
	Traffic	T	5	A	+400.0%	+4
	Felony	DF	2	▼	-60.0%	-3
	Foster Care Review	FC	2	▼	-71.4%	-5
	Temporary Detention Order	TD	2	A	+100.0%	+1
	Capias	CA	1	A	-	+1
	Emergency Custody Order	EC	1	A	-	+1
	Paternity	PT	1	\Leftrightarrow		-
	Remand Custody	RC	1	A	-	+1
	Remand Visitation	RV	1	\leftrightarrow		-
	Special Immigrant Juvenile Status	SI	1	A	_	+1
	Status	ST	1	A	_	+1
	Voluntary Continuing Services and Support	Agreen VA	1	A	-	+1
	Abuse and Neglect	AN	0	▼	-100.0%	-4
	Civil Violation	CI	Õ	▼	-100.0%	-3
	Family Abuse - Protective Order	FP	Õ	▼	-100.0%	-1
	Initial Foster Care	IF	0	_	-100.0%	-7
	Motion - Protective Order	MP	0	· ▼	-100.0%	-1
	Non-Family Abuse Protective Order	AP	0	▼	-100.0%	-2
	Terminate Parental Rights	TP	0	▼	-100.0%	-1
	Total		162	▼	-5.8%	-10
	GRAND TOTAL		328	A	7.9%	+24

Category	Summary	Change	% Change	Absolute Change
Adult Criminal	81	▼	+30.6%	+19
Child Dependency	9	A	-60.9%	-14
Custody and Visitation	130	A	+11.1%	+13
Delinquency	11	A	-50.0%	-11
Juvenile Miscellaneous	1	A	-	+1
New to Workload Study	1	A	-66.7%	-2

^{*} Compared to same time period as previous year

^{**} Case Type Categories are defined in the 2017 Virginia Judicial Workload Assessment

The data reported reflect the case management system. The case types reported may not necessitate judicial involvement.

CPSS -	JCMS CASELOAD	STATISTICS OF 1	THE JUVENTIE &	DOMESTIC REL	ATIONS DISTRICT COURTS
CI 33	JCIVIS CASELOAD	JIAIIJIICJ OI	IIIL JOVLINILL Q	DOMESTIC KEL	ALIONS DISTINICE COOKIS

January 2025 thru April 2025 Dispositions (Compared to January 2024 thru April 2024)

GraysonDistrict: 27 FIPS: 077


Other Protective Orders	26 26 38	A	+13.0% +136.4%	+3 +15
Support Traffic	5	A	-9.5% +400.0%	-4 +4
GRAND TOTAL	328	A	7.9%	+24

^{*} Compared to same time period as previous year

^{**} Case Type Categories are defined in the 2017 Virginia Judicial Workload Assessment

January 2025 thru April 2025 Dispositions (Compared to January 2024 thru April 2024)

MontgomeryDistrict: 27 FIPS: 121



Dispositions by Division & Code

Division	Case Type Description	Code	Summary	Change	% Change	Absolute Change
A alvolat	Misdemeanor	CM	192	A	+2.7%	+5
Adult	Other	ОТ	123	A	-4.7%	-6
	Civil Support	VS	105	A	+22.1%	+19
	Show Cause	SC	83	▼	-42.0%	-60
	Remand Support	RS	73	A	+1,360.0%	+68
	Felony	CF	65	A	+66.7%	+26
	Family Abuse - Protective Order	FP	51	A	+21.4%	+9
	Capias	CA	17	▼	-5.6%	-1
	Violation of Protective Order	PV	16	A	+1,500.0%	+15
	Motion - Protective Order	MP	15	A	+275.0%	+11
	Non-Family Abuse Protective Order	AP	1	▼	-85.7%	-6
	Protective Order	PC	1	A	-	+1
	Restricted License for Non-Support	SL	1	A	-	+1
	Total		743	A	12.4%	+82
Juvenile	Custody Visitation	CV	387	A	+34.4%	+99
Juvenne	Remand Custody	RC	119	A	+750.0%	+105
	Misdemeanor	DM	57	▼	-36.0%	-32
	Remand Visitation	RV	57	A	+5,600.0%	+56
	Motion - Protective Order	MP	32	A	+166.7%	+20
	Traffic	Т	29	A	+3.6%	+1
	Felony	DF	21	▼	-55.3%	-26
	Abuse and Neglect	AN	16	▼	-30.4%	-7
	Paternity	PT	14	A	+250.0%	+10
	Status	ST	11	A	+83.3%	+5
	Temporary Detention Order	TD	10	A	+66.7%	+4
	Initial Foster Care	IF	6	A	+200.0%	+4
	Terminate Parental Rights	TP	6	A	-	+6
	Truancy	TR	6	▼	-14.3%	-1
	Permanency Planning	PH	5	A	-	+5
	Foster Care Review	FC	4	A	+300.0%	+3
	Other	ОТ	3	\leftrightarrow		-
	Family Abuse - Protective Order	FP	2	A	-	+2
	Non-Family Abuse Protective Order	AP	2	▼	-60.0%	-3
	Child In Need of Services	CS	1	▼	-80.0%	-4
	Emergency Custody Order	EC	1	▼	-50.0%	-1
	Show Cause	SC	1	▼	-94.4%	-17
	Civil Violation	CI	0	▼	-100.0%	-8
	Relief of Custody	CR	0	▼	-100.0%	-1
	Special Immigrant Juvenile Status	SI	0	▼	-100.0%	-3
	Voluntary Continuing Services and Suppo	ort Agreen VA	0	▼	-100.0%	-2
	Total		790	A	37.4%	+215
	GRAND TOTAL		1,533	A	24.0%	+297

Category	Summary	Change	% Change	Absolute Change
Adult Criminal	326	A	-6.9%	-24
Child Dependency	37	A	+27.6%	+8

^{*} Compared to same time period as previous year

^{**} Case Type Categories are defined in the 2017 Virginia Judicial Workload Assessment

The data reported reflect the case management system. The case types reported may not necessitate judicial involvement.

January 2025 thru April 2025 Dispositions (Compared to January 2024 thru April 2024)

MontgomeryDistrict: 27 FIPS: 121

Child in Need of Services/Supervision	7	▼	-41.7%	-5
Custody and Visitation	401	A	+37.3%	+109
Delinquency	79	▼	-48.7%	-75
Juvenile Miscellaneous	11	A	+83.3%	+5
New to Workload Study	0	▼	-100.0%	-11
Other	386	A	+141.3%	+226
Protective Orders	103	A	+47.1%	+33
Support	154	A	+24.2%	+30
Traffic	29	A	+3.6%	+1
GRAND TOTAL	1,533	A	24.0%	+297

The data reported reflect the case management system. The case types reported may not necessitate judicial involvement.


^{*} Compared to same time period as previous year

^{**} Case Type Categories are defined in the 2017 Virginia Judicial Workload Assessment

January 2025 thru April 2025 Dispositions (Compared to January 2024 thru April 2024)

Pulaski

District: 27 FIPS: 155



Dispositions by Division & Code

Division	Case Type Description	Code	Summary	Change	% Change	Absolute Change
Adult	Show Cause	SC	120	A	+50.0%	+40
Addit	Civil Support	VS	100	A	+19.0%	+16
	Felony	CF	90	A	+309.1%	+68
	Misdemeanor	CM	76	▼	-12.6%	-11
	Other	ОТ	70	▼	-19.5%	-17
	Family Abuse - Protective Order	FP	36	A	+12.5%	+4
	Capias	CA	35	A	+94.4%	+17
	Motion - Protective Order	MP	9	A	+125.0%	+5
	Violation of Protective Order	PV	4	▼	-50.0%	-4
	Non-Family Abuse Protective Order	AP	1	\leftrightarrow		-
	Total		541	A	27.9%	+118
Juvenile	Custody Visitation	CV	243	▼	-0.8%	-2
Javenne	Misdemeanor	DM	37	A	+2.8%	+1
	Terminate Parental Rights	TP	11	A	+450.0%	+9
	Permanency Planning	PH	7	▼	-36.4%	-4
	Traffic	T	7	▼	-65.0%	-13
	Initial Foster Care	IF	6	A	+100.0%	+3
	Paternity	PT	5	A	+25.0%	+1
	Show Cause	SC	5	A	-	+5
	Abuse and Neglect	AN	4	▼	-33.3%	-2
	Child In Need of Services	CS	4	A	+100.0%	+2
	Felony	DF	4	▼	-33.3%	-2
	Foster Care Review	FC	4	\Leftrightarrow		-
	Motion - Protective Order	MP	4	▼	-66.7%	-8
	Truancy	TR	4	▼	-55.6%	-5
	Voluntary Continuing Services and Suppor	t Agreen VA	4	A	+33.3%	+1
	Emergency Custody Order	EC	2	\leftrightarrow		-
	Other	ОТ	2	A	-	+2
	Capias	CA	1	A	_	+1
Child at Risk Non-Family Status Temporary I	Child at Risk	RI	1	▼	-88.9%	-8
	Non-Family Abuse Protective Order	AP	1	▼	-85.7%	-6
		ST	1	A	-	+1
	Temporary Detention Order	TD	1	▼	-50.0%	-1
	Civil Violation	CI	0	▼	-100.0%	-1
	Total		358	▼	-6.8%	-26
	GRAND TOTAL		899	A	11.4%	+92

Summary	Change	% Change	Absolute Change
250	A	+30.2%	+58
37	A	-2.6%	-1
8	A	-27.3%	-3
248	A	-0.4%	-1
47	A	+11.9%	+5
1	A	-	+1
0	▼	-100.0%	-1
	250 37 8 248	250	250

^{*} Compared to same time period as previous year

^{**} Case Type Categories are defined in the 2017 Virginia Judicial Workload Assessment

The data reported reflect the case management system. The case types reported may not necessitate judicial involvement.


CPSS - JCMS CASELOAD STATISTICS OF THE JUVENILE & DOMESTIC RELATIONS DISTRICT COURTS January 2025 thru April 2025 Dispositions (Compared to January 2024 thru April 2024)			District: 27	Pulaski FIPS: 155
Other	75	A	-17.6%	-16
Protective Orders	51	▼	-8.9%	-5
Support	175	A	+63.6%	+68
Traffic	7	▼	-65.0%	-13
GRAND TOTAL	899	A	11.4%	+92

The data reported reflect the case management system. The case types reported may not necessitate judicial involvement.

5/12/2025 1:04:29PM

January 2025 thru April 2025 Dispositions (Compared to January 2024 thru April 2024)

Radford
District: 27 FIPS: 750



Dispositions by Division & Code

Dispositions by L						
Division	Case Type Description	Code	Summary	Change	% Change	Absolute Change
Adult	Misdemeanor	CM	36	▼	-21.7%	-10
Addit	Civil Support	VS	34	A	+6.3%	+2
	Other	OT	23	▼	-42.5%	-17
	Show Cause	SC	20	A	-9.1%	-2
	Felony	CF	8	▼	-11.1%	-1
	Family Abuse - Protective Order	FP	5	▼	-37.5%	-3
	Motion - Protective Order	MP	5	A	+150.0%	+3
	Remand Support	RS	5	A	+150.0%	+3
	Violation of Protective Order	PV	4	A	+300.0%	+3
	Capias	CA	3	A	+50.0%	+1
	Non-Family Abuse Protective Order	AP	1	A	-	+1
	Restricted License for Non-Support	SL	0		-100.0%	-1
	Total		144	▼	-12.7%	-21
Juvenile	Custody Visitation	CV	106	▼	-22.6%	-31
Javenne	Felony	DF	13	A	+160.0%	+8
	Status	ST	13	A	+1,200.0%	+12
	Misdemeanor	DM	11	A	+37.5%	+3
	Abuse and Neglect	AN	5	\leftrightarrow		-
	Permanency Planning	PH	5	A	+150.0%	+3
	Traffic	T	5	▼	-16.7%	-1
	Remand Custody	RC	3	▼	-40.0%	-2
	Remand Visitation	RV	3	A	+200.0%	+2
	Foster Care Review	FC	2	▼	-33.3%	-1
	Motion - Protective Order	MP	2	A	+100.0%	+1
	Civil Violation	CI	1	▼	-50.0%	-1
	Paternity	PT	1	▼	-50.0%	-1
	Truancy	TR	1	▼	-75.0%	-3
	Emergency Custody Order	EC	0	▼	-100.0%	-3
	Entrustment	ET	0	▼	-100.0%	-1
	Initial Foster Care	IF	0	▼	-100.0%	-3
	Relief of Custody	CR	0	▼	-100.0%	-2
	Show Cause	SC	0	▼	-100.0%	-1
	Temporary Detention Order	TD	0	▼	-100.0%	-7
	Terminate Parental Rights	TP	0	▼	-100.0%	-2
	Voluntary Continuing Services and Suppo	ort Agreen VA	0	▼	-100.0%	-1
	Total		171	▼	-15.3%	-31
	GRAND TOTAL		315	▼	-14.2%	-52

Category	Summary	Change	% Change	Absolute Change
Adult Criminal	60	A	-18.9%	-14
Child Dependency	12	▼	-36.8%	-7
Child in Need of Services/Supervision	1	▼	-75.0%	-3
Custody and Visitation	107	▼	-23.0%	-32
Delinquency	24	A	+71.4%	+10
Juvenile Miscellaneous	13	A	+1,200.0%	+12

^{*} Compared to same time period as previous year

^{**} Case Type Categories are defined in the 2017 Virginia Judicial Workload Assessment

The data reported reflect the case management system. The case types reported may not necessitate judicial involvement.

January 2025 thru April 2025 Dispositions (Compared to January 2024 thru April 2024)

Radford
District: 27 FIPS: 750

New to Workload Study	1	▼	-50.0%	-1
Other	34	A	-41.4%	-24
Protective Orders	13	A	+18.2%	+2
Support	45	▼	+15.4%	+6
Traffic	5	▼	-16.7%	-1
GRAND TOTAL	315	▼	-14.2%	-52

5/12/2025 1:04:29PM


^{*} Compared to same time period as previous year

^{**} Case Type Categories are defined in the 2017 Virginia Judicial Workload Assessment

January 2025 thru April 2025 Dispositions (Compared to January 2024 thru April 2024)

Wythe

District: 27 FIPS: 197



Dispositions by Division & Code

Division	Case Type Description	Code	Summary	Change	% Change	Absolute Change
Adult	Misdemeanor	CM	96	A	+23.1%	+18
Adult	Other	ОТ	77	▼	-8.3%	-7
	Show Cause	SC	60	A	+9.1%	+5
	Civil Support	VS	57	\leftrightarrow		-
	Felony	CF	39	A	+34.5%	+10
	Family Abuse - Protective Order	FP	26	▼	-3.7%	-1
	Motion - Protective Order	MP	6	A	+100.0%	+3
	Capias	CA	4	▼	-55.6%	-5
	Non-Family Abuse Protective Order	AP	4	A	+300.0%	+3
	Violation of Protective Order	PV	3	▼	-40.0%	-2
	Remand Support	RS	1	▼	-66.7%	-2
	Total		373		6.3%	+22
Juvenile	Custody Visitation	CV	211	A	+2.9%	+6
	Misdemeanor	DM	38	A	+40.7%	+11
	Traffic	Т	17	A	+88.9%	+8
	Abuse and Neglect	AN	16	▼	-11.1%	-2
	Foster Care Review	FC	9	▼	-57.1%	-12
	Status	ST	9	\leftrightarrow		-
	Temporary Detention Order	TD	7	A	+133.3%	+4
	Felony	DF	5	A	+25.0%	+1
	Paternity	PT	5	▼	-44.4%	-4
	Show Cause	SC	5	A	+150.0%	+3
	Initial Foster Care	IF	4	A	+33.3%	+1
	Truancy	TR	4	A	+33.3%	+1
	Terminate Parental Rights	TP	3	▼	-25.0%	-1
	Emergency Custody Order	EC	2	A	+100.0%	+1
	Motion - Protective Order	MP	2	▼	-77.8%	-7
	Non-Family Abuse Protective Order	AP	2	A	+100.0%	+1
	Remand Custody	RC	2	▼	-71.4%	-5
	Other	OT	11	A	-	+1
	Permanency Planning	PH	1	▼	-90.9%	-10
	Child In Need of Services	CS	0	▼	-100.0%	-1
	Relief of Custody	CR	0	▼	-100.0%	-2
	Voluntary Continuing Services and Support	Agreen VA	0	▼	-100.0%	-1
	Total		343	▼	-2.0%	-7
	GRAND TOTAL		716	A	2.1%	+15

Dispositions by Major Case Category**

Category	Summary	Change	% Change	Absolute Change
Adult Criminal	175	•	+15.9%	+24
Child Dependency	33	▼	-45.0%	-27
Child in Need of Services/Supervision	4	▼	-20.0%	-1
Custody and Visitation	216	▼	+0.9%	+2
Delinquency	48	A	+50.0%	+16
Juvenile Miscellaneous	9	\Leftrightarrow		0
Other	90	A	-8.2%	-8

^{*} Compared to same time period as previous year

The data reported reflect the case management system. The case types reported may not necessitate judicial involvement.

^{**} Case Type Categories are defined in the 2017 Virginia Judicial Workload Assessment

CPSS - JCMS CASELOAD STATISTICS OF THE JUVENILE & January 2025 thru April 2025 Dispositions (Compared to January 2025 thru April 2025 Dispositions)		T COURTS	District: 27	Wythe FIPS: 197
Duesto ati ve Oudeve	40		2.40/	-1
Protective Orders	40	A	-2.4%	-1
Support	84	A	+2.4%	+2
Traffic	17	A	+88.9%	+8
GRAND TOTAL	716	A	2.1%	+15

The data reported reflect the case management system. The case types reported may not necessitate judicial involvement.

5/12/2025 1:04:29PM

January 2025 thru April 2025 Dispositions (Compared to January 2024 thru April 2024)

BristolDistrict: 28 FIPS: 520

2025 Overall GRAND TOTAL Distribution of Caseload Change* Percentage (%) of Caseload 2025 <u>2024</u> +3 52% Adult -5 Adult 52.0% 684 356 -1.4% **T** 53.0% 0.4% Juvenile 48% 2.5% +8 47.0% 48.0% 328 Juvenile **GRAND TOTAL GRAND TOTAL** 2025 684 100% 0.4% +3 100% 100% 2024

Dispositions by Division & Code

District	Cost Time Bearinties	Codo			07.61	
Division	Case Type Description	Code	Summary	Change	% Change	Absolute Change
Adult	Misdemeanor	CM	120	•	-0.8%	-1
	Show Cause	SC	59	<u> </u>	+18.0%	+9
	Other	ОТ	53	▼	-3.6%	-2
	Capias	CA	36	\leftrightarrow	12.00/	- A
	Civil Support	VS	35	<u> </u>	+12.9%	+4
	Family Abuse - Protective Order	FP	20	<u> </u>	-4.8%	-1
	Felony	CF	18	V	-33.3%	-9
	Violation of Protective Order	PV	9	A	+125.0%	+5
	Motion - Protective Order	MP	3	↔	66.70/	-
	Remand Support	RS	3		-66.7%	-6
	Non-Family Abuse Protective Order	AP	0		-100.0%	-2
	Protective Order	PC	0		-100.0%	-1
	Restricted License for Non-Support	SL	0	<u> </u>	-100.0%	<u>-1</u>
	Total		356	▼	-1.4%	-5
Juvenile	Custody Visitation	CV	119	▼	-13.1%	-18
bar ciliic	Status	ST	44	▼	+2.3%	+1
	Misdemeanor	DM	43	A	+138.9%	+25
	Traffic	Т	28	A	+154.5%	+17
	Felony	DF	19	A	+111.1%	+10
	Foster Care Review	FC	15	▼	-6.3%	-1
	Abuse and Neglect	AN	12	A	+9.1%	+1
	Permanency Planning	PH	12	▼	-25.0%	-4
	Initial Foster Care	IF	9	A	+12.5%	+1
	Paternity	PT	6	A	+100.0%	+3
	Remand Custody	RC	4	▼	-76.5%	-13
	Remand Visitation	RV	4	▼	-76.5%	-13
	Terminate Parental Rights	TP	4	A	+33.3%	+1
	Mental Commitment	MC	2	A	-	+2
	Truancy	TR	2	▼	-50.0%	-2
	Capias	CA	1	A	-	+1
	Non-Family Abuse Protective Order	AP	1	\Leftrightarrow		-
	Other	OT	1	A	-	+1
	Temporary Detention Order	TD	1	A	-	+1
	Voluntary Continuing Services and Suppo		1	▼	-75.0%	-3
	Civil Violation	CI	0	▼	-100.0%	-1
	Entrustment	ET	0		-100.0%	-1
	Total		328	A	2.5%	+8
	GRAND TOTAL		684	A	0.4%	+3

Category	Summary	Change	% Change	Absolute Change
Adult Criminal	215	▼	-4.9%	-11
Child Dependency	53	▼	-10.2%	-6
Child in Need of Services/Supervision	2	▼	-50.0%	-2
Custody and Visitation	125	A	-10.7%	-15
Delinquency	63	A	+133.3%	+36
Juvenile Miscellaneous	44	▼	+2.3%	+1

^{*} Compared to same time period as previous year

^{**} Case Type Categories are defined in the 2017 Virginia Judicial Workload Assessment

The data reported reflect the case management system. The case types reported may not necessitate judicial involvement.

January 2025 thru April 2025 Dispositions (Compared to January 2024 thru April 2024)

BristolDistrict: 28 FIPS: 520

New to Workload Study	0	▼	-100.0%	-1
Other	68	A	-30.6%	-30
Protective Orders	24	▼	-11.1%	-3
Support	62	A	+37.8%	+17
Traffic	28	A	+154.5%	+17
GRAND TOTAL	684	A	0.4%	+3

5/12/2025 1:04:29PM

^{*} Compared to same time period as previous year

^{**} Case Type Categories are defined in the 2017 Virginia Judicial Workload Assessment

January 2025 thru April 2025 Dispositions (Compared to January 2024 thru April 2024)

Smyth District: 28 FIPS: 173

2025 Overall GRAND TOTAL Distribution of Caseload Change* Percentage (%) of Caseload 2024 50.7% 2025 +139Adult Adult 54% 21.5% 🔺 54.5% 1,202 655 +116 13.1% luvenile 46% 4.4% ▲ +23 49.3% <u>45.5%</u> 547 Juvenile **GRAND TOTAL GRAND TOTAL** 2025 1,202 100% 13.1% ▲ +139100% 100% 2024

Dispositions by Division & Code

Division	Case Type Description	Code	Summary	Change	% Change	Absolute Change
ما داد	Show Cause	SC	214	A	+20.2%	+36
Adult	Misdemeanor	CM	100	<u></u>	-2.0%	-2
	Civil Support	VS	90	À	+8.4%	+7
	Other	OT	86	▼	-7.5%	-7
	Capias	CA	61	A	+64.9%	+24
	Felony	CF	48	A	+200.0%	+32
	Family Abuse - Protective Order	FP	31	A	+82.4%	+14
	Violation of Protective Order	PV	13	A	+333.3%	+10
	Remand Support	RS	5	A	+25.0%	+1
	Motion - Protective Order	MP	3	▼	-40.0%	-2
	Non-Family Abuse Protective Order	AP	3	A	+200.0%	+2
	Restricted License for Non-Support	SL	1	A	-	+1
	Total		655	A	21.5%	+116
Juvenile	Custody Visitation	CV	301	▼	-2.0%	-6
Javenne	Status	ST	57	▼	+1.8%	+1
	Misdemeanor	DM	45	A	+12.5%	+5
	Foster Care Review	FC	19	A	+5.6%	+1
	Abuse and Neglect	AN	17	A	+466.7%	+14
	Terminate Parental Rights	TP	15	A	-	+15
	Traffic	T	14	\Leftrightarrow		-
	Motion - Protective Order	MP	12	\Leftrightarrow		-
	Paternity	PT	10	▼	-44.4%	-8
	Remand Custody	RC	10	A	+100.0%	+5
	Remand Visitation	RV	10	A	+100.0%	+5
	Felony	DF	9	\leftrightarrow		-
	Permanency Planning	PH	8	▼	-69.2%	-18
	Emergency Custody Order	EC	5	A	+150.0%	+3
	Initial Foster Care	IF	4	A	-	+4
	Relief of Custody	CR	3	A	+200.0%	+2
	Temporary Detention Order	TD	3	▼	-25.0%	-1
	Show Cause	SC	2	\leftrightarrow		-
	Entrustment	ET	1	A	-	+1
	Non-Family Abuse Protective Order	AP	1	\leftrightarrow		-
	Truancy	TR	1	A	-	+1
	Child In Need of Services	CS	0	▼	-100.0%	-1
	Total		547	A	4.4%	+23
	GRAND TOTAL		1,202	A	13.1%	+139

Dispositions by Major Case Category**

Category	Summary	Change	% Change	Absolute Change
Adult Criminal	390	A	+35.9%	+103
Child Dependency	67	A	+39.6%	+19
Child in Need of Services/Supervision	1	A		0
Custody and Visitation	311	▼	-4.3%	-14
Delinquency	56	A	+9.8%	+5
Juvenile Miscellaneous	57	▼	+1.8%	+1

^{*} Compared to same time period as previous year

^{**} Case Type Categories are defined in the 2017 Virginia Judicial Workload Assessment

The data reported reflect the case management system. The case types reported may not necessitate judicial involvement.

CPSS - JCMS CASELOAD STATISTICS OF THE JUVENILE & DON January 2025 thru April 2025 Dispositions (Compared to January 2025)		TRICT COURTS	District: 28	Smyth FIPS: 173	
Other	119	A	+5.3%	+6	
Protective Orders	50	A	+38.9%	+14	
Support	137	A	+3.8%	+5	
Traffic	14	\leftrightarrow		0	
GRAND TOTAL	1,202	A	13.1%	+139	

* Compared to same time period as previous year

The data reported reflect the case management system. The case types reported may not necessitate judicial involvement.

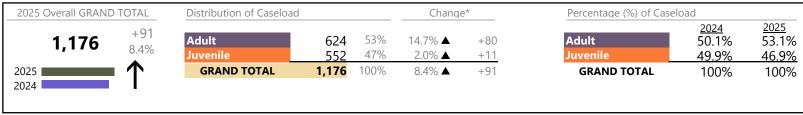
5/12/2025 1:04:29PM Source: SCV-SQL-Information

^{**} Case Type Categories are defined in the 2017 Virginia Judicial Workload Assessment

Washington

January 2025 thru April 2025 Dispositions (Compared to January 2024 thru April 2024)

District: 28 FIPS: 191



Dispositions by Division & Code

Adult Misdemeanor		Division & code					
Other	Division	Case Type Description	Code	Summary	Change	% Change	Absolute Change
Show Cause SC 101	Adult				▼		
Civil Support	Addit				A		
Felony							
Capias Family Abuse - Protective Order FP 51 10 10 10 10 10 10 10					A		
Family Abuse - Protective Order FP 18							
Motion - Protective Order MP					▼	+17.8%	+8
Violation of Protective Order							-
Protective Order PC 2							
Violation Family Abuse Protective Order PS 1					▼	-63.6%	-14
Violation Family Abuse Protective Order PS 1				2			-
Bond Forfeiture				2	▼	-60.0%	-3
Restricted License for Non-Support SL 0				•	A	-	
Total G24					▼		
Duvenile Custody Visitation CV 283 V -3.7% -11		Restricted License for Non-Support	SL		▼	-100.0%	-1
Status					A		+80
Permanency Planning	luvenile	•			▼		
Misdemeanor DM 30				33	A		
Foster Care Review FC 29					▼		
Traffic T 28 ▲ +47.4% +9 Remand Custody RC 20 ▲ +81.8% +9 Remand Visitation RV 20 ▲ +53.8% +7 Abuse and Neglect AN 19 → Felony DF 17 ▼ -26.1% -6 Terminate Parental Rights TP 10 ▼ -16.7% -2 Initial Foster Care IF 8 ▼ -46.7% -7 Paternity PT 5 ▼ -54.5% -6 Non-Family Abuse Protective Order AP 4 ▲ +300.0% +3 Family Abuse - Protective Order FP 2 ▲ 4 +300.0% +3 Family Abuse - Protective Order MP 2 ▼ -60.0% -3 Other Order MP 2 ▼ -60.0% -3 Other Order OT 2 A +100.0% +1 Relief of Custody CR 2 A +100.0%			DM		A		+16
Remand Custody RC 20 ▲ +81.8% +9 Remand Visitation RV 20 ▲ +53.8% +7 Abuse and Neglect AN 19 → Felony DF 17 ▼ -26.1% -6 Terminate Parental Rights TP 10 ▼ -16.7% -2 Initial Foster Care IF 8 ▼ -46.7% -7 Paternity PT 5 ▼ -46.7% -7 Paternity Abuse Protective Order AP 4 ▲ +300.0% +3 Family Abuse - Protective Order AP 4 ▲ +300.0% +3 Family Abuse - Protective Order MP 2 ▼ -60.0% -3 Other OT 2 A +100.0% +1 Relief of Custody CR 2 A +100.0% +1 Temporary Detention Order TD 2 ▼ -50.0% -2 Child In Need of Services CS 1 A - - +					A		
Remand Visitation RV 20 ▲ +53.8% +7 Abuse and Neglect AN 19 → - Felony DF 17 ▼ -26.1% -6 Terminate Parental Rights TP 10 ▼ -16.7% -2 Initial Foster Care IF 8 ▼ -46.7% -7 Paternity PT 5 ▼ -54.5% -6 Non-Family Abuse Protective Order AP 4 A +300.0% +3 Family Abuse - Protective Order FP 2 A - +2 Motion - Protective Order MP 2 ▼ -60.0% -3 Other OT 2 A +100.0% +1 Relief of Custody CR 2 A +100.0% +1 Temporary Detention Order TD 2 ▼ -50.0% -2 Child In Need of Services CS 1 A - +1 Emergency Custody Order EC 1 ▼ -50.0% -4			T		A		
Abuse and Neglect AN 19		•	RC		A		
Felony Terminate Parental Rights TP 10 ▼ -26.1% -6 Terminate Parental Rights TP 10 ▼ -16.7% -2 Initial Foster Care IF 8 ▼ -46.7% -7 Paternity PT 5 ▼ -54.5% -6 Non-Family Abuse Protective Order AP A +300.0% +3 Family Abuse - Protective Order FP 2 Motion - Protective Order MP 2 ▼ -60.0% -3 Other OT 2 A +100.0% +1 Relief of Custody CR 2 A +100.0% +1 Temporary Detention Order TD 2 A +100.0% +1 Temporary Detention Order TD 2 ▼ -50.0% -2 Child In Need of Services CS 1 A - +1 Emergency Custody Order EC 1 ▼ -50.0% -1 Truancy TR 1 ▼ -80.0% -4 Voluntary Continuing Services and Support Agreem VA Total Total			RV		A	+53.8%	+7
Terminate Parental Rights TP 10 ▼ -16.7% -2 Initial Foster Care IF 8 ▼ -46.7% -7 Paternity PT 5 ▼ -54.5% -6 Non-Family Abuse Protective Order AP 4 A +300.0% +3 Family Abuse - Protective Order FP 2 A - +2 Motion - Protective Order MP 2 ▼ -60.0% -3 Other OT 2 A +100.0% +1 Relief of Custody CR 2 A +100.0% +1 Temporary Detention Order TD 2 ▼ -50.0% -2 Child In Need of Services CS 1 A - +1 Emergency Custody Order EC 1 ▼ -50.0% -1 Truancy TR 1 ▼ -80.0% -4 Voluntary Continuing Services and Support Agreen VA 1 ▼ -75.0% -3 Total Total Total Total Total <td></td> <td></td> <td>AN</td> <td></td> <td>\leftrightarrow</td> <td></td> <td>_</td>			AN		\leftrightarrow		_
Initial Foster Care			DF		▼		
Paternity PT 5 ✓ -54.5% -6 Non-Family Abuse Protective Order AP 4 ▲ +300.0% +3 Family Abuse - Protective Order FP 2 ▲ - +2 Motion - Protective Order MP 2 ▼ -60.0% -3 Other OT 2 ▲ +100.0% +1 Relief of Custody CR 2 ▲ +100.0% +1 Temporary Detention Order TD 2 ▼ -50.0% -2 Child In Need of Services CS 1 ▲ +1 +1 Emergency Custody Order EC 1 ▼ -50.0% -1 Truancy TR 1 ▼ -80.0% -4 Voluntary Continuing Services and Support Agreen VA 1 ▼ -75.0% -3 Total 552 ▲ 2.0% +11			TP		▼		
Non-Family Abuse Protective Order		Initial Foster Care	IF		▼		
Family Abuse - Protective Order FP 2 ▲ - +2 Motion - Protective Order MP 2 ▼ -60.0% -3 Other OT 2 ▲ +100.0% +1 Relief of Custody CR 2 ▲ +100.0% +1 Temporary Detention Order TD 2 ▼ -50.0% -2 Child In Need of Services CS 1 ▲ - +1 Emergency Custody Order EC 1 ▼ -50.0% -1 Truancy TR 1 ▼ -80.0% -4 Voluntary Continuing Services and Support Agreen VA 1 ▼ -75.0% -3 Total 552 ▲ 2.0% +11			PT	5	▼		-6
Family Abuse - Protective Order FP 2 ▲ - +2 Motion - Protective Order MP 2 ▼ -60.0% -3 Other OT 2 ▲ +100.0% +1 Relief of Custody CR 2 ▲ +100.0% +1 Temporary Detention Order TD 2 ▼ -50.0% -2 Child In Need of Services CS 1 ▲ - +1 Emergency Custody Order EC 1 ▼ -50.0% -1 Truancy TR 1 ▼ -80.0% -4 Voluntary Continuing Services and Support Agreen VA 1 ▼ -75.0% -3 Total 552 ▲ 2.0% +11			AP		A	+300.0%	
Motion - Protective Order MP 2 ✓ -60.0% -3 Other OT 2 ▲ +100.0% +1 Relief of Custody CR 2 ▲ +100.0% +1 Temporary Detention Order TD 2 ✓ -50.0% -2 Child In Need of Services CS 1 ▲ - +1 Emergency Custody Order EC 1 ✓ -50.0% -1 Truancy TR 1 ✓ -80.0% -4 Voluntary Continuing Services and Support Agreem VA 1 ✓ -75.0% -3 Total 552 A 2.0% +11			FP	2	A	_	
Other OT 2 ▲ +100.0% +1 Relief of Custody CR 2 ▲ +100.0% +1 Temporary Detention Order TD 2 ▼ -50.0% -2 Child In Need of Services CS 1 ▲ - +1 Emergency Custody Order EC 1 ▼ -50.0% -1 Truancy TR 1 ▼ -80.0% -4 Voluntary Continuing Services and Support Agreem VA 1 ▼ -75.0% -3 Total 552 ▲ 2.0% +11		Motion - Protective Order	MP	2	▼		-3
Relief of Custody CR 2 ▲ +100.0% +1 Temporary Detention Order TD 2 ▼ -50.0% -2 Child In Need of Services CS 1 ▲ - +1 Emergency Custody Order EC 1 ▼ -50.0% -1 Truancy TR 1 ▼ -80.0% -4 Voluntary Continuing Services and Support Agreem VA 1 ▼ -75.0% -3 Total 552 ▲ 2.0% +11		Other	OT	2	A	+100.0%	+1
Temporary Detention Order TD 2 ✓ -50.0% -2 Child In Need of Services CS 1 ▲ - +1 Emergency Custody Order EC 1 ✓ -50.0% -1 Truancy TR 1 ✓ -80.0% -4 Voluntary Continuing Services and Support Agreen VA 1 ✓ -75.0% -3 Total 552 ▲ 2.0% +11		Relief of Custody	CR	2	A		
Child In Need of Services CS 1 ▲ - +1 Emergency Custody Order EC 1 ▼ -50.0% -1 Truancy TR 1 ▼ -80.0% -4 Voluntary Continuing Services and Support Agreen VA 1 ▼ -75.0% -3 Total 552 ▲ 2.0% +11			TD	2	▼	-50.0%	-2
Truancy TR 1 ▼ -80.0% -4 Voluntary Continuing Services and Support Agreen VA 1 ▼ -75.0% -3 Total 552 ▲ 2.0% +11			CS		A	-	+1
Truancy TR 1 ▼ -80.0% -4 Voluntary Continuing Services and Support Agreen VA 1 ▼ -75.0% -3 Total 552 ▲ 2.0% +11		Emergency Custody Order	EC	1	▼		
Total 552 ▲ 2.0% +11			TR	1	▼	-80.0%	-4
Total 552 ▲ 2.0% +11		Voluntary Continuing Services and Support	Agreen VA	1	_	-75.0%	-3
GRAND TOTAL 1.176 ▲ 8.4% +91		Total		552	A	2.0%	
		GRAND TOTAL		1,176	A	8.4%	+91

Category	Summary	Change	% Change	Absolute Change
Adult Criminal	341	A	+7.2%	+23
Child Dependency	101	▼	-13.7%	-16
Child in Need of Services/Supervision	2	A	-60.0%	-3
Custody and Visitation	288	▼	-5.6%	-17

^{*} Compared to same time period as previous year

^{**} Case Type Categories are defined in the 2017 Virginia Judicial Workload Assessment

The data reported reflect the case management system. The case types reported may not necessitate judicial involvement.

PSS - JCMS CASELOAD STATISTICS OF THE JUVENILE & DOMESTIC RELATIONS DISTRICT COURTS nuary 2025 thru April 2025 Dispositions (Compared to January 2024 thru April 2024)			Washington		
Junuary 2023 time April 2023 Dispositions (compa	red to January 2024 tind April 2024)		District: 28	FIPS: 191	
Delinquency	47	A	+27.0%	+10	
Juvenile Miscellaneous	33	A	+57.1%	+12	
Other	152	A	+13.4%	+18	
Protective Orders	77	A	+18.5%	+12	
Support	107	A	+67.2%	+43	
Traffic	28	A	+47.4%	+9	

1,176

8.4%

GRAND TOTAL

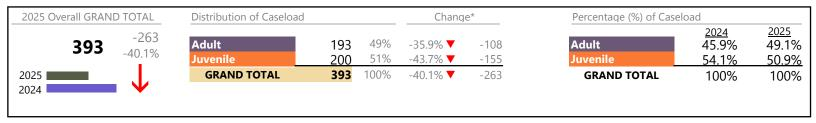
5/12/2025 1:04:29PM Source: SCV-SQL-Information

^{**} Case Type Categories are defined in the 2017 Virginia Judicial Workload Assessment * Compared to same time period as previous year The data reported reflect the case management system. The case types reported may not necessitate judicial involvement.

Buchanan

January 2025 thru April 2025 Dispositions (Compared to January 2024 thru April 2024)

District: 29 FIPS: 027



Dispositions by Division & Code

Division	Case Type Description	Code	Summary	Change	% Change	Absolute Change
Adult	Show Cause	SC	58	▼	-29.3%	-24
Adult	Other	ОТ	38	▼	-54.8%	-46
	Misdemeanor	CM	37	▼	-11.9%	-5
	Civil Support	VS	17	▼	-54.1%	-20
	Capias	CA	14	▼	-51.7%	-15
	Family Abuse - Protective Order	FP	12	A	+9.1%	+1
	Felony	CF	12	\leftrightarrow		-
	Motion - Protective Order	MP	1	▼	-50.0%	-1
	Non-Family Abuse Protective Order	AP	1	A	-	+1
	Remand Support	RS	1	\Leftrightarrow		-
	Restricted License for Non-Support	SL	1	\leftrightarrow		-
	Violation of Protective Order	PV	1	A	-	+1
	Total		193	▼	-35.9%	-108
Juvenile	Custody Visitation	CV	109	▼	-42.9%	-82
Juvernie	Foster Care Review	FC	14	A	+75.0%	+6
	Permanency Planning	PH	14	▼	-51.7%	-15
	Truancy	TR	12	▼	-36.8%	-7
	Motion - Protective Order	MP	9	A	-	+9
	Child at Risk	RI	6	▼	-75.0%	-18
	Misdemeanor	DM	4	▼	-33.3%	-2
	Non-Family Abuse Protective Order	AP	3	A	+200.0%	+2
	Terminate Parental Rights	TP	3	▼	-85.7%	-18
	Abuse and Neglect	AN	2	▼	-84.6%	-11
	Child In Need of Services	CS	2	\Leftrightarrow		-
	Emergency Custody Order	EC	2	A	-	+2
	Initial Foster Care	IF	2	▼	-81.8%	-9
	Paternity	PT	2	\leftrightarrow		-
	Remand Custody	RC	2	A	+100.0%	+1
	Remand Visitation	RV	2	A	+100.0%	+1
	Show Cause	SC	2	A	-	+2
	Status	ST	2	\leftrightarrow		-
	Traffic	T	2	▼	-71.4%	-5
	Voluntary Continuing Services and Support	t Agreen VA	2	\leftrightarrow		-
	Emancipation	EP	1	\leftrightarrow		-
	Felony	DF	1	▼	-50.0%	-1
	Other	OT	11	A	_	+1
	Temporary Detention Order	TD	1	A	_	+1
	Entrustment	ET	0	▼	-100.0%	-10
	Relief of Custody	CR	0	▼	-100.0%	-2
	Total		200	▼	-43.7%	-155
	GRAND TOTAL		393	▼	-40.1%	-263

Category	Summary	Change	% Change	Absolute Change
Adult Criminal	107	A	-26.7%	-39
Child Dependency	43	▼	-64.2%	-77
Child in Need of Services/Supervision	14	▼	-33.3%	-7

^{*} Compared to same time period as previous year

^{**} Case Type Categories are defined in the 2017 Virginia Judicial Workload Assessment

The data reported reflect the case management system. The case types reported may not necessitate judicial involvement.

CPSS - JCMS CASELOAD	STATISTICS OF THE JUV	ENILE & DOMESTIC RELATI	ONS DISTRICT COURTS
CI 35 JCIVIS CASELOAD	51A11511C5 O1 111E 30 V	LIVILL & DOWNEDITE KELAIT	OIIS DISTINCT COOKIS

January 2025 thru April 2025 Dispositions (Compared to January 2024 thru April 2024)

BuchananDistrict: 29 FIPS: 027

GRAND TOTAL	393	•	-40.1%	-263
Traffic	2	▼	-71.4%	-5
Support	33	▼	-42.1%	-24
Protective Orders	26	A	+85.7%	+12
Other	47	A	-46.0%	-40
Juvenile Miscellaneous	3	\leftrightarrow		0
Delinquency	7	_	-12.5%	-1
Custody and Visitation	111	▼	-42.5%	-82

5/12/2025 1:04:29PM

^{*} Compared to same time period as previous year

^{**} Case Type Categories are defined in the 2017 Virginia Judicial Workload Assessment

DickensonDistrict: 29 FIPS: 051

January 2025 thru April 2025 Dispositions (Compared to January 2024 thru April 2024)

2025 Overall GRAND TOTAL Distribution of Caseload Change* Percentage (%) of Caseload <u>2024</u> 41.7% 2025 +37 Adult Adult 47% 25.0% ▲ 175 +35 46.9% 11.0% Juvenile 53% 1.0% ▲ 58.3% 53.1% 198 +2 Juvenile **GRAND TOTAL GRAND TOTAL** 2025 373 100% 11.0% 🔺 +37 100% 100% 2024

Dispositions by Division & Code

Division	Case Type Description	Code	Summary	Change	% Change	Absolute Change
Adult	Misdemeanor	CM	54	A	+116.0%	+29
Adult	Show Cause	SC	40	A	+166.7%	+2!
	Other	OT	29		-3.3%	-
	Civil Support	VS	19	▼	-50.0%	-1
	Family Abuse - Protective Order	FP	12	A	+9.1%	+
	Capias	CA	10		-37.5%	-
	Felony	CF	6	A	+500.0%	+
	Motion - Protective Order	MP	4	A	+100.0%	+
	Non-Family Abuse Protective Order	AP	1	\leftrightarrow		
	Remand Support	RS	0	▼	-100.0%	-
	Total		175	A	25.0%	+3
Juvenile	Custody Visitation	CV	116	▼	-22.1%	-3
	Felony	DF	21	A	+600.0%	+1
	Misdemeanor	DM	17	A	+30.8%	+
	Child at Risk	RI	7	A	+250.0%	+
	Abuse and Neglect	AN	6	A	-	+
	Permanency Planning	PH	6	▼	-25.0%	-
	Child In Need of Services	CS	5	A	-	+
	Status	ST	5	A	+66.7%	+
	Initial Foster Care	IF	4	A	+100.0%	+
	Foster Care Review	FC	2	\leftrightarrow		
	Temporary Detention Order	TD	2	A	-	+
	Truancy	TR	2	A	+100.0%	+
	Motion - Protective Order	MP	1	A	-	+
	Non-Family Abuse Protective Order	AP	1	A	-	+
	Paternity	PT	1	▼	-66.7%	-
	Relief of Custody	CR	1	A	-	+
	Traffic	T	1	\Leftrightarrow		
	Civil Violation	CI	0	▼	-100.0%	-
	Entrustment	ET	0	▼	-100.0%	-
	Other	OT	0	▼	-100.0%	-
	Show Cause	SC	0	▼	-100.0%	-
	Voluntary Continuing Services and Suppor	t Agreen VA	00	▼	-100.0%	
	Total		198	A	1.0%	+2

Dispositions by Major Case Category**

GRAND TOTAL

Category	Summary	Change	% Change	Absolute Change
Adult Criminal	101	A	+106.1%	+52
Child Dependency	26	A	+30.0%	+6
Child in Need of Services/Supervision	7	A	+600.0%	+6
Custody and Visitation	117	▼	-23.0%	-35
Delinquency	38	A	+123.5%	+21
Juvenile Miscellaneous	5	A	+66.7%	+2
New to Workload Study	0	▼	-100.0%	-1
Other	31	A	-3.1%	-1

373

 \blacktriangle

11.0%

+37

^{*} Compared to same time period as previous year

^{**} Case Type Categories are defined in the 2017 Virginia Judicial Workload Assessment

The data reported reflect the case management system. The case types reported may not necessitate judicial involvement.

CPSS - JCMS CASELOAD	STATISTICS OF THE JUV	ENILE & DOMESTIC RELATI	ONS DISTRICT COURTS
CI 35 JCIVIS CASELOAD	51A11511C5 O1 111E 30 V	LIVILL & DOWNEDITE KELAIT	OIIS DISTINCT COOKIS

January 2025 thru April 2025 Dispositions (Compared to January 2024 thru April 2024)

DickensonDistrict: 29 FIPS: 051

Support Traffic	28 1	\leftrightarrow	-39.1%	-18 0
GRAND TOTAL	373	A	11.0%	+37


^{*} Compared to same time period as previous year

^{**} Case Type Categories are defined in the 2017 Virginia Judicial Workload Assessment

January 2025 thru April 2025 Dispositions (Compared to January 2024 thru April 2024)

Russell

District: 29 FIPS: 167



Dispositions by Division & Code

Division	Case Type Description	Code	Summary	Change	% Change	Absolute Change
Adult	Show Cause	SC	131	A	+13.9%	+16
Addit	Other	OT	53	▼	-32.9%	-26
	Misdemeanor	CM	52	▼	-35.0%	-28
	Civil Support	VS	32	▼	-46.7%	-28
	Capias	CA	29	▼	-3.3%	-1
	Felony	CF	21	A	+90.9%	+10
	Family Abuse - Protective Order	FP	20	▼	-13.0%	-3
	Motion - Protective Order	MP	9	A	+12.5%	+1
	Remand Support	RS	7	▼	-22.2%	-2
	Violation of Protective Order	PV	3	▼	-40.0%	-2
	Bond Forfeiture	BF	1	▼	-83.3%	-5
	Non-Family Abuse Protective Order	AP	1		-50.0%	-1
	Total		359	▼	-16.1%	-69
Juvenile	Custody Visitation	CV	142	▼	-7.8%	-12
Javenne	Permanency Planning	PH	31	▼	-6.1%	-2
	Foster Care Review	FC	26	A	+52.9%	+9
	Abuse and Neglect	AN	22	A	+144.4%	+13
	Initial Foster Care	IF	18	A	+200.0%	+12
	Misdemeanor	DM	13	▼	-50.0%	-13
	Remand Custody	RC	13	A	+18.2%	+2
	Remand Visitation	RV	10	▼	-9.1%	-1
	Motion - Protective Order	MP	5	▼	-54.5%	-6
	Traffic	T	5	▼	-37.5%	-3
	Show Cause	SC	4	↔	-20.0%	-1
	Truancy	TR	4	▼	-55.6%	-5
	Paternity	PT	3	▼	-25.0%	-1
	Status	ST	2	A	-	+2
	Voluntary Continuing Services and Suppor	rt Agreen VA	2	A	-	+2
	Child In Need of Services	CS	1	\Leftrightarrow		-
	Felony	DF	1	▼	-92.3%	-12
	Non-Family Abuse Protective Order	AP	1	A	-	+1
	Relief of Custody	CR	1	▼	-66.7%	-2
	Terminate Parental Rights	TP	1	▼	-95.0%	-19
	Civil Violation	CI	0	▼	-100.0%	-2
	Emergency Custody Order	EC	0	▼	-100.0%	-2
	Entrustment	ET	0	▼	-100.0%	-19
	Mental Commitment	MC	0	▼	-100.0%	-1
	Other	ОТ	0	▼	-100.0%	-2
	Temporary Detention Order	TD	0	▼	-100.0%	-2
	Total		305	▼	-17.3%	-64
	GRAND TOTAL		664	▼	-16.7%	-133

Category	Summary	Change	% Change	Absolute Change
Adult Criminal	177	▼	-18.1%	-39
Child Dependency	101	A	-5.6%	-6
Child in Need of Services/Supervision	5	▼	-61.5%	-8

^{*} Compared to same time period as previous year

^{**} Case Type Categories are defined in the 2017 Virginia Judicial Workload Assessment

The data reported reflect the case management system. The case types reported may not necessitate judicial involvement.

CPSS - JCMS CASELOAD STATISTICS OF THE JUVENILE & DOMESTIC RELATIONS DISTRICT COURTS
--

January 2025 thru April 2025 Dispositions (Compared to January 2024 thru April 2024)

	District: 29	FIPS: 167
	_	
	-8.2%	-13
	-56.1%	-23
	-	+2
- 1	100.0%	-2
	-29.1%	-34
	-18.2%	-8

Russell

+1

GRAND TOTAL

Custody and Visitation

Juvenile Miscellaneous

Protective Orders

New to Workload Study

Delinquency

Other

Support

Traffic

664

145

18

83 36

92

5

▲

2

-16.7% -133

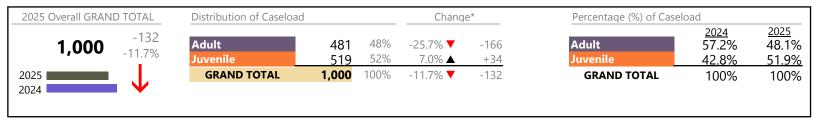
+1.1%

-37.5%

Tazewell

January 2025 thru April 2025 Dispositions (Compared to January 2024 thru April 2024)

District: 29 FIPS: 185



Dispositions by Division & Code

Division	71	Code	Summary	Change	% Change	Absolute Change
Adult	Misdemeanor	CM	126	<u></u>	-27.2%	-47
Addit	Other	OT	108	V	-10.0%	-12
	Show Cause	SC	103	<u> </u>	22.40/	-
	Civil Support	VS	60		-23.1%	-18
	Capias	CA	25	▼	-34.2%	-13
	Felony	CF	23	▼	-72.0%	-59
	Family Abuse - Protective Order	FP	22		-40.5%	-15
	Motion - Protective Order	MP	7	▼	-12.5%	-1
	Non-Family Abuse Protective Order	AP	4	\leftrightarrow		-
	Remand Support	RS	3	↔		-
	Restricted License for Non-Support	SL	0	<u> </u>	-100.0%	-1
	Total		481	▼	-25.7%	-166
Juvenile	Custody Visitation	CV	292	A	+6.6%	+18
<i>y</i>	Abuse and Neglect	AN	36	A	+28.6%	+8
	Felony	DF	36	A	+260.0%	+26
	Traffic	Т	25	A	+19.0%	+4
	Misdemeanor	DM	19	A .	+35.7%	+5
	Remand Custody	RC	16	▼	-15.8%	-3
	Other	OT	15	A	+650.0%	+13
	Motion - Protective Order	MP	12	▼	-53.8%	-14
	Terminate Parental Rights	TP	11	A	+450.0%	+9
	Initial Foster Care	IF	10	▼	-9.1%	-1
	Permanency Planning	PH	9	▼	-30.8%	-4
	Truancy	TR	8	A	+33.3%	+2
	Entrustment	ET	6	A	-	+6
	Foster Care Review	FC	5	▼	-66.7%	-10
	Status	ST	4	▼	-78.9%	-15
	Show Cause	SC	3	▼	-50.0%	-3
	Voluntary Continuing Services and Support Agreem	VA	3	A	-	+3
	Non-Family Abuse Protective Order	AP	2	A .	+100.0%	+1
	Paternity	PT	2	▼	-66.7%	-4
	Relief of Custody	CR	2	\leftrightarrow		-
	Emergency Custody Order	EC	1	\Leftrightarrow		-
	Protective Order	PC	1	A	-	+1
	Temporary Detention Order	TD	1	▼	-66.7%	-2
	Child at Risk	RI	0	▼	-100.0%	-2
	Child In Need of Services	CS	0	▼	-100.0%	-4
	Total		519	A	7.0%	+34
	GRAND TOTAL		1,000	▼	-11.7%	-132

Category	Summary	Change	% Change	Absolute Change
Adult Criminal	245	▼	-33.1%	-121
Child Dependency	82	A	+12.3%	+9
Child in Need of Services/Supervision	8	▼	-27.3%	-3
Custody and Visitation	294	▼	+5.0%	+14
Delinquency	59	A	+103.4%	+30

^{*} Compared to same time period as previous year

^{**} Case Type Categories are defined in the 2017 Virginia Judicial Workload Assessment

The data reported reflect the case management system. The case types reported may not necessitate judicial involvement.

CPSS - JCMS CASELOAD STATISTICS OF THE JUVENILE & DOMESTIC RELATIONS DISTRICT COURTS
--

January 2025 thru April 2025 Dispositions (Compared to January 2024 thru April 2024)

Tazewell District: 29 FIPS: 185

GRAND TOTAL	1,000	▼	-11.7%	-132
Traffic	25	A	+19.0%	+4
Support	92	▼	-15.6%	-17
Protective Orders	47	▼	-38.2%	-29
Other	144	A	-2.7%	-4
Juvenile Miscellaneous	4	•	-78.9%	-15

^{*} Compared to same time period as previous year

^{**} Case Type Categories are defined in the 2017 Virginia Judicial Workload Assessment

January 2025 thru April 2025 Dispositions (Compared to January 2024 thru April 2024)

Lee District: 30 FIPS: 105

2025 Overall GRAND TOTAL		Distribution of Caseload			Change*		Percentage (%) of Caseload		
586	-20 -3.3%	Adult Juvenile	258 328	44% 56%	1.2% ▲ -6.6% ▼	+3 -23	Adult Juvenile	<u>2024</u> 42.1% 57.9%	2025 44.0% 56.0%
2025		GRAND TOTAL	586	100%	-3.3% ▼	-20	GRAND TOTAL	100%	100%
2024	V								

Dispositions by Division & Code

Division	Case Type Description	Code	Summary	Change	% Change	Absolute Change
A al 14	Other	ОТ	74	A	+17.5%	+11
Adult	Misdemeanor	CM	53	V	-3.6%	-2
	Show Cause	SC	46	▼	-19.3%	-11
	Capias	CA	26	A	+62.5%	+10
	Family Abuse - Protective Order	FP	21	A	+23.5%	+4
	Civil Support	VS	19	▼	-29.6%	-8
	Felony	CF	14	A	+55.6%	+5
	Motion - Protective Order	MP	4	A	+100.0%	+2
	Remand Support	RS	1	▼	-80.0%	-2
	Non-Family Abuse Protective Order	AP	0	▼	-100.0%	-3
	Restricted License for Non-Support	SL	Ö	▼	-100.0%	-1
	Total	-	258	A	1.2%	+3
Juvenile	Custody Visitation	CV	206	A	+44.1%	+63
Juvenne	Permanency Planning	PH	25	A	+13.6%	+3
	Terminate Parental Rights	TP	18	A	+38.5%	+5
	Truancy	TR	15	A	+15.4%	+2
	Foster Care Review	FC	13	▼	-50.0%	-13
	Misdemeanor	DM	9	▼	-75.7%	-28
	Abuse and Neglect	AN	8	▼	-68.0%	-17
	Initial Foster Care	IF	6	▼	-53.8%	-7
	Felony	DF	4	A	+100.0%	+2
	Remand Custody	RC	4	▼	-33.3%	-2
	Traffic	T	4	▼	-87.9%	-29
	Entrustment	ET	3	A	+200.0%	+2
	Child In Need of Services	CS	2	A	+100.0%	+ 1
	Remand Visitation	RV	2	A	_	+2
	Show Cause	SC	2			
	Capias	CA	1	A	-	+ 1
	Child at Risk	RI	1	A	_	+ ′
	Non-Family Abuse Protective Order	AP	1	▼	-75.0%	-3
	Other	ОТ	1	\leftrightarrow		
	Paternity	PT	1	▼	-80.0%	-2
	Relief of Custody	CR	1	▼	-50.0%	-1
	Restoration of Parental Rights	RR	1	A	_	+1
	Status	ST	Ö	▼	-100.0%	-1
	Voluntary Continuing Services and Suppo	ort Agreen VA	0	▼	-100.0%	-1
	Total		328	▼	-6.6%	-23
	GRAND TOTAL		586	▼	-3.3%	-20

Category	Summary	Change	% Change	Absolute Change
Adult Criminal	107	A		0
Child Dependency	75	A	-27.2%	-28
Child in Need of Services/Supervision	18	A	+28.6%	+4
Custody and Visitation	208	A	+40.5%	+60
Delinquency	14	▼	-65.9%	-27
Juvenile Miscellaneous	0	▼	-100.0%	-1

^{*} Compared to same time period as previous year

^{**} Case Type Categories are defined in the 2017 Virginia Judicial Workload Assessment

The data reported reflect the case management system. The case types reported may not necessitate judicial involvement.

January 2025 thru April 2025 Dispositions (Compared to January 2024 thru April 2024)

District: 30 FIPS: 105

Lee

Other	83	A	+10.7%	+8
Protective Orders	26	▼		0
Support	51	A	-12.1%	-7
Traffic	4	▼	-87.9%	-29
GRAND TOTAL	586	▼	-3.3%	-20


* Compared to same time period as previous year

^{**} Case Type Categories are defined in the 2017 Virginia Judicial Workload Assessment

January 2025 thru April 2025 Dispositions (Compared to January 2024 thru April 2024)

Scott

District: 30 FIPS: 169



Dispositions by Division & Code

Division	Case Type Description	Code	Summary	Change	% Change	Absolute Change
Adult	Misdemeanor	CM	50	▼	-3.8%	-2
Adult	Other	OT	34	▼	-19.0%	-8
	Show Cause	SC	27	A	+35.0%	+7
	Family Abuse - Protective Order	FP	19	A	+171.4%	+12
	Capias	CA	18	A	+50.0%	+6
	Civil Support	VS	17	▼	-34.6%	-9
	Felony	CF	14	A	+7.7%	+1
	Motion - Protective Order	MP	5	A	+25.0%	+1
	Non-Family Abuse Protective Order	AP	5	A	+66.7%	+2
	Restricted License for Non-Support	SL	1	A	-	+1
	Remand Support	RS	0	▼	-100.0%	-4
	Total		190	A	3.8%	+7
Juvenile	Custody Visitation	CV	126	A	+4.1%	+5
Javenne	Misdemeanor	DM	26	▼	-52.7%	-29
	Traffic	Т	17	▼	-22.7%	-5
	Permanency Planning	PH	12	A	+33.3%	+3
	Terminate Parental Rights	TP	9	A	+50.0%	+3
	Paternity	PT	6	A	+500.0%	+5
	Entrustment	ET	4	A	-	+4
	Truancy	TR	4	A	-	+4
	Foster Care Review	FC	3	▼	-76.9%	-10
	Emergency Custody Order	EC	2	A	-	+2
	Felony	DF	2	▼	-90.9%	-20
	Remand Custody	RC	2	▼	-66.7%	-4
	Remand Visitation	RV	2	▼	-66.7%	-4
	Abuse and Neglect	AN	1	▼	-66.7%	-2
	Child In Need of Services	CS	1	▼	-50.0%	-1
	Voluntary Continuing Services and Supp	_	1	\leftrightarrow		-
	Capias	CA	0	▼	-100.0%	-3
	Initial Foster Care	IF	0	▼	-100.0%	-5
	Non-Family Abuse Protective Order	AP	0	▼	-100.0%	-2
	Status	ST	0		-100.0%	-1
	Total		218	▼	-21.6%	-60
	GRAND TOTAL		408	▼	-11.5%	-53

Category	Summary	Change	% Change	Absolute Change
Adult Criminal	95	A	+6.7%	+6
Child Dependency	30	A	-18.9%	-7
Child in Need of Services/Supervision	5	A	+150.0%	+3
Custody and Visitation	132	A	+7.3%	+9
Delinquency	28	▼	-64.6%	-51
Juvenile Miscellaneous	0	▼	-100.0%	-1
Other	40	A	-31.0%	-18
Protective Orders	29	A	+81.3%	+13
Support	32	A	-5 9%	-2

^{*} Compared to same time period as previous year

^{**} Case Type Categories are defined in the 2017 Virginia Judicial Workload Assessment

The data reported reflect the case management system. The case types reported may not necessitate judicial involvement.

January 2025 thru April 2025 Dispositions (Compared to January 2024 thru April 2024)

Scott
District: 30 FIPS: 169

 Traffic
 17
 ▼
 -22.7%
 -5

 GRAND TOTAL
 408
 ▼
 -11.5%
 -53

* Compared to same time period as previous year

** Case Type Categories are defined in the 2017 Virginia Judicial Workload Assessment

The data reported reflect the case management system. The case types reported may not necessitate judicial involvement.

5/12/2025 1:04:29PM

January 2025 thru April 2025 Dispositions (Compared to January 2024 thru April 2024)

Wise

District: 30 FIPS: 195



Dispositions by Division & Code

Division	Case Type Description	Code	Summary	Change	% Change	Absolute Change
A al 14	Other	ОТ	140	~	-6.0%	_ <u>C</u>
Adult	Misdemeanor	CM	121	V	-18.8%	-28
	Show Cause	SC	116	A	+56.8%	+42
	Civil Support	VS	71	A	+10.9%	+ 7
	Family Abuse - Protective Order	FP	44	▼	-40.5%	-3(
	Capias	CA	42	A	+27.3%	+ 9
	Felony	CF	33	▼	-5.7%	-2
	Motion - Protective Order	MP	4	▼	-55.6%	-[
	Remand Support	RS	2	A	-	+2
	Non-Family Abuse Protective Order	AP	1	▼	-88.9%	-8
	Restricted License for Non-Support	SL	1	\leftrightarrow		
	Total		575	▼	-3.7%	-22
Juvenile	Custody Visitation	CV	305	▼	-22.6%	-89
Juvernie	Misdemeanor	DM	33	▼	-23.3%	-1(
	Permanency Planning	PH	26	\leftrightarrow		
	Foster Care Review	FC	21	▼	-12.5%	-3
	Abuse and Neglect	AN	18	A	+38.5%	+ 5
	Terminate Parental Rights	TP	17	A	+70.0%	+ 7
	Truancy	TR	16	▼	-20.0%	-2
	Initial Foster Care	IF	12	A	+9.1%	+ 1
	Child at Risk	RI	10	▼	-41.2%	- 7
	Traffic	T	10	A	+25.0%	+2
	Entrustment	ET	9	A	-	+9
	Felony	DF	9	A	+28.6%	+2
	Other	OT	4	A	-	+4
	Relief of Custody	CR	4	\leftrightarrow		
	Child In Need of Services	CS	3	A	+50.0%	+ 1
	Non-Family Abuse Protective Order	AP	3	▼	-62.5%	_[
	Status	ST	3	▼	-66.7%	-(
	Show Cause	SC	2	▼	-33.3%	-1
	Paternity	PT	1	A	-	+1
	Voluntary Continuing Services and Support	t Agreen VA	1	A	-	+1
	Capias	CA	0	▼	-100.0%	-1
	Remand Visitation	RV	Ö	▼	-100.0%	-1
	Total		507	▼	-15.6%	-94
GRAND TOTAL			1,082	▼	-9.7%	-116

Dispositions by Major Case Category**

Category	Summary	Change	% Change	Absolute Change
Adult Criminal	245	A	-7.5%	-20
Child Dependency	118	A	+12.4%	+13
Child in Need of Services/Supervision	19	A	-13.6%	-3
Custody and Visitation	306	A	-22.3%	-88
Delinquency	44	▼	-18.5%	-10
Juvenile Miscellaneous	3	▼	-66.7%	-6
Other	146	A	-2.7%	-4

^{*} Compared to same time period as previous year

^{**} Case Type Categories are defined in the 2017 Virginia Judicial Workload Assessment

CPSS - JCMS CASELOAD STATISTICS OF THE JUVENILE & DON January 2025 thru April 2025 Dispositions (Compared to January 2025)	District: 30	Wise FIPS: 195		
Protective Orders Support	52 139	× ×	-48.0% +52.7%	-48 +48
Traffic	10	A	+25.0%	+2
GRAND TOTAL	1,082	▼	-9.7%	-116


The data reported reflect the case management system. The case types reported may not necessitate judicial involvement.

5/12/2025 1:04:29PM Source: SCV-SQL-Information

Prince William

January 2025 thru April 2025 Dispositions (Compared to January 2024 thru April 2024)

District: 31 FIPS: 153



Dispositions by Division & Code

Division	Case Type Description	Code	Summary	Change	% Change	Absolute Change
Adult	Misdemeanor	CM	962	A	+7.7%	+69
Adult	Other	ОТ	634	▼	+1.8%	+11
	Civil Support	VS	490	▼	-9.9%	-54
	Show Cause	SC	484	A	+14.2%	+60
	Capias	CA	364	A	+42.2%	+108
	Felony	CF	275	▼	-26.9%	-101
	Family Abuse - Protective Order	FP	213	▼	-8.6%	-20
	Remand Support	RS	24	\leftrightarrow		-
	Non-Family Abuse Protective Order	AP	18	▼	-28.0%	-7
	Protective Order	PC	18	A	+63.6%	+7
	Motion - Protective Order	MP	15	▼	-6.3%	-1
	Violation of Protective Order	PV	8	A	+14.3%	+1
	Criminal Support	CS	0	▼	-100.0%	-1
	Restricted License for Non-Support	SL	0	▼	-100.0%	-3
	Total		3,505	A	2.0%	+69
Juvenile	Custody Visitation	CV	1,332	▼	-12.7%	-194
Javenne	Misdemeanor	DM	532	A	+1.5%	+8
	Traffic	Т	308	▼	-9.7%	-33
	Felony	DF	193	▼	-8.1%	-17
	Remand Custody	RC	39	A	+14.7%	+5
	Truancy	TR	37	▼	-28.8%	-15
	Abuse and Neglect	AN	35	▼	-20.5%	-9
	Foster Care Review	FC	34	A	+41.7%	+10
	Status	ST	34	▼	-27.7%	-13
	Motion - Protective Order	MP	30	▼	-51.6%	-32
	Remand Visitation	RV	30	▼	-11.8%	-4
	Permanency Planning	PH	24	▼	-31.4%	-11
	Non-Family Abuse Protective Order	AP	17	▼	-54.1%	-20
	Paternity	PT	17	▼	-32.0%	-8
	Initial Foster Care	IF	14	▼	-6.7%	-1
	Child In Need of Services	CS	12	▼	-45.5%	-10
	Voluntary Continuing Services and Suppo	_	7	A	+40.0%	+2
	Terminate Parental Rights	TP	5	▼	-61.5%	-8
	Mental Commitment	MC	4	A	+33.3%	+1
	Temporary Detention Order	TD	3	\leftrightarrow		-
	Capias	CA	1	↔	100.00/	-
	Civil Violation	CI	0	▼	-100.0%	-1
	Family Abuse - Protective Order	FP	0	▼	-100.0%	-2
	Juvenile Support	JS	0	▼	-100.0%	-1
	Other	ОТ	0	▼	-100.0%	-4
	Relief of Custody	CR	0	<u> </u>	-100.0%	-2
	Show Cause	SC	0	▼	-100.0%	-4
	Violation Family Abuse Protective Order	PS	0	<u> </u>	-100.0%	-2
	Total		2,708		-11.9%	-365
	GRAND TOTAL		6,213	▼	-4.5%	-296

^{*} Compared to same time period as previous year

^{**} Case Type Categories are defined in the 2017 Virginia Judicial Workload Assessment

January 2025 thru April 2025 Dispositions (Compared to January 2024 thru April 2024)

Prince William
District: 31 FIPS: 153

Dispositions by Major Case Category**				
Category	Summary	Change	% Change	Absolute Change
Adult Criminal	1,940	A	+6.4%	+117
Child Dependency	119	▼	-13.8%	-19
Child in Need of Services/Supervision	49	▼	-37.2%	-29
Custody and Visitation	1,349	▼	-13.0%	-202
Delinquency	726	▼	-1.5%	-11
Juvenile Miscellaneous	34	▼	-27.7%	-13
New to Workload Study	0	▼	-100.0%	-1
Other	734	▼	+1.2%	+9
Protective Orders	293	▼	-21.9%	-82
Support	661	▼	-4.6%	-32
Traffic	308	▼	-9.7%	-33
GRAND TOTAL	6,213	▼	-4.5%	-296


^{*} Compared to same time period as previous year

^{**} Case Type Categories are defined in the 2017 Virginia Judicial Workload Assessment

Accomack

January 2025 thru April 2025 Dispositions (Compared to January 2024 thru April 2024)

District: 32 FIPS: 001



Dispositions by Division & Code

Division						
DIVISION	Case Type Description	Code	Summary	Change	% Change	Absolute Change
Adult	Misdemeanor	CM	72	\leftrightarrow		_
	Civil Support	VS	63	A	+125.0%	+35
	Show Cause	SC	58	A	+38.1%	+16
	Other	OT	54	A	+31.7%	+13
	Capias	CA	20	A	+66.7%	+8
	Family Abuse - Protective Order	FP	17	▼	-5.6%	-1
	Felony	CF	5	▼	-66.7%	-10
	Motion - Protective Order	MP	3	A	-	+3
	Criminal Support	CS	1	A	-	+1
	Remand Support	RS	1	▼	-50.0%	-1
	Non-Family Abuse Protective Order	AP	0	▼	-100.0%	-2
	Total		294	A	26.7%	+62
Juvenile	Custody Visitation	CV	155	▼	-5.5%	-9
Juvenne	Misdemeanor	DM	30	A	+42.9%	+9
	Traffic	Т	21	▼	-4.5%	-1
	Abuse and Neglect	AN	7	A	+75.0%	+3
	Felony	DF	7	A	+600.0%	+6
	Status	ST	5	A	+150.0%	+3
	Truancy	TR	5	A	+66.7%	+2
	Permanency Planning	PH	4	\leftrightarrow		-
	Foster Care Review	FC	3	▼	-57.1%	-4
	Initial Foster Care	IF	3	\leftrightarrow		-
	Paternity	PT	2	▼	-50.0%	-2
	Temporary Detention Order	TD	2	A	+100.0%	+1
	Terminate Parental Rights	TP	2	A	-	+2
	Emergency Custody Order	EC	0	▼	-100.0%	-2
	Family Abuse - Protective Order	FP	0	▼	-100.0%	-2
	Non-Family Abuse Protective Order	AP	0	▼	-100.0%	-1
	Other	OT	0	▼	-100.0%	-7
	Remand Custody	RC	0	▼	-100.0%	-5
	Remand Visitation	RV	0	▼	-100.0%	-6
	Total		246	▼	-5.0%	-13

Category	Summary	Change	% Change	Absolute Change
Adult Criminal	127	A	+3.3%	+4
Child Dependency	19	A	+5.6%	+1
Child in Need of Services/Supervision	5	A	+66.7%	+2
Custody and Visitation	157	▼	-6.5%	-11
Delinquency	37	A	+68.2%	+15
Juvenile Miscellaneous	5	A	+150.0%	+3
Other	57	▼	-10.9%	-7
Protective Orders	20	A	-13.0%	-3
Support	92	A	+100.0%	+46
Traffic	21	▼	-4.5%	-1

^{*} Compared to same time period as previous year

^{**} Case Type Categories are defined in the 2017 Virginia Judicial Workload Assessment

The data reported reflect the case management system. The case types reported may not necessitate judicial involvement.

January 2025 thru April 2025 Dispositions (Compared to January 2024 thru April 2024)

Accomack
District: 32 FIPS: 001

GRAND TOTAL 540 ▲ 10.0% +49

The data reported reflect the case management system. The case types reported may not necessitate judicial involvement.

5/12/2025 1:04:29PM Source: SCV-SQL-Information

Northampton

January 2025 thru April 2025 Dispositions (Compared to January 2024 thru April 2024)

District: 32 FIPS: 131



Dispositions by Division & Code

Division	Case Type Description	Code	Summary	Change	% Change	Absolute Change
Adult	Misdemeanor	CM	34	A	+41.7%	+10
Addit	Other	ОТ	20	▼	-35.5%	-11
	Civil Support	VS	18	A	+100.0%	+9
	Show Cause	SC	17	A		-
	Family Abuse - Protective Order	FP	10	\Leftrightarrow		-
	Capias	CA	5	\Leftrightarrow		-
	Felony	CF	1	▼	-90.0%	-9
	Remand Support	RS	1	A	-	+1
	Motion - Protective Order	MP	0	▼	-100.0%	-1
	Total		106	▼	-0.9%	-1
Juvenile	Custody Visitation	CV	37	▼	-24.5%	-12
Juvernie	Misdemeanor	DM	27	▼	-34.1%	-14
	Truancy	TR	10	A	+400.0%	+8
	Felony	DF	9	▼	-35.7%	-5
	Traffic	T	8	▼	-38.5%	-5
	Remand Custody	RC	4	A	-	+4
	Remand Visitation	RV	4	A	-	+4
	Abuse and Neglect	AN	1	▼	-92.3%	-12
	Permanency Planning	PH	1	A	-	+1
	Status	ST	1	\Leftrightarrow		-
	Mental Commitment	MC	0	▼	-100.0%	-1
	Paternity	PT	0	▼	-100.0%	-2
	Temporary Detention Order	TD	0	▼	-100.0%	-1
	Total		102	▼	-25.5%	-35
	GRAND TOTAL		208	▼	-14.8%	-36

Dispositions by Major Case Category**

Category	Summary	Change	% Change	Absolute Change
Adult Criminal	50	▼		0
Child Dependency	2	A	-84.6%	-11
Child in Need of Services/Supervision	10	A	+400.0%	+8
Custody and Visitation	37	▼	-27.5%	-14
Delinquency	36	▼	-34.5%	-19
Juvenile Miscellaneous	1	\Leftrightarrow		0
Other	29	A	-12.1%	-4
Protective Orders	10	▼	-9.1%	-1
Support	25	A	+66.7%	+10
Traffic	8	▼	-38.5%	-5
GRAND TOTAL	208	▼	-14.8%	-36

5/12/2025 1:04:29PM

^{*} Compared to same time period as previous year

^{**} Case Type Categories are defined in the 2017 Virginia Judicial Workload Assessment

The data reported reflect the case management system. The case types reported may not necessitate judicial involvement.